

Tertiary Education Commission Te Amorangi Mātauranga Matua

## The Private Training Establishment sector

Year: 2013 Fund: Student Achievement

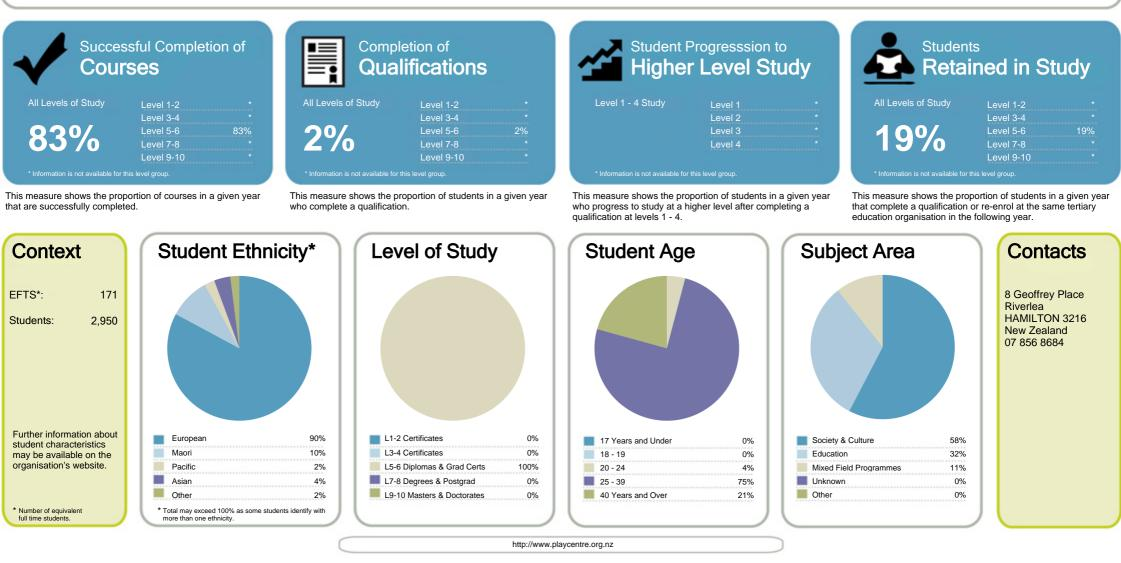
	Successful Co Courses			Completion <b>Qualifica</b>			Student P Higher				Students <b>Retaine</b>	d in Stud
	Level 1-2	76%		Level 1-2	67%	L	Level 1	* %			Level 1-2	64%
	Level 3-4	82%		Level 3-4	79%		Level 2	25%			Level 3-4	67%
	Level 5-6 Level 7-8	82%		Level 5-6	75%		Level 3	33% 21%			Level 5-6 Level 7-8	60%
	Level 7-8	87%		Level 7-8 Level 9-10	93% 44%		Level 4	21%			Level 7-8 Level 9-10	81% 69%
				Level 9-10	4470			ailable for this level	group.		Level 3-10	0970
			-			a qualification	at levels 1 - 4.	-	l after completing	tertiary education	n organisation in th	e following year.
hout	the Private Trai	ning Establish	ment sector	Government	expectations of t	ho Privato						
About	the Private Trai	ning Establish	ment sector		expectations of t ablishment sector				Context			
n 2013 t	he TEC funded 198 F	Private Training Esta	ablishments	Training Esta						udents in total:		48,07
n 2013 t		Private Training Esta	ablishments	Training Esta	ablishment sector	r		tand	Number of stu	udents in total: quivalent full- time	e student places:	- / -
n 2013 t PTEs) th The size pecialis	he TEC funded 198 F nrough its Student Ac and characteristics of ed PTEs may offer a	Private Training Esta hievement Compon of PTEs vary. Small single qualification f	ablishments ent fund,. er for fewer	Training Esta The government • Work w industry	ablishment sector t expects PTEs to: rith employers to ensur- r needs	<b>r</b> e provision meets		t and	Number of stu	uivalent full- time	e student places: Level of stu	
2013 t PTEs) th The size Decialis Decialise Decialise Decialise Decialise Decialise Decialise De	he TEC funded 198 F prough its Student Ac and characteristics of ed PTEs may offer a equivalent full-time stu r a range of qualificat	Private Training Esta hievement Compon of PTEs vary. Small single qualification f udents (EFTS). The ions to over a thous	ablishments ent fund,. er or fewer largest PTEs and EFTS.	Training Esta The government • Work w industry • Get at-r • Enable	ablishment sector t expects PTEs to: ith employers to ensur- / needs risk young people into a Maori and Pasifika lea	r e provision meets a career or furthe rners to progress	er education		Number of stu Number of eq	uivalent full- time	Level of stu	27,88 Idy
2013 t PTEs) th The size Decialis Decialise Decialise Decialise Decialise Decialise Decialise De	he TEC funded 198 F nrough its Student Ac and characteristics of ed PTEs may offer a equivalent full-time stu	Private Training Esta hievement Compon of PTEs vary. Small single qualification f udents (EFTS). The ions to over a thous	ablishments ent fund,. er or fewer largest PTEs and EFTS.	Training Esta The government • Work w industry • Get at-r • Enable educatio	ablishment sector t expects PTEs to: ith employers to ensur / needs risk young people into a	r e provision meets a career or furthe rners to progress earning	er education		Number of stu Number of eq Student ethn	uivalent full- time	Level of stu Level 1-2	27,88 Idy 69
2013 t PTEs) th The size pecialis nan 20 e nay offe	he TEC funded 198 F prough its Student Ac and characteristics of ed PTEs may offer a equivalent full-time stu r a range of qualificat	Private Training Esta hievement Compon of PTEs vary. Small single qualification f udents (EFTS). The ions to over a thous	ablishments ent fund,. er or fewer largest PTEs and EFTS.	Training Esta The government • Work w industry • Get at-r • Enable educatio • Improve	ablishment sector t expects PTEs to: rith employers to ensur- r needs risk young people into a Maori and Pasifika lea on to higher levels of le e adult literacy and nur	r e provision meets a career or furthe rners to progress earning	er education		Number of stu Number of eq Student ethn European	uivalent full- time nicity* 53%	Level of stu Level 1-2 Level 3-4	27,88 <b>Idy</b> 69 479
1 2013 t PTEs) th The size pecialis nan 20 e nay offe	he TEC funded 198 F prough its Student Ac and characteristics of ed PTEs may offer a equivalent full-time stu r a range of qualificat	Private Training Esta hievement Compon of PTEs vary. Small single qualification f udents (EFTS). The ions to over a thous	ablishments ent fund,. er or fewer largest PTEs and EFTS.	Training Esta The government • Work w industry • Get at-r • Enable educatio • Improve	ablishment sector t expects PTEs to: rith employers to ensur- r needs risk young people into a Maori and Pasifika lea on to higher levels of le	r e provision meets a career or furthe rners to progress earning	er education		Number of stu Number of eq Student ethn European Maori	uivalent full- time nicity* 53% 29%	Level of stu Level 1-2 Level 3-4 Level 5-6	27,88
2013 t PTEs) th The size Decialis Decialise Decialise Decialise Decialise Decialise Decialise De	he TEC funded 198 F prough its Student Ac and characteristics of ed PTEs may offer a equivalent full-time stu r a range of qualificat	Private Training Esta hievement Compon of PTEs vary. Small single qualification f udents (EFTS). The ions to over a thous	ablishments ent fund,. er or fewer largest PTEs and EFTS.	Training Esta The government • Work w industry • Get at-r • Enable educatio • Improve Tertiary Edu The Tertiary Edu	ablishment sector t expects PTEs to: rith employers to ensur- r needs risk young people into a Maori and Pasifika lea on to higher levels of le e adult literacy and nur	r e provision meets a career or furthe rners to progress earning neracy sets high expect	er education s from foundat tations for TEC	tion level O	Number of stu Number of eq Student ethn European Maori Pacific	uivalent full- time nicity* 53% 29% 18%	Level of stu Level 1-2 Level 3-4 Level 5-6 Level 7-8	27,88 Idy 69 479 309



Tertiary Education Commission Te Amorangi Mātauranga Matua

### **New Zealand Playcentre Federation Inc**

Organisation Type: **Private Training Establishment** Year: **2013** Fund: **Student Achievement Component** 



www.tec.govt.nz



## **New Zealand Playcentre Federation Inc**

Organisation Type: Private Training Establishment Year: 2013 Fund: Student Achievement Component

Successful Completion of Courses



Completion of Qualifications

This measure shows the proportion of courses in a given year that are successfully completed.

		Median:	85%		
1	Helicopter Flight Training Limited		100%	1	
1	Manaakitanga Aotearoa Charitable Trust		100%	1	,
1	New Zealand School of Radio Limited		100%	1	,
1	New Zealand Training Centre		100%	1	,
1	Palmerston North School of Design Ltd		100%	1	,
1	Pathways Bible and Mission College		100%	1	(
1	Rapu Ki Rua Institute		100%	1	I
1	Royal Business College Limited		100%	1	I
1	Safety N Action Limited		100%	1	I
1	Safety 'n Action Limited		100%	1	I
1	Taranaki Educare		100%	1	I
1	Te Ata Hou Trust		100%	1	I
13	Eastwest Coll of Intercultural Studies		99%	1	I
14	Techtorium NZ Institute of IT Ltd		99%	1	I
15	NZ School of Outdoor Studies Limited		99%	1	I
16	Literacy Aotearoa		99%	1	I
17	New Zealand College of Chiropractic		98%	1	I
18	College of Law NZ		97%	1	I
19	Alpha Training Centre		97%	1	I
20	NZ Inst of Electrolysis & Beauty Therapy		96%	1	I
21	The College of Future Learning NZ Ltd		96%	1	I
22	South Pacific Bible College		95%	1	I
23	Peter Minturn (NZ) Goldsmith School		95%	1	I
24	Nelson Aviation College		95%	1	I

This measure shows the proportion of students in a given year who complete a qualification.

		Median:	80%	
1	Agribusiness Training Limited		100%	
1	Air Hawke's Bay Ltd		100%	
1	AIS St Helens		100%	
1	Alphacrucis Limited		100%	
1	AMS Group Training		100%	
1	College of Law NZ		100%	
1	Eastwest Coll of Intercultural Studies		100%	
1	EDENZ Colleges Ltd		100%	
1	EnterpriseMIT		100%	
1	ICL Business School		100%	
1	Institute of Professional Legal Studies		100%	
1	Kyrewood Equestrian Centre Limited		100%	
1	Nelson Aviation College		100%	
1	New Zealand College of Chiropractic		100%	
1	New Zealand Management Academies		100%	
1	New Zealand School of Radio Limited		100%	
1	New Zealand Tertiary College Limited		100%	
1	New Zealand Training Centre		100%	
1	North Shore International Academy (NSIA)		100%	
1	North Shore Language School		100%	
1	NZ College of Massage		100%	
1	NZ School of Acupuncture & TCM		100%	
1	Pacific Int Hotel Management School Ltd		100%	
1	Palmerston North School of Design Ltd		100%	

Modian: 23%



This measure shows the proportion of students in a given year who progress to study at a higher level after completing a qualification at levels 1 - 4.

		Median:	23%		
1	Laidlaw College Incorporated		95%	1	Evolution School of Holisti
2	Manaakitanga Aotearoa Charitable Trust		90%	1	KAAT Trust
3	Whitecliffe College of Arts and Design		88%	1	Manaakitanga Aotearoa C
4	Peter Minturn (NZ) Goldsmith School		83%	1	Nelson Aviation College
5	ACG Yoobee School of Design.		81%	1	Skills 4 Work Incorporated
6	NZ School of Outdoor Studies Limited		80%	1	Southern Wings Limited
7	Hungry Creek Art and Crafts School		67%	1	Trinity Methodist Theologi
8	Patricks School of Hairdressing Limited		65%	8	College of Law NZ
9	The Sir Edmund Hillary Outdoor Pursuits		64%	9	New Zealand College of C
10	Alphacrucis Limited		63%	10	NZ School of Outdoor Stu
11	New Zealand Management Academies		58%	11	Techtorium NZ Institute of
12	New Zealand Career College Ltd		57%	12	HLC
13	The Learning Connexion Limited		55%	13	Institute of Professional Le
14	Faith Bible College		50%	14	Air Hawke's Bay Ltd
14	Lotus Holistic Centre		50%	15	Toi Whakaari: NZ Drama
14	Te Ata Hou Trust		50%	16	International Aviation Acad
17	Te Wananga Takiura		49%	17	Mr Barber Training Centre
18	Martin-Hautus		47%	18	EDENZ Colleges Ltd
19	Design and Arts College of NZ Ltd		45%	19	Eastwest Coll of Intercultu
20	International Travel College of NZ		44%	20	Sir George Seymour Colle
21	Servilles Academy Limited		43%	21	Travel Careers & Training
22	Excel Ministries - Performing Arts		42%	22	Kyrewood Equestrian Cen
23	Alphacrucis International College		41%	23	South Seas Film & Televis
24	The Hairdressing College		41%	24	Academy of Diving Trust



This measure shows the proportion of students in a given year that complete a qualification or re-enrol at the same tertiary education organisation in the following year.

#### Median: 77% lution School of Holistic Therapies 100% AT Trust 100% naakitanga Aotearoa Charitable Trust 100% son Aviation College 100% 100% Is 4 Work Incorporated thern Wings Limited 100% ity Methodist Theological College 100% 98% ege of Law NZ Zealand College of Chiropractic 98% School of Outdoor Studies Limited 97% htorium NZ Institute of IT Ltd 96% 96% itute of Professional Legal Studies 96% Hawke's Bay Ltd 96% Whakaari: NZ Drama School 95% rnational Aviation Academy of NZ Ltd 94% 93% Barber Training Centre ENZ Colleges Ltd 93% twest Coll of Intercultural Studies 93% George Seymour College 93% 93% el Careers & Training Limited ewood Equestrian Centre Limited 92% th Seas Film & Television School Ltd 91%

Disclaimer: The results in this report are generated from data submitted by Tertiary Education Organisations. While efforts have been made to verify the information, the Tertiary Education Commission does not attest to the accuracy or completeness of the results.

91%

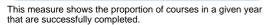


## **New Zealand Playcentre Federation Inc**

Modian: 85%

Organisation Type: Private Training Establishment Year: 2013 Fund: Student Achievement Component

Successful Completion of Courses



		Median:	85%	
25	Institute of Professional Legal Studies		95%	1
26	Patricks School of Hairdressing Limited		95%	1
27	Quantum Education Group Limited		95%	1
28	Quantum Education Group QT Limited		95%	1
29	North Shore International Academy (NSIA)		94%	1
30	School of Business Ltd		94%	1
31	Toi Whakaari: NZ Drama School		94%	1
32	Rangi Ruru Early Childhood College		94%	1
33	North Shore Language School		94%	1
34	Tectra Limited		94%	1
35	Ardmore Flying School		94%	1
36	Quantum Education Group ES Ltd		94%	1
37	Pacific Int Hotel Management School Ltd		94%	1
38	CTC Aviation Training (NZ) Limited		93%	1
39	EnterpriseMIT		93%	1
40	Martin-Hautus		93%	1
41	Auckland City Training School		93%	41
42	Mr Barber Training Centre		93%	42
43	New Zealand College of Chinese Medicine		93%	43
44	Sir George Seymour College		93%	44
45	Harrington\Vaughan Academy of Hairdress		92%	45
46	CPS Training		92%	46
47	Whitecliffe College of Arts and Design		92%	47
48	South Seas Film & Television School Ltd		92%	48



## Completion of **Qualifications**

This measure shows the proportion of students in a given year who complete a qualification.

Modian: 80%

		Median:	80%
1	Pathways Bible and Mission College		100%
1	Quantum Education Group QT Limited		100%
1	Raffles College of Design and Commerce		100%
1	Rangi Ruru Early Childhood College		100%
1	Rapu Ki Rua Institute		100%
1	Safety 'n Action Limited		100%
1	South Pacific Bible College		100%
1	South Pacific College of Natural Medicin		100%
1	Te Tari Puna Ora O Aotearoa/NZ Childcare		100%
1	The College of Future Learning NZ Ltd		100%
1	The Cut Above Academy Limited		100%
1	Tipu Ora		100%
1	Training For You Limited		100%
1	Trinity Methodist Theological College		100%
1	Waikato Aero Club (Inc)		100%
1	Whitecliffe College of Arts and Design		100%
41	NZ School of Outdoor Studies Limited		99%
42	Blueprint for Learning		99%
43	Skills 4 Work Incorporated		99%
44	Good Shepherd College - Te Hepara Pai		97%
45	Sir George Seymour College		97%
46	Toi Whakaari: NZ Drama School		96%
47	NZ Inst of Electrolysis & Beauty Therapy		96%
48	Patricks School of Hairdressing Limited		96%



This measure shows the proportion of students in a given year who progress to study at a higher level after completing a qualification at levels 1 - 4.

			Median:	23%		
,	25	Advanced Training Academy Limited		40%	25	Blueprint for Le
•	25	AIS St Helens		40%	26	The Hairdressi
•	25	Computer Power (NZ) Ltd (Spherion)		40%	27	NZ Inst of Elec
•	25	Palmerston North School of Design Ltd		40%	28	School of Busin
•	25	Te Kura Motuhake o Te Ataarangi Inc		40%	29	Ministry Trainir
•	30	Academy Group (NZ) Limited		40%	30	The Sir Edmur
•	31	ІТТІ		39%	31	Harrington\Vau
•	32	New Zealand Welding School		38%	31	New Zealand S
•	33	Naturopathic College of New Zealand		37%	33	Te Tari Puna C
•	34	Sir George Seymour College		37%	34	Taruna College
•	35	Advance Training Centres		36%	35	Queenstown R
•	35	Praxis		36%	36	Waikato Schoo
•	37	Travel Careers & Training Limited		36%	37	Animation Coll
•	38	The College of Future Learning NZ Ltd		35%	38	AMES Training
•	39	Lifeway College		34%	39	Alpha Training
•	40	Workforce Development Limited		34%	40	ITTI
•	41	BEST Pacific Institute of Education Ltd		34%	41	Pathways Bible
•	42	English Teaching College		33%	42	Peter Minturn
•	42	Raffles College of Design and Commerce		33%	43	New Zealand 1
,	44	Avonmore Tertiary Institute		32%	44	Rangi Ruru Ea
•	45	Ministry Training College Of Nz		32%	45	Quantum Educ
	46	Agriculture New Zealand		31%	46	South Pacific E
•	47	Turanga Ararau		31%	47	South Pacific O
•	48	Evolution School of Holistic Therapies		31%	48	Praxis



This measure shows the proportion of students in a given year that complete a qualification or re-enrol at the same tertiary education organisation in the following year.

%			Median:	77%
%	25	Blueprint for Learning		91%
%	26	The Hairdressing College		91%
%	27	NZ Inst of Electrolysis & Beauty Therapy		91%
%	28	School of Business Ltd		90%
%	29	Ministry Training College Of Nz		90%
%	30	The Sir Edmund Hillary Outdoor Pursuits		89%
%	31	Harrington\Vaughan Academy of Hairdress		89%
%	31	New Zealand School of Radio Limited		89%
%	33	Te Tari Puna Ora O Aotearoa/NZ Childcare		89%
%	34	Taruna College		89%
%	35	Queenstown Resort College		89%
%	36	Waikato School of Hairdressing Limited		88%
%	37	Animation College New Zealand Limited		88%
%	38	AMES Training and Resource Centre Ltd		88%
%	39	Alpha Training Centre		88%
%	40	ІТТІ		87%
%	41	Pathways Bible and Mission College		87%
%	42	Peter Minturn (NZ) Goldsmith School		86%
%	43	New Zealand Tertiary College Limited		86%
%	44	Rangi Ruru Early Childhood College		86%
%	45	Quantum Education Group QT Limited		86%
%	46	South Pacific Bible College		86%
%	47	South Pacific College of Natural Medicin		86%
%	48	Praxis		85%

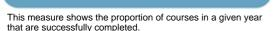


## **New Zealand Playcentre Federation Inc**

Modian: 85%

Organisation Type: Private Training Establishment Year: 2013 Fund: Student Achievement Component

Successful Completion of Courses



		Median:	85%		
49	New Zealand Inst of Fashion Tech Ltd		92%	49	
50	Land Based Training Limited		92%	50	
51	Blueprint for Learning		91%	51	
52	Good Shepherd College - Te Hepara Pai		91%	52	1
53	People Potential Limited		91%	53	
54	Kyrewood Equestrian Centre Limited		91%	54	I
55	Air Hawke's Bay Ltd		91%	55	I
56	New Zealand Tertiary College Limited		90%	56	I
57	Te Kura Motuhake o Te Ataarangi Inc		90%	57	I
58	Academy of Diving Trust		90%	58	
59	Aperfield Montessori Trust		90%	59	
60	Animation College New Zealand Limited		89%	60	I
61	New Zealand Management Academies		89%	61	I
62	Faith Bible College		89%	62	
63	South Pacific College of Natural Medicin		89%	63	I
64	NZ School of Food and Wine Ltd		89%	64	,
65	Southern Wings Limited		89%	65	
66	New Zealand Career College Ltd		89%	66	I
67	Academy Group (NZ) Limited		89%	67	I
68	EDENZ Colleges Ltd		89%	68	
69	Vineyard College		89%	69	;
70	International Aviation Academy of NZ Ltd		89%	70	,
71	Evolution School of Holistic Therapies		89%	71	1
72	Action Adventure		89%	72	1



#### Completion of Qualifications

This measure shows the proportion of students in a given year who complete a qualification.

Median: 80%

		mealan.	0070
49	Anamata PTE - Whakatane		95%
50	The Learning Connexion Limited		95%
51	Alpha Training Centre		94%
52	Wellpark College		93%
53	ATC New Zealand		93%
54	Mr Barber Training Centre		92%
55	Manaakitanga Aotearoa Charitable Trust		91%
56	Porse ECE Training (NZ) Limited		91%
57	Land Based Training Limited		91%
58	Te Ata Hou Trust		91%
59	Ashton Warner Nanny Academy		91%
60	Harrington\Vaughan Academy of Hairdress		91%
61	Peter Minturn (NZ) Goldsmith School		90%
62	Auckland City Training School		90%
63	NZ College of Early Childhood Education		90%
64	Community Colleges New Zealand Ltd		90%
65	Advanced Training Academy Limited		88%
66	People Potential Limited		88%
67	International College of Camille		88%
68	Academy Group (NZ) Limited		88%
69	School of Business Ltd		87%
70	Carey Baptist College		87%
71	Vineyard College		87%
72	Waikato Institute for Leisure and Sport		87%



This measure shows the proportion of students in a given year who progress to study at a higher level after completing a qualification at levels 1 - 4.

		alan.	2070		
49	Harrington\Vaughan Academy of Hairdress		30%	49	Porse
50	Academy of Diving Trust		30%	50	Te Wa
51	New Zealand School of Education Limited		30%	51	Solor
52	Tipu Ora		29%	51	Viney
53	The Hairdressing Academy & Col of Beauty		29%	53	Intern
54	Auckland City Training School		28%	54	The C
54	New Zealand Inst of Fashion Tech Ltd		28%	55	Ashto
56	Action Adventure		28%	56	Good
57	Mara Marketing Limited		28%	57	Mahu
58	EastBay Rural Education Activities Inc.		27%	58	Tipu (
59	New Zealand Institute of Sport		27%	59	New 2
60	DAS International Academy		27%	60	Servil
61	The Cut Above Academy Limited		27%	61	Hair to
62	Quantum Education Group ES Ltd		27%	62	NZ Gi
63	Training For You Limited		26%	63	ACG
64	NZ Institute of Education 2007 Limited		26%	64	Safety
65	Onsite Education		25%	65	Palme
66	Anamata PTE - Whakatane		25%	66	Intern
67	Adventure Education		24%	67	AIS S
68	NZ College of Massage		24%	68	White
69	The Professional Bar & Restaurant School		24%	69	Media
70	Corporate Academy Group		23%	70	Peopl
71	ATC New Zealand		23%	71	New 2
72	People Potential Limited		23%	72	AMS



This measure shows the proportion of students in a given year that complete a qualification or re-enrol at the same tertiary education organisation in the following year.


Median:	23%		,	Median:	77%
	30%	49	Porse ECE Training (NZ) Limited		85%
	30%	50	Te Wananga Takiura		85%
	30%	51	Solomon Group		85%
	29%	51	Vineyard College		85%
	29%	53	International Pacific College NZ		85%
	28%	54	The Cut Above Academy Limited		84%
	28%	55	Ashton Warner Nanny Academy		84%
	28%	56	Good Shepherd College - Te Hepara Pai		84%
	28%	57	Mahurangi Technical Institute		84%
	27%	58	Tipu Ora		84%
	27%	59	New Zealand Inst of Fashion Tech Ltd		83%
	27%	60	Servilles Academy Limited		83%
	27%	61	Hair to Train		83%
	27%	62	NZ Graduate School of Education Limited		83%
	26%	63	ACG Yoobee School of Design.		83%
	26%	64	Safety 'n Action Limited		83%
	25%	65	Palmerston North School of Design Ltd		83%
	25%	66	International College of Camille		82%
	24%	67	AIS St Helens		82%
	24%	68	Whitecliffe College of Arts and Design		82%
	24%	69	Media Design School Limited		82%
	23%	70	People Potential Limited		82%
	23%	71	New Zealand Career College Ltd		82%
	23%	72	AMS Group Training		82%



## **New Zealand Playcentre Federation Inc**

Organisation Type: Private Training Establishment Year: 2013 Fund: Student Achievement Component

Successful Completion of **Courses** 



		Median:	85%	
73	Crown Institute of Studies		89%	73
74	Ashton Warner Nanny Academy		89%	74
75	Bethlehem Institute Limited		88%	75
76	Tipu Ora		88%	76
77	Queens Academic Group Limited		88%	77
78	The Cut Above Academy Limited		88%	78
79	Te Wananga Takiura		88%	79
80	Te Tari Puna Ora O Aotearoa/NZ Childcare		88%	80
81	Sue's Computer Training Company		87%	81
82	Praxis		87%	82
83	International College of Camille		87%	83
84	Laidlaw College Incorporated		87%	84
85	Waikato School of Hairdressing Limited		87%	85
86	New Zealand Skydiving School Ltd		86%	86
87	New Zealand Institute of Sport		86%	87
88	Raffles College of Design and Commerce		86%	88
89	Waikato Institute for Leisure and Sport		86%	89
90	Air New Zealand Aviation Institute		86%	90
91	Carey Baptist College		86%	91
92	Advanced Training Academy Limited		86%	92
93	The Sir Edmund Hillary Outdoor Pursuits		86%	93
94	International Pacific College NZ		86%	94
95	HLC		86%	95
96	Trinity Methodist Theological College		86%	96



This measure shows the proportion of students in a given year who complete a gualification.

		Median:	80%
73	Excel Ministries - Performing Arts		86%
74	NZ School of Food and Wine Ltd		86%
75	International Travel College of NZ		86%
76	Academy of Diving Trust		86%
77	Te Wananga Takiura		86%
78	New Zealand Career College Ltd		86%
79	Corporate Academy Group		86%
80	Taruna College		86%
81	Quantum Education Group ES Ltd		85%
82	Aronui Technical Training Centre		85%
83	South Seas Film & Television School Ltd		85%
84	Animation College New Zealand Limited		85%
85	Ministry Training College Of Nz		85%
86	ACG Yoobee School of Design.		83%
87	Faith Bible College		83%
88	Sue's Computer Training Company		83%
89	The Hairdressing College		83%
90	Waikato School of Hairdressing Limited		83%
91	EastBay Rural Education Activities Inc.		81%
92	New Zealand Skydiving School Ltd		81%
93	NZ Institute of Education 2007 Limited		81%
94	New Zealand Institute of Sport		81%
95	Praxis		80%
96	G & H Training		80%





		Median:	23%	
73	Auckland Hotel & Chefs Training School		22%	7
73	MSL Training Ltd		22%	7
73	New Zealand College of Chinese Medicine		22%	7
73	Te Roopu A Iwi o Te Arawa		22%	7
73	Wellington Nannies College Limited		22%	7
78	Quantum Education Group Limited		22%	7
79	Hair to Train		22%	7
80	Ashton Warner Nanny Academy		21%	8
81	Learning Post Ltd		20%	8
82	Netcor Campus (NZ Education & Tourism)		19%	8
83	PEI		19%	8
84	Elliott Hairdressing Training Centre Ltd		18%	8
85	Quantum Education Group QT Limited		18%	8
86	Metro Training Services (MTS)		18%	8
87	North Shore Language School		18%	8
88	Waikato School of Hairdressing Limited		17%	8
89	Rapu Ki Rua Institute		16%	8
90	EDENZ Colleges Ltd		15%	9
91	Te Kohanga Reo National Trust Board		15%	9
92	Tectra Limited		15%	9
93	Taratahi Agricultural Training Centre		15%	9
94	Vineyard College		14%	9
95	Waikato Institute for Leisure and Sport		14%	9
96	Aromaflex Academy		14%	9



This measure shows the proportion of students in a given year that complete a qualification or re-enrol at the same tertiary education organisation in the following year.

Madian 770

3%			Median:	77%
2%	73	MSL Training Ltd		82%
2%	73	NZ School of Food and Wine Ltd		82%
2%	73	Te Roopu A Iwi o Te Arawa		82%
2%	76	NZ School of Acupuncture & TCM		82%
2%	77	Construction Trade Training Unit		82%
2%	78	Gestalt Institute of NZ		82%
2%	79	Excel Ministries - Performing Arts		82%
1%	80	Academy Group (NZ) Limited		82%
0%	81	Land Based Training Limited		81%
9%	81	Pacific Int Hotel Management School Ltd		81%
9%	83	Bethlehem Institute Limited		81%
8%	83	Hungry Creek Art and Crafts School		81%
8%	85	Air New Zealand Aviation Institute		81%
8%	86	Wellcare Education Limited		80%
8%	87	Target Education		80%
7%	88	Ag Challenge Limited		80%
6%	89	Wellington Nannies College Limited		79%
5%	90	New Zealand Training Centre		79%
5%	91	Action Adventure		79%
5%	92	The National School of Aesthetics		79%
5%	93	Wellpark College		78%
4%	94	Lifeway College		78%
4%	95	Faith Bible College		78%
4%	96	Anamata PTE - Whakatane		78%



## **New Zealand Playcentre Federation Inc**

Madian, 050/

Organisation Type: Private Training Establishment Year: 2013 Fund: Student Achievement Component

Successful Completion of Courses



		Median:	85%	
97	Catholic Institute of Aotearoa NZ		86%	97
98	AMS Group Training		86%	98
99	NZ School of Acupuncture & TCM		86%	99
100	NZ Institute of Education 2007 Limited		86%	100
101	Airways Training Centre		85%	101
102	The Learning Connexion Limited		85%	102
103	Porse ECE Training (NZ) Limited		85%	103
104	Servilles Academy Limited		85%	104
105	International Travel College of NZ		85%	105
106	Taruna College		84%	106
107	Bay of Plenty College of Homeopathy Ltd		84%	107
108	Fairview Educational Services Limited		84%	108
109	Ag Challenge Limited		84%	109
110	Maata Waka Enterprises		84%	110
111	MSL Training Ltd		84%	111
112	Wellpark College		83%	112
113	The Hairdressing College		83%	113
114	Excel Ministries - Performing Arts		83%	114
115	New Zealand Playcentre Federation Inc		83%	115
116	Queenstown Resort College		83%	116
117	AIS St Helens		83%	117
118	Media Design School Limited		82%	118
119	Hungry Creek Art and Crafts School		82%	119
120	English Teaching College		82%	120



#### Completion of Qualifications

This measure shows the proportion of students in a given year who complete a qualification.

Median: 80%

	Med	lian.	0078
97	Taranaki Educare		80%
98	Auckland Hotel & Chefs Training School		79%
99	New Zealand Welding School		79%
100	Air New Zealand Aviation Institute		79%
101	Advance Training Centres		79%
102	Bethlehem Institute Limited		79%
103	Waikato Institute of Education		79%
104	MSL Training Ltd		79%
105	Quantum Education Group Limited		78%
106	Avonmore Tertiary Institute		78%
107	Servilles Academy Limited		78%
108	NZ Graduate School of Education Limited		77%
109	Agriculture New Zealand		77%
110	Martin-Hautus		77%
111	SAE Institute		76%
112	Adventure Education		75%
113	Hungry Creek Art and Crafts School		75%
114	Turanga Ararau		75%
115	Catholic Institute of Aotearoa NZ		75%
116	The National School of Aesthetics		75%
117	KAAT Trust		75%
118	English Teaching College		75%
119	Polyethnic Institute of Studies		74%
120	Ag Challenge Limited		74%

#### Student Progresssion to Higher Level Study

This measure shows the proportion of students in a given year who progress to study at a higher level after completing a qualification at levels 1 - 4.

		weulan.	23%		
97	Crown Institute of Studies		13%	97	С
98	Whitireia New Zealand Limited		13%	98	N
99	Agribusiness Training Limited		12%	99	N
100	National College of Security Personnel		11%	100	R
101	School of Business Ltd		11%	101	A
102	Nelson Technical Institute Ltd		11%	102	G
103	Samala Robinson Academy Ltd		10%	103	L
104	Polyethnic Institute of Studies		10%	104	Ρ
104	Stotts Correspondence Education Ltd		10%	105	N
106	Air New Zealand Aviation Institute		10%	106	A
107	Waikato Institute of Education		10%	107	Ir
108	Kyrewood Equestrian Centre Limited		9%	108	N
108	NZ Inst of Electrolysis & Beauty Therapy		9%	109	Т
108	Solomon Group		9%	110	Т
111	New Zealand School of Radio Limited		8%	111	N
112	Ag Challenge Limited		8%	112	N
112	Elite Int School Of Beauty Therapy		8%	113	С
114	Mahurangi Technical Institute		8%	113	С
115	Land Based Training Limited		7%	113	N
116	Trade Education Limited		7%	113	Т
117	Aronui Technical Training Centre		7%	117	A
118	NZ School of Food and Wine Ltd		7%	118	R
119	Community Colleges New Zealand Ltd		6%	119	Т
120	Porse ECE Training (NZ) Limited		6%	120	N



This measure shows the proportion of students in a given year that complete a qualification or re-enrol at the same tertiary education organisation in the following year.

Median:	23%		1	Median:	77%
	13%	97	CPS Training		78%
	13%	98	North Shore International Academy (NSIA)		78%
	12%	99	NZ Institute of Education 2007 Limited		78%
	11%	100	Rapu Ki Rua Institute		77%
	11%	101	Auckland Hotel & Chefs Training School		77%
	11%	102	Quantum Education Group Limited		77%
	10%	103	Laidlaw College Incorporated		77%
	10%	104	Polyethnic Institute of Studies		76%
	10%	105	New Zealand Institute of Sport		76%
	10%	106	ATC New Zealand		76%
	10%	107	International Travel College of NZ		76%
	9%	108	Netcor Campus (NZ Education & Tourism)		76%
	9%	109	The College of Future Learning NZ Ltd		76%
	9%	110	Tectra Limited		76%
	8%	111	New Zealand College of Chinese Medicine		75%
	8%	112	New Zealand Management Academies		75%
	8%	113	Corporate Academy Group		75%
	8%	113	CTC Aviation Training (NZ) Limited		75%
	7%	113	Martin-Hautus		75%
	7%	113	Trade Education Limited		75%
	7%	117	Auckland City Training School		74%
	7%	118	Royal Business College Limited		74%
	6%	119	Turanga Ararau		74%
	6%	120	New Zealand Skydiving School Ltd		73%



## **New Zealand Playcentre Federation Inc**

Organisation Type: Private Training Establishment Year: 2013 Fund: Student Achievement Component

Successful Completion of Courses



Qualifications

Completion of

This measure shows the proportion of courses in a given year that are successfully completed.

	Μ	edian:	85%		
121	Turanga Ararau		82%	121	Techtorium NZ
122	NZ College of Massage		82%	122	Literacy Aotear
123	Aromaflex Academy		82%	123	Te Roopu A Iwi
124	ACG Yoobee School of Design.		82%	124	Taratahi Agricu
125	Auckland Hotel & Chefs Training School		82%	125	Construction Tr
126	The National School of Aesthetics		81%	126	Workforce Deve
127	Target Education		81%	127	Fairview Educa
128	Advance Training Centres		81%	128	Premier Hairdre
129	Skills 4 Work Incorporated		81%	129	Lotus Holistic C
130	Corporate Academy Group		81%	130	Solomon Group
131	NZ Graduate School of Education Limited		81%	131	Tectra Limited
132	Taratahi Agricultural Training Centre		81%	132	The Sir Edmund
133	Solomon Group		81%	133	Evolution School
134	Ministry Training College Of Nz		81%	134	Netcor Campus
135	Nelson Technical Institute Ltd		81%	135	Onsite Educatio
136	Agriculture New Zealand		81%	136	The Hairdressin
137	Design and Arts College of NZ Ltd		81%	137	Design and Arts
138	NZ College of Early Childhood Education		80%	138	Elite Int School
139	Waikato Institute of Education		80%	139	New Zealand S
140	Adventure Education		80%	140	Hair to Train
141	Naturopathic College of New Zealand		80%	141	CPS Training
142	New Zealand School of Education Limited		80%	142	Ardmore Flying
143	Te Roopu A Iwi o Te Arawa		80%	143	Whitireia New Z
144	Polyethnic Institute of Studies		80%	144	Safety N Action



This measure shows the proportion of students in a given year who complete a qualification.

		Median:	80%
121	Techtorium NZ Institute of IT Ltd		73%
122	Literacy Aotearoa		73%
123	Te Roopu A Iwi o Te Arawa		73%
124	Taratahi Agricultural Training Centre		72%
125	Construction Trade Training Unit		72%
126	Workforce Development Limited		71%
127	Fairview Educational Services Limited		71%
128	Premier Hairdressing Academy		71%
129	Lotus Holistic Centre		71%
130	Solomon Group		71%
131	Tectra Limited		70%
132	The Sir Edmund Hillary Outdoor Pursuits		70%
133	Evolution School of Holistic Therapies		70%
134	Netcor Campus (NZ Education & Tourism)		70%
135	Onsite Education		70%
136	The Hairdressing Academy & Col of Beauty		69%
137	Design and Arts College of NZ Ltd		68%
138	Elite Int School Of Beauty Therapy		68%
139	New Zealand School of Education Limited		68%
140	Hair to Train		67%
141	CPS Training		67%
142	Ardmore Flying School		66%
143	Whitireia New Zealand Limited		65%
144	Safety N Action Limited		65%



This measure shows the proportion of students in a given year who progress to study at a higher level after completing a qualification at levels 1 - 4.

		Median:	23%
121	Taruna College		5%
122	Blueprint for Learning		5%
123	Target Education		5%
124	Premier Hairdressing Academy		5%
125	Safety 'n Action Limited		5%
126	Mr Barber Training Centre		5%
127	Wellcare Education Limited		4%
128	AMS Group Training		4%
129	International College of Camille		3%
130	Construction Trade Training Unit		3%
131	G & H Training		2%
132	Alpha Training Centre		0%
132	Ellipse Institute		0%
132	Fairview Educational Services Limited		0%
132	Framework Solutions Limited		0%
132	HLC		0%
132	New Zealand Tertiary College Limited		0%
132	Pacific Training Institute (PTI)		0%
132	Plant & Food Research		0%
132	Success Maker Education Centre		0%



This measure shows the proportion of students in a given year that complete a qualification or re-enrol at the same tertiary education organisation in the following year.

Modian: 779

%			Median:	77%
%	121	Premier Hairdressing Academy		73%
%	122	Quantum Education Group ES Ltd		73%
%	123	Design and Arts College of NZ Ltd		73%
%	124	Aronui Technical Training Centre		73%
%	125	NZ College of Massage		72%
%	126	Elliott Hairdressing Training Centre Ltd		72%
%	127	Avonmore Tertiary Institute		72%
%	128	Agriculture New Zealand		72%
%	129	Bay of Plenty College of Homeopathy Ltd		71%
%	129	Onsite Education		71%
%	129	Sue's Computer Training Company		71%
%	132	Carey Baptist College		71%
%	133	Training For You Limited		71%
%	134	Patricks School of Hairdressing Limited		71%
%	134	Vet Nurse plus Limited		71%
%	136	New Zealand Welding School		71%
%	137	Waikato Institute for Leisure and Sport		71%
%	138	Samala Robinson Academy Ltd		71%
%	139	Raffles College of Design and Commerce		71%
%	140	G & H Training		71%
	141	Whitireia New Zealand Limited		70%
	142	SAE Institute		69%
	143	The Learning Connexion Limited		68%
	144	Advanced Training Academy Limited		68%



## **New Zealand Playcentre Federation Inc**

Organisation Type: Private Training Establishment Year: 2013 Fund: Student Achievement Component

Successful Completion of Courses



Qualifications

This measure shows the proportion of courses in a given year that are successfully completed.

		Median:	85%		
145	Elite Int School Of Beauty Therapy		80%	145	DAS International Academy
146	New Zealand Welding School		80%	146	Gestalt Institute of NZ
147	Onsite Education		79%	147	SENZ Training and Employment Centre
148	The Hairdressing Academy & Col of Beauty		79%	148	International Pacific College NZ
149	ATC New Zealand		79%	149	Vet Nurse plus Limited
150	East Auckland Performing Arts Limited		78%	150	Crown Institute of Studies
151	SAE Institute		78%	151	VETEL
152	Aronui Technical Training Centre		78%	152	Action Adventure
153	Lotus Holistic Centre		78%	153	Samala Robinson Academy Ltd
154	Samala Robinson Academy Ltd		78%	154	Wellcare Education Limited
155	Lifeway College		77%	155	Alphacrucis International College
156	G & H Training		77%	156	The Professional Bar & Restaurant Scho
157	Training For You Limited		77%	157	Nelson Technical Institute Ltd
158	National College of Security Personnel		75%	158	East Auckland Performing Arts Limited
159	Anamata PTE - Whakatane		75%	159	BEST Pacific Institute of Education Ltd
160	ІТТІ		75%	160	Te Kohanga Reo National Trust Board
161	Netcor Campus (NZ Education & Tourism)		75%	161	Te Kura Motuhake o Te Ataarangi Inc
162	Hair to Train		74%	162	Pacific Training Institute (PTI)
163	Avonmore Tertiary Institute		73%	163	National College of Security Personnel
164	Workforce Development Limited		73%	164	Royal Business College Limited
165	DAS International Academy		73%	165	Target Education
166	Gestalt Institute of NZ		72%	166	Future Skills Academy Limited
167	Alphacrucis International College		72%	167	Elliott Hairdressing Training Centre Ltd
168	Vet Nurse plus Limited		71%	168	Lifeway College



This measure shows the proportion of students in a given year who complete a qualification.

Madian 000

		Median:	80%
145	DAS International Academy		65%
146	Gestalt Institute of NZ		65%
147	SENZ Training and Employment Centre		65%
148	International Pacific College NZ		65%
149	Vet Nurse plus Limited		65%
150	Crown Institute of Studies		64%
151	VETEL		64%
152	Action Adventure		62%
153	Samala Robinson Academy Ltd		61%
154	Wellcare Education Limited		61%
155	Alphacrucis International College		59%
156	The Professional Bar & Restaurant School		58%
157	Nelson Technical Institute Ltd		58%
158	East Auckland Performing Arts Limited		58%
159	BEST Pacific Institute of Education Ltd		57%
160	Te Kohanga Reo National Trust Board		57%
161	Te Kura Motuhake o Te Ataarangi Inc		57%
162	Pacific Training Institute (PTI)		56%
163	National College of Security Personnel		55%
164	Royal Business College Limited		55%
165	Target Education		54%
166	Future Skills Academy Limited		54%

Student Progresssion to Higher Level Study

This measure shows the proportion of students in a given year who progress to study at a higher level after completing a qualification at levels 1 - 4.





This measure shows the proportion of students in a given year that complete a qualification or re-enrol at the same tertiary education organisation in the following year.

		Median:	77%
145	New Zealand School of Education Limited		66%
146	Crown Institute of Studies		66%
147	Taratahi Agricultural Training Centre		66%
148	Fairview Educational Services Limited		65%
149	The Hairdressing Academy & Col of Beauty		65%
150	DAS International Academy		65%
151	Maata Waka Enterprises		65%
152	Waikato Institute of Education		64%
153	The Film School		64%
154	Workforce Development Limited		63%
155	Adventure Education		62%
156	Te Kohanga Reo National Trust Board		62%
157	NZ College of Early Childhood Education		62%
158	Aromaflex Academy		60%
159	East Auckland Performing Arts Limited		60%
159	Te Ata Hou Trust		60%
161	Elite Int School Of Beauty Therapy		59%
62	Queens Academic Group Limited		59%
163	Te Wananga Whare Tapere O Takitimu		59%
164	Te Kura Motuhake o Te Ataarangi Inc		58%
165	EastBay Rural Education Activities Inc.		58%
166	National College of Security Personnel		58%
67	ICL Business School		57%
168	The Professional Bar & Restaurant School		57%

Disclaimer: The results in this report are generated from data submitted by Tertiary Education Organisations. While efforts have been made to verify the information, the Tertiary Education Commission does not attest to the accuracy or completeness of the results.

52% 52%



## **New Zealand Playcentre Federation Inc**

Organisation Type: Private Training Establishment Year: 2013 Fund: Student Achievement Component

Successful Completion of Courses



Qualifications

This measure shows the proportion of courses in a given year that are successfully completed.

		Median:	85%		
169	Community Colleges New Zealand Ltd		71%	169	Naturopathic College of
170	Premier Hairdressing Academy		71%	170	Queens Academic Gro
171	Agribusiness Training Limited		70%	171	Aperfield Montessori T
172	Te Kohanga Reo National Trust Board		70%	172	Trade Education Limite
173	BEST Pacific Institute of Education Ltd		70%	173	Southern Wings Limite
174	Waikato Aero Club (Inc)		69%	174	HLC
175	The Professional Bar & Restaurant School		68%	175	Bay of Plenty College
176	EastBay Rural Education Activities Inc.		68%	176	Media Design School I
177	Future Skills Academy Limited		67%	177	Maata Waka Enterprise
178	Construction Trade Training Unit		67%	178	Success Maker Educa
179	Wellcare Education Limited		67%	179	ITTI
180	Success Maker Education Centre		67%	180	Mara Marketing Limite
181	Whitireia New Zealand Limited		66%	181	Aromaflex Academy
182	SENZ Training and Employment Centre		66%	182	New Zealand College
183	Trade Education Limited		65%	183	International Aviation A
184	Mara Marketing Limited		65%	184	National Council of YM
185	VETEL		64%	185	Queenstown Resort Co
186	ICL Business School		62%	186	Te Wananga Whare Ta
187	Te Wananga Whare Tapere O Takitimu		61%	187	Travel Careers & Train
188	Elliott Hairdressing Training Centre Ltd		52%	188	Laidlaw College Incorp
189	Pacific Training Institute (PTI)		51%	189	New Zealand Playcent
190	KAAT Trust		50%	190	Airways Training Centr
191	Alphacrucis Limited		43%	190	AMES Training and Re
192	The Film School		42%	190	Computer Power (NZ)



This measure shows the proportion of students in a given year who complete a qualification.

Modian: 80%

%			Median:	80%
%	169	Naturopathic College of New Zealand		51%
%	170	Queens Academic Group Limited		49%
%	171	Aperfield Montessori Trust		49%
%	172	Trade Education Limited		46%
%	173	Southern Wings Limited		42%
%	174	HLC		40%
%	175	Bay of Plenty College of Homeopathy Ltd		40%
%	176	Media Design School Limited		39%
%	177	Maata Waka Enterprises		39%
%	178	Success Maker Education Centre		39%
%	179	ІТТІ		38%
%	180	Mara Marketing Limited		37%
%	181	Aromaflex Academy		31%
%	182	New Zealand College of Chinese Medicine		26%
%	183	International Aviation Academy of NZ Ltd		23%
%	184	National Council of YMCAs of New Zealand		23%
%	185	Queenstown Resort College		17%
%	186	Te Wananga Whare Tapere O Takitimu		15%
%	187	Travel Careers & Training Limited		4%
%	188	Laidlaw College Incorporated		3%
%	189	New Zealand Playcentre Federation Inc		2%
%	190	Airways Training Centre		
%	190	AMES Training and Resource Centre Ltd		
%	190	Computer Power (NZ) Ltd (Spherion)		

### Student Progresssion to Higher Level Study

This measure shows the proportion of students in a given year who progress to study at a higher level after completing a qualification at levels 1 - 4.





This measure shows the proportion of students in a given year that complete a qualification or re-enrol at the same tertiary education organisation in the following year.

	Median:	77%
Catholic Institute of Aotearoa NZ		56%
Alphacrucis International College		56%
Aperfield Montessori Trust		53%
Agribusiness Training Limited		52%
Ardmore Flying School		52%
Lotus Holistic Centre		51%
Airways Training Centre		50%
Nelson Technical Institute Ltd		49%
BEST Pacific Institute of Education Ltd		48%
Community Colleges New Zealand Ltd		47%
English Teaching College		47%
Alphacrucis Limited		43%
Mara Marketing Limited		43%
North Shore Language School		43%
Pacific Training Institute (PTI)		42%
The NZ School of Travel & Tourism		40%
Naturopathic College of New Zealand		39%
Advance Training Centres		39%
Stotts Correspondence Education Ltd		37%
Literacy Aotearoa		36%
Success Maker Education Centre		35%
Metro Training Services (MTS)		32%
PEI		29%
EnterpriseMIT		20%



## **New Zealand Playcentre Federation Inc**

Organisation Type: Private Training Establishment Year: 2013 Fund: Student Achievement Component

Successful Completion of Courses

This measure shows the proportion of courses in a given year that are successfully completed.

		Median:	85%	
193	National Council of YMCAs of New Zealand		35%	190
194	AMES Training and Resource Centre Ltd		33%	190
195	Metro Training Services (MTS)		32%	190
196	The NZ School of Travel & Tourism		27%	190
197	Ecumenical Board of Theological Studies		25%	190
198	Travel Careers & Training Limited		4%	190
199	Computer Power (NZ) Ltd (Spherion)		3%	190
200	Ellipse Institute		0%	190
200	Mahurangi Technical Institute		0%	190
200	Plant & Food Research		0%	190
200	Te Kotahitanga Training		0%	190



Completion of Qualifications

This measure shows the proportion of students in a given year who complete a qualification.

Median: 80%

CTC Aviation Training (NZ) Limited Ecumenical Board of Theological Studies Ellipse Institute Helicopter Flight Training Limited Mahurangi Technical Institute Metro Training Services (MTS) New Zealand Inst of Eashion Tech Ltd Plant & Food Research Te Kotahitanga Training

- The Film School
- The NZ School of Travel & Tourism



This measure shows the proportion of students in a given year who progress to study at a higher level after completing a qualification at levels 1 - 4.





This measure shows the proportion of students in a given year that complete a qualification or re-enrol at the same tertiary education organisation in the following year.

Median: 23%

wedian:	11%
	4.00/

193	New Zealand Playcentre Federation Inc	19%
194	Ellipse Institute	19%
195	Framework Solutions Limited	17%
196	Computer Power (NZ) Ltd (Spherion)	9%
197	Te Whare Wananga O Te Pihopatanga	5%
198	Chubb Training Solutions	0%
198	Ecumenical Board of Theological Studies	0%
198	Plant & Food Research	0%
198	Taranaki Educare	0%
198	Waikato Aero Club (Inc)	0%
198	Workbase	0%