

All Private Training Establishments

Year: 2009



*Information not available at this level

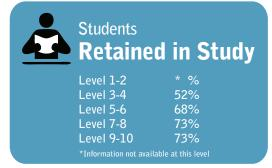
This measure shows the proportion of courses in a given year that are successfully completed.



This measure shows the proportion of students in a given year who complete a qualification.



This measure shows the proportion of students in a given year who progress to study at a higher level after completing a qualification at levels 1-4.



This measure shows the proportion of students in a given year who complete a qualification or re-enrol at the same tertiary education organisation in the following year.

About Private Training Establishments

The TEC funds 199 individual Private Training Establishments through its Student Achievement Component fund. These organisations range in size from those receiving funding for fewer than 20 to those receiving funding for over 1,500 equivalent full-time student places. The details in this document are only about Student Achievement Component funded provision.

In many cases, Private Training Establishments also receive other TEC or Government funding. This, along with the differences in size means that meaningful comparison between Private Training Establishments can be difficult.

The type of students at a specific Private Training Establishment will influence its performance as well as the quality of the provision. For example, part-time and extra-mural students often have work or family commitments and cannot devote as much time and energy to their studies. They may also have different study goals.

Government expectations of Private Training Establishments

The Government expects Private Training Establishments to:

- Enable students to complete high-quality qualifications that lead to employment or higher-level education
- Deliver tailored learning opportunities, such as marae and iwibased provision and Pasifika learning environments
- Provide specialised qualifications and training

Tertiary Education Strategy

The Tertiary Education Strategy calls for better performance from the tertiary education sector as well as raising achievement for all learners under 25, and for Māori and Pacific learners.

Context	
Number of students in total:	47,715
Number of equivalent full- time student places:	27,878

Student ethnicity*		Level of study	
European	52%	Level 1-2	0%
Māori	26%	Level 3-4	58%
Pacific	17%	Level 5-6	28%
Asian	11%	Level 7-8	11%
Other	4%	Level 9-10	1%

^{*}Total may exceed 100% as some students identify with more than one ethnicity.

Disclaimer: The results in this report are generated from data submitted by Tertiary Education Organisations. While efforts have been made to verify the information, the Tertiary Education Commission does not attest to the accuracy or completeness of the results.

Report Version: 3 Date Effective: 21 August, 2010



Taranaki Educare Training Trust

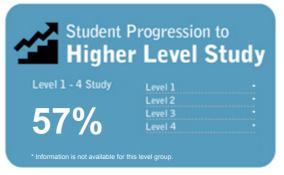
Organisation Type: Private Training Establishment Year: 2009




This measure shows the proportion of courses in a given year that are successfully completed.

	etion of ification	s
All Levels of Study	Level 1-2	
	Level 3-4	
1000/	Level 5-6	
100%	Level 7-8	
	Level 9-10	

This measure shows the proportion of students in a given year who complete a qualification.



This measure shows the proportion of students in a given year who progress to study at a higher level after completing a qualification at levels 1 - 4.



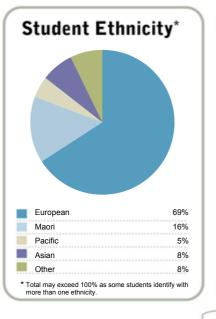
This measure shows the proportion of students in a given year that complete a qualification or re-enrol at the same tertiary education organisation in the following year.

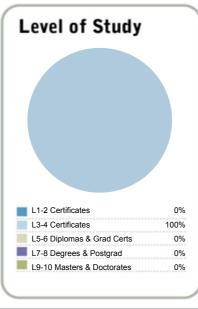
Context

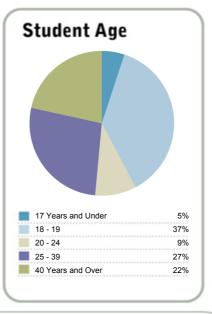
EFTS*: 13 Students: 26

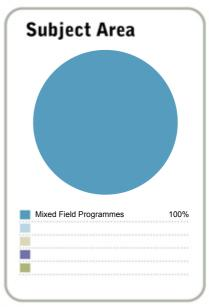
Further information about student characteristics may be available on the organisation's website.

* Number of equivalent full time students











Contacts

NEW PLYMOUTH 4340 New Zealand 06 758 4115

www.taranakieducare.ac.nz

Disclaimer: The results in this report are generated from data submitted by Tertiary Education Organisations. While efforts have been made to verify the information, the Tertiary Education Commission does not attest to the accuracy or completeness of the results.

Report Name: Taranaki Educare Training Trust

Report Version: 3

Date Effective: 1 September, 2010

Page Title: Educational Performance & Contextual Information



Taranaki Educare Training Trust

Organisation Type: Private Training Establishment Year: 2009



This measure shows the proportion of courses in a given year that are successfully completed.



Completion of

This measure shows the proportion of students in a given year who complete a qualification.



Student Progression to **Higher Level Study**

This measure shows the proportion of students in a given year who progress to study at a higher level after completing a qualification at levels 1 - 4.



This measure shows the proportion of students in a given year that complete a qualification or re-enrol at the same tertiary education organisation in the following year.

> 100% 100%

							quai	ilication at levels 1 - 4.			euu	cation organisation in the following
	Med	dian: 74%			Median:	71%			Median:	20%		
1	EDENZ Colleges Ltd	100%	1	Action Adventure		100%	1	Pacific Training Institute		100%	1	Manaakitanga Aotearoa Charitable Trus
1	Manaakitanga Aotearoa Charitable Trust	100%	1	Agribusiness Training Limited		100%	1	Peter Minturn Goldsmith School Limited		100%	1	RuralTec Ltd
5	South Pacific Bible College	99%	1	Air New Zealand Ltd (People Devt & Trng)		100%	3	AMES Training & Resource Centre Limited		85%	1	Taranaki Educare Training Trust
6	Land Based Training Ltd	98%	1	AMES Training & Resource Centre Limited		100%	4	Manaakitanga Aotearoa Charitable Trust		83%	5	Trade Education
7	Tipu Ora Charitable Trust	98%	1	Ardmore Flying School Ltd		100%	5	Hungry Creek Art And Crafts School		73%	6	The New Zealand Film & Television Sc
8	College of Law New Zealand Limited	98%	1	Carey Baptist College		100%	6	Natcoll Design Technology		71%	7	Elliott Hairdressing Training Centre
9	Eastwest College of Intercultural Studie	97%	1	EDENZ Colleges Ltd		100%	7	Whitecliffe College of Arts and Design		69%	8	Peter Minturn Goldsmith School Limited
10	Peter Minturn Goldsmith School Limited	97%	1	Horowhenua Learning Centre		100%	8	Hair to Train		67%	9	Air New Zealand Ltd (People Devt & Tr
11	New Zealand College of Chiropractic	97%	1	Land Based Training Ltd		100%	8	Palmerston North School of Design		67%	10	EDENZ Colleges Ltd
12	NZ Training Centre	97%	1	Mahurangi Technical Institute		100%	10	Alphacrucis Limited		66%	11	Faith Bible College
13	NZ School of Outdoor Studies Limited	96%	1	NZ College of Early Childhood Education		100%	11	New Zealand Tertiary College		65%	12	Excel Ministries Schl of Performing Arts
14	The New Zealand Film & Television School	95%	1	NZ School of Acupuncture & TCM		100%	12	Learning Post Limited		62%	13	South Pacific Bible College
15	Occupational Safety Management (NZ) Ltd	95%	1	Pacific Intl Hotel Mgmt School		100%	13	Martin-Hautus Pacific Peoples Inst		60%	14	The New Zealand School of Radio
16	South Seas Film and Television School	94%	1	South Pacific Bible College		100%	14	Taranaki Educare Training Trust		57%	15	South Seas Film and Television School
17	Rangi Ruru Early Childhood College	93%	1	Taranaki Educare Training Trust		100%	15	Te Wananga Takiura		56%	16	Wellington School of Beauty 2005 Ltd
18	Blueprint Centre For Learning	93%	1	The Learning Connexion Ltd		100%	16	International Travel College of NZ		53%	17	New Zealand College of Chiropractic
19	Air New Zealand Ltd (People Devt & Trng)	92%	1	Trade Education		100%	17	Sir George Seymour College		50%	18	Computer Power Institute
20	Mr Barber Ltd	92%	1	Trinity Methodist Theological College		100%	18	AIS St Helens		50%	19	Te Kura Motuhake O Te Ataarangi
21	NZ Inst of Electrolysis & Beauty Therapy	92%	1	Whitecliffe College of Arts and Design		100%	18	Laidlaw College		50%	20	Sir Edmund Hillary Outdoor Pursuits
22	ACTS Auckland City Training School	92%	21	AIS St Helens		99%	18	Te Kura Motuhake O Te Ataarangi		50%	21	Blueprint Centre For Learning
23	Good Shepherd College - Te Hepara Pai	92%	22	Pathways College of Bible & Mission		99%	21	Fairview Educational Services Limited		47%	22	College of Law New Zealand Limited

1	Taranaki Educare Training Trust	1009
5	Trade Education	979
6	The New Zealand Film & Television School	969
7	Elliott Hairdressing Training Centre	969
8	Peter Minturn Goldsmith School Limited	959
9	Air New Zealand Ltd (People Devt & Trng)	949
10	EDENZ Colleges Ltd	949
11	Faith Bible College	939
12	Excel Ministries Schl of Performing Arts	929
13	South Pacific Bible College	929
14	The New Zealand School of Radio	919
15	South Seas Film and Television School	919
16	Wellington School of Beauty 2005 Ltd	900
17	New Zealand College of Chiropractic	909
18	Computer Power Institute	899
19	Te Kura Motuhake O Te Ataarangi	889
20	Sir Edmund Hillary Outdoor Pursuits	889
21	Blueprint Centre For Learning	879
22	College of Law New Zealand Limited	879

How to read the graphs: 00% 00 Lorem ipsum Organisation Percentage

Disclaimer: The results in this report are generated from data submitted by Tertiary Education Organisations. While efforts have been made to verify the information, the Tertiary Education Commission does not attest to the accuracy or completeness of the results

Report Name: Taranaki Educare Training Trust

Date Effective: 1 September, 2010 Report Version: 3 Page Title: Comparative Educational Performance

Date/Time Created: 03/09/2010 - 16:42



Taranaki Educare Training Trust

Organisation Type: Private Training Establishment Year: 2009



This measure shows the proportion of courses in a given year that are successfully completed.



Completion of Qualifications

This measure shows the proportion of students in a given year who complete a qualification.



Student Progression to **Higher Level Study**

This measure shows the proportion of students in a given year who progress to study at a higher level after completing a qualification at levels 1 - 4.



This measure shows the proportion of students in a given year that complete a qualification or re-enrol at the same tertiary education organisation in the following year.

		Median:	74%			Median:	71
24	New Zealand College of Chinese Medicine		91%	23	Manaakitanga Aotearoa Charitable Trust		98
25	Pacific Intl Hotel Mgmt School		91%	24	Mr Barber Ltd		98
26	New Zealand Institute of Education 2007		91%	25	The New Zealand Film & Television School		98
27	Te Ata Hou Trust		90%	26	NZ Inst of Electrolysis & Beauty Therapy		96
28	Kyrewood Equestrian Centre		90%	27	RuralTec Ltd		95
29	Sir Edmund Hillary Outdoor Pursuits		90%	28	Nelson Technical Institute Ltd		94
30	Carey Baptist College		90%	29	New Zealand School of Education Limited		94
31	Advance Training Centres Limited		90%	30	Design and Arts College of New Zealand		94
32	Travel Careers and Training Limited		89%	31	Corporate Academy Group		93
33	Alpha Training and Development Centre		89%	32	Blueprint Centre For Learning		93
34	Mahurangi Technical Institute		89%	33	Lifeway College		93
35	Airways Training Centre		88%	34	Kyrewood Equestrian Centre		93
36	ACE Training Limited		88%	35	Eastwest College of Intercultural Studie		92
37	Ellipse Institute		88%	36	ACTS Auckland City Training School		92
38	WellCare Education Ltd		88%	37	New Zealand Radio Training School		92
39	The New Zealand School of Radio		88%	38	Phlair International College		91
40	New Zealand Tertiary College		87%	39	South Seas Film and Television School		91
41	Design and Arts College of New Zealand		87%	40	International Pacific College		90
42	Sir George Seymour College		87%	41	WellCare Education Ltd		89
43	Whitecliffe College of Arts and Design		86%	42	Faith Bible College		89
44	National School of Aesthetics		86%	43	Elliott Hairdressing Training Centre		89

	Wicdian	2070
22	Design and Arts College of New Zealand	44%
24	ATC New Zealand	42%
25	Rapu Ki Rua Institute	42%
26	Academy of Diving Trust	42%
27	Ministry Training College of NZ	41%
28	BEST Pacific Institute of Education	40%
29	Mara Marketing Ltd	40%
30	New Zealand Welding School	39%
31	Servilles Academy of Hairdressing	39%
32	NZ Institute of Sport	38%
33	Agriculture New Zealand	38%
34	Cut Above Academy	36%
35	Turanga Ararau	34%
36	New Zealand Management Academies Ltd	34%
37	Workforce Development Limited	34%
38	Advance Training Centres Limited	33%
38	Education & Training Consultants	33%
38	The Professional Bar & Restaurant School	33%
42	Academy New Zealand - Group	33%
43	Waikato School of Hairdressing Limited	32%
44	Training For You Ltd	31%

	0		
		Median:	66%
23	Pacific Intl Hotel Mgmt School		86%
25	Sir George Seymour College		86%
26	Corporate Academy Group		86%
27	The Hairdressing College		85%
28	AMES Training & Resource Centre Limited		85%
29	Samala Robinson Academy		85%
30	Wellington Nannies College Limited		85%
31	New Zealand College of Chinese Medicine		85%
32	Rangi Ruru Early Childhood College		85%
33	Natcoll Design Technology		84%
34	Travel Careers and Training Limited		84%
35	New Zealand Tertiary College		84%
36	Ardmore Flying School Ltd		84%
36	New Zealand Skydiving School Ltd		84%
38	NZ School of Acupuncture & TCM		84%
39	International Pacific College		83%
39	NZ Training Centre		83%
41	Media Design School Limited		83%
42	CPS Training		83%
43	Horowhenua Learning Centre		82%
44	Kyrewood Equestrian Centre		82%

Date Effective: 1 September, 2010

How to read the graphs:

00 Lorem ipsum 00%

Organisation Percentage

Disclaimer: The results in this report are generated from data submitted by Tertiary Education Organisations. While efforts have been made to verify the information, the Tertiary Education Commission does not attest to the accuracy or completeness of the results.

Report Name: Taranaki Educare Training Trust



Taranaki Educare Training Trust

Organisation Type: Private Training Establishment Year: 2009



This measure shows the proportion of courses in a given year that are successfully completed.



Completion of **Qualifications**

This measure shows the proportion of students in a given year who complete a qualification.



Median: 71%

Student Progression to Higher Level Study

This measure shows the proportion of students in a given year who progress to study at a higher level after completing a qualification at levels 1 - 4.



Students Retained in Study

This measure shows the proportion of students in a given year that complete a qualification or re-enrol at the same tertiary education organisation in the following year.

	Median:	74%
45	Whitireia Performing Arts Company	86%
46	New Zealand Radio Training School	86%
47	Porse ECE Training (NZ) Ltd	86%
48	Solomon Group	86%
49	Excel Ministries Schl of Performing Arts	86%
50	North Shore International Academy	85%
51	Queenstown Resort College	85%
52	Bethlehem Tertiary Institute	85%
53	NZ School of Acupuncture & TCM	85%
54	South Pacific College of Natural Therapy	85%
55	Wellington Nannies College Limited	84%
56	New Zealand Institute of Fashion Tech	84%
57	Faith Bible College	83%
58	Pathways College of Bible & Mission	83%
59	Taranaki Educare Training Trust	83%
60	Phlair International College	82%
61	Ashton Warner Nanny Academy	82%
62	Te Wananga Takiura	82%
63	Academy New Zealand - Group	82%
64	Aperfield Montessori Trust	82%
65	Canterbury College of Natural Medicine	82%

		wedian:	71%
44	International College of Camille		89%
45	Peter Minturn Goldsmith School Limited		88%
45	The New Zealand School of Radio		88%
47	New Zealand Career College Limited		87%
48	The Hairdressing College		87%
49	College of Law New Zealand Limited		86%
50	National School of Aesthetics		86%
51	Waikato Centre for Herbal Medicine Ltd		86%
52	Solomon Group		86%
53	Community Colleges New Zealand Ltd		85%
54	ACE Training Limited		85%
55	Ashton Warner Nanny Academy		84%
56	Te Ata Hou Trust		83%
57	Airways Training Centre		83%
58	Tectra Limited		83%
59	Porse ECE Training (NZ) Ltd		83%
60	Rangi Ruru Early Childhood College		83%
61	Media Design School Limited		82%
62	Wellington Nannies College Limited		82%
63	Academy New Zealand - Group		82%
64	Alpha Training and Development Centre		82%

	Me	edian:	20%
45	ACTS Auckland City Training School		31%
46	New Zealand Institute of Fashion Tech		31%
47	Going Places		31%
48	Winters the School of Hairdressing		30%
49	Advanced Training Academy Limited		29%
50	Practical Education Institute Ltd		29%
51	Anamata		29%
52	Action Adventure		28%
53	Phlair International College		28%
55	Quality Education		28%
56	Excel Ministries Schl of Performing Arts		27%
57	Corporate Academy Group		27%
58	Agribusiness Training Limited		26%
59	Waikato Institute of Education		26%
60	EOS Computer Training Limited		26%
61	Directions Appearance Technology Trng		25%
61	IT Training Limited		25%
61	Metro Training Services Limited		25%
61	The New Zealand School of Radio		25%
65	Naturopathic College of N Z Ltd		25%
65	Polyethnic Institute of Studies		25%

ec	lucation organisation in the following year.		
		Median:	66%
4	Land Based Training Ltd		82%
4	NZ Inst of Electrolysis & Beauty Therapy		82%
4	Whitecliffe College of Arts and Design		82%
4	3 Queenstown Resort College		82%
4	Advanced Training Academy Limited		81%
5	Eastwest College of Intercultural Studie		81%
5	The Nanny Centre New Zealand Limited		81%
5	2 Academy New Zealand - Group		80%
5	ACE Training Limited		80%
5-	Design and Arts College of New Zealand		80%
5	5 Lotus Holistic Centre		80%
5	New Zealand Radio Training School		79%
5	Ministry Training College of NZ		78%
5	National School of Aesthetics		78%
5	New Zealand School of Education Limited		78%
6	Phlair International College		78%
6	Ashton Warner Nanny Academy		78%
6:	2 Agriculture New Zealand		78%
6	3 Tipu Ora Charitable Trust		77%
6-	Gestalt Institute of NZ		76%
6	Hungry Creek Art And Crafts School		75%

	How to read the grap	ohs:
00	Lorem ipsum	00%
	Organisation	Percentage

Disclaimer: The results in this report are generated from data submitted by Tertiary Education Organisations. While efforts have been made to verify the information, the Tertiary Education Commission does not attest to the accuracy or completeness of the results.

Report Name: Taranaki Educare Training Trust

Date Eff

Report Version: 3 Page Title: Comparative Educational Performance Date/Time Created: 03/09/2010 - 16:42

Date Effective: 1 September, 2010



Taranaki Educare Training Trust

Organisation Type: Private Training Establishment Year: 2009



This measure shows the proportion of courses in a given year that are successfully completed.



Completion of Qualifications

This measure shows the proportion of students in a given year who complete a qualification.



Student Progression to Higher Level Study

This measure shows the proportion of students in a given year who progress to study at a higher level after completing a qualification at levels 1 - 4.



Students **Retained in Study**

This measure shows the proportion of students in a given year that complete a qualification or re-enrol at the same tertiary education organisation in the following year.

		Median:	74%			Median:	71%
66	Ardmore Flying School Ltd		82%	65	Sir George Seymour College		82%
67	Techtorium NZ Institute of Info Tech		81%	66	Rapu Ki Rua Institute		81%
68	Samala Robinson Academy		81%	67	Samala Robinson Academy		81%
69	Horowhenua Learning Centre		81%	68	Excel Ministries Schl of Performing Arts		80%
70	Taruna College		81%	69	Netcor Campus (NZ Education & Tourism)		80%
71	Media Design School Limited		81%	70	Eastbay Rural Ed Activities Prog (REAP)		80%
72	Wellpark College of Natural Therapies		80%	71	Advance Training Centres Limited		80%
73	Corporate Academy Group		80%	72	The New Zealand College of Massage		80%
74	Tectra Limited		80%	73	Hungry Creek Art And Crafts School		80%
75	Pacific Training Institute		80%	74	Ministry Training College of NZ		80%
76	AMES Training & Resource Centre Limited		80%	75	The College of Future Learning NZ		79%
77	Agriculture New Zealand		79%	76	Taruna College		79%
78	DAS Training Solutions Limited		79%	77	Training For You Ltd		78%
79	Lotus Holistic Centre		79%	78	New Zealand Tertiary College		78%
80	AIS St Helens		79%	79	Computer Power Institute		78%
81	Hungry Creek Art And Crafts School		79%	80	Natcoll Design Technology		77%
82	Freelance Animation School Limited		79%	81	New Zealand Institute of Fashion Tech		77%
83	Laidlaw College		79%	82	Travel Careers and Training Limited		77%
84	Sues Unlimited		78%	83	New Zealand Institute of Education 2007		76%
85	New Zealand School of Education Limited		78%	84	Hair to Train		76%
86	Academy of Diving Trust		78%	85	Agriculture New Zealand		76%

		Median.	20 /0
67	Tectra Limited		24%
68	Quantum Learning NZ Ltd		23%
69	Aronui Technical Training Centre		22%
70	Northern Business College (Head Office)		22%
71	Raffles College of Design and Commerce		21%
72	The Hairdressing College		21%
73	Sir Edmund Hillary Outdoor Pursuits		21%
74	National College of Security Personnel		20%
74	Solomon Group		20%
74	The Hairdressing Academy Ltd		20%
78	Avonmore Tertiary Academy		19%
79	The Nanny Centre New Zealand Limited		19%
80	Electec National College of Technology		18%
80	Te Ata Hou Trust		18%
82	EDENZ Colleges Ltd		17%
83	Ashton Warner Nanny Academy		17%
83	Eastbay Rural Ed Activities Prog (REAP)		17%
85	RuralTec Ltd		16%
86	Mahurangi Technical Institute		16%
87	Stotts Cengage Education		16%
88	DAS Training Solutions Limited		16%

	oddon organioddon in dio iononnig your		
		Median:	66%
66	South Pacific College of Natural Therapy		75%
67	Alpha Training and Development Centre		75%
68	Porse ECE Training (NZ) Ltd		75%
69	Mr Barber Ltd		75%
70	WellCare Education Ltd		74%
71	NZ School of Food & Wine		74%
72	Canterbury College of Natural Medicine		74%
73	BEST Pacific Institute of Education		73%
74	Academy of Diving Trust		73%
75	NZ Graduate School of Education		72%
76	AIS St Helens		72%
77	Lifeway College		72%
78	Wellpark College of Natural Therapies		72%
79	Netcor Campus (NZ Education & Tourism)		72%
80	Headquarters Hairdressing Academy		71%
81	Vineyard College		71%
82	Northern Business College (Head Office)		71%
83	Mahurangi Technical Institute		71%
84	Carey Baptist College		71%
85	Turanga Ararau		70%
86	NZ College of Early Childhood Education		70%

How to read the graphs: 00% 00 Lorem ipsum Organisation Percentage

Disclaimer: The results in this report are generated from data submitted by Tertiary Education Organisations. While efforts have been made to verify the information, the Tertiary Education Commission does not attest to the accuracy or completeness of the results

Report Name: Taranaki Educare Training Trust

Report Version: 3 Page Title: Comparative Educational Performance Date/Time Created: 03/09/2010 - 16:42

Date Effective: 1 September, 2010



Taranaki Educare Training Trust

Organisation Type: Private Training Establishment Year: 2009



This measure shows the proportion of courses in a given year that are successfully completed.



Completion of **Qualifications**

This measure shows the proportion of students in a given year who complete a qualification.



Student Progression to Higher Level Study

This measure shows the proportion of students in a given year who progress to study at a higher level after completing a qualification at levels 1 - 4.



This measure shows the proportion of students in a given year that complete a qualification or re-enrol at the same tertiary education organisation in the following year.

								quaii	rication at levels 1 - 4.			eau	cation organi
	Med	dian:	74%		Me	ledian:	71%			Median:	20%		
87	Anamata		78%	86	The Nanny Centre New Zealand Limited		75%	89	Vineyard College		16%	87	Aronui Techn
88	Ministry Training College of NZ		78%	87	NZ School of Outdoor Studies Limited		75%	90	Adventure Education Limited		15%	88	Te Wananga
89	Rapu Ki Rua Institute		77%	88	New Zealand Management Academies Ltd		75%	91	Aromaflex International Aromatherapy Sch		14%	89	Rapu Ki Rua
90	Hair to Train		77%	89	DAS Training Solutions Limited		75%	91	Crown Institute of Studies		14%	90	New Zealand
91	Lifeway College		77%	90	Aromaflex International Aromatherapy Sch		74%	91	Institute of Applied Learning Limited		14%	91	Taruna Colleg
92	Premier Hairdressing College		77%	91	New Zealand College of Chinese Medicine		74%	94	The New Zealand College of Massage		14%	92	Northland Ha
93	RuralTec Ltd		77%	92	South Pacific College of Natural Therapy		74%	95	Occupational Safety Management (NZ) Ltd		14%	93	The New Zea
94	NZ College of Early Childhood Education		77%	93	Premier Hairdressing College		73%	96	Horowhenua Learning Centre		14%	94	Bethlehem Te
95	Martin-Hautus Pacific Peoples Inst		76%	94	Vineyard College		73%	97	Headquarters Hairdressing Academy		13%	95	Hair to Train
96	Natcoll Design Technology		76%	95	Turanga Ararau		73%	97	NZ School of Food & Wine		13%	96	G and H Trair
97	Electec National College of Technology		76%	96	Auckland Hotel & Chefs Training School		72%	99	Tipu Ora Charitable Trust		13%	97	Freelance An
98	MSL Training Limited		76%	97	Aronui Technical Training Centre		72%	100	Lifeway College		13%	98	Cut Above Ad
99	ATC New Zealand		75%	98	Aperfield Montessori Trust		72%	100	Te Roopu a lwi o Te Arawa		13%	98	Solomon Gro
100	Community Colleges New Zealand Ltd		75%	99	MSL Training Limited		71%	102	MSL Training Limited		12%	100	NZ School of
101	Aronui Technical Training Centre		74%	100	Electec National College of Technology		71%	103	Waikato Institute for Leisure & Sport		12%	101	New Zealand
102	Agribusiness Training Limited		74%	101	Academy of Diving Trust		71%	104	New Zealand Institute of Education 2007		12%	102	Electec Natio
103	Alphacrucis Limited		74%	102	Headquarters Hairdressing Academy		70%	105	Netcor Campus (NZ Education & Tourism)		11%	103	International
104	NZ Institute of Sport		74%	103	NZ Graduate School of Education		70%	106	Auckland Hotel & Chefs Training School		11%	104	New Zealand
105	The Learning Connexion Ltd		74%	104	NZ School of Food & Wine		70%	106	Wellington Nannies College Limited		11%	105	Fairview Edu
106	Raffles College of Design and Commerce		74%	105	Sues Unlimited		70%	108	Ag Challenge Ltd		11%	106	Laidlaw Colle
107	Palmerston North School of Design		74%	106	International Travel College of NZ		69%	109	Samala Robinson Academy		11%	107	ATC New Zea

		Median:	66%
87	Aronui Technical Training Centre		70%
88	Te Wananga Takiura		70%
89	Rapu Ki Rua Institute		70%
90	New Zealand Institute of Fashion Tech		69%
91	Taruna College		69%
92	Northland Hairdressing Training School		68%
93	The New Zealand College of Massage		67%
94	Bethlehem Tertiary Institute		67%
95	Hair to Train		67%
96	G and H Training Limited		67%
97	Freelance Animation School Limited		67%
98	Cut Above Academy		67%
98	Solomon Group		67%
100	NZ School of Outdoor Studies Limited		66%
101	New Zealand Institute of Education 2007		66%
102	Electec National College of Technology		66%
103	International Travel College of NZ		66%
104	New Zealand Career College Limited		65%
105	Fairview Educational Services Limited		65%
106	Laidlaw College		65%
107	ATC New Zealand		65%

How to read the graphs:

00 Lorem ipsum 00%

Organisation Percentage

Disclaimer: The results in this report are generated from data submitted by Tertiary Education Organisations. While efforts have been made to verify the information, the Tertiary Education Commission does not attest to the accuracy or completeness of the results.

Report Name: Taranaki Educare Training Trust

Date Effective: 1 September, 2010



Taranaki Educare Training Trust

Organisation Type: Private Training Establishment Year: 2009



This measure shows the proportion of courses in a given year that are successfully completed.



Completion of **Qualifications**

This measure shows the proportion of students in a given year who complete a qualification.



Student Progression to Higher Level Study

This measure shows the proportion of students in a given year who progress to study at a higher level after completing a qualification at levels 1 - 4.



This measure shows the proportion of students in a given year that complete a qualification or re-enrol at the same tertiary education organisation in the following year.

							quali	fication at levels 1 - 4.			edu	cation organisation in the following year.		
	Median:	74%			Median:	71%		1	Median:	20%			Median:	66%
108	The Nanny Centre New Zealand Limited	73%	107	IT Training Limited		69%	110	Air New Zealand Ltd (People Devt & Trng)		10%	108	Workforce Development Limited		65%
109	Waikato Centre for Herbal Medicine Ltd	73%	108	NZ Institute of Sport		69%	111	Elliott Hairdressing Training Centre		10%	110	Alphacrucis Limited		64%
110	Vineyard College	73%	109	Lotus Holistic Centre		68%	112	Wellington School of Beauty 2005 Ltd		10%	111	Auckland Hotel & Chefs Training School		64%
111	Headquarters Hairdressing Academy	73%	110	Queenstown Resort College		68%	113	Porse ECE Training (NZ) Ltd		10%	112	Te Ata Hou Trust		64%
112	Eastbay Rural Ed Activities Prog (REAP)	73%	112	Cut Above Academy		67%	114	ILP Education & Training Ltd		10%	113	Eastbay Rural Ed Activities Prog (REAP)		63%
113	Elite International	73%	113	Techtorium NZ Institute of Info Tech		67%	115	Computer Power Institute		9%	114	North Shore International Academy		63%
114	NZ Graduate School of Education	72%	114	Elite International		67%	116	New Zealand Radio Training School		9%	115	International College of Camille		63%
115	International Pacific College	72%	115	BEST Pacific Institute of Education		67%	117	Travel Careers and Training Limited		8%	116	NZ Institute of Sport		62%
116	Auckland Hotel & Chefs Training School	72%	116	Northland Hairdressing Training School		67%	118	North Shore International Academy		8%	117	DAS Training Solutions Limited		62%
117	Turanga Ararau	72%	116	Te Kura Motuhake O Te Ataarangi		67%	119	Mr Barber Ltd		8%	118	ACTS Auckland City Training School		62%
118	Education & Training Consultants	72%	118	Te Wananga Whare Tapere O Takitimu		67%	120	Ruben Blades Hairdressing Academy		7%	119	Servilles Academy of Hairdressing		62%
119	Target Education	72%	119	Maata Waka Enterprises		66%	121	G and H Training Limited		7%	120	Maata Waka Enterprises		62%
120	Ag Challenge Ltd	72%	120	New Zealand Welding School		66%	122	Taruna College		7%	121	Avonmore Tertiary Academy		61%
121	New Zealand Management Academies Ltd	72%	121	Quantum Learning NZ Ltd		66%	123	Ellipse Institute		7%	122	New Zealand Management Academies Ltd		61%
122	International College of Camille	71%	122	Alphacrucis Limited		65%	124	WellCare Education Ltd		6%	123	SAE Institute		61%
123	Wellington Catholic Education Centre	71%	123	Servilles Academy of Hairdressing		64%	125	Northland Hairdressing Training School		6%	124	Martin-Hautus Pacific Peoples Inst		61%
124	Te Wananga Whare Tapere O Takitimu	71%	124	Adventure Education Limited		63%	126	Premier Hairdressing College		6%	125	Education & Training Consultants		60%
125	SAE Institute	71%	125	Anamata		63%	127	Chubb New Zealand Limited		5%	126	Waikato Centre for Herbal Medicine Ltd		60%
126	New Zealand Career College Limited	71%	126	Pacific Training Institute		62%	128	Framework Solutions Ltd		5%	127	Premier Hairdressing College		60%
127	IT Training Limited	71%	127	SAE Institute		62%	129	New Zealand College of Chinese Medicine		5%	128	Ellipse Institute		60%
128	New Zealand Career College (2010) Ltd	71%	128	Canterbury College of Natural Medicine		62%	130	Community Colleges New Zealand Ltd		4%	129	Elite International		60%

How to read the graphs:

00 Lorem ipsum 00%

Organisation Percentage

Disclaimer: The results in this report are generated from data submitted by Tertiary Education Organisations. While efforts have been made to verify the information, the Tertiary Education Commission does not attest to the accuracy or completeness of the results.

Report Name: Taranaki Educare Training Trust

Date Effective: 1 September, 2010



Taranaki Educare Training Trust

Organisation Type: Private Training Establishment Year: 2009



This measure shows the proportion of courses in a given year that are successfully completed.



Completion of Qualifications

This measure shows the proportion of students in a given year who complete a qualification.



Student Progression to **Higher Level Study**

This measure shows the proportion of students in a given year who progress to study at a higher level after completing a qualification at levels 1 - 4.



This measure shows the proportion of students in a given year that complete a qualification or re-enrol at the same tertiary education organisation in the following year.

		Median:	74%		M	Median:	71%
129	Cut Above Academy		71%	129	Polyethnic Institute of Studies		61%
130	Tumahaurangi Trust		71%	130	G and H Training Limited		61%
131	G and H Training Limited		70%	131	National College of Security Personnel		61%
132	CPS Training		70%	132	Laidlaw College		61%
133	Northland Hairdressing Training School		69%	133	CPS Training		60%
134	Ecumenical Board of Theological Studies		69%	133	Palmerston North School of Design		60%
135	The College of Future Learning NZ		69%	135	Quality Education		59%
136	Netcor Campus (NZ Education & Tourism)		69%	136	North Shore International Academy		59%
137	National College of Security Personnel		68%	137	Avonmore Tertiary Academy		59%
138	Fairview Educational Services Limited		68%	138	Fairview Educational Services Limited		58%
139	School of Business Limited		68%	139	Going Places		58%
140	NZ School of Food & Wine		68%	140	AMS Group Training		58%
141	Quantum Learning NZ Ltd		68%	141	Bethlehem Tertiary Institute		57%
142	Maata Waka Enterprises		67%	142	ATC New Zealand		56%
143	International College of Auckland		67%	143	Waikato Institute of Education		55%
144	Trade Education		67%	144	EOS Computer Training Limited		55%
146	Te Kura Motuhake O Te Ataarangi		67%	145	Ag Challenge Ltd		55%
147	The Professional Bar & Restaurant School		66%	146	Waikato School of Hairdressing Limited		55%
148	Waikato Institute for Leisure & Sport		66%	147	Raffles College of Design and Commerce		54%
149	New Zealand Welding School		66%	148	Freelance Animation School Limited		52%
150	Workforce Development Limited		66%	149	Waikato Institute for Leisure & Sport		51%

		Media	an:	20%
,	131	Elite International		4%
	132	AMS Group Training		3%
	133	Alpha Training and Development Centre		0%
	133	Blueprint Centre For Learning		0%
	133	International College of Auckland		0%
	133	International College of Camille		0%
	133	Kyrewood Equestrian Centre		0%
	133	Land Based Training Ltd		0%
	133	National School of Aesthetics		0%
	133	Nelson Technical Institute Ltd		0%
	133	NZ Inst of Electrolysis & Beauty Therapy		0%
	133	NZ School of Acupuncture & TCM		0%
	133	NZ School of Outdoor Studies Limited		0%
	133	Plant and Food Research		0%
	133	School of Business Limited		0%
	133	Success Maker Education Centre		0%
	133	The College of Future Learning NZ		0%
	133	The NZ School of Travel & Tourism		0%
	133	Trade Education		0%
	133	Tumahaurangi Trust		0%

•		Median	n: 66%
,	130	Airways Training Centre	59%
,	131	Nelson Technical Institute Ltd	59%
,	132	Tectra Limited	59%
,	133	Te Whare Wananga O Te Pihopatanga	59%
,	134	IT Training Limited	58%
,	135	Waikato Institute of Education	57%
,	136	Training For You Ltd	57%
,	137	Waikato Institute for Leisure & Sport	57%
,	138	Waikato School of Hairdressing Limited	57%
,	139	Sues Unlimited	57%
,	140	Anamata	56%
,	141	Good Shepherd College - Te Hepara Pai	56%
,	142	New Zealand Welding School	56%
,	143	Bay of Plenty College of Homeopathy	55%
,	144	Community Colleges New Zealand Ltd	55%
,	145	AMS Group Training	55%
,	146	Pacific Training Institute	55%
,	147	National College of Security Personnel	53%
,	148	Agribusiness Training Limited	52%
,	149	Metro Training Services Limited	52%
	150	Te Wananga Whare Tapere O Takitimu	51%

How to read the graphs:

00 Lorem ipsum 00%

Organisation Percentage

Disclaimer: The results in this report are generated from data submitted by Tertiary Education Organisations. While efforts have been made to verify the information, the Tertiary Education Commission does not attest to the accuracy or completeness of the results.

Report Name: Taranaki Educare Training Trust

Date Effective: 1 September, 2010



Taranaki Educare Training Trust

Organisation Type: Private Training Establishment Year: 2009



This measure shows the proportion of courses in a given year that are successfully completed.



Completion of **Qualifications**

This measure shows the proportion of students in a given year who complete a qualification.

15		~

Student Progression to **Higher Level Study**

This measure shows the proportion of students in a given year who progress to study at a higher level after completing a qualification at levels 1 - 4.



Students Retained in Study

This measure shows the proportion of students in a given year that complete a qualification or re-enrol at the same tertiary education organisation in the following year.

151 Servilles Academy of Hairdressing 65% Workforce Development Limited 51% Nelson Technical Institute Ltd 64% New Zealand Skydiving School Ltd 50% The Hairdressing College 64% Wellington Catholic Education Centre 50% 64% Patrick's Hairdressing Training School 50% 154 Going Places 155 Adventure Education Limited 64% Martin-Hautus Pacific Peoples Inst 49% **EOS Computer Training Limited** 64% Ruben Blades Hairdressing Academy 48% 157 Waikato Institute of Education 64% Gestalt Institute of NZ 46% New Zealand Skydiving School Ltd 63% Advanced Training Academy Limited 46% 159 Success Maker Education Centre 63% Royal Business College 45% Quality Education 63% Te Roopu a lwi o Te Arawa 45% Patrick's Hairdressing Training School 62% School of Business Limited 45% 161 44% Training For You Ltd 62% Metro Training Services Limited Waikato School of Hairdressing Limited 62% Good Shepherd College - Te Hepara Pai 43% The NZ School of Travel & Tourism 62% Chubb New Zealand Limited 42% 165 Avonmore Tertiary Academy 62% The Hairdressing Academy Ltd 42% BEST Pacific Institute of Education 62% Wellpark College of Natural Therapies 40% AMS Group Training 62% Winters the School of Hairdressing 40% Success Maker Education Centre 168 Action Adventure 60% 39% International Travel College of NZ 60% Te Wananga Takiura 39% 170 Auckland College of Classical Homeopathy 60% The Professional Bar & Restaurant School 39% 59% 171 Aromaflex International Aromatherapy Sch NZ Training Centre 38%

Median: 20%

edu	cation organisation in the following year.		
		Median:	66%
151	Palmerston North School of Design		50%
152	The Learning Connexion Ltd		50%
153	Polyethnic Institute of Studies		48%
154	Action Adventure		48%
155	Advance Training Centres Limited		46%
156	Crown Institute of Studies		46%
157	Royal Business College		44%
157	Te Roopu a lwi o Te Arawa		44%
159	Raffles College of Design and Commerce		44%
160	Chubb New Zealand Limited		43%
161	Going Places		43%
162	Aperfield Montessori Trust		43%
162	The Hairdressing Academy Ltd		43%
164	Ag Challenge Ltd		43%
165	Mara Marketing Ltd		43%
166	Techtorium NZ Institute of Info Tech		42%
167	Tumahaurangi Trust		42%
168	Quality Education		41%
169	MSL Training Limited		41%
170	Quantum Learning NZ Ltd		40%
171	Adventure Education Limited		40%
	151 152 153 154 155 156 157 157 160 161 162 164 165 166 167 168 169 170	151 Palmerston North School of Design 152 The Learning Connexion Ltd 153 Polyethnic Institute of Studies 154 Action Adventure 155 Advance Training Centres Limited 156 Crown Institute of Studies 157 Royal Business College 157 Te Roopu a lwi o Te Arawa 159 Raffles College of Design and Commerce 160 Chubb New Zealand Limited 161 Going Places 162 Aperfield Montessori Trust 162 The Hairdressing Academy Ltd 164 Ag Challenge Ltd 165 Mara Marketing Ltd 166 Techtorium NZ Institute of Info Tech 167 Tumahaurangi Trust 168 Quality Education 169 MSL Training Limited 170 Quantum Learning NZ Ltd	Median: Palmerston North School of Design The Learning Connexion Ltd Polyethnic Institute of Studies Action Adventure Advance Training Centres Limited Crown Institute of Studies Royal Business College Te Roopu a lwi o Te Arawa Raffles College of Design and Commerce Chubb New Zealand Limited Going Places Aperfield Montessori Trust Ag Challenge Ltd Mara Marketing Ltd Techtorium NZ Institute of Info Tech Tumahaurangi Trust Quality Education MSL Training Limited Toundauraning NZ Ltd

How to read the graphs:

00 Lorem ipsum 00%

Organisation Percentage

Disclaimer: The results in this report are generated from data submitted by Tertiary Education Organisations. While efforts have been made to verify the information, the Tertiary Education Commission does not attest to the accuracy or completeness of the results

Report Name: Taranaki Educare Training Trust

Date Effective: 1 September, 2010



Taranaki Educare Training Trust

Organisation Type: Private Training Establishment Year: 2009



This measure shows the proportion of courses in a given year that are successfully completed.



Completion of Qualifications

This measure shows the proportion of students in a given year who complete a qualification.



Student Progression to Higher Level Study

This measure shows the proportion of students in a given year who progress to study at a higher level after completing a qualification at levels 1 - 4.



Students Retained in Study

This measure shows the proportion of students in a given year that complete a qualification or re-enrol at the same tertiary education organisation in the following year.

Cuu	cation organisation in the following year.		
		Median:	66%
172	Aromaflex International Aromatherapy Sch		40%
173	Wellington Catholic Education Centre		39%
174	Winters the School of Hairdressing		38%
175	Institute of Applied Learning Limited		36%
176	ILP Education & Training Ltd		35%
177	Ecumenical Board of Theological Studies		35%
179	Naturopathic College of N Z Ltd		33%
180	Ruben Blades Hairdressing Academy		33%
181	The Professional Bar & Restaurant School		33%
182	Pathways College of Bible & Mission		32%
183	EOS Computer Training Limited		31%
184	Patrick's Hairdressing Training School		30%
185	Stotts Cengage Education		29%
186	The College of Future Learning NZ		25%
187	Practical Education Institute Ltd		25%
188	Success Maker Education Centre		23%
189	Framework Solutions Ltd		21%
190	Auckland College of Classical Homeopathy		20%
191	Directions Appearance Technology Trng		20%
192	Target Education		20%
193	Occupational Safety Management (NZ) Ltd		19%

		Median:	74%			Median:	71%
172	Naturopathic College of N Z Ltd		57%	171	Naturopathic College of N Z Ltd		38%
173	Trinity Methodist Theological College		56%	172	Mara Marketing Ltd		37%
174	The New Zealand College of Massage		55%	173	Bay of Plenty College of Homeopathy		37%
175	Ruben Blades Hairdressing Academy		55%	174	Tumahaurangi Trust		35%
176	Polyethnic Institute of Studies		55%	175	Framework Solutions Ltd		35%
177	Bay of Plenty College of Homeopathy		54%	176	Plant and Food Research		33%
178	Elliott Hairdressing Training Centre		54%	177	Stotts Cengage Education		33%
179	Metro Training Services Limited		53%	178	Crown Institute of Studies		32%
180	Computer Power Institute		53%	179	ILP Education & Training Ltd		31%
181	Royal Business College		52%	180	Practical Education Institute Ltd		29%
182	Winters the School of Hairdressing		52%	181	Sir Edmund Hillary Outdoor Pursuits		26%
183	Practical Education Institute Ltd		49%	182	Target Education		25%
184	Gestalt Institute of NZ		49%	183	The NZ School of Travel & Tourism		25%
185	Te Roopu a lwi o Te Arawa		48%	184	New Zealand College of Chiropractic		22%
186	Te Whare Wananga O Te Pihopatanga		48%	185	Ellipse Institute		21%
187	Plant and Food Research		47%	186	Ecumenical Board of Theological Studies		19%
188	The Hairdressing Academy Ltd		47%	187	Institute of Applied Learning Limited		18%
189	Framework Solutions Ltd		43%	188	Learning Post Limited		17%
190	Learning Post Limited		42%	189	Auckland College of Classical Homeopathy		17%
191	ILP Education & Training Ltd		42%	190	Education & Training Consultants		15%
192	Crown Institute of Studies		39%	191	Whitireia Performing Arts Company		14%

How to read the graphs: 00% 00 Lorem ipsum Organisation Percentage

Disclaimer: The results in this report are generated from data submitted by Tertiary Education Organisations. While efforts have been made to verify the information, the Tertiary Education Commission does not attest to the accuracy or completeness of the results

Report Name: Taranaki Educare Training Trust Date Effective: 1 September, 2010 Report Version: 3

Page Title: Comparative Educational Performance Date/Time Created: 03/09/2010 - 16:42



Taranaki Educare Training Trust

Organisation Type: Private Training Establishment Year: 2009



This measure shows the proportion of courses in a given year that are successfully completed.

	Median	: 74%
193	Stotts Cengage Education	33%
194	Chubb New Zealand Limited	33%
195	Institute of Applied Learning Limited	31%
196	Advanced Training Academy Limited	26%
197	Mara Marketing Ltd	21%
199	Directions Appearance Technology Trng	0%



This measure shows the proportion of students in a given year who complete a qualification.

	Median:	71%
192	International College of Auckland	10%
193	Te Whare Wānanga o Te Pihopatanga	3%
194	Directions Appearance Technology Trng	0%
194	New Zealand Career College (2010) Ltd	0%
194	Occupational Safety Management (NZ) Ltd	0%
194	Tipu Ora Charitable Trust	0%



This measure shows the proportion of students in a given year who progress to study at a higher level after completing a qualification at levels 1 - 4.



This measure shows the proportion of students in a given year that complete a qualification or re-enrol at the same tertiary education organisation in the following year.

	Median	n: 66°
195	Learning Post Limited	179
196	The NZ School of Travel & Tourism	179
197	International College of Auckland	179
198	Plant and Food Research	139
199	Beauty Therapy College of New Zealand	0%
199	ITTI Limited	0%
199	New Zealand Career College 2008 Ltd	0%
199	New Zealand Institute of Education	09
199	NZ College of Early Childhood Education	0%
199	School of Business Limited	0%

How to read the graphs: 00% 00 Lorem ipsum Organisation Percentage

Disclaimer: The results in this report are generated from data submitted by Tertiary Education Organisations. While efforts have been made to verify the information, the Tertiary Education Commission does not attest to the accuracy or completeness of the results

Report Name: Taranaki Educare Training Trust Date Effective: 1 September, 2010 Report Version: 3 Date/Time Created: 03/09/2010 - 16:42