

Tertiary Education Commission Te Amorangi Mātauranga Matua

All Private Training Establishments

Year: 2009



Successful Completion of **Courses**

Level 1-2	* %
Level 3-4	69%
Level 5-6	73%
Level 7-8	84%

nformation not available at this level

This measure shows the proportion of courses in a given year that are successfully completed.

About Private Training Establishments

Completion of Qualifications

Level 1-2	* %
Level 3-4	65%
Level 5-6	69%
Level 7-8	91%
Level 9-10	95%
*Information not av	ailable at this level

This measure shows the proportion of students in a given year who complete a qualification.

	ogression to Level Study
Level 1 Level 2 Level 3	* % * % 30%
Level 4	21%

*Information not available at this level

This measure shows the proportion of students in a given year who progress to study at a higher level after completing a qualification at levels 1-4.

Students Retained	in Study
Level 1-2	* %
Level 3-4	52%
Level 5-6	68%
Level 7-8	73%
Level 9-10	73%
*Information not available	at this level

This measure shows the proportion of students in a given year who complete a qualification or re-enrol at the same tertiary education organisation in the following year.

	ì
The TEC funds 199 individual Private Training Establishments	
through its Student Achievement Component fund. These	
organisations range in size from those receiving funding for fewer	
than 20 to those receiving funding for over 1,500 equivalent	
full-time student places. The details in this document are only about	
Student Achievement Component funded provision.	

In many cases, Private Training Establishments also receive other TEC or Government funding. This, along with the differences in size means that meaningful comparison between Private Training Establishments can be difficult.

The type of students at a specific Private Training Establishment will influence its performance as well as the quality of the provision. For example, part-time and extra-mural students often have work or family commitments and cannot devote as much time and energy to their studies. They may also have different study goals.

Government expectations of Private Training Establishments

The Government expects Private Training Establishments to:

- Enable students to complete high-quality qualifications that lead to employment or higher-level education
- Deliver tailored learning opportunities, such as marae and iwibased provision and Pasifika learning environments
- Provide specialised qualifications and training

Tertiary Education Strategy

The Tertiary Education Strategy calls for better performance from the tertiary education sector as well as raising achievement for all learners under 25, and for Māori and Pacific learners.

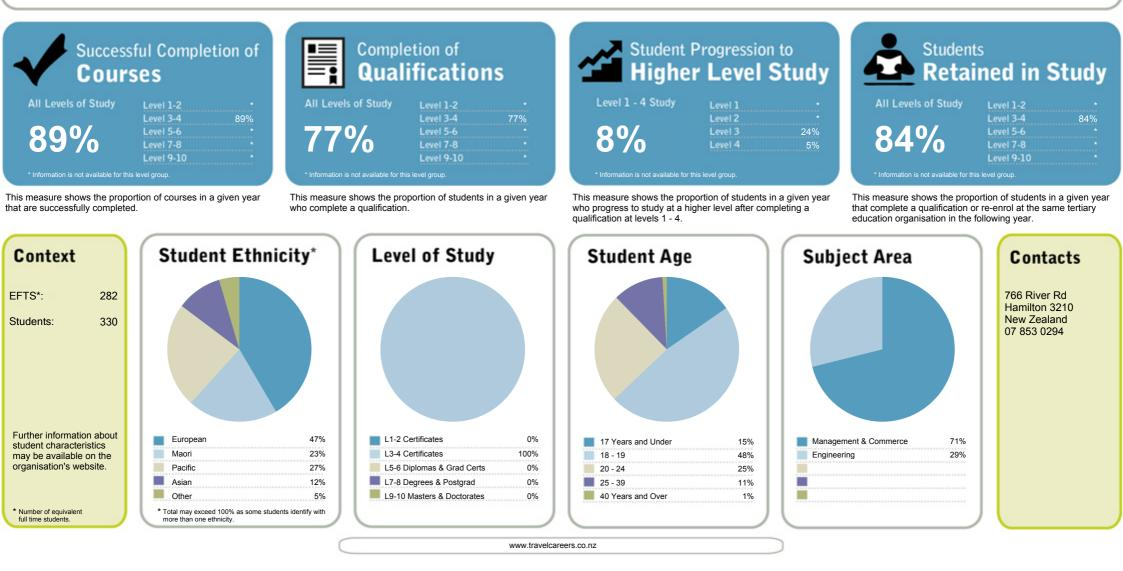
Context			
Number of students in	total:		47,715
Number of equivalent time student places:	full-		27,878
Student ethnicity*		Level of study	
European	52%	Level 1-2	0%
Māori	26%	Level 3-4	58%
Pacific	17%	Level 5-6	28%
Asian	11%	Level 7-8	11%
Other	4%	Level 9-10	1%

*Total may exceed 100% as some students identify with more than one ethnicity.



Travel Careers and Training Limited

Organisation Type: Private Training Establishment Year: 2009





www.tec.govt.nz

Travel Careers and Training Limited

Successful Completion of ourses

Median: 74%

This measure shows the proportion of courses in a given year that are successfully completed.

	moulti	. 1470		
1	EDENZ Colleges Ltd	100%	1	A
1	Manaakitanga Aotearoa Charitable Trust	100%	1	A
5	South Pacific Bible College	99%	1	A
6	Land Based Training Ltd	98%	1	A
7	Tipu Ora Charitable Trust	98%	1	A
8	College of Law New Zealand Limited	98%	1	С
9	Eastwest College of Intercultural Studie	97%	1	E
10	Peter Minturn Goldsmith School Limited	97%	1	Н
11	New Zealand College of Chiropractic	97%	1	L
12	NZ Training Centre	97%	1	N
13	NZ School of Outdoor Studies Limited	96%	1	Ν
14	The New Zealand Film & Television School	95%	1	Ν
15	Occupational Safety Management (NZ) Ltd	95%	1	Ρ
16	South Seas Film and Television School	94%	1	s
17	Rangi Ruru Early Childhood College	93%	1	Т
18	Blueprint Centre For Learning	93%	1	Т
19	Air New Zealand Ltd (People Devt & Trng)	92%	1	Т
20	Mr Barber Ltd	92%	1	Т
21	NZ Inst of Electrolysis & Beauty Therapy	92%	1	W
22	ACTS Auckland City Training School	92%	21	A
23	Good Shepherd College - Te Hepara Pai	92%	22	Ρ



Completion of Qualifications

This measure shows the proportion of students in a given year who complete a qualification.

1	Action Adventure	100%	
1	Agribusiness Training Limited	100%	
1	Air New Zealand Ltd (People Devt & Trng)	100%	
1	AMES Training & Resource Centre Limited	100%	
1	Ardmore Flying School Ltd	100%	
1	Carey Baptist College	100%	
1	EDENZ Colleges Ltd	100%	
1	Horowhenua Learning Centre	100%	
1	Land Based Training Ltd	100%	
1	Mahurangi Technical Institute	100%	
1	NZ College of Early Childhood Education	100%	
1	NZ School of Acupuncture & TCM	100%	
1	Pacific Intl Hotel Mgmt School	100%	
1	South Pacific Bible College	100%	
1	Taranaki Educare Training Trust	100%	
1	The Learning Connexion Ltd	100%	
1	Trade Education	100%	
1	Trinity Methodist Theological College	100%	
1	Whitecliffe College of Arts and Design	100%	
21	AIS St Helens	99%	
22	Pathways College of Bible & Mission	99%	

Organisation Type: Private Training Establishment Year: 2009

Median: 20%



This measure shows the proportion of students in a given year who progress to study at a higher level after completing a qualification at levels 1 - 4.

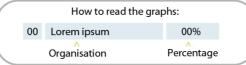
	1	Pacific Training Institute	100%	
	1	Peter Minturn Goldsmith School Limited	100%	
	3	AMES Training & Resource Centre Limited	85%	
	4	Manaakitanga Aotearoa Charitable Trust	83%	
	5	Hungry Creek Art And Crafts School	73%	
	6	Natcoll Design Technology	71%	
	7	Whitecliffe College of Arts and Design	69%	
	8	Hair to Train	67%	
	8	Palmerston North School of Design	67%	
	10	Alphacrucis Limited	66%	
	11	New Zealand Tertiary College	65%	
	12	Learning Post Limited	62%	
	13	Martin-Hautus Pacific Peoples Inst	60%	
	14	Taranaki Educare Training Trust	57%	
	15	Te Wananga Takiura	56%	
	16	International Travel College of NZ	53%	
	17	Sir George Seymour College	50%	
	18	AIS St Helens	50%	
	18	Laidlaw College	50%	
	18	Te Kura Motuhake O Te Ataarangi	50%	
2	21	Fairview Educational Services Limited	47%	



This measure shows the proportion of students in a given year that complete a gualification or re-enrol at the same tertiary education organisation in the following year.

Median: 669

%	1	Manaakitanga Aotearoa Charitable Trust	100%
%	1	RuralTec Ltd	100%
%	1	Taranaki Educare Training Trust	100%
%	5	Trade Education	97%
%	6	The New Zealand Film & Television School	96%
%	7	Elliott Hairdressing Training Centre	96%
%	8	Peter Minturn Goldsmith School Limited	95%
%	9	Air New Zealand Ltd (People Devt & Trng)	94%
%	10	EDENZ Colleges Ltd	94%
%	11	Faith Bible College	93%
%	12	Excel Ministries Schl of Performing Arts	92%
%	13	South Pacific Bible College	92%
%	14	The New Zealand School of Radio	91%
%	15	South Seas Film and Television School	91%
%	16	Wellington School of Beauty 2005 Ltd	90%
%	17	New Zealand College of Chiropractic	90%
%	18	Computer Power Institute	89%
%	19	Te Kura Motuhake O Te Ataarangi	88%
%	20	Sir Edmund Hillary Outdoor Pursuits	88%
%	21	Blueprint Centre For Learning	87%
%	22	College of Law New Zealand Limited	87%



Median: 71%



www.tec.govt.nz

Travel Careers and Training Limited

Median: 74%

Successful Completion of nurses

This measure shows the proportion of courses in a given year that are successfully completed.

		Median:	74%		
24	New Zealand College of Chinese Medicine		91%	23	N
25	Pacific Intl Hotel Mgmt School		91%	24	N
26	New Zealand Institute of Education 2007		91%	25	Т
27	Te Ata Hou Trust		90%	26	Ν
28	Kyrewood Equestrian Centre		90%	27	R
29	Sir Edmund Hillary Outdoor Pursuits		90%	28	Ν
30	Carey Baptist College		90%	29	Ν
31	Advance Training Centres Limited		90%	30	D
32	Travel Careers and Training Limited		89%	31	С
33	Alpha Training and Development Centre		89%	32	В
34	Mahurangi Technical Institute		89%	33	L
35	Airways Training Centre		88%	34	K
36	ACE Training Limited		88%	35	E
37	Ellipse Institute		88%	36	A
38	WellCare Education Ltd		88%	37	Ν
39	The New Zealand School of Radio		88%	38	Ρ
40	New Zealand Tertiary College		87%	39	S
41	Design and Arts College of New Zealand		87%	40	Ir
42	Sir George Seymour College		87%	41	٧
43	Whitecliffe College of Arts and Design		86%	42	F
44	National School of Aesthetics		86%	43	E



Completion of Qualifications

This measure shows the proportion of students in a given year who complete a qualification.

		moulain	
23	Manaakitanga Aotearoa Charitable Trust		98%
24	Mr Barber Ltd		98%
25	The New Zealand Film & Television School		98%
26	NZ Inst of Electrolysis & Beauty Therapy		96%
27	RuralTec Ltd		95%
28	Nelson Technical Institute Ltd		94%
29	New Zealand School of Education Limited		94%
30	Design and Arts College of New Zealand		94%
31	Corporate Academy Group		93%
32	Blueprint Centre For Learning		93%
33	Lifeway College		93%
34	Kyrewood Equestrian Centre		93%
35	Eastwest College of Intercultural Studie		92%
36	ACTS Auckland City Training School		92%
37	New Zealand Radio Training School		92%
38	Phlair International College		91%
39	South Seas Film and Television School		91%
40	International Pacific College		90%
41	WellCare Education Ltd		89%
42	Faith Bible College		89%
43	Elliott Hairdressing Training Centre		89%

Organisation Type: Private Training Establishment Year: 2009

Student Progression to Higher Level Study

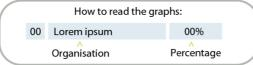
This measure shows the proportion of students in a given year who progress to study at a higher level after completing a qualification at levels 1 - 4.

6	22	Design and Arts College of New Zealand	44%	23	Pacific Intl H
6	24	ATC New Zealand	42%	25	Sir George
6	25	Rapu Ki Rua Institute	42%	26	Corporate A
6	26	Academy of Diving Trust	42%	27	The Hairdre
6	27	Ministry Training College of NZ	41%	28	AMES Train
6	28	BEST Pacific Institute of Education	40%	29	Samala Rob
6	29	Mara Marketing Ltd	40%	30	Wellington I
6	30	New Zealand Welding School	39%	31	New Zealan
6	31	Servilles Academy of Hairdressing	39%	32	Rangi Ruru
6	32	NZ Institute of Sport	38%	33	Natcoll Desi
6	33	Agriculture New Zealand	38%	34	Travel Care
6	34	Cut Above Academy	36%	35	New Zealan
6	35	Turanga Ararau	34%	36	Ardmore Fly
6	36	New Zealand Management Academies Ltd	34%	36	New Zealan
6	37	Workforce Development Limited	34%	38	NZ School of
6	38	Advance Training Centres Limited	33%	39	Internationa
6	38	Education & Training Consultants	33%	39	NZ Training
6	38	The Professional Bar & Restaurant School	33%	41	Media Desig
6	42	Academy New Zealand - Group	33%	42	CPS Trainir
6	43	Waikato School of Hairdressing Limited	32%	43	Horowhenu
6	44	Training For You Ltd	31%	44	Kyrewood E



This measure shows the proportion of students in a given year that complete a qualification or re-enrol at the same tertiary education organisation in the following year.

Median:	20%			Median:	66%
	44%	23	Pacific Intl Hotel Mgmt School		86%
	42%	25	Sir George Seymour College		86%
	42%	26	Corporate Academy Group		86%
	42%	27	The Hairdressing College		85%
	41%	28	AMES Training & Resource Centre Limited		85%
	40%	29	Samala Robinson Academy		85%
	40%	30	Wellington Nannies College Limited		85%
	39%	31	New Zealand College of Chinese Medicine		85%
	39%	32	Rangi Ruru Early Childhood College		85%
	38%	33	Natcoll Design Technology		84%
	38%	34	Travel Careers and Training Limited		84%
	36%	35	New Zealand Tertiary College		84%
	34%	36	Ardmore Flying School Ltd		84%
	34%	36	New Zealand Skydiving School Ltd		84%
	34%	38	NZ School of Acupuncture & TCM		84%
	33%	39	International Pacific College		83%
	33%	39	NZ Training Centre		83%
	33%	41	Media Design School Limited		83%
	33%	42	CPS Training		83%
	32%	43	Horowhenua Learning Centre		82%
	31%	44	Kyrewood Equestrian Centre		82%



Median: 71%



www.tec.govt.nz

Travel Careers and Training Limited

Successful Completion of Courses

of

Madian, 740/

This measure shows the proportion of courses in a given year that are successfully completed.

	Media	an:	74%		
45	Whitireia Performing Arts Company		86%	44	Inter
46	New Zealand Radio Training School		86%	45	Pete
47	Porse ECE Training (NZ) Ltd		86%	45	The
48	Solomon Group		86%	47	New
49	Excel Ministries Schl of Performing Arts		86%	48	The
50	North Shore International Academy		85%	49	Colle
51	Queenstown Resort College		85%	50	Natio
52	Bethlehem Tertiary Institute		85%	51	Wail
53	NZ School of Acupuncture & TCM		85%	52	Solo
54	South Pacific College of Natural Therapy		85%	53	Com
55	Wellington Nannies College Limited		84%	54	ACE
56	New Zealand Institute of Fashion Tech		84%	55	Asht
57	Faith Bible College		83%	56	Te A
58	Pathways College of Bible & Mission		83%	57	Airw
59	Taranaki Educare Training Trust		83%	58	Tect
60	Phlair International College		82%	59	Pors
61	Ashton Warner Nanny Academy		82%	60	Rang
62	Te Wananga Takiura		82%	61	Med
63	Academy New Zealand - Group		82%	62	Well
64	Aperfield Montessori Trust		82%	63	Acad
65	Canterbury College of Natural Medicine		82%	64	Alph



This measure shows the proportion of students in a given year who complete a qualification.

		Median:	71%
44	International College of Camille		89%
45	Peter Minturn Goldsmith School Limited		88%
45	The New Zealand School of Radio		88%
47	New Zealand Career College Limited		87%
48	The Hairdressing College		87%
49	College of Law New Zealand Limited		86%
50	National School of Aesthetics		86%
51	Waikato Centre for Herbal Medicine Ltd		86%
52	Solomon Group		86%
53	Community Colleges New Zealand Ltd		85%
54	ACE Training Limited		85%
55	Ashton Warner Nanny Academy		84%
56	Te Ata Hou Trust		83%
57	Airways Training Centre		83%
58	Tectra Limited		83%
59	Porse ECE Training (NZ) Ltd		83%
60	Rangi Ruru Early Childhood College		83%
61	Media Design School Limited		82%
62	Wellington Nannies College Limited		82%
63	Academy New Zealand - Group		82%
64	Alpha Training and Development Centre		82%

Organisation Type: Private Training Establishment Year: 2009

Median: 20%

rear: 2009



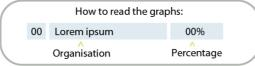
This measure shows the proportion of students in a given year who progress to study at a higher level after completing a qualification at levels 1 - 4.

0		IVI			
%	45	ACTS Auckland City Training School	31%	44	Land Based Trainin
%	46	New Zealand Institute of Fashion Tech	31%	44	NZ Inst of Electroly
%	47	Going Places	31%	47	Whitecliffe College
%	48	Winters the School of Hairdressing	30%	48	Queenstown Resor
%	49	Advanced Training Academy Limited	29%	49	Advanced Training
%	50	Practical Education Institute Ltd	29%	50	Eastwest College of
%	51	Anamata	29%	51	The Nanny Centre
%	52	Action Adventure	28%	52	Academy New Zea
%	53	Phlair International College	28%	53	ACE Training Limit
%	55	Quality Education	28%	54	Design and Arts Co
%	56	Excel Ministries Schl of Performing Arts	27%	55	Lotus Holistic Cent
%	57	Corporate Academy Group	27%	56	New Zealand Radio
%	58	Agribusiness Training Limited	26%	57	Ministry Training C
%	59	Waikato Institute of Education	26%	58	National School of
%	60	EOS Computer Training Limited	26%	59	New Zealand Scho
%	61	Directions Appearance Technology Trng	25%	60	Phlair International
%	61	IT Training Limited	25%	61	Ashton Warner Nar
%	61	Metro Training Services Limited	25%	62	Agriculture New Ze
%	61	The New Zealand School of Radio	25%	63	Tipu Ora Charitable
%	65	Naturopathic College of N Z Ltd	25%	64	Gestalt Institute of
%	65	Polyethnic Institute of Studies	25%	65	Hungry Creek Art A



This measure shows the proportion of students in a given year that complete a qualification or re-enrol at the same tertiary education organisation in the following year.

20%			Median:	66%
31%	44	Land Based Training Ltd		82%
31%	44	NZ Inst of Electrolysis & Beauty Therapy		82%
31%	47	Whitecliffe College of Arts and Design		82%
30%	48	Queenstown Resort College		82%
29%	49	Advanced Training Academy Limited		81%
29%	50	Eastwest College of Intercultural Studie		81%
29%	51	The Nanny Centre New Zealand Limited		81%
28%	52	Academy New Zealand - Group		80%
28%	53	ACE Training Limited		80%
28%	54	Design and Arts College of New Zealand		80%
27%	55	Lotus Holistic Centre		80%
27%	56	New Zealand Radio Training School		79%
26%	57	Ministry Training College of NZ		78%
26%	58	National School of Aesthetics		78%
26%	59	New Zealand School of Education Limited		78%
25%	60	Phlair International College		78%
25%	61	Ashton Warner Nanny Academy		78%
25%	62	Agriculture New Zealand		78%
25%	63	Tipu Ora Charitable Trust		77%
25%	64	Gestalt Institute of NZ		76%
25%	65	Hungry Creek Art And Crafts School		75%





www.tec.govt.nz

Travel Careers and Training Limited

Successful Completion of Courses

of

Median: 74%

This measure shows the proportion of courses in a given year that are successfully completed.

	Me	edian: 74%		
66	Ardmore Flying School Ltd	82%	65	Sir
67	Techtorium NZ Institute of Info Tech	81%	66	Ra
68	Samala Robinson Academy	81%	67	Sar
69	Horowhenua Learning Centre	81%	68	Exc
70	Taruna College	81%	69	Net
71	Media Design School Limited	81%	70	Eas
72	Wellpark College of Natural Therapies	80%	71	Adv
73	Corporate Academy Group	80%	72	The
74	Tectra Limited	80%	73	Hu
75	Pacific Training Institute	80%	74	Mir
76	AMES Training & Resource Centre Limited	80%	75	The
77	Agriculture New Zealand	79%	76	Tar
78	DAS Training Solutions Limited	79%	77	Tra
79	Lotus Holistic Centre	79%	78	Ne
80	AIS St Helens	79%	79	Co
81	Hungry Creek Art And Crafts School	79%	80	Nat
82	Freelance Animation School Limited	79%	81	Ne
83	Laidlaw College	79%	82	Tra
84	Sues Unlimited	78%	83	Ne
85	New Zealand School of Education Limited	78%	84	Hai
86	Academy of Diving Trust	78%	85	Agı



This measure shows the proportion of students in a given year who complete a qualification.

		Median:	71%
65	Sir George Seymour College		82%
66	Rapu Ki Rua Institute		81%
67	Samala Robinson Academy		81%
68	Excel Ministries Schl of Performing Arts		80%
69	Netcor Campus (NZ Education & Tourism)		80%
70	Eastbay Rural Ed Activities Prog (REAP)		80%
71	Advance Training Centres Limited		80%
72	The New Zealand College of Massage		80%
73	Hungry Creek Art And Crafts School		80%
74	Ministry Training College of NZ		80%
75	The College of Future Learning NZ		79%
76	Taruna College		79%
77	Training For You Ltd		78%
78	New Zealand Tertiary College		78%
79	Computer Power Institute		78%
80	Natcoll Design Technology		77%
81	New Zealand Institute of Fashion Tech		77%
82	Travel Careers and Training Limited		77%
83	New Zealand Institute of Education 2007		76%
84	Hair to Train		76%
85	Agriculture New Zealand		76%

Organisation Type: Private Training Establishment Year: 2009

Student Progression to Higher Level Study

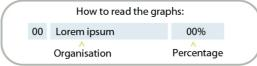
This measure shows the proportion of students in a given year who progress to study at a higher level after completing a qualification at levels 1 - 4.

		meanan.	2070		
67	Tectra Limited		24%	66	South P
68	Quantum Learning NZ Ltd		23%	67	Alpha T
69	Aronui Technical Training Centre		22%	68	Porse E
70	Northern Business College (Head Office)		22%	69	Mr Barb
71	Raffles College of Design and Commerce		21%	70	WellCar
72	The Hairdressing College		21%	71	NZ Scho
73	Sir Edmund Hillary Outdoor Pursuits		21%	72	Canterb
74	National College of Security Personnel		20%	73	BEST P
74	Solomon Group		20%	74	Academ
74	The Hairdressing Academy Ltd		20%	75	NZ Grad
78	Avonmore Tertiary Academy		19%	76	AIS St H
79	The Nanny Centre New Zealand Limited		19%	77	Lifeway
80	Electec National College of Technology		18%	78	Wellpark
80	Te Ata Hou Trust		18%	79	Netcor 0
82	EDENZ Colleges Ltd		17%	80	Headqu
83	Ashton Warner Nanny Academy		17%	81	Vineyard
83	Eastbay Rural Ed Activities Prog (REAP)		17%	82	Northerr
85	RuralTec Ltd		16%	83	Mahura
86	Mahurangi Technical Institute		16%	84	Carey B
87	Stotts Cengage Education		16%	85	Turanga
88	DAS Training Solutions Limited		16%	86	NZ Colle



This measure shows the proportion of students in a given year that complete a qualification or re-enrol at the same tertiary education organisation in the following year.

Median:	20%			Median:	66%
	24%	66	South Pacific College of Natural Therapy		75%
	23%	67	Alpha Training and Development Centre		75%
	22%	68	Porse ECE Training (NZ) Ltd		75%
	22%	69	Mr Barber Ltd		75%
	21%	70	WellCare Education Ltd		74%
	21%	71	NZ School of Food & Wine		74%
	21%	72	Canterbury College of Natural Medicine		74%
	20%	73	BEST Pacific Institute of Education		73%
	20%	74	Academy of Diving Trust		73%
	20%	75	NZ Graduate School of Education		72%
	19%	76	AIS St Helens		72%
	19%	77	Lifeway College		72%
	18%	78	Wellpark College of Natural Therapies		72%
	18%	79	Netcor Campus (NZ Education & Tourism)		72%
	17%	80	Headquarters Hairdressing Academy		71%
	17%	81	Vineyard College		71%
	17%	82	Northern Business College (Head Office)		71%
	16%	83	Mahurangi Technical Institute		71%
	16%	84	Carey Baptist College		71%
	16%	85	Turanga Ararau		70%
	16%	86	NZ College of Early Childhood Education		70%





www.tec.govt.nz

Travel Careers and Training Limited

Median: 74%

Successful Completion of Courses

f

This measure shows the proportion of courses in a given year that are successfully completed.

	h	vledian:	74%		
87	Anamata		78%	86	The Na
88	Ministry Training College of NZ		78%	87	NZ Sc
89	Rapu Ki Rua Institute		77%	88	New Z
90	Hair to Train		77%	89	DAS T
91	Lifeway College		77%	90	Aroma
92	Premier Hairdressing College		77%	91	New Z
93	RuralTec Ltd		77%	92	South
94	NZ College of Early Childhood Education		77%	93	Premie
95	Martin-Hautus Pacific Peoples Inst		76%	94	Vineya
96	Natcoll Design Technology		76%	95	Turang
97	Electec National College of Technology		76%	96	Auckla
98	MSL Training Limited		76%	97	Aronui
99	ATC New Zealand		75%	98	Aperfie
100	Community Colleges New Zealand Ltd		75%	99	MSL T
101	Aronui Technical Training Centre		74%	100	Electe
102	Agribusiness Training Limited		74%	101	Acade
103	Alphacrucis Limited		74%	102	Headq
104	NZ Institute of Sport		74%	103	NZ Gr
105	The Learning Connexion Ltd		74%	104	NZ Sc
106	Raffles College of Design and Commerce		74%	105	Sues l
107	Palmerston North School of Design		74%	106	Interna



This measure shows the proportion of students in a given year who complete a qualification.

Madian, 710

		Median:	71%
86	The Nanny Centre New Zealand Limited		75%
87	NZ School of Outdoor Studies Limited		75%
88	New Zealand Management Academies Ltd		75%
89	DAS Training Solutions Limited		75%
90	Aromaflex International Aromatherapy Sch		74%
91	New Zealand College of Chinese Medicine		74%
92	South Pacific College of Natural Therapy		74%
93	Premier Hairdressing College		73%
94	Vineyard College		73%
95	Turanga Ararau		73%
96	Auckland Hotel & Chefs Training School		72%
97	Aronui Technical Training Centre		72%
98	Aperfield Montessori Trust		72%
99	MSL Training Limited		71%
100	Electec National College of Technology		71%
101	Academy of Diving Trust		71%
102	Headquarters Hairdressing Academy		70%
103	NZ Graduate School of Education		70%
104	NZ School of Food & Wine		70%
105	Sues Unlimited		70%
106	International Travel College of NZ		69%

Organisation Type: Private Training Establishment Year: 2009

Student Progression to Higher Level Study


This measure shows the proportion of students in a given year who progress to study at a higher level after completing a qualification at levels 1 - 4.

0		141	sulan.	2070		
%	89	Vineyard College		16%	87	Aronui Techni
%	90	Adventure Education Limited		15%	88	Te Wananga
%	91	Aromaflex International Aromatherapy Sch		14%	89	Rapu Ki Rua I
%	91	Crown Institute of Studies		14%	90	New Zealand
%	91	Institute of Applied Learning Limited		14%	91	Taruna Colleg
%	94	The New Zealand College of Massage		14%	92	Northland Hai
%	95	Occupational Safety Management (NZ) Ltd		14%	93	The New Zeal
%	96	Horowhenua Learning Centre		14%	94	Bethlehem Te
%	97	Headquarters Hairdressing Academy		13%	95	Hair to Train
%	97	NZ School of Food & Wine		13%	96	G and H Train
%	99	Tipu Ora Charitable Trust		13%	97	Freelance Ani
%	100	Lifeway College		13%	98	Cut Above Ac
%	100	Te Roopu a lwi o Te Arawa		13%	98	Solomon Grou
%	102	MSL Training Limited		12%	100	NZ School of
%	103	Waikato Institute for Leisure & Sport		12%	101	New Zealand
%	104	New Zealand Institute of Education 2007		12%	102	Electec Nation
%	105	Netcor Campus (NZ Education & Tourism)		11%	103	International 1
%	106	Auckland Hotel & Chefs Training School		11%	104	New Zealand
%	106	Wellington Nannies College Limited		11%	105	Fairview Educ
%	108	Ag Challenge Ltd		11%	106	Laidlaw Colleg
%	109	Samala Robinson Academy		11%	107	ATC New Zea



This measure shows the proportion of students in a given year that complete a qualification or re-enrol at the same tertiary education organisation in the following year.

Median:	20%		N	ledian:	66%
	16%	87	Aronui Technical Training Centre		70%
	15%	88	Te Wananga Takiura		70%
	14%	89	Rapu Ki Rua Institute		70%
	14%	90	New Zealand Institute of Fashion Tech		69%
	14%	91	Taruna College		69%
	14%	92	Northland Hairdressing Training School		68%
	14%	93	The New Zealand College of Massage		67%
	14%	94	Bethlehem Tertiary Institute		67%
	13%	95	Hair to Train		67%
	13%	96	G and H Training Limited		67%
	13%	97	Freelance Animation School Limited		67%
	13%	98	Cut Above Academy		67%
	13%	98	Solomon Group		67%
	12%	100	NZ School of Outdoor Studies Limited		66%
	12%	101	New Zealand Institute of Education 2007		66%
	12%	102	Electec National College of Technology		66%
	11%	103	International Travel College of NZ		66%
	11%	104	New Zealand Career College Limited		65%
	11%	105	Fairview Educational Services Limited		65%
	11%	106	Laidlaw College		65%
	11%	107	ATC New Zealand		65%





www.tec.govt.nz

Travel Careers and Training Limited

Madian 740

Successful Completion of nurses



This measure shows the proportion of courses in a given year that are successfully completed.

	Median:	74%		
The Nanny Centre New Zealand Limited		73%	107	IT Training
Waikato Centre for Herbal Medicine Ltd		73%	108	NZ Institute
Vineyard College		73%	109	Lotus Holist
Headquarters Hairdressing Academy		73%	110	Queenstow
Eastbay Rural Ed Activities Prog (REAP)		73%	112	Cut Above A
Elite International		73%	113	Techtorium
NZ Graduate School of Education		72%	114	Elite Interna
International Pacific College		72%	115	BEST Pacif
Auckland Hotel & Chefs Training School		72%	116	Northland H
Turanga Ararau		72%	116	Te Kura Mo
Education & Training Consultants		72%	118	Te Wanang
Target Education		72%	119	Maata Waka
Ag Challenge Ltd		72%	120	New Zealar
New Zealand Management Academies Ltd		72%	121	Quantum Le
International College of Camille		71%	122	Alphacrucis
Wellington Catholic Education Centre		71%	123	Servilles Ac
Te Wananga Whare Tapere O Takitimu		71%	124	Adventure E
SAE Institute		71%	125	Anamata
New Zealand Career College Limited		71%	126	Pacific Train
IT Training Limited		71%	127	SAE Institut
New Zealand Career College (2010) Ltd		71%	128	Canterbury
	The Nanny Centre New Zealand Limited Waikato Centre for Herbal Medicine Ltd Vineyard College Headquarters Hairdressing Academy Eastbay Rural Ed Activities Prog (REAP) Elite International NZ Graduate School of Education International Pacific College Auckland Hotel & Chefs Training School Turanga Ararau Education & Training Consultants Target Education Ag Challenge Ltd New Zealand Management Academies Ltd International College of Camille Wellington Catholic Education Centre Te Wananga Whare Tapere O Takitimu SAE Institute New Zealand Career College Limited IT Training Limited	Waikato Centre for Herbal Medicine LtdVineyard CollegeHeadquarters Hairdressing AcademyEastbay Rural Ed Activities Prog (REAP)Elite InternationalNZ Graduate School of EducationInternational Pacific CollegeAuckland Hotel & Chefs Training SchoolTuranga ArarauEducation & Training ConsultantsTarget EducationAg Challenge LtdNew Zealand Management Academies LtdInternational College of CamilleWellington Catholic Education CentreTe Wananga Whare Tapere O TakitimuSAE InstituteNew Zealand Career College LimitedIT Training Limited	The Nanny Centre New Zealand Limited73%Waikato Centre for Herbal Medicine Ltd73%Vineyard College73%Headquarters Hairdressing Academy73%Eastbay Rural Ed Activities Prog (REAP)73%Elite International73%NZ Graduate School of Education72%International Pacific College72%Auckland Hotel & Chefs Training School72%Education & Training Consultants72%Ag Challenge Ltd72%New Zealand Management Academies Ltd72%International College of Camille71%Wellington Catholic Education Centre71%SAE Institute71%New Zealand Career College Limited71%IT Training Limited71%	The Nanny Centre New Zealand Limited73%107Waikato Centre for Herbal Medicine Ltd73%108Vineyard College73%109Headquarters Hairdressing Academy73%110Eastbay Rural Ed Activities Prog (REAP)73%112Elite International73%113NZ Graduate School of Education72%114International Pacific College72%115Auckland Hotel & Chefs Training School72%116Turanga Ararau72%116Education & Training Consultants72%119Ag Challenge Ltd72%120New Zealand Management Academies Ltd72%121International College of Camille71%122Wellington Catholic Education Centre71%123Te Wananga Whare Tapere O Takitimu71%124SAE Institute71%126IT Training Limited71%126



This measure shows the proportion of students in a given year who complete a qualification.

0			meanan.	11/0	
6	107	IT Training Limited		69%	
6	108	NZ Institute of Sport		69%	
6	109	Lotus Holistic Centre		68%	
6	110	Queenstown Resort College		68%	
6	112	Cut Above Academy		67%	
6	113	Techtorium NZ Institute of Info Tech		67%	
6	114	Elite International		67%	
6	115	BEST Pacific Institute of Education		67%	
6	116	Northland Hairdressing Training School		67%	
6	116	Te Kura Motuhake O Te Ataarangi		67%	
6	118	Te Wananga Whare Tapere O Takitimu		67%	
6	119	Maata Waka Enterprises		66%	
6	120	New Zealand Welding School		66%	
6	121	Quantum Learning NZ Ltd		66%	
6	122	Alphacrucis Limited		65%	
6	123	Servilles Academy of Hairdressing		64%	
6	124	Adventure Education Limited		63%	
6	125	Anamata		63%	
6	126	Pacific Training Institute		62%	
6	127	SAE Institute		62%	
6	128	Canterbury College of Natural Medicine		62%	

Organisation Type: Private Training Establishment Year: 2009



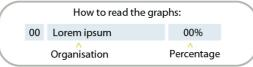
This measure shows the proportion of students in a given year who progress to study at a higher level after completing a qualification at levels 1 - 4.

		ouran	2070		
110	Air New Zealand Ltd (People Devt & Trng)		10%	108	W
111	Elliott Hairdressing Training Centre		10%	110	Al
112	Wellington School of Beauty 2005 Ltd		10%	111	Au
113	Porse ECE Training (NZ) Ltd		10%	112	Te
114	ILP Education & Training Ltd		10%	113	Ea
115	Computer Power Institute		9%	114	No
116	New Zealand Radio Training School		9%	115	Int
117	Travel Careers and Training Limited		8%	116	NZ
118	North Shore International Academy		8%	117	DA
119	Mr Barber Ltd		8%	118	AC
120	Ruben Blades Hairdressing Academy		7%	119	Se
121	G and H Training Limited		7%	120	Ma
122	Taruna College		7%	121	A٧
123	Ellipse Institute		7%	122	Ne
124	WellCare Education Ltd		6%	123	SA
125	Northland Hairdressing Training School		6%	124	Ma
126	Premier Hairdressing College		6%	125	Ec
127	Chubb New Zealand Limited		5%	126	W
128	Framework Solutions Ltd		5%	127	Pr
129	New Zealand College of Chinese Medicine		5%	128	EI
130	Community Colleges New Zealand Ltd		4%	129	Eli



This measure shows the proportion of students in a given year that complete a qualification or re-enrol at the same tertiary education organisation in the following year.

Median:	20%			Median:	66%
	10%	108	Workforce Development Limited		65%
	10%	110	Alphacrucis Limited		64%
	10%	111	Auckland Hotel & Chefs Training School		64%
	10%	112	Te Ata Hou Trust		64%
	10%	113	Eastbay Rural Ed Activities Prog (REAP)		63%
	9%	114	North Shore International Academy		63%
	9%	115	International College of Camille		63%
	8%	116	NZ Institute of Sport		62%
	8%	117	DAS Training Solutions Limited		62%
	8%	118	ACTS Auckland City Training School		62%
	7%	119	Servilles Academy of Hairdressing		62%
	7%	120	Maata Waka Enterprises		62%
	7%	121	Avonmore Tertiary Academy		61%
	7%	122	New Zealand Management Academies Ltd		61%
	6%	123	SAE Institute		61%
	6%	124	Martin-Hautus Pacific Peoples Inst		61%
	6%	125	Education & Training Consultants		60%
	5%	126	Waikato Centre for Herbal Medicine Ltd		60%
	5%	127	Premier Hairdressing College		60%
	5%	128	Ellipse Institute		60%
	4%	129	Elite International		60%



Median: 71%



www.tec.govt.nz

Travel Careers and Training Limited

Madian, 740/

Successful Completion of nurses



This measure shows the proportion of courses in a given year that are successfully completed.

		Median:	74%		
129	Cut Above Academy		71%	129	Polyethnic In
130	Tumahaurangi Trust		71%	130	G and H Trai
131	G and H Training Limited		70%	131	National Coll
132	CPS Training		70%	132	Laidlaw Colle
133	Northland Hairdressing Training School		69%	133	CPS Training
134	Ecumenical Board of Theological Studies		69%	133	Palmerston N
135	The College of Future Learning NZ		69%	135	Quality Educ
136	Netcor Campus (NZ Education & Tourism)		69%	136	North Shore
137	National College of Security Personnel		68%	137	Avonmore Te
138	Fairview Educational Services Limited		68%	138	Fairview Edu
139	School of Business Limited		68%	139	Going Places
140	NZ School of Food & Wine		68%	140	AMS Group
141	Quantum Learning NZ Ltd		68%	141	Bethlehem T
142	Maata Waka Enterprises		67%	142	ATC New Ze
143	International College of Auckland		67%	143	Waikato Insti
144	Trade Education		67%	144	EOS Compu
146	Te Kura Motuhake O Te Ataarangi		67%	145	Ag Challenge
147	The Professional Bar & Restaurant School		66%	146	Waikato Sch
148	Waikato Institute for Leisure & Sport		66%	147	Raffles Colle
149	New Zealand Welding School		66%	148	Freelance Ar
150	Workforce Development Limited		66%	149	Waikato Insti



This measure shows the proportion of students in a given year who complete a qualification.

0		Median:	/1%
6	129	Polyethnic Institute of Studies	61%
6	130	G and H Training Limited	61%
6	131	National College of Security Personnel	61%
6	132	Laidlaw College	61%
6	133	CPS Training	60%
6	133	Palmerston North School of Design	60%
6	135	Quality Education	59%
6	136	North Shore International Academy	59%
6	137	Avonmore Tertiary Academy	59%
6	138	Fairview Educational Services Limited	58%
6	139	Going Places	58%
6	140	AMS Group Training	58%
6	141	Bethlehem Tertiary Institute	57%
6	142	ATC New Zealand	56%
6	143	Waikato Institute of Education	55%
6	144	EOS Computer Training Limited	55%
6	145	Ag Challenge Ltd	55%
6	146	Waikato School of Hairdressing Limited	55%
6	147	Raffles College of Design and Commerce	54%
6	148	Freelance Animation School Limited	52%
6	149	Waikato Institute for Leisure & Sport	51%

Organisation Type: Private Training Establishment Year: 2009



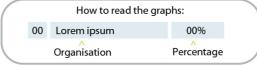
This measure shows the proportion of students in a given year who progress to study at a higher level after completing a qualification at levels 1 - 4.

		weatan.	20%
131	Elite International		4%
132	AMS Group Training		3%
133	Alpha Training and Development Centre		0%
133	Blueprint Centre For Learning		0%
133	International College of Auckland		0%
133	International College of Camille		0%
133	Kyrewood Equestrian Centre		0%
133	Land Based Training Ltd		0%
133	National School of Aesthetics		0%
133	Nelson Technical Institute Ltd		0%
133	NZ Inst of Electrolysis & Beauty Therapy		0%
133	NZ School of Acupuncture & TCM		0%
133	NZ School of Outdoor Studies Limited		0%
133	Plant and Food Research		0%
133	School of Business Limited		0%
133	Success Maker Education Centre		0%
133	The College of Future Learning NZ		0%
133	The NZ School of Travel & Tourism		0%
133	Trade Education		0%
133	Tumahaurangi Trust		0%



This measure shows the proportion of students in a given year that complete a qualification or re-enrol at the same tertiary education organisation in the following year.

Median:	20%			Median:	66%
	4%	130	Airways Training Centre		59%
	3%	131	Nelson Technical Institute Ltd		59%
	0%	132	Tectra Limited		59%
	0%	133	Te Whare Wananga O Te Pihopatanga		59%
	0%	134	IT Training Limited		58%
	0%	135	Waikato Institute of Education		57%
	0%	136	Training For You Ltd		57%
	0%	137	Waikato Institute for Leisure & Sport		57%
	0%	138	Waikato School of Hairdressing Limited		57%
	0%	139	Sues Unlimited		57%
	0%	140	Anamata		56%
	0%	141	Good Shepherd College - Te Hepara Pai		56%
	0%	142	New Zealand Welding School		56%
	0%	143	Bay of Plenty College of Homeopathy		55%
	0%	144	Community Colleges New Zealand Ltd		55%
	0%	145	AMS Group Training		55%
	0%	146	Pacific Training Institute		55%
	0%	147	National College of Security Personnel		53%
	0%	148	Agribusiness Training Limited		52%
	0%	149	Metro Training Services Limited		52%
		150	Te Wananga Whare Tapere O Takitimu		51%



Median: 71%

Disclaimer: The results in this report are generated from data submitted by Tertiary Education Organisations. While efforts have been made to verify the information, the Tertiary Education Commission does not attest to the accuracy or completeness of the results

Report Name: Travel Careers and Training Limited Report Version: 3



www.tec.govt.nz

Travel Careers and Training Limited

Successful Completion of ourses

This measure shows the proportion of courses in a given year that are successfully completed.

		Median:	74%		
151	Servilles Academy of Hairdressing		65%	150	Workforce De
152	Nelson Technical Institute Ltd		64%	151	New Zealand
153	The Hairdressing College		64%	152	Wellington Ca
154	Going Places		64%	153	Patrick's Hair
155	Adventure Education Limited		64%	154	Martin-Hautu
156	EOS Computer Training Limited		64%	155	Ruben Blade
157	Waikato Institute of Education		64%	156	Gestalt Institu
158	New Zealand Skydiving School Ltd		63%	157	Advanced Tra
159	Success Maker Education Centre		63%	158	Royal Busine
160	Quality Education		63%	159	Te Roopu a I
161	Patrick's Hairdressing Training School		62%	160	School of Bus
162	Training For You Ltd		62%	161	Metro Trainin
163	Waikato School of Hairdressing Limited		62%	162	Good Shephe
164	The NZ School of Travel & Tourism		62%	163	Chubb New 2
165	Avonmore Tertiary Academy		62%	164	The Hairdres
166	BEST Pacific Institute of Education		62%	165	Wellpark Coll
167	AMS Group Training		62%	166	Winters the S
168	Action Adventure		60%	167	Success Mak
169	International Travel College of NZ		60%	168	Te Wananga
170	Auckland College of Classical Homeopathy		60%	169	The Profession
171	Aromaflex International Aromatherapy Sch		59%	170	NZ Training (



Completion of Qualifications

This measure shows the proportion of students in a given year who complete a qualification.

/0		IVI	edian:	71%
%	150	Workforce Development Limited		51%
%	151	New Zealand Skydiving School Ltd		50%
%	152	Wellington Catholic Education Centre		50%
%	153	Patrick's Hairdressing Training School		50%
%	154	Martin-Hautus Pacific Peoples Inst		49%
%	155	Ruben Blades Hairdressing Academy		48%
%	156	Gestalt Institute of NZ		46%
%	157	Advanced Training Academy Limited		46%
%	158	Royal Business College		45%
%	159	Te Roopu a lwi o Te Arawa		45%
%	160	School of Business Limited		45%
%	161	Metro Training Services Limited		44%
%	162	Good Shepherd College - Te Hepara Pai		43%
%	163	Chubb New Zealand Limited		42%
%	164	The Hairdressing Academy Ltd		42%
%	165	Wellpark College of Natural Therapies		40%
%	166	Winters the School of Hairdressing		40%
%	167	Success Maker Education Centre		39%
%	168	Te Wananga Takiura		39%
%	169	The Professional Bar & Restaurant School		39%
%	170	NZ Training Centre		38%

Organisation Type: Private Training Establishment Year: 2009



This measure shows the proportion of students in a given year who progress to study at a higher level after completing a qualification at levels 1 - 4.

Median: 20%



This measure shows the proportion of students in a given year that complete a qualification or re-enrol at the same tertiary education organisation in the following year.

Median: 66%

		wiculari.	0070
151	Palmerston North School of Design		50%
152	The Learning Connexion Ltd		50%
153	Polyethnic Institute of Studies		48%
154	Action Adventure		48%
155	Advance Training Centres Limited		46%
156	Crown Institute of Studies		46%
157	Royal Business College		44%
157	Te Roopu a lwi o Te Arawa		44%
159	Raffles College of Design and Commerce		44%
160	Chubb New Zealand Limited		43%
161	Going Places		43%
162	Aperfield Montessori Trust		43%
162	The Hairdressing Academy Ltd		43%
164	Ag Challenge Ltd		43%
165	Mara Marketing Ltd		43%
166	Techtorium NZ Institute of Info Tech		42%
167	Tumahaurangi Trust		42%
168	Quality Education		41%
169	MSL Training Limited		41%
170	Quantum Learning NZ Ltd		40%
171	Adventure Education Limited		40%

	How to read the gra	phs:
00	Lorem ipsum	00%
	^ Organisation	^ Percentage

Median: 71%



www.tec.govt.nz

Travel Careers and Training Limited

Madian 740

Successful Completion of ourses

This measure shows the proportion of courses in a given year that are successfully completed.

		Median:	74%		
172	Naturopathic College of N Z Ltd		57%	171	Naturopathic College
173	Trinity Methodist Theological College		56%	172	Mara Marketing Ltd
174	The New Zealand College of Massage		55%	173	Bay of Plenty College
175	Ruben Blades Hairdressing Academy		55%	174	Tumahaurangi Trust
176	Polyethnic Institute of Studies		55%	175	Framework Solutions
177	Bay of Plenty College of Homeopathy		54%	176	Plant and Food Resea
178	Elliott Hairdressing Training Centre		54%	177	Stotts Cengage Educa
179	Metro Training Services Limited		53%	178	Crown Institute of Stud
180	Computer Power Institute		53%	179	ILP Education & Train
181	Royal Business College		52%	180	Practical Education In
182	Winters the School of Hairdressing		52%	181	Sir Edmund Hillary Ou
183	Practical Education Institute Ltd		49%	182	Target Education
184	Gestalt Institute of NZ		49%	183	The NZ School of Trav
185	Te Roopu a lwi o Te Arawa		48%	184	New Zealand College
186	Te Whare Wananga O Te Pihopatanga		48%	185	Ellipse Institute
187	Plant and Food Research		47%	186	Ecumenical Board of
188	The Hairdressing Academy Ltd		47%	187	Institute of Applied Lea
189	Framework Solutions Ltd		43%	188	Learning Post Limited
190	Learning Post Limited		42%	189	Auckland College of C
191	ILP Education & Training Ltd		42%	190	Education & Training
192	Crown Institute of Studies		39%	191	Whitireia Performing A



This measure shows the proportion of students in a given year who complete a qualification.

74%			Median:	71%
57%	171	Naturopathic College of N Z Ltd		38%
56%	172	Mara Marketing Ltd		37%
55%	173	Bay of Plenty College of Homeopathy		37%
55%	174	Tumahaurangi Trust		35%
55%	175	Framework Solutions Ltd		35%
54%	176	Plant and Food Research		33%
54%	177	Stotts Cengage Education		33%
53%	178	Crown Institute of Studies		32%
53%	179	ILP Education & Training Ltd		31%
52%	180	Practical Education Institute Ltd		29%
52%	181	Sir Edmund Hillary Outdoor Pursuits		26%
49%	182	Target Education		25%
49%	183	The NZ School of Travel & Tourism		25%
48%	184	New Zealand College of Chiropractic		22%
48%	185	Ellipse Institute		21%
47%	186	Ecumenical Board of Theological Studies		19%
47%	187	Institute of Applied Learning Limited		18%
43%	188	Learning Post Limited		17%
42%	189	Auckland College of Classical Homeopathy		17%
42%	190	Education & Training Consultants		15%
39%	191	Whitireia Performing Arts Company		14%

Organisation Type: Private Training Establishment Year: 2009



This measure shows the proportion of students in a given year who progress to study at a higher level after completing a qualification at levels 1 - 4.

Median: 20%



This measure shows the proportion of students in a given year that complete a qualification or re-enrol at the same tertiary education organisation in the following year.

Median: 66%

		mealan.	0070
172	Aromaflex International Aromatherapy Sch		40%
173	Wellington Catholic Education Centre		39%
174	Winters the School of Hairdressing		38%
175	Institute of Applied Learning Limited		36%
176	ILP Education & Training Ltd		35%
177	Ecumenical Board of Theological Studies		35%
179	Naturopathic College of N Z Ltd		33%
180	Ruben Blades Hairdressing Academy		33%
181	The Professional Bar & Restaurant School		33%
182	Pathways College of Bible & Mission		32%
183	EOS Computer Training Limited		31%
184	Patrick's Hairdressing Training School		30%
185	Stotts Cengage Education		29%
186	The College of Future Learning NZ		25%
187	Practical Education Institute Ltd		25%
188	Success Maker Education Centre		23%
189	Framework Solutions Ltd		21%
190	Auckland College of Classical Homeopathy		20%
191	Directions Appearance Technology Trng		20%
192	Target Education		20%
193	Occupational Safety Management (NZ) Ltd		19%

	How to read the gra	phs:
00	Lorem ipsum	00%
	^ Organisation	Percentage



www.tec.govt.nz

Travel Careers and Training Limited

Successful Completion of nurses

This measure shows the proportion of courses in a given year that are successfully completed.

	Med	dian:	74%	
193	Stotts Cengage Education		33%	
194	Chubb New Zealand Limited		33%	
195	Institute of Applied Learning Limited		31%	
196	Advanced Training Academy Limited		26%	
197	Mara Marketing Ltd		21%	
199	Directions Appearance Technology Trng		0%	



This measure shows the proportion of students in a given year who complete a qualification.

	Median.	1 1 70
192	International College of Auckland	10%
193	Te Whare Wananga O Te Pihopatanga	3%
194	Directions Appearance Technology Trng	0%
194	New Zealand Career College (2010) Ltd	0%
194	Occupational Safety Management (NZ) Ltd	0%
194	Tipu Ora Charitable Trust	0%

Organisation Type: Private Training Establishment

Year: 2009



This measure shows the proportion of students in a given year who progress to study at a higher level after completing a qualification at levels 1 - 4.

Median: 20%



This measure shows the proportion of students in a given year that complete a qualification or re-enrol at the same tertiary education organisation in the following year.

		Median:	66%
195	Learning Post Limited		17%
196	The NZ School of Travel & Tourism		17%
197	International College of Auckland		17%
198	Plant and Food Research		13%
199	Beauty Therapy College of New Zealand		0%
199	ITTI Limited		0%
199	New Zealand Career College 2008 Ltd		0%
199	New Zealand Institute of Education		0%
199	NZ College of Early Childhood Education		0%
199	School of Business Limited		0%

How to read the graphs:			
00	Lorem ipsum	00%	
	^ Organisation	Percentage	

Median: 71%