

Tertiary Education Commission Te Amorangi Mātauranga Matua

All Private Training Establishments

Year: 2009



Successful Completion of **Courses**

Level 1-2	* %
Level 3-4	69%
Level 5-6	73%
Level 7-8	84%

nformation not available at this level

This measure shows the proportion of courses in a given year that are successfully completed.

About Private Training Establishments

Completion of Qualifications

Level 1-2	* %
Level 3-4	65%
Level 5-6	69%
Level 7-8	91%
Level 9-10	95%
*Information not av	ailable at this level

This measure shows the proportion of students in a given year who complete a qualification.

Student Progression to Higher Level Study				
Level 1 Level 2 Level 3	* % * % 30%			
Level 4	21%			

*Information not available at this level

This measure shows the proportion of students in a given year who progress to study at a higher level after completing a qualification at levels 1-4.

Students Retained	in Study
Level 1-2	* %
Level 3-4	52%
Level 5-6	68%
Level 7-8	73%
Level 9-10	73%
*Information not available	at this level

This measure shows the proportion of students in a given year who complete a qualification or re-enrol at the same tertiary education organisation in the following year.

	ì
The TEC funds 199 individual Private Training Establishments	
through its Student Achievement Component fund. These	
organisations range in size from those receiving funding for fewer	
than 20 to those receiving funding for over 1,500 equivalent	
full-time student places. The details in this document are only about	
Student Achievement Component funded provision.	

In many cases, Private Training Establishments also receive other TEC or Government funding. This, along with the differences in size means that meaningful comparison between Private Training Establishments can be difficult.

The type of students at a specific Private Training Establishment will influence its performance as well as the quality of the provision. For example, part-time and extra-mural students often have work or family commitments and cannot devote as much time and energy to their studies. They may also have different study goals.

Government expectations of Private Training Establishments

The Government expects Private Training Establishments to:

- Enable students to complete high-quality qualifications that lead to employment or higher-level education
- Deliver tailored learning opportunities, such as marae and iwibased provision and Pasifika learning environments
- Provide specialised qualifications and training

Tertiary Education Strategy

The Tertiary Education Strategy calls for better performance from the tertiary education sector as well as raising achievement for all learners under 25, and for Māori and Pacific learners.

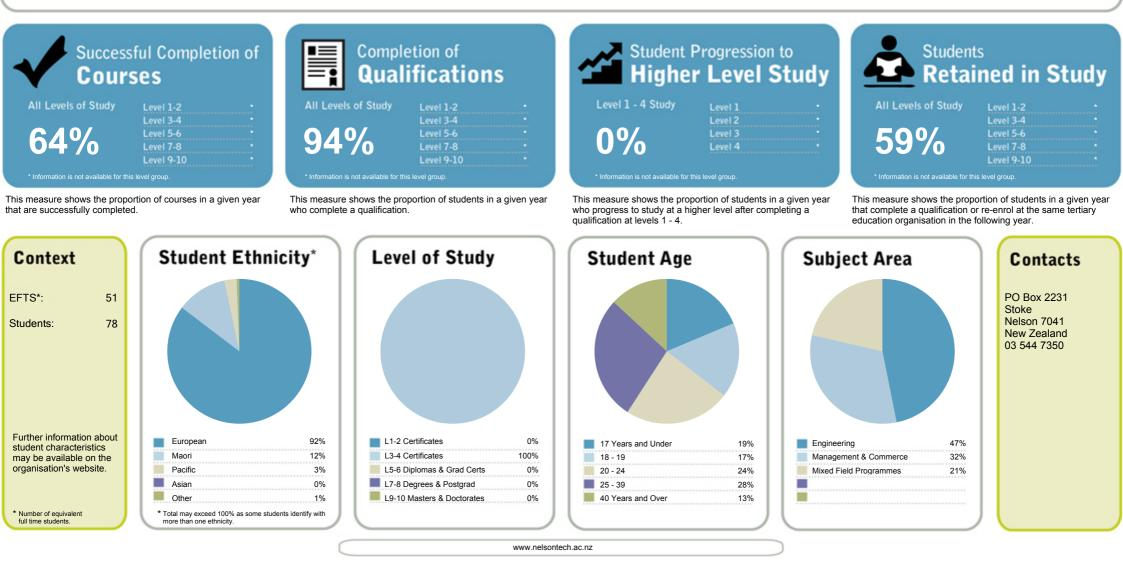
Context					
Number of students in	total:		47,715		
Number of equivalent time student places:		27,878			
Student ethnicity*	Level of study				
European	52%	Level 1-2	0%		
Māori	26%	Level 3-4	58%		
Pacific	17%	Level 5-6	28%		
Asian	11%	Level 7-8	11%		
Other	4%	Level 9-10	1%		

*Total may exceed 100% as some students identify with more than one ethnicity.



Nelson Technical Institute Ltd

Organisation Type: Private Training Establishment Year: 2009



Disclaimer: The results in this report are generated from data submitted by Tertiary Education Organisations. While efforts have been made to verify the information, the Tertiary Education Commission does not attest to the accuracy or completeness of the results.

Report Name: Nelson Technical Institute Ltd Report Version: 3



www.tec.govt.nz

Nelson Technical Institute Ltd

Median: 74%

Successful Completion of Courses

This measure shows the proportion of courses in a given year that are successfully completed.

1	EDENZ Colleges Ltd	100%	1	Ad
1	Manaakitanga Aotearoa Charitable Trust	100%	1	Ag
5	South Pacific Bible College	99%	1	Ai
6	Land Based Training Ltd	98%	1	A
7	Tipu Ora Charitable Trust	98%	1	Ar
8	College of Law New Zealand Limited	98%	1	Са
9	Eastwest College of Intercultural Studie	97%	1	E
10	Peter Minturn Goldsmith School Limited	97%	1	Н
11	New Zealand College of Chiropractic	97%	1	La
12	NZ Training Centre	97%	1	M
13	NZ School of Outdoor Studies Limited	96%	1	N
14	The New Zealand Film & Television School	95%	1	N
15	Occupational Safety Management (NZ) Ltd	95%	1	Pa
16	South Seas Film and Television School	94%	1	So
17	Rangi Ruru Early Childhood College	93%	1	Та
18	Blueprint Centre For Learning	93%	1	T۲
19	Air New Zealand Ltd (People Devt & Trng)	92%	1	Tr
20	Mr Barber Ltd	92%	1	Tr
21	NZ Inst of Electrolysis & Beauty Therapy	92%	1	W
22	ACTS Auckland City Training School	92%	21	AI
23	Good Shepherd College - Te Hepara Pai	92%	22	Pa



Completion of **Qualifications**

This measure shows the proportion of students in a given year who complete a qualification.

1	Action Adventure	100%	
1	Agribusiness Training Limited	100%	
1	Air New Zealand Ltd (People Devt & Trng)	100%	
1	AMES Training & Resource Centre Limited	100%	
1	Ardmore Flying School Ltd	100%	
1	Carey Baptist College	100%	
1	EDENZ Colleges Ltd	100%	
1	Horowhenua Learning Centre	100%	
1	Land Based Training Ltd	100%	
1	Mahurangi Technical Institute	100%	
1	NZ College of Early Childhood Education	100%	
1	NZ School of Acupuncture & TCM	100%	
1	Pacific Intl Hotel Mgmt School	100%	
1	South Pacific Bible College	100%	
1	Taranaki Educare Training Trust	100%	
1	The Learning Connexion Ltd	100%	
1	Trade Education	100%	
1	Trinity Methodist Theological College	100%	
1	Whitecliffe College of Arts and Design	100%	
21	AIS St Helens	99%	
22	Pathways College of Bible & Mission	99%	

Organisation Type: Private Training Establishment

Median: 20%

Year: 2009



This measure shows the proportion of students in a given year who progress to study at a higher level after completing a qualification at levels 1 - 4.

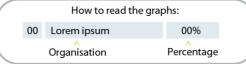
1	Pacific Training Institute	100%
1	Peter Minturn Goldsmith School Limited	100%
3	AMES Training & Resource Centre Limited	85%
4	Manaakitanga Aotearoa Charitable Trust	83%
5	Hungry Creek Art And Crafts School	73%
6	Natcoll Design Technology	71%
7	Whitecliffe College of Arts and Design	69%
8	Hair to Train	67%
8	Palmerston North School of Design	67%
10	Alphacrucis Limited	66%
11	New Zealand Tertiary College	65%
12	Learning Post Limited	62%
13	Martin-Hautus Pacific Peoples Inst	60%
14	Taranaki Educare Training Trust	57%
15	Te Wananga Takiura	56%
16	International Travel College of NZ	53%
17	Sir George Seymour College	50%
18	AIS St Helens	50%
18	Laidlaw College	50%
18	Te Kura Motuhake O Te Ataarangi	50%
21	Fairview Educational Services Limited	47%



This measure shows the proportion of students in a given year that complete a qualification or re-enrol at the same tertiary education organisation in the following year.

Median: 669

%	1	Manaakitanga Aotearoa Charitable Trust	100%
%	1	RuralTec Ltd	100%
%	1	Taranaki Educare Training Trust	100%
%	5	Trade Education	97%
%	6	The New Zealand Film & Television School	96%
%	7	Elliott Hairdressing Training Centre	96%
%	8	Peter Minturn Goldsmith School Limited	95%
%	9	Air New Zealand Ltd (People Devt & Trng)	94%
%	10	EDENZ Colleges Ltd	94%
%	11	Faith Bible College	93%
%	12	Excel Ministries Schl of Performing Arts	92%
%	13	South Pacific Bible College	92%
%	14	The New Zealand School of Radio	91%
%	15	South Seas Film and Television School	91%
%	16	Wellington School of Beauty 2005 Ltd	90%
%	17	New Zealand College of Chiropractic	90%
%	18	Computer Power Institute	89%
%	19	Te Kura Motuhake O Te Ataarangi	88%
%	20	Sir Edmund Hillary Outdoor Pursuits	88%
%	21	Blueprint Centre For Learning	87%
%	22	College of Law New Zealand Limited	87%



Median: 71%



www.tec.govt.nz

Nelson Technical Institute Ltd

Madian 740

Successful Completion of nurses

This measure shows the proportion of courses in a given year that are successfully completed.

	Media	n: 74%		
24	New Zealand College of Chinese Medicine	91%	23	Mana
25	Pacific Intl Hotel Mgmt School	91%	24	Mr Ba
26	New Zealand Institute of Education 2007	91%	25	The N
27	Te Ata Hou Trust	90%	26	NZ In
28	Kyrewood Equestrian Centre	90%	27	Rural
29	Sir Edmund Hillary Outdoor Pursuits	90%	28	Nelso
30	Carey Baptist College	90%	29	New
31	Advance Training Centres Limited	90%	30	Desig
32	Travel Careers and Training Limited	89%	31	Corpo
33	Alpha Training and Development Centre	89%	32	Bluep
34	Mahurangi Technical Institute	89%	33	Lifew
35	Airways Training Centre	88%	34	Kyrev
36	ACE Training Limited	88%	35	Eastv
37	Ellipse Institute	88%	36	ACTS
38	WellCare Education Ltd	88%	37	New
39	The New Zealand School of Radio	88%	38	Phlair
40	New Zealand Tertiary College	87%	39	South
41	Design and Arts College of New Zealand	87%	40	Intern
42	Sir George Seymour College	87%	41	WellC
43	Whitecliffe College of Arts and Design	86%	42	Faith
44	National School of Aesthetics	86%	43	Elliott



Completion of Qualifications

This measure shows the proportion of students in a given year who complete a qualification.

	Weddar	
23	Manaakitanga Aotearoa Charitable Trust	98%
24	Mr Barber Ltd	98%
25	The New Zealand Film & Television School	98%
26	NZ Inst of Electrolysis & Beauty Therapy	96%
27	RuralTec Ltd	95%
28	Nelson Technical Institute Ltd	94%
29	New Zealand School of Education Limited	94%
30	Design and Arts College of New Zealand	94%
31	Corporate Academy Group	93%
32	Blueprint Centre For Learning	93%
33	Lifeway College	93%
34	Kyrewood Equestrian Centre	93%
35	Eastwest College of Intercultural Studie	92%
36	ACTS Auckland City Training School	92%
37	New Zealand Radio Training School	92%
38	Phlair International College	91%
39	South Seas Film and Television School	91%
40	International Pacific College	90%
41	WellCare Education Ltd	89%
42	Faith Bible College	89%
43	Elliott Hairdressing Training Centre	89%

Organisation Type: Private Training Establishment

Year: 2009



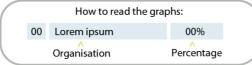
This measure shows the proportion of students in a given year who progress to study at a higher level after completing a qualification at levels 1 - 4.

22	Design and Arts College of New Zealand	44%	23	Pac
24	ATC New Zealand	42%	25	Sir (
25	Rapu Ki Rua Institute	42%	26	Corp
26	Academy of Diving Trust	42%	27	The
27	Ministry Training College of NZ	41%	28	AME
28	BEST Pacific Institute of Education	40%	29	Sam
29	Mara Marketing Ltd	40%	30	Wel
30	New Zealand Welding School	39%	31	New
31	Servilles Academy of Hairdressing	39%	32	Ran
32	NZ Institute of Sport	38%	33	Nato
33	Agriculture New Zealand	38%	34	Trav
34	Cut Above Academy	36%	35	New
35	Turanga Ararau	34%	36	Ardr
36	New Zealand Management Academies Ltd	34%	36	New
37	Workforce Development Limited	34%	38	NZS
38	Advance Training Centres Limited	33%	39	Inter
38	Education & Training Consultants	33%	39	NZ
38	The Professional Bar & Restaurant School	33%	41	Med
42	Academy New Zealand - Group	33%	42	CPS
43	Waikato School of Hairdressing Limited	32%	43	Hore
44	Training For You Ltd	31%	44	Kyre



This measure shows the proportion of students in a given year that complete a qualification or re-enrol at the same tertiary education organisation in the following year.

Median:	20%			Median:	66%
	44%	23	Pacific Intl Hotel Mgmt School		86%
	42%	25	Sir George Seymour College		86%
	42%	26	Corporate Academy Group		86%
	42%	27	The Hairdressing College		85%
	41%	28	AMES Training & Resource Centre Limited		85%
	40%	29	Samala Robinson Academy		85%
	40%	30	Wellington Nannies College Limited		85%
	39%	31	New Zealand College of Chinese Medicine		85%
	39%	32	Rangi Ruru Early Childhood College		85%
	38%	33	Natcoll Design Technology		84%
	38%	34	Travel Careers and Training Limited		84%
	36%	35	New Zealand Tertiary College		84%
	34%	36	Ardmore Flying School Ltd		84%
	34%	36	New Zealand Skydiving School Ltd		84%
	34%	38	NZ School of Acupuncture & TCM		84%
	33%	39	International Pacific College		83%
	33%	39	NZ Training Centre		83%
	33%	41	Media Design School Limited		83%
	33%	42	CPS Training		83%
	32%	43	Horowhenua Learning Centre		82%
	31%	44	Kyrewood Equestrian Centre		82%



Median: 71%



www.tec.govt.nz

Nelson Technical Institute Ltd

Median: 74%

Successful Completion of Courses

This measure shows the proportion of courses in a given year that are successfully completed.

	Media	n: 74%		
45	Whitireia Performing Arts Company	86%	44	Inter
46	New Zealand Radio Training School	86%	45	Pete
47	Porse ECE Training (NZ) Ltd	86%	45	The
48	Solomon Group	86%	47	New
49	Excel Ministries Schl of Performing Arts	86%	48	The
50	North Shore International Academy	85%	49	Colle
51	Queenstown Resort College	85%	50	Natio
52	Bethlehem Tertiary Institute	85%	51	Wail
53	NZ School of Acupuncture & TCM	85%	52	Solo
54	South Pacific College of Natural Therapy	85%	53	Com
55	Wellington Nannies College Limited	84%	54	ACE
56	New Zealand Institute of Fashion Tech	84%	55	Asht
57	Faith Bible College	83%	56	Te A
58	Pathways College of Bible & Mission	83%	57	Airw
59	Taranaki Educare Training Trust	83%	58	Tect
60	Phlair International College	82%	59	Pors
61	Ashton Warner Nanny Academy	82%	60	Rang
62	Te Wananga Takiura	82%	61	Med
63	Academy New Zealand - Group	82%	62	Well
64	Aperfield Montessori Trust	82%	63	Acad
65	Canterbury College of Natural Medicine	82%	64	Alph



Completion of **Qualifications**

This measure shows the proportion of students in a given year who complete a qualification.

		Wiediam.	11/0	
44	International College of Camille		89%	
45	Peter Minturn Goldsmith School Limited		88%	
45	The New Zealand School of Radio		88%	
47	New Zealand Career College Limited		87%	
48	The Hairdressing College		87%	
49	College of Law New Zealand Limited		86%	
50	National School of Aesthetics		86%	
51	Waikato Centre for Herbal Medicine Ltd		86%	
52	Solomon Group		86%	
53	Community Colleges New Zealand Ltd		85%	
54	ACE Training Limited		85%	
55	Ashton Warner Nanny Academy		84%	
56	Te Ata Hou Trust		83%	
57	Airways Training Centre		83%	
58	Tectra Limited		83%	
59	Porse ECE Training (NZ) Ltd		83%	
60	Rangi Ruru Early Childhood College		83%	
61	Media Design School Limited		82%	
62	Wellington Nannies College Limited		82%	
63	Academy New Zealand - Group		82%	
64	Alpha Training and Development Centre		82%	

Organisation Type: Private Training Establishment

Year: 2009



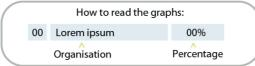
This measure shows the proportion of students in a given year who progress to study at a higher level after completing a qualification at levels 1 - 4.

45	ACTS Auckland City Training School	31%	44	Land E
46	New Zealand Institute of Fashion Tech	31%	44	NZ Ins
47	Going Places	31%	47	Whited
48	Winters the School of Hairdressing	30%	48	Queer
49	Advanced Training Academy Limited	29%	49	Advan
50	Practical Education Institute Ltd	29%	50	Eastw
51	Anamata	29%	51	The N
52	Action Adventure	28%	52	Acade
53	Phlair International College	28%	53	ACE T
55	Quality Education	28%	54	Desigr
56	Excel Ministries Schl of Performing Arts	27%	55	Lotus
57	Corporate Academy Group	27%	56	New Z
58	Agribusiness Training Limited	26%	57	Ministr
59	Waikato Institute of Education	26%	58	Nation
60	EOS Computer Training Limited	26%	59	New Z
61	Directions Appearance Technology Trng	25%	60	Phlair
61	IT Training Limited	25%	61	Ashtor
61	Metro Training Services Limited	25%	62	Agricu
61	The New Zealand School of Radio	25%	63	Tipu C
65	Naturopathic College of N Z Ltd	25%	64	Gesta
65	Polyethnic Institute of Studies	25%	65	Hungr



This measure shows the proportion of students in a given year that complete a qualification or re-enrol at the same tertiary education organisation in the following year.

Median:	20%			Median:	66%
	31%	44	Land Based Training Ltd		82%
	31%	44	NZ Inst of Electrolysis & Beauty Therapy		82%
	31%	47	Whitecliffe College of Arts and Design		82%
	30%	48	Queenstown Resort College		82%
	29%	49	Advanced Training Academy Limited		81%
	29%	50	Eastwest College of Intercultural Studie		81%
	29%	51	The Nanny Centre New Zealand Limited		81%
	28%	52	Academy New Zealand - Group		80%
	28%	53	ACE Training Limited		80%
	28%	54	Design and Arts College of New Zealand		80%
	27%	55	Lotus Holistic Centre		80%
	27%	56	New Zealand Radio Training School		79%
	26%	57	Ministry Training College of NZ		78%
	26%	58	National School of Aesthetics		78%
	26%	59	New Zealand School of Education Limited		78%
	25%	60	Phlair International College		78%
	25%	61	Ashton Warner Nanny Academy		78%
	25%	62	Agriculture New Zealand		78%
	25%	63	Tipu Ora Charitable Trust		77%
	25%	64	Gestalt Institute of NZ		76%
	25%	65	Hungry Creek Art And Crafts School		75%



Median: 71%



www.tec.govt.nz

Nelson Technical Institute Ltd

Median: 74%

Successful Completion of Courses

This measure shows the proportion of courses in a given year that are successfully completed.

		median:	74%		
66	Ardmore Flying School Ltd		82%	65	s
67	Techtorium NZ Institute of Info Tech		81%	66	R
68	Samala Robinson Academy		81%	67	S
69	Horowhenua Learning Centre		81%	68	E
70	Taruna College		81%	69	Ν
71	Media Design School Limited		81%	70	E
72	Wellpark College of Natural Therapies		80%	71	A
73	Corporate Academy Group		80%	72	Т
74	Tectra Limited		80%	73	н
75	Pacific Training Institute		80%	74	Μ
76	AMES Training & Resource Centre Limited		80%	75	Т
77	Agriculture New Zealand		79%	76	Та
78	DAS Training Solutions Limited		79%	77	Т
79	Lotus Holistic Centre		79%	78	Ν
80	AIS St Helens		79%	79	С
81	Hungry Creek Art And Crafts School		79%	80	Ν
82	Freelance Animation School Limited		79%	81	Ν
83	Laidlaw College		79%	82	Т
84	Sues Unlimited		78%	83	Ν
85	New Zealand School of Education Limited		78%	84	н
86	Academy of Diving Trust		78%	85	A



Completion of **Qualifications**

This measure shows the proportion of students in a given year who complete a qualification.

		wiculari.	/ 1 /0	
65	Sir George Seymour College		82%	
66	Rapu Ki Rua Institute		81%	
67	Samala Robinson Academy		81%	
68	Excel Ministries Schl of Performing Arts		80%	
69	Netcor Campus (NZ Education & Tourism)		80%	
70	Eastbay Rural Ed Activities Prog (REAP)		80%	
71	Advance Training Centres Limited		80%	
72	The New Zealand College of Massage		80%	
73	Hungry Creek Art And Crafts School		80%	
74	Ministry Training College of NZ		80%	
75	The College of Future Learning NZ		79%	
76	Taruna College		79%	
77	Training For You Ltd		78%	
78	New Zealand Tertiary College		78%	
79	Computer Power Institute		78%	
80	Natcoll Design Technology		77%	
81	New Zealand Institute of Fashion Tech		77%	
82	Travel Careers and Training Limited		77%	
83	New Zealand Institute of Education 2007		76%	
84	Hair to Train		76%	
85	Agriculture New Zealand		76%	

Organisation Type: Private Training Establishment

Year: 2009



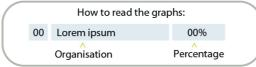
This measure shows the proportion of students in a given year who progress to study at a higher level after completing a qualification at levels 1 - 4.

		wiculari.	2070	
67	Tectra Limited		24%	66
68	Quantum Learning NZ Ltd		23%	67
69	Aronui Technical Training Centre		22%	68
70	Northern Business College (Head Office)		22%	69
71	Raffles College of Design and Commerce		21%	70
72	The Hairdressing College		21%	71
73	Sir Edmund Hillary Outdoor Pursuits		21%	72
74	National College of Security Personnel		20%	73
74	Solomon Group		20%	74
74	The Hairdressing Academy Ltd		20%	75
78	Avonmore Tertiary Academy		19%	76
79	The Nanny Centre New Zealand Limited		19%	77
80	Electec National College of Technology		18%	78
80	Te Ata Hou Trust		18%	79
82	EDENZ Colleges Ltd		17%	80
83	Ashton Warner Nanny Academy		17%	81
83	Eastbay Rural Ed Activities Prog (REAP)		17%	82
85	RuralTec Ltd		16%	83
86	Mahurangi Technical Institute		16%	84
87	Stotts Cengage Education		16%	85
88	DAS Training Solutions Limited		16%	86



This measure shows the proportion of students in a given year that complete a qualification or re-enrol at the same tertiary education organisation in the following year.

Median:	20%			Median:	66%
	24%	66	South Pacific College of Natural Therapy		75%
	23%	67	Alpha Training and Development Centre		75%
	22%	68	Porse ECE Training (NZ) Ltd		75%
	22%	69	Mr Barber Ltd		75%
	21%	70	WellCare Education Ltd		74%
	21%	71	NZ School of Food & Wine		74%
	21%	72	Canterbury College of Natural Medicine		74%
	20%	73	BEST Pacific Institute of Education		73%
	20%	74	Academy of Diving Trust		73%
	20%	75	NZ Graduate School of Education		72%
	19%	76	AIS St Helens		72%
	19%	77	Lifeway College		72%
	18%	78	Wellpark College of Natural Therapies		72%
	18%	79	Netcor Campus (NZ Education & Tourism)		72%
	17%	80	Headquarters Hairdressing Academy		71%
	17%	81	Vineyard College		71%
	17%	82	Northern Business College (Head Office)		71%
	16%	83	Mahurangi Technical Institute		71%
	16%	84	Carey Baptist College		71%
	16%	85	Turanga Ararau		70%
	16%	86	NZ College of Early Childhood Education		70%



Median: 71%



www.tec.govt.nz

Nelson Technical Institute Ltd

Successful Completion of ourses



Completion of Qualifications

This This measure shows the proportion of courses in a given year who that are successfully completed.

	Media	n: 74%		
87	Anamata	78%	86	The Nanny Centre New Zealand Li
88	Ministry Training College of NZ	78%	87	NZ School of Outdoor Studies Limit
89	Rapu Ki Rua Institute	77%	88	New Zealand Management Acader
90	Hair to Train	77%	89	DAS Training Solutions Limited
91	Lifeway College	77%	90	Aromaflex International Aromathera
92	Premier Hairdressing College	77%	91	New Zealand College of Chinese M
93	RuralTec Ltd	77%	92	South Pacific College of Natural Th
94	NZ College of Early Childhood Education	77%	93	Premier Hairdressing College
95	Martin-Hautus Pacific Peoples Inst	76%	94	Vineyard College
96	Natcoll Design Technology	76%	95	Turanga Ararau
97	Electec National College of Technology	76%	96	Auckland Hotel & Chefs Training Second
98	MSL Training Limited	76%	97	Aronui Technical Training Centre
99	ATC New Zealand	75%	98	Aperfield Montessori Trust
100	Community Colleges New Zealand Ltd	75%	99	MSL Training Limited
101	Aronui Technical Training Centre	74%	100	Electec National College of Techno
102	Agribusiness Training Limited	74%	101	Academy of Diving Trust
103	Alphacrucis Limited	74%	102	Headquarters Hairdressing Acaden
104	NZ Institute of Sport	74%	103	NZ Graduate School of Education
105	The Learning Connexion Ltd	74%	104	NZ School of Food & Wine
106	Raffles College of Design and Commerce	74%	105	Sues Unlimited
107	Palmerston North School of Design	74%	106	International Travel College of NZ



s measure shows the proportion of students in a given year	
o complete a qualification.	

	Median:	71%		
Nanny Centre New Zealand Limited		75%	89	Vine
School of Outdoor Studies Limited		75%	90	Adve
v Zealand Management Academies Ltd		75%	91	Arom
S Training Solutions Limited		75%	91	Crow
maflex International Aromatherapy Sch		74%	91	Instit
v Zealand College of Chinese Medicine		74%	94	The I
th Pacific College of Natural Therapy		74%	95	Occu
mier Hairdressing College		73%	96	Horo
eyard College		73%	97	Head
anga Ararau		73%	97	NZ S
kland Hotel & Chefs Training School		72%	99	Tipu
nui Technical Training Centre		72%	100	Lifew
rfield Montessori Trust		72%	100	Te R
L Training Limited		71%	102	MSL
ctec National College of Technology		71%	103	Waik
demy of Diving Trust		71%	104	New
adquarters Hairdressing Academy		70%	105	Netco
Graduate School of Education		70%	106	Auck
School of Food & Wine		70%	106	Welli

Organisation Type: Private Training Establishment

Year: 2009



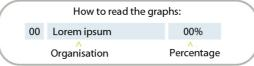
This measure shows the proportion of students in a given year who progress to study at a higher level after completing a qualification at levels 1 - 4.

		weulan.	20%		
89	Vineyard College		16%	87	Aronui Te
90	Adventure Education Limited		15%	88	Te Wana
91	Aromaflex International Aromatherapy Sch		14%	89	Rapu Ki
91	Crown Institute of Studies		14%	90	New Zea
91	Institute of Applied Learning Limited		14%	91	Taruna C
94	The New Zealand College of Massage		14%	92	Northland
95	Occupational Safety Management (NZ) Ltd		14%	93	The New
96	Horowhenua Learning Centre		14%	94	Bethlehe
97	Headquarters Hairdressing Academy		13%	95	Hair to T
97	NZ School of Food & Wine		13%	96	G and H
99	Tipu Ora Charitable Trust		13%	97	Freelanc
100	Lifeway College		13%	98	Cut Abov
100	Te Roopu a lwi o Te Arawa		13%	98	Solomon
102	MSL Training Limited		12%	100	NZ Scho
103	Waikato Institute for Leisure & Sport		12%	101	New Zea
104	New Zealand Institute of Education 2007		12%	102	Electec N
105	Netcor Campus (NZ Education & Tourism)		11%	103	Internatio
106	Auckland Hotel & Chefs Training School		11%	104	New Zea
106	Wellington Nannies College Limited		11%	105	Fairview
108	Ag Challenge Ltd		11%	106	Laidlaw (
109	Samala Robinson Academy		11%	107	ATC Nev



This measure shows the proportion of students in a given year that complete a qualification or re-enrol at the same tertiary education organisation in the following year.

Median:	20%		1	Median:	66%
	16%	87	Aronui Technical Training Centre		70%
	15%	88	Te Wananga Takiura		70%
	14%	89	Rapu Ki Rua Institute		70%
	14%	90	New Zealand Institute of Fashion Tech		69%
	14%	91	Taruna College		69%
	14%	92	Northland Hairdressing Training School		68%
	14%	93	The New Zealand College of Massage		67%
	14%	94	Bethlehem Tertiary Institute		67%
	13%	95	Hair to Train		67%
	13%	96	G and H Training Limited		67%
	13%	97	Freelance Animation School Limited		67%
	13%	98	Cut Above Academy		67%
	13%	98	Solomon Group		67%
	12%	100	NZ School of Outdoor Studies Limited		66%
	12%	101	New Zealand Institute of Education 2007		66%
	12%	102	Electec National College of Technology		66%
	11%	103	International Travel College of NZ		66%
	11%	104	New Zealand Career College Limited		65%
	11%	105	Fairview Educational Services Limited		65%
	11%	106	Laidlaw College		65%
	11%	107	ATC New Zealand		65%



70%

69%




www.tec.govt.nz

Nelson Technical Institute Ltd

Successful Completion of nurses

This measure shows the proportion of courses in a given year that are successfully completed.

	1	Median:	74%		
108	The Nanny Centre New Zealand Limited		73%	107	IT Training I
109	Waikato Centre for Herbal Medicine Ltd		73%	108	NZ Institute
110	Vineyard College		73%	109	Lotus Holist
111	Headquarters Hairdressing Academy		73%	110	Queenstown
112	Eastbay Rural Ed Activities Prog (REAP)		73%	112	Cut Above A
113	Elite International		73%	113	Techtorium
114	NZ Graduate School of Education		72%	114	Elite Interna
115	International Pacific College		72%	115	BEST Pacifi
116	Auckland Hotel & Chefs Training School		72%	116	Northland H
117	Turanga Ararau		72%	116	Te Kura Mo
118	Education & Training Consultants		72%	118	Te Wanang
119	Target Education		72%	119	Maata Waka
120	Ag Challenge Ltd		72%	120	New Zealan
121	New Zealand Management Academies Ltd		72%	121	Quantum Le
122	International College of Camille		71%	122	Alphacrucis
123	Wellington Catholic Education Centre		71%	123	Servilles Ac
124	Te Wananga Whare Tapere O Takitimu		71%	124	Adventure E
125	SAE Institute		71%	125	Anamata
126	New Zealand Career College Limited		71%	126	Pacific Train
127	IT Training Limited		71%	127	SAE Institut
128	New Zealand Career College (2010) Ltd		71%	128	Canterbury



Completion of

%	107	IT Training Limited	69%	
%	108	NZ Institute of Sport	69%	
%	109	Lotus Holistic Centre	68%	
%	110	Queenstown Resort College	68%	
%	112	Cut Above Academy	67%	
%	113	Techtorium NZ Institute of Info Tech	67%	
%	114	Elite International	67%	
%	115	BEST Pacific Institute of Education	67%	
%	116	Northland Hairdressing Training School	67%	
%	116	Te Kura Motuhake O Te Ataarangi	67%	
%	118	Te Wananga Whare Tapere O Takitimu	67%	
%	119	Maata Waka Enterprises	66%	
%	120	New Zealand Welding School	66%	
%	121	Quantum Learning NZ Ltd	66%	
%	122	Alphacrucis Limited	65%	
%	123	Servilles Academy of Hairdressing	64%	
%	124	Adventure Education Limited	63%	
%	125	Anamata	63%	
%	126	Pacific Training Institute	62%	
%	127	SAE Institute	62%	
%	128	Canterbury College of Natural Medicine	62%	

Organisation Type: Private Training Establishment

Year: 2009



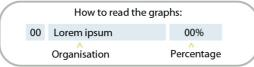
This measure shows the proportion of students in a given year who progress to study at a higher level after completing a qualification at levels 1 - 4.

		wiculari.	2070		
110	Air New Zealand Ltd (People Devt & Trng)		10%	108	W
111	Elliott Hairdressing Training Centre		10%	110	A
112	Wellington School of Beauty 2005 Ltd		10%	111	A
113	Porse ECE Training (NZ) Ltd		10%	112	Т
114	ILP Education & Training Ltd		10%	113	Е
115	Computer Power Institute		9%	114	Ν
116	New Zealand Radio Training School		9%	115	In
117	Travel Careers and Training Limited		8%	116	Ν
118	North Shore International Academy		8%	117	D
119	Mr Barber Ltd		8%	118	A
120	Ruben Blades Hairdressing Academy		7%	119	s
121	G and H Training Limited		7%	120	Μ
122	Taruna College		7%	121	A
123	Ellipse Institute		7%	122	Ν
124	WellCare Education Ltd		6%	123	S
125	Northland Hairdressing Training School		6%	124	Μ
126	Premier Hairdressing College		6%	125	Е
127	Chubb New Zealand Limited		5%	126	W
128	Framework Solutions Ltd		5%	127	Ρ
129	New Zealand College of Chinese Medicine		5%	128	E
130	Community Colleges New Zealand Ltd		4%	129	Е



This measure shows the proportion of students in a given year that complete a qualification or re-enrol at the same tertiary education organisation in the following year.

Median:	20%			Median:	66%
	10%	108	Workforce Development Limited		65%
	10%	110	Alphacrucis Limited		64%
	10%	111	Auckland Hotel & Chefs Training School		64%
	10%	112	Te Ata Hou Trust		64%
	10%	113	Eastbay Rural Ed Activities Prog (REAP)		63%
	9%	114	North Shore International Academy		63%
	9%	115	International College of Camille		63%
	8%	116	NZ Institute of Sport		62%
	8%	117	DAS Training Solutions Limited		62%
	8%	118	ACTS Auckland City Training School		62%
	7%	119	Servilles Academy of Hairdressing		62%
	7%	120	Maata Waka Enterprises		62%
	7%	121	Avonmore Tertiary Academy		61%
	7%	122	New Zealand Management Academies Ltd		61%
	6%	123	SAE Institute		61%
	6%	124	Martin-Hautus Pacific Peoples Inst		61%
	6%	125	Education & Training Consultants		60%
	5%	126	Waikato Centre for Herbal Medicine Ltd		60%
	5%	127	Premier Hairdressing College		60%
	5%	128	Ellipse Institute		60%
	4%	129	Elite International		60%





www.tec.govt.nz

Nelson Technical Institute Ltd

Successful Completion of nurses

This measure shows the proportion of courses in a given year that are successfully completed.

	ſ	Median:	74%		
129	Cut Above Academy		71%	129	Polyethnic Ins
130	Tumahaurangi Trust		71%	130	G and H Trair
131	G and H Training Limited		70%	131	National Colle
132	CPS Training		70%	132	Laidlaw Colle
133	Northland Hairdressing Training School		69%	133	CPS Training
134	Ecumenical Board of Theological Studies		69%	133	Palmerston N
135	The College of Future Learning NZ		69%	135	Quality Educa
136	Netcor Campus (NZ Education & Tourism)		69%	136	North Shore I
137	National College of Security Personnel		68%	137	Avonmore Te
138	Fairview Educational Services Limited		68%	138	Fairview Educ
139	School of Business Limited		68%	139	Going Places
140	NZ School of Food & Wine		68%	140	AMS Group T
141	Quantum Learning NZ Ltd		68%	141	Bethlehem Te
142	Maata Waka Enterprises		67%	142	ATC New Zea
143	International College of Auckland		67%	143	Waikato Instit
144	Trade Education		67%	144	EOS Compute
146	Te Kura Motuhake O Te Ataarangi		67%	145	Ag Challenge
147	The Professional Bar & Restaurant School		66%	146	Waikato Scho
148	Waikato Institute for Leisure & Sport		66%	147	Raffles Colleg
149	New Zealand Welding School		66%	148	Freelance Ani
150	Workforce Development Limited		66%	149	Waikato Instit



This measure shows the proportion of students in a given year who complete a qualification.

0		Median:	71%
Ď	129	Polyethnic Institute of Studies	61%
ó	130	G and H Training Limited	61%
Ď	131	National College of Security Personnel	61%
b	132	Laidlaw College	61%
5	133	CPS Training	60%
5	133	Palmerston North School of Design	60%
5	135	Quality Education	59%
5	136	North Shore International Academy	59%
5	137	Avonmore Tertiary Academy	59%
5	138	Fairview Educational Services Limited	58%
5	139	Going Places	58%
5	140	AMS Group Training	58%
5	141	Bethlehem Tertiary Institute	57%
5	142	ATC New Zealand	56%
5	143	Waikato Institute of Education	55%
5	144	EOS Computer Training Limited	55%
5	145	Ag Challenge Ltd	55%
5	146	Waikato School of Hairdressing Limited	55%
5	147	Raffles College of Design and Commerce	54%
5	148	Freelance Animation School Limited	52%
5	149	Waikato Institute for Leisure & Sport	51%

Organisation Type: Private Training Establishment

Median: 20%

Year: 2009



This measure shows the proportion of students in a given year who progress to study at a higher level after completing a qualification at levels 1 - 4.

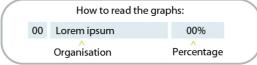
	Median:	20%
131	Elite International	4%
132	AMS Group Training	3%
133	Alpha Training and Development Centre	0%
133	Blueprint Centre For Learning	0%
133	International College of Auckland	0%
133	International College of Camille	0%
133	Kyrewood Equestrian Centre	0%
133	Land Based Training Ltd	0%
133	National School of Aesthetics	0%
133	Nelson Technical Institute Ltd	0%
133	NZ Inst of Electrolysis & Beauty Therapy	0%
133	NZ School of Acupuncture & TCM	0%
133 133	NZ School of Acupuncture & TCM NZ School of Outdoor Studies Limited	
133		0%
	NZ School of Outdoor Studies Limited	0% 0%
133 133	NZ School of Outdoor Studies Limited Plant and Food Research	0% 0% 0%
133 133 133	NZ School of Outdoor Studies Limited Plant and Food Research School of Business Limited	0% 0% 0%
133 133 133 133	NZ School of Outdoor Studies Limited Plant and Food Research School of Business Limited Success Maker Education Centre	0% 0% 0% 0%
133 133 133 133 133 133	NZ School of Outdoor Studies Limited Plant and Food Research School of Business Limited Success Maker Education Centre The College of Future Learning NZ	0% 0% 0% 0% 0% 0%



This measure shows the proportion of students in a given year that complete a gualification or re-enrol at the same tertiary education organisation in the following year.

Median: 66%

%		Median:	66%
%	130	Airways Training Centre	59%
%	131	Nelson Technical Institute Ltd	59%
%	132	Tectra Limited	59%
%	133	Te Whare Wananga O Te Pihopatanga	59%
%	134	IT Training Limited	58%
%	135	Waikato Institute of Education	57%
%	136	Training For You Ltd	57%
%	137	Waikato Institute for Leisure & Sport	57%
%	138	Waikato School of Hairdressing Limited	57%
%	139	Sues Unlimited	57%
%	140	Anamata	56%
%	141	Good Shepherd College - Te Hepara Pai	56%
%	142	New Zealand Welding School	56%
%	143	Bay of Plenty College of Homeopathy	55%
%	144	Community Colleges New Zealand Ltd	55%
%	145	AMS Group Training	55%
%	146	Pacific Training Institute	55%
%	147	National College of Security Personnel	53%
%	148	Agribusiness Training Limited	52%
%	149	Metro Training Services Limited	52%
	150	Te Wananga Whare Tapere O Takitimu	51%



Median: 71%



www.tec.govt.nz

Nelson Technical Institute Ltd

Successful Completion of Courses

This measure shows the proportion of courses in a given year that are successfully completed.

	Λ	/ledian:	74%		
151	Servilles Academy of Hairdressing		65%	150	Workforce
152	Nelson Technical Institute Ltd		64%	151	New Zeala
153	The Hairdressing College		64%	152	Wellington
154	Going Places		64%	153	Patrick's H
155	Adventure Education Limited		64%	154	Martin-Ha
156	EOS Computer Training Limited		64%	155	Ruben Bla
157	Waikato Institute of Education		64%	156	Gestalt Ins
158	New Zealand Skydiving School Ltd		63%	157	Advanced
159	Success Maker Education Centre		63%	158	Royal Bus
160	Quality Education		63%	159	Te Roopu
161	Patrick's Hairdressing Training School		62%	160	School of
162	Training For You Ltd		62%	161	Metro Trai
163	Waikato School of Hairdressing Limited		62%	162	Good She
164	The NZ School of Travel & Tourism		62%	163	Chubb Ne
165	Avonmore Tertiary Academy		62%	164	The Haird
166	BEST Pacific Institute of Education		62%	165	Wellpark 0
167	AMS Group Training		62%	166	Winters th
168	Action Adventure		60%	167	Success N
169	International Travel College of NZ		60%	168	Te Wanan
170	Auckland College of Classical Homeopathy		60%	169	The Profe
171	Aromaflex International Aromatherapy Sch		59%	170	NZ Trainir



Completion of **Qualifications**

This measure shows the proportion of students in a given year who complete a qualification.

,			Median:	71%
	150	Workforce Development Limited		51%
•	151	New Zealand Skydiving School Ltd		50%
,	152	Wellington Catholic Education Centre		50%
	153	Patrick's Hairdressing Training School		50%
	154	Martin-Hautus Pacific Peoples Inst		49%
	155	Ruben Blades Hairdressing Academy		48%
	156	Gestalt Institute of NZ		46%
	157	Advanced Training Academy Limited		46%
	158	Royal Business College		45%
	159	Te Roopu a lwi o Te Arawa		45%
	160	School of Business Limited		45%
	161	Metro Training Services Limited		44%
	162	Good Shepherd College - Te Hepara Pai		43%
	163	Chubb New Zealand Limited		42%
	164	The Hairdressing Academy Ltd		42%
	165	Wellpark College of Natural Therapies		40%
	166	Winters the School of Hairdressing		40%
	167	Success Maker Education Centre		39%
	168	Te Wananga Takiura		39%
	169	The Professional Bar & Restaurant School		39%
	170	NZ Training Centre		38%

Organisation Type: Private Training Establishment

Year: 2009



This measure shows the proportion of students in a given year who progress to study at a higher level after completing a qualification at levels 1 - 4.

Median: 20%



This measure shows the proportion of students in a given year that complete a qualification or re-enrol at the same tertiary education organisation in the following year.

Median: 66%

		mealan.	0070
151	Palmerston North School of Design		50%
152	The Learning Connexion Ltd		50%
153	Polyethnic Institute of Studies		48%
154	Action Adventure		48%
155	Advance Training Centres Limited		46%
156	Crown Institute of Studies		46%
157	Royal Business College		44%
157	Te Roopu a lwi o Te Arawa		44%
159	Raffles College of Design and Commerce		44%
160	Chubb New Zealand Limited		43%
161	Going Places		43%
162	Aperfield Montessori Trust		43%
162	The Hairdressing Academy Ltd		43%
164	Ag Challenge Ltd		43%
165	Mara Marketing Ltd		43%
166	Techtorium NZ Institute of Info Tech		42%
167	Tumahaurangi Trust		42%
168	Quality Education		41%
169	MSL Training Limited		41%
170	Quantum Learning NZ Ltd		40%
171	Adventure Education Limited		40%

	How to read the gra	phs:
00	Lorem ipsum	00%
	^ Organisation	^ Percentage



www.tec.govt.nz

Nelson Technical Institute Ltd

Madian 740

Successful Completion of ourses

This measure shows the proportion of courses in a given year that are successfully completed.

	Median:	74%		
Naturopathic College of N Z Ltd		57%	171	Naturopathic College of
Trinity Methodist Theological College		56%	172	Mara Marketing Ltd
The New Zealand College of Massage		55%	173	Bay of Plenty College
Ruben Blades Hairdressing Academy		55%	174	Tumahaurangi Trust
Polyethnic Institute of Studies		55%	175	Framework Solutions I
Bay of Plenty College of Homeopathy		54%	176	Plant and Food Resea
Elliott Hairdressing Training Centre		54%	177	Stotts Cengage Educa
Metro Training Services Limited		53%	178	Crown Institute of Stud
Computer Power Institute		53%	179	ILP Education & Traini
Royal Business College		52%	180	Practical Education Ins
Winters the School of Hairdressing		52%	181	Sir Edmund Hillary Ou
Practical Education Institute Ltd		49%	182	Target Education
Gestalt Institute of NZ		49%	183	The NZ School of Trav
Te Roopu a lwi o Te Arawa		48%	184	New Zealand College
Te Whare Wananga O Te Pihopatanga		48%	185	Ellipse Institute
Plant and Food Research		47%	186	Ecumenical Board of T
The Hairdressing Academy Ltd		47%	187	Institute of Applied Lea
Framework Solutions Ltd		43%	188	Learning Post Limited
Learning Post Limited		42%	189	Auckland College of C
ILP Education & Training Ltd		42%	190	Education & Training O
Crown Institute of Studies		39%	191	Whitireia Performing A
	Trinity Methodist Theological College The New Zealand College of Massage Ruben Blades Hairdressing Academy Polyethnic Institute of Studies Bay of Plenty College of Horneopathy Elliott Hairdressing Training Centre Metro Training Services Limited Computer Power Institute Royal Business College Winters the School of Hairdressing Practical Education Institute Ltd Gestalt Institute of NZ Te Roopu a Iwi o Te Arawa Te Whare Wananga O Te Pihopatanga Plant and Food Research The Hairdressing Academy Ltd Framework Solutions Ltd Learning Post Limited ILP Education & Training Ltd	Naturopathic College of N Z LtdTrinity Methodist Theological CollegeThe New Zealand College of MassageRuben Blades Hairdressing AcademyPolyethnic Institute of StudiesBay of Plenty College of HomeopathyElliott Hairdressing Training CentreMetro Training Services LimitedComputer Power InstituteRoyal Business CollegeWinters the School of HairdressingPractical Education Institute LtdGestalt Institute of NZTe Roopu a Iwi o Te ArawaPlant and Food ResearchThe Hairdressing Academy LtdFramework Solutions LtdLearning Post LimitedILP Education & Training Ltd	Naturopathic College of N Z Ltd57%Trinity Methodist Theological College56%The New Zealand College of Massage55%Ruben Blades Hairdressing Academy55%Polyethnic Institute of Studies55%Bay of Plenty College of Homeopathy54%Elliott Hairdressing Training Centre54%Metro Training Services Limited53%Computer Power Institute53%Royal Business College52%Winters the School of Hairdressing52%Practical Education Institute Ltd49%Gestalt Institute of NZ49%Te Roopu a Iwi o Te Arawa48%Plant and Food Research47%The Hairdressing Academy Ltd43%Learning Post Limited42%ILP Education & Training Ltd42%	Naturopathic College of N Z Ltd57%171Trinity Methodist Theological College56%172The New Zealand College of Massage55%173Ruben Blades Hairdressing Academy55%174Polyethnic Institute of Studies55%175Bay of Plenty College of Homeopathy54%176Elliott Hairdressing Training Centre54%177Metro Training Services Limited53%179Royal Business College52%180Winters the School of Hairdressing52%181Practical Education Institute Ltd49%182Gestalt Institute of NZ49%183Te Roopu a Iwi o Te Arawa48%184Te Whare Wananga O Te Pihopatanga48%186Plant and Food Research47%186The Hairdressing Academy Ltd43%188Learning Post Limited42%189ILP Education & Training Ltd42%190



Completion of Qualifications

This measure shows the proportion of students in a given year who complete a qualification.

74%			Median:	71%
57%	171	Naturopathic College of N Z Ltd		38%
56%	172	Mara Marketing Ltd		37%
55%	173	Bay of Plenty College of Homeopathy		37%
55%	174	Tumahaurangi Trust		35%
55%	175	Framework Solutions Ltd		35%
54%	176	Plant and Food Research		33%
54%	177	Stotts Cengage Education		33%
53%	178	Crown Institute of Studies		32%
53%	179	ILP Education & Training Ltd		31%
52%	180	Practical Education Institute Ltd		29%
52%	181	Sir Edmund Hillary Outdoor Pursuits		26%
49%	182	Target Education		25%
49%	183	The NZ School of Travel & Tourism		25%
48%	184	New Zealand College of Chiropractic		22%
48%	185	Ellipse Institute		21%
47%	186	Ecumenical Board of Theological Studies		19%
47%	187	Institute of Applied Learning Limited		18%
43%	188	Learning Post Limited		17%
42%	189	Auckland College of Classical Homeopathy		17%
42%	190	Education & Training Consultants		15%
39%	191	Whitireia Performing Arts Company		14%

Organisation Type: Private Training Establishment

Year: 2009



This measure shows the proportion of students in a given year who progress to study at a higher level after completing a qualification at levels 1 - 4.

Median: 20%



This measure shows the proportion of students in a given year that complete a qualification or re-enrol at the same tertiary education organisation in the following year.

Median: 66%

172	Aromaflex International Aromatherapy Sch	40%
173	Wellington Catholic Education Centre	39%
174	Winters the School of Hairdressing	38%
175	Institute of Applied Learning Limited	36%
176	ILP Education & Training Ltd	35%
177	Ecumenical Board of Theological Studies	35%
179	Naturopathic College of N Z Ltd	33%
180	Ruben Blades Hairdressing Academy	33%
181	The Professional Bar & Restaurant School	33%
182	Pathways College of Bible & Mission	32%
183	EOS Computer Training Limited	31%
184	Patrick's Hairdressing Training School	30%
185	Stotts Cengage Education	29%
186	The College of Future Learning NZ	25%
187	Practical Education Institute Ltd	25%
188	Success Maker Education Centre	23%
189	Framework Solutions Ltd	21%
190	Auckland College of Classical Homeopathy	20%
191	Directions Appearance Technology Trng	20%
192	Target Education	20%
193	Occupational Safety Management (NZ) Ltd	19%

	How to read the gra	phs:
00	Lorem ipsum	00%
	^ Organisation	Percentage



www.tec.govt.nz

Nelson Technical Institute Ltd

Successful Completion of nurses

This measure shows the proportion of courses in a given year that are successfully completed.

	N	ledian:	74%	
193	Stotts Cengage Education		33%	
194	Chubb New Zealand Limited		33%	
195	Institute of Applied Learning Limited		31%	
196	Advanced Training Academy Limited		26%	
197	Mara Marketing Ltd		21%	
199	Directions Appearance Technology Trng		0%	



This measure shows the proportion of students in a given year who complete a qualification.

192International College of Auckland10%193Te Whare Wananga O Te Pihopatanga3%194Directions Appearance Technology Trng0%194New Zealand Career College (2010) Ltd0%194Occupational Safety Management (NZ) Ltd0%194Taru One Charitable Tarut0%		Meulan.	1 1 70
194Directions Appearance Technology Trng0%194New Zealand Career College (2010) Ltd0%194Occupational Safety Management (NZ) Ltd0%	192	International College of Auckland	10%
194New Zealand Career College (2010) Ltd0%194Occupational Safety Management (NZ) Ltd0%	193	Te Whare Wananga O Te Pihopatanga	3%
194 Occupational Safety Management (NZ) Ltd 0%	194	Directions Appearance Technology Trng	0%
	194	New Zealand Career College (2010) Ltd	0%
104 Tipu Ora Charitable Trust	194	Occupational Safety Management (NZ) Ltd	0%
194 Tipu Ora Chantable Trust 0%	194	Tipu Ora Charitable Trust	0%

Organisation Type: Private Training Establishment

Year: 2009



This measure shows the proportion of students in a given year who progress to study at a higher level after completing a qualification at levels 1 - 4.

Median: 20%



This measure shows the proportion of students in a given year that complete a qualification or re-enrol at the same tertiary education organisation in the following year.

Median: 66%

Learning Post Limited		17%
The NZ School of Travel & Tourism		17%
International College of Auckland		17%
Plant and Food Research		13%
Beauty Therapy College of New Zealand		0%
ITTI Limited		0%
New Zealand Career College 2008 Ltd		0%
New Zealand Institute of Education		0%
NZ College of Early Childhood Education		0%
School of Business Limited		0%
	The NZ School of Travel & Tourism International College of Auckland Plant and Food Research Beauty Therapy College of New Zealand ITTI Limited New Zealand Career College 2008 Ltd New Zealand Institute of Education NZ College of Early Childhood Education	The NZ School of Travel & Tourism International College of Auckland Plant and Food Research Beauty Therapy College of New Zealand ITTI Limited New Zealand Career College 2008 Ltd New Zealand Institute of Education NZ College of Early Childhood Education

How to read the graphs:			
00	Lorem ipsum	00%	
	^ Organisation	Percentage	

Median: 71%