The Performance of Tertiary Education Organisations



All Private Training Establishments

Year: 2009



*Information not available at this level

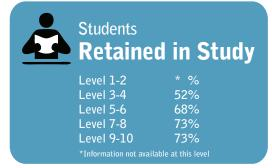
This measure shows the proportion of courses in a given year that are successfully completed.



This measure shows the proportion of students in a given year who complete a qualification.



This measure shows the proportion of students in a given year who progress to study at a higher level after completing a qualification at levels 1-4.



This measure shows the proportion of students in a given year who complete a qualification or re-enrol at the same tertiary education organisation in the following year.

About Private Training Establishments

The TEC funds 199 individual Private Training Establishments through its Student Achievement Component fund. These organisations range in size from those receiving funding for fewer than 20 to those receiving funding for over 1,500 equivalent full-time student places. The details in this document are only about Student Achievement Component funded provision.

In many cases, Private Training Establishments also receive other TEC or Government funding. This, along with the differences in size means that meaningful comparison between Private Training Establishments can be difficult.

The type of students at a specific Private Training Establishment will influence its performance as well as the quality of the provision. For example, part-time and extra-mural students often have work or family commitments and cannot devote as much time and energy to their studies. They may also have different study goals.

Government expectations of Private Training Establishments

The Government expects Private Training Establishments to:

- Enable students to complete high-quality qualifications that lead to employment or higher-level education
- Deliver tailored learning opportunities, such as marae and iwibased provision and Pasifika learning environments
- Provide specialised qualifications and training

Tertiary Education Strategy

The Tertiary Education Strategy calls for better performance from the tertiary education sector as well as raising achievement for all learners under 25, and for Māori and Pacific learners.

Context	
Number of students in total:	47,715
Number of equivalent full- time student places:	27,878

Student ethnicity*		Level of study	
European	52%	Level 1-2	0%
Māori	26%	Level 3-4	58%
Pacific	17%	Level 5-6	28%
Asian	11%	Level 7-8	11%
Other	4%	Level 9-10	1%

^{*}Total may exceed 100% as some students identify with more than one ethnicity.

Disclaimer: The results in this report are generated from data submitted by Tertiary Education Organisations. While efforts have been made to verify the information, the Tertiary Education Commission does not attest to the accuracy or completeness of the results.

Report Version: 3 Date Effective: 21 August, 2010

The Performance of Tertiary Education Organisations



Quality Education


Organisation Type: Private Training Establishment Year: 2009



This measure shows the proportion of courses in a given year
that are successfully completed.

Qual	etion of ificatio i	15
All Levels of Study	Level 1-2	
	Level 3-4	59%
	Level 5-6	65%
	1 17.0	
59%	Level 7-8	

This measure shows the proportion of students in a given year who complete a qualification.



This measure shows the proportion of students in a given year who progress to study at a higher level after completing a qualification at levels 1 - 4.



This measure shows the proportion of students in a given year that complete a qualification or re-enrol at the same tertiary education organisation in the following year.

Context

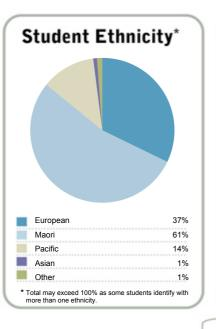
Students:

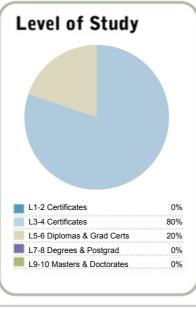
EFTS*: 821

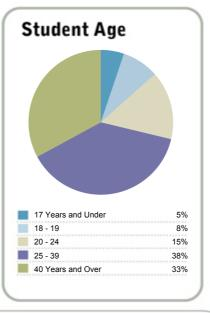
2209

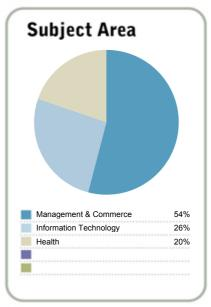
Further information about student characteristics may be available on the organisation's website.

* Number of equivalent full time students.











PO Box 101799 Albany North Shore City 0745 New Zealand 09 919 4500

www.qualityeducation.ac.nz

Disclaimer: The results in this report are generated from data submitted by Tertiary Education Organisations. While efforts have been made to verify the information, the Tertiary Education Commission does not attest to the accuracy or completeness of the results.

Report Name: Û * æ ac Á Da * &æ a }

Report Version: 3

Date Effective: 1 September, 2010

Date/Time Created: 03/09/2010 - 16:27

Page Title: Educational Performance & Contextual Information



Quality Education

Organisation Type: Private Training Establishment Year: 2009



This measure shows the proportion of courses in a given year that are successfully completed.



Completion of **Q**ualifications

This measure shows the proportion of students in a given year who complete a qualification.



Student Progression to Higher Level Study

This measure shows the proportion of students in a given year who progress to study at a higher level after completing a qualification at levels 1 - 4.



This measure shows the proportion of students in a given year that complete a qualification or re-enrol at the same tertiary education organisation in the following year.

		Median:	74%			Median:	71%
1	EDENZ Colleges Ltd		100%	1	Action Adventure		100%
1	Manaakitanga Aotearoa Charitable Trust		100%	1	Agribusiness Training Limited		100%
5	South Pacific Bible College		99%	1	Air New Zealand Ltd (People Devt & Trng)		100%
6	Land Based Training Ltd		98%	1	AMES Training & Resource Centre Limited		100%
7	Tipu Ora Charitable Trust		98%	1	Ardmore Flying School Ltd		100%
8	College of Law New Zealand Limited		98%	1	Carey Baptist College		100%
9	Eastwest College of Intercultural Studie		97%	1	EDENZ Colleges Ltd		100%
10	Peter Minturn Goldsmith School Limited		97%	1	Horowhenua Learning Centre		100%
11	New Zealand College of Chiropractic		97%	1	Land Based Training Ltd		100%
12	NZ Training Centre		97%	1	Mahurangi Technical Institute		100%
13	NZ School of Outdoor Studies Limited		96%	1	NZ College of Early Childhood Education		100%
14	The New Zealand Film & Television School		95%	1	NZ School of Acupuncture & TCM		100%
15	Occupational Safety Management (NZ) Ltd		95%	1	Pacific Intl Hotel Mgmt School		100%
16	South Seas Film and Television School		94%	1	South Pacific Bible College		100%
17	Rangi Ruru Early Childhood College		93%	1	Taranaki Educare Training Trust		100%
18	Blueprint Centre For Learning		93%	1	The Learning Connexion Ltd		100%
19	Air New Zealand Ltd (People Devt & Trng)		92%	1	Trade Education		100%
20	Mr Barber Ltd		92%	1	Trinity Methodist Theological College		100%
21	NZ Inst of Electrolysis & Beauty Therapy		92%	1	Whitecliffe College of Arts and Design		100%
22	ACTS Auckland City Training School		92%	21	AIS St Helens		99%
23	Good Shepherd College - Te Hepara Pai		92%	22	Pathways College of Bible & Mission		99%

1	Pacific Training Institute	100%
1	Peter Minturn Goldsmith School Limited	100%
3	AMES Training & Resource Centre Limited	85%
4	Manaakitanga Aotearoa Charitable Trust	83%
5	Hungry Creek Art And Crafts School	73%
6	Natcoll Design Technology	71%
7	Whitecliffe College of Arts and Design	69%
8	Hair to Train	67%
8	Palmerston North School of Design	67%
10	Alphacrucis Limited	66%
11	New Zealand Tertiary College	65%
12	Learning Post Limited	62%
13	Martin-Hautus Pacific Peoples Inst	60%
14	Taranaki Educare Training Trust	57%
15	Te Wananga Takiura	56%
16	International Travel College of NZ	53%
17	Sir George Seymour College	50%
18	AIS St Helens	50%
18	Laidlaw College	50%
18	Te Kura Motuhake O Te Ataarangi	50%
21	Fairview Educational Services Limited	47%

	Media	n: 66%
1	Manaakitanga Aotearoa Charitable Trust	100%
1	RuralTec Ltd	100%
1	Taranaki Educare Training Trust	100%
5	Trade Education	97%
6	The New Zealand Film & Television School	96%
7	Elliott Hairdressing Training Centre	96%
8	Peter Minturn Goldsmith School Limited	95%
9	Air New Zealand Ltd (People Devt & Trng)	94%
10	EDENZ Colleges Ltd	94%
11	Faith Bible College	93%
12	Excel Ministries Schl of Performing Arts	92%
13	South Pacific Bible College	92%
14	The New Zealand School of Radio	91%
15	South Seas Film and Television School	91%
16	Wellington School of Beauty 2005 Ltd	90%
17	New Zealand College of Chiropractic	90%
18	Computer Power Institute	89%
19	Te Kura Motuhake O Te Ataarangi	88%
20	Sir Edmund Hillary Outdoor Pursuits	88%
21	Blueprint Centre For Learning	87%
22	College of Law New Zealand Limited	87%

How to read the graphs: 00% 00 Lorem ipsum Organisation Percentage

Disclaimer: The results in this report are generated from data submitted by Tertiary Education Organisations. While efforts have been made to verify the information, the Tertiary Education Commission does not attest to the accuracy or completeness of the results

Report Name: Û aşac ÁÒ å &æa }

Date Effective: 1 September, 2010 Report Version: 3



Quality Education

Organisation Type: Private Training Establishment Year: 2009



This measure shows the proportion of courses in a given year that are successfully completed.



Completion of

This measure shows the proportion of students in a given year who complete a qualification.



Median: 71%

Student Progression to Higher Level Study

This measure shows the proportion of students in a given year who progress to study at a higher level after completing a qualification at levels 1 - 4.



Students **Retained in Study**

This measure shows the proportion of students in a given year that complete a qualification or re-enrol at the same tertiary education organisation in the following year.

		Median:	74%
24	New Zealand College of Chinese Medicine		91%
25	Pacific Intl Hotel Mgmt School		91%
26	New Zealand Institute of Education 2007		91%
27	Te Ata Hou Trust		90%
28	Kyrewood Equestrian Centre		90%
29	Sir Edmund Hillary Outdoor Pursuits		90%
30	Carey Baptist College		90%
31	Advance Training Centres Limited		90%
32	Travel Careers and Training Limited		89%
33	Alpha Training and Development Centre		89%
34	Mahurangi Technical Institute		89%
35	Airways Training Centre		88%
36	ACE Training Limited		88%
37	Ellipse Institute		88%
38	WellCare Education Ltd		88%
39	The New Zealand School of Radio		88%
40	New Zealand Tertiary College		87%
41	Design and Arts College of New Zealand		87%
42	Sir George Seymour College		87%
43	Whitecliffe College of Arts and Design		86%
44	National School of Aesthetics		86%

		Median:	71%
23	Manaakitanga Aotearoa Charitable Trust		98%
24	Mr Barber Ltd		98%
25	The New Zealand Film & Television School		98%
26	NZ Inst of Electrolysis & Beauty Therapy		96%
27	RuralTec Ltd		95%
28	Nelson Technical Institute Ltd		94%
29	New Zealand School of Education Limited		94%
30	Design and Arts College of New Zealand		94%
31	Corporate Academy Group		93%
32	Blueprint Centre For Learning		93%
33	Lifeway College		93%
34	Kyrewood Equestrian Centre		93%
35	Eastwest College of Intercultural Studie		92%
36	ACTS Auckland City Training School		92%
37	New Zealand Radio Training School		92%
38	Phlair International College		91%
39	South Seas Film and Television School		91%
40	International Pacific College		90%
41	WellCare Education Ltd		89%
42	Faith Bible College		89%
43	Elliott Hairdressing Training Centre		89%

		wedian.	20%
22	Design and Arts College of New Zealand		44%
24	ATC New Zealand		42%
25	Rapu Ki Rua Institute		42%
26	Academy of Diving Trust		42%
27	Ministry Training College of NZ		41%
28	BEST Pacific Institute of Education		40%
29	Mara Marketing Ltd		40%
30	New Zealand Welding School		39%
31	Servilles Academy of Hairdressing		39%
32	NZ Institute of Sport		38%
33	Agriculture New Zealand		38%
34	Cut Above Academy		36%
35	Turanga Ararau		34%
36	New Zealand Management Academies Ltd		34%
37	Workforce Development Limited		34%
38	Advance Training Centres Limited		33%
38	Education & Training Consultants		33%
38	The Professional Bar & Restaurant School		33%
42	Academy New Zealand - Group		33%
43	Waikato School of Hairdressing Limited		32%
44	Training For You Ltd		31%

23 Pacific Intl Hotel Mgmt School 863 25 Sir George Seymour College 863 26 Corporate Academy Group 863 27 The Hairdressing College 853 28 AMES Training & Resource Centre Limited 853 30 Wellington Nannies College Limited 853 31 New Zealand College of Chinese Medicine 853 32 Rangi Ruru Early Childhood College 853 33 Natcoll Design Technology 844 34 Travel Careers and Training Limited 845 35 New Zealand Tertiary College 845 36 Ardmore Flying School Ltd 845 36 Ardmore Flying School Ltd 845 38 NZ School of Acupuncture & TCM 845 39 NZ Training Centre 833 41 Media Design School Limited 833 42 CPS Training 833 43 Horowhenua Learning Centre 825	cuu	cation organisation in the following year.		
25 Sir George Seymour College 869 26 Corporate Academy Group 869 27 The Hairdressing College 859 28 AMES Training & Resource Centre Limited 859 29 Samala Robinson Academy 859 30 Wellington Nannies College Limited 859 31 New Zealand College of Chinese Medicine 859 32 Rangi Ruru Early Childhood College 859 33 Natcoll Design Technology 849 34 Travel Careers and Training Limited 849 35 New Zealand Tertiary College 849 36 Ardmore Flying School Ltd 849 36 New Zealand Skydiving School Ltd 849 38 NZ School of Acupuncture & TCM 849 39 NZ Training Centre 839 41 Media Design School Limited 839 42 CPS Training 833 43 Horowhenua Learning Centre 826			Median:	66%
26 Corporate Academy Group 866 27 The Hairdressing College 859 28 AMES Training & Resource Centre Limited 859 29 Samala Robinson Academy 859 30 Wellington Nannies College Limited 859 31 New Zealand College of Chinese Medicine 859 32 Rangi Ruru Early Childhood College 859 33 Natcoll Design Technology 849 34 Travel Careers and Training Limited 849 35 New Zealand Tertiary College 849 36 Ardmore Flying School Ltd 849 37 NZ School of Acupuncture & TCM 849 38 NZ School of Acupuncture & TCM 849 39 NZ Training Centre 830 41 Media Design School Limited 830 42 CPS Training 831 43 Horowhenua Learning Centre 826	23	Pacific Intl Hotel Mgmt School		86%
27 The Hairdressing College 85° 28 AMES Training & Resource Centre Limited 85° 29 Samala Robinson Academy 85° 30 Wellington Nannies College Limited 85° 31 New Zealand College of Chinese Medicine 85° 32 Rangi Ruru Early Childhood College 85° 33 Natcoll Design Technology 84° 34 Travel Careers and Training Limited 84° 35 New Zealand Tertiary College 84° 36 Ardmore Flying School Ltd 84° 37 Nz School of Acupuncture & TCM 84° 38 Nz School of Acupuncture & TCM 84° 39 Nz Training Centre 83° 41 Media Design School Limited 83° 42 CPS Training 83° 43 Horowhenua Learning Centre 82°	25	Sir George Seymour College		86%
28 AMES Training & Resource Centre Limited 85° 29 Samala Robinson Academy 85° 30 Wellington Nannies College Limited 85° 31 New Zealand College of Chinese Medicine 85° 32 Rangi Ruru Early Childhood College 85° 33 Natcoll Design Technology 84° 34 Travel Careers and Training Limited 84° 35 New Zealand Tertiary College 84° 36 Ardmore Flying School Ltd 84° 38 NZ School of Acupuncture & TCM 84° 39 International Pacific College 83° 39 NZ Training Centre 83° 41 Media Design School Limited 83° 42 CPS Training 83° 43 Horowhenua Learning Centre 82°	26	Corporate Academy Group		86%
29 Samala Robinson Academy 85° 30 Wellington Nannies College Limited 85° 31 New Zealand College of Chinese Medicine 85° 32 Rangi Ruru Early Childhood College 85° 33 Natcoll Design Technology 84° 34 Travel Careers and Training Limited 84° 35 New Zealand Tertiary College 84° 36 Ardmore Flying School Ltd 84° 38 NZ School of Acupuncture & TCM 84° 39 International Pacific College 83° 39 NZ Training Centre 83° 41 Media Design School Limited 83° 42 CPS Training 83° 43 Horowhenua Learning Centre 82°	27	The Hairdressing College		85%
30 Wellington Nannies College Limited 85° 31 New Zealand College of Chinese Medicine 85° 32 Rangi Ruru Early Childhood College 85° 33 Natcoll Design Technology 84° 34 Travel Careers and Training Limited 84° 35 New Zealand Tertiary College 84° 36 Ardmore Flying School Ltd 84° 36 New Zealand Skydiving School Ltd 84° 38 NZ School of Acupuncture & TCM 84° 39 International Pacific College 83° 39 NZ Training Centre 83° 41 Media Design School Limited 83° 42 CPS Training 83° 43 Horowhenua Learning Centre 82°	28	AMES Training & Resource Centre Limited		85%
31 New Zealand College of Chinese Medicine 85° 32 Rangi Ruru Early Childhood College 85° 33 Natcoll Design Technology 84° 34 Travel Careers and Training Limited 84° 35 New Zealand Tertiary College 84° 36 Ardmore Flying School Ltd 84° 36 New Zealand Skydiving School Ltd 84° 38 NZ School of Acupuncture & TCM 84° 39 International Pacific College 83° 39 NZ Training Centre 83° 41 Media Design School Limited 83° 42 CPS Training 83° 43 Horowhenua Learning Centre 82°	29	Samala Robinson Academy		85%
32 Rangi Ruru Early Childhood College 85° 33 Natcoll Design Technology 84° 34 Travel Careers and Training Limited 84° 35 New Zealand Tertiary College 84° 36 Ardmore Flying School Ltd 84° 38 NZ School of Acupuncture & TCM 84° 39 International Pacific College 83° 39 NZ Training Centre 83° 41 Media Design School Limited 83° 42 CPS Training 83° 43 Horowhenua Learning Centre 82°	30	Wellington Nannies College Limited		85%
33 Natcoll Design Technology 84% 34 Travel Careers and Training Limited 84% 35 New Zealand Tertiary College 84% 36 Ardmore Flying School Ltd 84% 36 New Zealand Skydiving School Ltd 84% 38 NZ School of Acupuncture & TCM 84% 39 International Pacific College 83% 39 NZ Training Centre 83% 41 Media Design School Limited 83% 42 CPS Training 83% 43 Horowhenua Learning Centre 82%	31	New Zealand College of Chinese Medicine		85%
34 Travel Careers and Training Limited 84° 35 New Zealand Tertiary College 84° 36 Ardmore Flying School Ltd 84° 36 New Zealand Skydiving School Ltd 84° 38 NZ School of Acupuncture & TCM 84° 39 International Pacific College 83° 39 NZ Training Centre 83° 41 Media Design School Limited 83° 42 CPS Training 83° 43 Horowhenua Learning Centre 82°	32	Rangi Ruru Early Childhood College		85%
35 New Zealand Tertiary College 84% 36 Ardmore Flying School Ltd 84% 36 New Zealand Skydiving School Ltd 84% 38 NZ School of Acupuncture & TCM 84% 39 International Pacific College 83% 39 NZ Training Centre 83% 41 Media Design School Limited 83% 42 CPS Training 83% 43 Horowhenua Learning Centre 82%	33	Natcoll Design Technology		84%
36 Ardmore Flying School Ltd 849 36 New Zealand Skydiving School Ltd 849 38 NZ School of Acupuncture & TCM 849 39 International Pacific College 839 39 NZ Training Centre 839 41 Media Design School Limited 839 42 CPS Training 839 43 Horowhenua Learning Centre 829	34	Travel Careers and Training Limited		84%
36 New Zealand Skydiving School Ltd 845 38 NZ School of Acupuncture & TCM 845 39 International Pacific College 835 39 NZ Training Centre 835 41 Media Design School Limited 835 42 CPS Training 835 43 Horowhenua Learning Centre 825	35	New Zealand Tertiary College		84%
38 NZ School of Acupuncture & TCM 844 39 International Pacific College 833 39 NZ Training Centre 833 41 Media Design School Limited 833 42 CPS Training 833 43 Horowhenua Learning Centre 825	36	Ardmore Flying School Ltd		84%
39 International Pacific College 83° 39 NZ Training Centre 83° 41 Media Design School Limited 83° 42 CPS Training 83° 43 Horowhenua Learning Centre 82°	36	New Zealand Skydiving School Ltd		84%
39 NZ Training Centre 83° 41 Media Design School Limited 83° 42 CPS Training 83° 43 Horowhenua Learning Centre 82°	38	NZ School of Acupuncture & TCM		84%
41 Media Design School Limited 833 42 CPS Training 833 43 Horowhenua Learning Centre 826	39	International Pacific College		83%
42 CPS Training 833 43 Horowhenua Learning Centre 820	39	NZ Training Centre		83%
43 Horowhenua Learning Centre 829	41	Media Design School Limited		83%
3 1 1 1 1 1 1 1 1 1 1 1 1 1 1 1 1 1 1 1	42	CPS Training		83%
44 Kyrewood Equestrian Centre 829	43	Horowhenua Learning Centre		82%
	44	Kyrewood Equestrian Centre		82%

How to read the graphs: 00% 00 Lorem ipsum Organisation Percentage

Disclaimer: The results in this report are generated from data submitted by Tertiary Education Organisations. While efforts have been made to verify the information, the Tertiary Education Commission does not attest to the accuracy or completeness of the results

Report Name: Û aşac ÁÒ å &æa }

Report Version: 3 Page Title: Comparative Educational Performance Date/Time Created: 03/09/2010 - 16:42

Date Effective: 1 September, 2010



Quality Education

Organisation Type: Private Training Establishment Year: 2009



This measure shows the proportion of courses in a given year that are successfully completed.



Completion of **Q**ualifications

This measure shows the proportion of students in a given year who complete a qualification.



Student Progression to Higher Level Study

This measure shows the proportion of students in a given year who progress to study at a higher level after completing a qualification at levels 1 - 4.



Students **Retained in Study**

This measure shows the proportion of students in a given year that complete a qualification or re-enrol at the same tertiary education organisation in the following year.

		Median:	74%			Median:	71%
45	Whitireia Performing Arts Company		86%	44	International College of Camille		89%
46	New Zealand Radio Training School		86%	45	Peter Minturn Goldsmith School Limited		88%
47	Porse ECE Training (NZ) Ltd		86%	45	The New Zealand School of Radio		88%
48	Solomon Group		86%	47	New Zealand Career College Limited		87%
49	Excel Ministries Schl of Performing Arts		86%	48	The Hairdressing College		87%
50	North Shore International Academy		85%	49	College of Law New Zealand Limited		86%
51	Queenstown Resort College		85%	50	National School of Aesthetics		86%
52	Bethlehem Tertiary Institute		85%	51	Waikato Centre for Herbal Medicine Ltd		86%
53	NZ School of Acupuncture & TCM		85%	52	Solomon Group		86%
54	South Pacific College of Natural Therapy		85%	53	Community Colleges New Zealand Ltd		85%
55	Wellington Nannies College Limited		84%	54	ACE Training Limited		85%
56	New Zealand Institute of Fashion Tech		84%	55	Ashton Warner Nanny Academy		84%
57	Faith Bible College		83%	56	Te Ata Hou Trust		83%
58	Pathways College of Bible & Mission		83%	57	Airways Training Centre		83%
59	Taranaki Educare Training Trust		83%	58	Tectra Limited		83%
60	Phlair International College		82%	59	Porse ECE Training (NZ) Ltd		83%
61	Ashton Warner Nanny Academy		82%	60	Rangi Ruru Early Childhood College		83%
62	Te Wananga Takiura		82%	61	Media Design School Limited		82%
63	Academy New Zealand - Group		82%	62	Wellington Nannies College Limited		82%
64	Aperfield Montessori Trust		82%	63	Academy New Zealand - Group		82%
65	Canterbury College of Natural Medicine		82%	64	Alpha Training and Development Centre		82%

		iviedian:	20%
45	ACTS Auckland City Training School		31%
46	New Zealand Institute of Fashion Tech		31%
47	Going Places		31%
48	Winters the School of Hairdressing		30%
49	Advanced Training Academy Limited		29%
50	Practical Education Institute Ltd		29%
51	Anamata		29%
52	Action Adventure		28%
53	Phlair International College		28%
55	Quality Education		28%
56	Excel Ministries Schl of Performing Arts		27%
57	Corporate Academy Group		27%
58	Agribusiness Training Limited		26%
59	Waikato Institute of Education		26%
60	EOS Computer Training Limited		26%
61	Directions Appearance Technology Trng		25%
61	IT Training Limited		25%
61	Metro Training Services Limited		25%
61	The New Zealand School of Radio		25%
65	Naturopathic College of N Z Ltd		25%
65	Polyethnic Institute of Studies		25%

	3.	
	Media	n: 66%
44	Land Based Training Ltd	82%
44	NZ Inst of Electrolysis & Beauty Therapy	82%
47	Whitecliffe College of Arts and Design	82%
48	Queenstown Resort College	82%
49	Advanced Training Academy Limited	81%
50	Eastwest College of Intercultural Studie	81%
51	The Nanny Centre New Zealand Limited	81%
52	Academy New Zealand - Group	80%
53	ACE Training Limited	80%
54	Design and Arts College of New Zealand	80%
55	Lotus Holistic Centre	80%
56	New Zealand Radio Training School	79%
57	Ministry Training College of NZ	78%
58	National School of Aesthetics	78%
59	New Zealand School of Education Limited	78%
60	Phlair International College	78%
61	Ashton Warner Nanny Academy	78%
62	Agriculture New Zealand	78%
63	Tipu Ora Charitable Trust	77%
64	Gestalt Institute of NZ	76%
65	Hungry Creek Art And Crafts School	75%

How to read the graphs: 00% 00 Lorem ipsum Organisation Percentage

Disclaimer: The results in this report are generated from data submitted by Tertiary Education Organisations. While efforts have been made to verify the information, the Tertiary Education Commission does not attest to the accuracy or completeness of the results

Report Name: Û aşac ÁÒ å &æa }

Date Effective: 1 September, 2010 Report Version: 3



Quality Education

Organisation Type: Private Training Establishment Year: 2009



This measure shows the proportion of courses in a given year that are successfully completed.



Completion of

This measure shows the proportion of students in a given year who complete a qualification.



82% 81% 81% 80% 80%

80% 80% 80% 80% 79% 79% 78% 78% 78% 77% 77% 77% 76% 76% 76%

Student Progression to Higher Level Study

This measure shows the proportion of students in a given year who progress to study at a higher level after completing a qualification at levels 1 - 4.



This measure shows the proportion of students in a given year that complete a qualification or re-enrol at the same tertiary education organisation in the following year.

		Median:	74%			Median:
66	Ardmore Flying School Ltd		82%	65	Sir George Seymour College	
67	Techtorium NZ Institute of Info Tech		81%	66	Rapu Ki Rua Institute	
68	Samala Robinson Academy		81%	67	Samala Robinson Academy	
69	Horowhenua Learning Centre		81%	68	Excel Ministries Schl of Performing Arts	
70	Taruna College		81%	69	Netcor Campus (NZ Education & Tourism)	
71	Media Design School Limited		81%	70	Eastbay Rural Ed Activities Prog (REAP)	
72	Wellpark College of Natural Therapies		80%	71	Advance Training Centres Limited	
73	Corporate Academy Group		80%	72	The New Zealand College of Massage	
74	Tectra Limited		80%	73	Hungry Creek Art And Crafts School	
75	Pacific Training Institute		80%	74	Ministry Training College of NZ	
76	AMES Training & Resource Centre Limited		80%	75	The College of Future Learning NZ	
77	Agriculture New Zealand		79%	76	Taruna College	
78	DAS Training Solutions Limited		79%	77	Training For You Ltd	
79	Lotus Holistic Centre		79%	78	New Zealand Tertiary College	
80	AIS St Helens		79%	79	Computer Power Institute	
81	Hungry Creek Art And Crafts School		79%	80	Natcoll Design Technology	
82	Freelance Animation School Limited		79%	81	New Zealand Institute of Fashion Tech	
83	Laidlaw College		79%	82	Travel Careers and Training Limited	
84	Sues Unlimited		78%	83	New Zealand Institute of Education 2007	
85	New Zealand School of Education Limited		78%	84	Hair to Train	
86	Academy of Diving Trust		78%	85	Agriculture New Zealand	

		wedian.	20%
67	Tectra Limited		24%
68	Quantum Learning NZ Ltd		23%
69	Aronui Technical Training Centre		22%
70	Northern Business College (Head Office)		22%
71	Raffles College of Design and Commerce		21%
72	The Hairdressing College		21%
73	Sir Edmund Hillary Outdoor Pursuits		21%
74	National College of Security Personnel		20%
74	Solomon Group		20%
74	The Hairdressing Academy Ltd		20%
78	Avonmore Tertiary Academy		19%
79	The Nanny Centre New Zealand Limited		19%
80	Electec National College of Technology		18%
80	Te Ata Hou Trust		18%
82	EDENZ Colleges Ltd		17%
83	Ashton Warner Nanny Academy		17%
83	Eastbay Rural Ed Activities Prog (REAP)		17%
85	RuralTec Ltd		16%
86	Mahurangi Technical Institute		16%
87	Stotts Cengage Education		16%
88	DAS Training Solutions Limited		16%

	0 0,		
		Median:	66%
66	South Pacific College of Natural Therapy		75%
67	Alpha Training and Development Centre		75%
68	Porse ECE Training (NZ) Ltd		75%
69	Mr Barber Ltd		75%
70	WellCare Education Ltd		74%
71	NZ School of Food & Wine		74%
72	Canterbury College of Natural Medicine		74%
73	BEST Pacific Institute of Education		73%
74	Academy of Diving Trust		73%
75	NZ Graduate School of Education		72%
76	AIS St Helens		72%
77	Lifeway College		72%
78	Wellpark College of Natural Therapies		72%
79	Netcor Campus (NZ Education & Tourism)		72%
80	Headquarters Hairdressing Academy		71%
81	Vineyard College		71%
82	Northern Business College (Head Office)		71%
83	Mahurangi Technical Institute		71%
84	Carey Baptist College		71%
85	Turanga Ararau		70%
86	NZ College of Early Childhood Education		70%

How to read the graphs: 00% 00 Lorem ipsum Organisation Percentage

Disclaimer: The results in this report are generated from data submitted by Tertiary Education Organisations. While efforts have been made to verify the information, the Tertiary Education Commission does not attest to the accuracy or completeness of the results

Report Name: Û aşac ÁÒ å &æa }

Date Effective: 1 September, 2010 Report Version: 3



Quality Education

Organisation Type: Private Training Establishment Year: 2009



This measure shows the proportion of courses in a given year that are successfully completed



Completion of

This measure shows the proportion of students in a given year who complete a qualification.



Student Progression to Higher Level Study

This measure shows the proportion of students in a given year who progress to study at a higher level after completing a



Students Retained in Study

This measure shows the proportion of students in a given year that complete a qualification or re-enrol at the same tertiary education organisation in the following year.

triat	are successibily completed.						quali	fication at levels 1 - 4.	
	Me	dian:	74%		Median	n: 71%			
87	Anamata		78%	86	The Nanny Centre New Zealand Limited	75%	89	Vineyard College	
88	Ministry Training College of NZ		78%	87	NZ School of Outdoor Studies Limited	75%	90	Adventure Education Limited	
89	Rapu Ki Rua Institute		77%	88	New Zealand Management Academies Ltd	75%	91	Aromaflex International Aromatherapy Sch	
90	Hair to Train		77%	89	DAS Training Solutions Limited	75%	91	Crown Institute of Studies	
91	Lifeway College		77%	90	Aromaflex International Aromatherapy Sch	74%	91	Institute of Applied Learning Limited	
92	Premier Hairdressing College		77%	91	New Zealand College of Chinese Medicine	74%	94	The New Zealand College of Massage	
93	RuralTec Ltd		77%	92	South Pacific College of Natural Therapy	74%	95	Occupational Safety Management (NZ) Ltd	
94	NZ College of Early Childhood Education		77%	93	Premier Hairdressing College	73%	96	Horowhenua Learning Centre	
95	Martin-Hautus Pacific Peoples Inst		76%	94	Vineyard College	73%	97	Headquarters Hairdressing Academy	
96	Natcoll Design Technology		76%	95	Turanga Ararau	73%	97	NZ School of Food & Wine	
97	Electec National College of Technology		76%	96	Auckland Hotel & Chefs Training School	72%	99	Tipu Ora Charitable Trust	
98	MSL Training Limited		76%	97	Aronui Technical Training Centre	72%	100	Lifeway College	
99	ATC New Zealand		75%	98	Aperfield Montessori Trust	72%	100	Te Roopu a Iwi o Te Arawa	
100	Community Colleges New Zealand Ltd		75%	99	MSL Training Limited	71%	102	MSL Training Limited	
101	Aronui Technical Training Centre		74%	100	Electec National College of Technology	71%	103	Waikato Institute for Leisure & Sport	
102	Agribusiness Training Limited		74%	101	Academy of Diving Trust	71%	104	New Zealand Institute of Education 2007	
103	Alphacrucis Limited		74%	102	Headquarters Hairdressing Academy	70%	105	Netcor Campus (NZ Education & Tourism)	
104	NZ Institute of Sport		74%	103	NZ Graduate School of Education	70%	106	Auckland Hotel & Chefs Training School	
105	The Learning Connexion Ltd		74%	104	NZ School of Food & Wine	70%	106	Wellington Nannies College Limited	
106	Raffles College of Design and Commerce		74%	105	Sues Unlimited	70%	108	Ag Challenge Ltd	
107	Palmerston North School of Design		74%	106	International Travel College of NZ	69%	109	Samala Robinson Academy	

		Median:	20%	
89	Vineyard College		16%	
90	Adventure Education Limited		15%	
91	Aromaflex International Aromatherapy Sch		14%	
91	Crown Institute of Studies		14%	
91	Institute of Applied Learning Limited		14%	
94	The New Zealand College of Massage		14%	
95	Occupational Safety Management (NZ) Ltd		14%	
96	Horowhenua Learning Centre		14%	
97	Headquarters Hairdressing Academy		13%	
97	NZ School of Food & Wine		13%	
99	Tipu Ora Charitable Trust		13%	
100	Lifeway College		13%	
100	Te Roopu a Iwi o Te Arawa		13%	
102	MSL Training Limited		12%	
103	Waikato Institute for Leisure & Sport		12%	
104	New Zealand Institute of Education 2007		12%	
105	Netcor Campus (NZ Education & Tourism)		11%	
106	Auckland Hotel & Chefs Training School		11%	
106	Wellington Nannies College Limited		11%	
108	Ag Challenge Ltd		11%	
109	Samala Robinson Academy		11%	

		Median:	66%
87	Aronui Technical Training Centre		70%
88	Te Wananga Takiura		70%
89	Rapu Ki Rua Institute		70%
90	New Zealand Institute of Fashion Tech		69%
91	Taruna College		69%
92	Northland Hairdressing Training School		68%
93	The New Zealand College of Massage		67%
94	Bethlehem Tertiary Institute		67%
95	Hair to Train		67%
96	G and H Training Limited		67%
97	Freelance Animation School Limited		67%
98	Cut Above Academy		67%
98	Solomon Group		67%
100	NZ School of Outdoor Studies Limited		66%
101	New Zealand Institute of Education 2007		66%
102	Electec National College of Technology		66%
103	International Travel College of NZ		66%
104	New Zealand Career College Limited		65%
105	Fairview Educational Services Limited		65%
106	Laidlaw College		65%
107	ATC New Zealand		65%

How to read the graphs: 00% 00 Lorem ipsum Organisation Percentage

Disclaimer: The results in this report are generated from data submitted by Tertiary Education Organisations. While efforts have been made to verify the information, the Tertiary Education Commission does not attest to the accuracy or completeness of the results

Report Name: Û aşac ÁÒ å &æa }

Date Effective: 1 September, 2010 Report Version: 3 Page Title: Comparative Educational Performance

Date/Time Created: 03/09/2010 - 16:42



Quality Education

Organisation Type: Private Training Establishment Year: 2009



This measure shows the proportion of courses in a given year that are successfully completed.



Completion of **Q**ualifications

This measure shows the proportion of students in a given year who complete a qualification.



Student Progression to Higher Level Study

This measure shows the proportion of students in a given year who progress to study at a higher level after completing a



This measure shows the proportion of students in a given year that complete a qualification or re-enrol at the same tertiary

	, , ,						quali	fication at levels 1 - 4.			edu	cation organisation in the following year.		
	Median:	74%			Median:	71%			Median:	20%			Median:	66%
108	The Nanny Centre New Zealand Limited	73%	107	IT Training Limited		69%	110	Air New Zealand Ltd (People Devt & Trng)		10%	108	Workforce Development Limited		65%
109	Waikato Centre for Herbal Medicine Ltd	73%	108	NZ Institute of Sport		69%	111	Elliott Hairdressing Training Centre		10%	110	Alphacrucis Limited		64%
110	Vineyard College	73%	109	Lotus Holistic Centre		68%	112	Wellington School of Beauty 2005 Ltd		10%	111	Auckland Hotel & Chefs Training School		64%
111	Headquarters Hairdressing Academy	73%	110	Queenstown Resort College		68%	113	Porse ECE Training (NZ) Ltd		10%	112	Te Ata Hou Trust		64%
112	Eastbay Rural Ed Activities Prog (REAP)	73%	112	Cut Above Academy		67%	114	ILP Education & Training Ltd		10%	113	Eastbay Rural Ed Activities Prog (REAP)		63%
113	Elite International	73%	113	Techtorium NZ Institute of Info Tech		67%	115	Computer Power Institute		9%	114	North Shore International Academy		63%
114	NZ Graduate School of Education	72%	114	Elite International		67%	116	New Zealand Radio Training School		9%	115	International College of Camille		63%
115	International Pacific College	72%	115	BEST Pacific Institute of Education		67%	117	Travel Careers and Training Limited		8%	116	NZ Institute of Sport		62%
116	Auckland Hotel & Chefs Training School	72%	116	Northland Hairdressing Training School		67%	118	North Shore International Academy		8%	117	DAS Training Solutions Limited		62%
117	Turanga Ararau	72%	116	Te Kura Motuhake O Te Ataarangi		67%	119	Mr Barber Ltd		8%	118	ACTS Auckland City Training School		62%
118	Education & Training Consultants	72%	118	Te Wananga Whare Tapere O Takitimu		67%	120	Ruben Blades Hairdressing Academy		7%	119	Servilles Academy of Hairdressing		62%
119	Target Education	72%	119	Maata Waka Enterprises		66%	121	G and H Training Limited		7%	120	Maata Waka Enterprises		62%
120	Ag Challenge Ltd	72%	120	New Zealand Welding School		66%	122	Taruna College		7%	121	Avonmore Tertiary Academy		61%
121	New Zealand Management Academies Ltd	72%	121	Quantum Learning NZ Ltd		66%	123	Ellipse Institute		7%	122	New Zealand Management Academies Ltd		61%
122	International College of Camille	71%	122	Alphacrucis Limited		65%	124	WellCare Education Ltd		6%	123	SAE Institute		61%
123	Wellington Catholic Education Centre	71%	123	Servilles Academy of Hairdressing		64%	125	Northland Hairdressing Training School		6%	124	Martin-Hautus Pacific Peoples Inst		61%
124	Te Wananga Whare Tapere O Takitimu	71%	124	Adventure Education Limited		63%	126	Premier Hairdressing College		6%	125	Education & Training Consultants		60%
125	SAE Institute	71%	125	Anamata		63%	127	Chubb New Zealand Limited		5%	126	Waikato Centre for Herbal Medicine Ltd		60%
126	New Zealand Career College Limited	71%	126	Pacific Training Institute		62%	128	Framework Solutions Ltd		5%	127	Premier Hairdressing College		60%
127	IT Training Limited	71%	127	SAE Institute		62%	129	New Zealand College of Chinese Medicine		5%	128	Ellipse Institute		60%
128	New Zealand Career College (2010) Ltd	71%	128	Canterbury College of Natural Medicine		62%	130	Community Colleges New Zealand Ltd		4%	129	Elite International		60%

How to read the graphs: 00% 00 Lorem ipsum Organisation Percentage

Disclaimer: The results in this report are generated from data submitted by Tertiary Education Organisations. While efforts have been made to verify the information, the Tertiary Education Commission does not attest to the accuracy or completeness of the results

Report Name: Û aşac ÁÒ å &æa }

Date Effective: 1 September, 2010 Report Version: 3



Quality Education

Organisation Type: Private Training Establishment Year: 2009



This measure shows the proportion of courses in a given year that are successfully completed.



Completion of Qualifications

This measure shows the proportion of students in a given year who complete a qualification.



Student Progression to Higher Level Study

This measure shows the proportion of students in a given year who progress to study at a higher level after completing a qualification at levels 1 - 4.



This measure shows the proportion of students in a given year that complete a qualification or re-enrol at the same tertiary education organisation in the following year.

129Cut Above Academy71%129Polyethnic Institute of Studies61%130Tumahaurangi Trust71%130G and H Training Limited61%131G and H Training Limited70%131National College of Security Personnel61%132CPS Training70%132Laidlaw College61%133Northland Hairdressing Training School69%133CPS Training60%134Ecumenical Board of Theological Studies69%133Palmerston North School of Design60%135The College of Future Learning NZ69%135Quality Education59%136Netcor Campus (NZ Education & Tourism)69%136North Shore International Academy59%137National College of Security Personnel68%137Avonmore Tertiary Academy59%138Fairview Educational Services Limited68%138Fairview Educational Services Limited58%139School of Business Limited68%139Going Places58%140NZ School of Food & Wine68%140AMS Group Training58%141Quantum Learning NZ Ltd68%141Bethlehem Tertiary Institute57%142Maata Waka Enterprises67%142ATC New Zealand56%143International College of Auckland67%144EOS Computer Training Limited55%144Trade Education67%144EOS Computer Training Limited55%<			Median:	74%			Median:	71%
131 G and H Training Limited 70% 131 National College of Security Personnel 61% 132 CPS Training 70% 132 Laidlaw College 61% CPS Training 60% 133 Northland Hairdressing Training School 69% 133 CPS Training 60% 134 Ecumenical Board of Theological Studies 69% 133 Palmerston North School of Design 60% 135 Palmerston North School of Design 60% 136 North Shore International Academy 59% 136 North Shore International Academy 59% 137 National College of Security Personnel 68% 137 Avonmore Tertiary Academy 59% 138 Fairview Educational Services Limited 68% 138 Fairview Educational Services Limited 58% 139 Going Places 58% 140 NZ School of Food & Wine 68% 140 AMS Group Training 58% 141 Deantum Learning NZ Ltd 68% 141 Bethlehem Tertiary Institute 57% 142 Maata Waka Enterprises 67% 142 ATC New Zealand 56% 143 Waikato Institute of Education 55% 144 Trade Education Bar & Restaurant School 66% 146 Waikato School of Hairdressing Limited 55% 148 Waikato Institute for Leisure & Sport 66% 147 Raffles College of Design and Commerce 54% 149 New Zealand Welding School 66% 148 Freelance Animation School Limited 55% 149 New Zealand Welding School 66% 148 Freelance Animation School Limited 55% 149 New Zealand Welding School 66% 148 Freelance Animation School Limited 55% 149 New Zealand Welding School 66% 148 Freelance Animation School Limited 55% 149 New Zealand Welding School 66% 148 Freelance Animation School Limited 55% 149 New Zealand Welding School 66% 148 Freelance Animation School Limited 55% 149 New Zealand Welding School 66% 148 Freelance Animation School Limited 55% 149 New Zealand Welding School 66% 148 Freelance Animation School Limited 55% 149 New Zealand Welding School 66% 148 Freelance Animation School Limited 55% 149 New Zealand Welding School 66% 148 Freelance Animation School Limited 55% 149 New Zealand Welding School 149 New Zealand We	129	Cut Above Academy		71%	129	Polyethnic Institute of Studies		61%
132 CPS Training 70% 132 Laidlaw College 61% 133 Northland Hairdressing Training School 69% 133 CPS Training 60% 134 Ecumenical Board of Theological Studies 69% 135 Palmerston North School of Design 60% 135 The College of Future Learning NZ 69% 135 Quality Education 59% 136 Netcor Campus (NZ Education & Tourism) 69% 136 North Shore International Academy 59% 137 National College of Security Personnel 68% 137 Avonmore Tertiary Academy 59% 138 Fairview Educational Services Limited 68% 138 Fairview Educational Services Limited 58% 139 School of Business Limited 68% 139 Going Places 58% 140 NZ School of Food & Wine 68% 140 AMS Group Training 58% 141 Quantum Learning NZ Ltd 68% 141 Bethlehem Tertiary Institute 57% 142 Maata Waka Enterprises 67% 142 ATC New Zealand 56% 144 International College of Auckland 67% 144 EOS Computer Training Limited 55% 145 Trade Education 67% 146 Waikato Institute of Education 55% 147 The Professional Bar & Restaurant School 66% 146 Waikato School of Hairdressing Limited 55% 148 Waikato Institute for Leisure & Sport 66% 148 Preelance Animation School Limited 55% 148 New Zealand Welding School 66% 148 Freelance Animation School Limited 55% 148 New Zealand Welding School 66% 148 Freelance Animation School Limited 55%	130	Tumahaurangi Trust		71%	130	G and H Training Limited		61%
133 Northland Hairdressing Training School 69% 133 CPS Training 60% 134 Ecumenical Board of Theological Studies 69% 135 Palmerston North School of Design 60% 135 The College of Future Learning NZ 69% 135 Quality Education 59% 136 North Shore International Academy 59% 136 North Shore International Academy 59% 137 National College of Security Personnel 68% 137 Avonmore Tertiary Academy 59% 138 Fairview Educational Services Limited 68% 138 Fairview Educational Services Limited 58% 139 School of Business Limited 68% 139 Going Places 58% 140 NZ School of Food & Wine 68% 140 AMS Group Training 58% 141 Quantum Learning NZ Ltd 68% 141 Bethlehem Tertiary Institute 57% 142 Maata Waka Enterprises 67% 142 ATC New Zealand 56% 143 International College of Auckland 67% 143 Waikato Institute of Education 55% 146 Te Kura Motuhake O Te Ataarangi 67% 145 Ag Challenge Ltd 55% 147 The Professional Bar & Restaurant School 66% 146 Waikato School of Hairdressing Limited 55% 148 Waikato Institute for Leisure & Sport 66% 148 Freelance Animation School Limited 55% 149 New Zealand Welding School 66% 148 Freelance Animation School Limited 55%	131	G and H Training Limited		70%	131	National College of Security Personnel		61%
134 Ecumenical Board of Theological Studies 69% 133 Palmerston North School of Design 60% 135 The College of Future Learning NZ 69% 135 Quality Education 59% 136 Netcor Campus (NZ Education & Tourism) 69% 136 North Shore International Academy 59% 137 National College of Security Personnel 68% 137 Avonmore Tertiary Academy 59% 138 Fairview Educational Services Limited 58% 138 Fairview Educational Services Limited 58% 139 School of Business Limited 68% 139 Going Places 58% 140 NZ School of Food & Wine 68% 140 AMS Group Training 58% 141 Quantum Learning NZ Ltd 68% 141 Bethlehem Tertiary Institute 57% 142 ATC New Zealand 56% 142 ATC New Zealand 56% 143 International College of Auckland 67% 143 Waikato Institute of Education 55% 144 Trade Education 67% 144 EOS Computer Training Limited 55% 145 Ag Challenge Ltd 55% 146 Waikato Institute for Leisure & Sport 66% 147 Raffles College of Design and Commerce 54% 149 New Zealand Welding School 66% 148 Freelance Animation School Limited 55%	132	CPS Training		70%	132	Laidlaw College		61%
The College of Future Learning NZ 69% 136 Netcor Campus (NZ Education & Tourism) 69% 136 North Shore International Academy 59% 137 National College of Security Personnel 68% 138 Fairview Educational Services Limited 68% 138 Fairview Educational Services Limited 58% 139 School of Business Limited 68% 139 Going Places 58% 140 NZ School of Food & Wine 68% 140 AMS Group Training 58% 141 Quantum Learning NZ Ltd 68% 141 Bethlehem Tertiary Institute 57% 142 ATC New Zealand 56% 143 International College of Auckland 67% 144 EOS Computer Training Limited 55% 146 Te Kura Motuhake O Te Ataarangi 67% 147 The Professional Bar & Restaurant School 66% 148 Waikato Institute for Leisure & Sport 66% 149 New Zealand Welding School 66% 148 Freelance Animation School Limited 52%	133	Northland Hairdressing Training School		69%	133	CPS Training		60%
136Netcor Campus (NZ Education & Tourism)69%136North Shore International Academy59%137National College of Security Personnel68%137Avonmore Tertiary Academy59%138Fairview Educational Services Limited68%138Fairview Educational Services Limited58%139School of Business Limited68%139Going Places58%140NZ School of Food & Wine68%140AMS Group Training58%141Quantum Learning NZ Ltd68%141Bethlehem Tertiary Institute57%142Maata Waka Enterprises67%142ATC New Zealand56%143International College of Auckland67%143Waikato Institute of Education55%144Trade Education67%144EOS Computer Training Limited55%146Te Kura Motuhake O Te Ataarangi67%145Ag Challenge Ltd55%147The Professional Bar & Restaurant School66%146Waikato School of Hairdressing Limited55%148Waikato Institute for Leisure & Sport66%147Raffles College of Design and Commerce54%149New Zealand Welding School66%148Freelance Animation School Limited52%	134	Ecumenical Board of Theological Studies		69%	133	Palmerston North School of Design		60%
137National College of Security Personnel68%137Avonmore Tertiary Academy59%138Fairview Educational Services Limited68%138Fairview Educational Services Limited58%139School of Business Limited68%139Going Places58%140NZ School of Food & Wine68%140AMS Group Training58%141Quantum Learning NZ Ltd68%141Bethlehem Tertiary Institute57%142Maata Waka Enterprises67%142ATC New Zealand56%143International College of Auckland67%143Waikato Institute of Education55%144Trade Education67%144EOS Computer Training Limited55%146Te Kura Motuhake O Te Ataarangi67%145Ag Challenge Ltd55%147The Professional Bar & Restaurant School66%146Waikato Institute for Leisure & Sport66%147Raffles College of Design and Commerce54%149New Zealand Welding School66%148Freelance Animation School Limited52%	135	The College of Future Learning NZ		69%	135	Quality Education		59%
138Fairview Educational Services Limited58%139School of Business Limited68%139Going Places58%140NZ School of Food & Wine68%140AMS Group Training58%141Quantum Learning NZ Ltd68%141Bethlehem Tertiary Institute57%142Maata Waka Enterprises67%142ATC New Zealand56%143International College of Auckland67%143Waikato Institute of Education55%144Trade Education67%144EOS Computer Training Limited55%146Te Kura Motuhake O Te Ataarangi67%145Ag Challenge Ltd55%147The Professional Bar & Restaurant School66%146Waikato School of Hairdressing Limited55%148Waikato Institute for Leisure & Sport66%147Raffles College of Design and Commerce54%149New Zealand Welding School66%148Freelance Animation School Limited52%	136	Netcor Campus (NZ Education & Tourism)		69%	136	North Shore International Academy	ĺ	59%
139 School of Business Limited 68% 139 Going Places 58% 140 NZ School of Food & Wine 68% 140 AMS Group Training 58% 141 Quantum Learning NZ Ltd 68% 141 Bethlehem Tertiary Institute 57% 142 Maata Waka Enterprises 67% 142 ATC New Zealand 56% 143 International College of Auckland 67% 143 Waikato Institute of Education 55% 144 Trade Education 67% 144 EOS Computer Training Limited 55% 146 Te Kura Motuhake O Te Ataarangi 67% 145 Ag Challenge Ltd 55% 147 The Professional Bar & Restaurant School 66% 146 Waikato Institute for Leisure & Sport 66% 147 Raffles College of Design and Commerce 54% 149 New Zealand Welding School 66% 148 Freelance Animation School Limited 52%	137	National College of Security Personnel		68%	137	Avonmore Tertiary Academy		59%
140 NZ School of Food & Wine 68% 140 AMS Group Training 58% 141 Quantum Learning NZ Ltd 68% 141 Bethlehem Tertiary Institute 57% 142 Maata Waka Enterprises 67% 142 ATC New Zealand 56% 143 International College of Auckland 67% 143 Waikato Institute of Education 55% 144 Trade Education 67% 144 EOS Computer Training Limited 55% 146 Te Kura Motuhake O Te Ataarangi 67% 145 Ag Challenge Ltd 55% 147 The Professional Bar & Restaurant School 66% 146 Waikato School of Hairdressing Limited 55% 148 Waikato Institute for Leisure & Sport 66% 147 Raffles College of Design and Commerce 54% 149 New Zealand Welding School 66% 148 Freelance Animation School Limited 52%	138	Fairview Educational Services Limited		68%	138	Fairview Educational Services Limited		58%
141Quantum Learning NZ Ltd68%141Bethlehem Tertiary Institute57%142Maata Waka Enterprises67%142ATC New Zealand56%143International College of Auckland67%143Waikato Institute of Education55%144Trade Education67%144EOS Computer Training Limited55%146Te Kura Motuhake O Te Ataarangi67%145Ag Challenge Ltd55%147The Professional Bar & Restaurant School66%146Waikato School of Hairdressing Limited55%148Waikato Institute for Leisure & Sport66%147Raffles College of Design and Commerce54%149New Zealand Welding School66%148Freelance Animation School Limited52%	139	School of Business Limited		68%	139	Going Places		58%
142Maata Waka Enterprises67%142ATC New Zealand56%143International College of Auckland67%143Waikato Institute of Education55%144Trade Education67%144EOS Computer Training Limited55%146Te Kura Motuhake O Te Ataarangi67%145Ag Challenge Ltd55%147The Professional Bar & Restaurant School66%146Waikato School of Hairdressing Limited55%148Waikato Institute for Leisure & Sport66%147Raffles College of Design and Commerce54%149New Zealand Welding School66%148Freelance Animation School Limited52%	140	NZ School of Food & Wine		68%	140	AMS Group Training		58%
143International College of Auckland67%143Waikato Institute of Education55%144Trade Education67%144EOS Computer Training Limited55%146Te Kura Motuhake O Te Ataarangi67%145Ag Challenge Ltd55%147The Professional Bar & Restaurant School66%146Waikato School of Hairdressing Limited55%148Waikato Institute for Leisure & Sport66%147Raffles College of Design and Commerce54%149New Zealand Welding School66%148Freelance Animation School Limited52%	141	Quantum Learning NZ Ltd		68%	141	Bethlehem Tertiary Institute		57%
144Trade Education67%144EOS Computer Training Limited55%146Te Kura Motuhake O Te Ataarangi67%145Ag Challenge Ltd55%147The Professional Bar & Restaurant School66%146Waikato School of Hairdressing Limited55%148Waikato Institute for Leisure & Sport66%147Raffles College of Design and Commerce54%149New Zealand Welding School66%148Freelance Animation School Limited52%	142	Maata Waka Enterprises		67%	142	ATC New Zealand		56%
146Te Kura Motuhake O Te Ataarangi67%145Ag Challenge Ltd55%147The Professional Bar & Restaurant School66%146Waikato School of Hairdressing Limited55%148Waikato Institute for Leisure & Sport66%147Raffles College of Design and Commerce54%149New Zealand Welding School66%148Freelance Animation School Limited52%	143	International College of Auckland		67%	143	Waikato Institute of Education		55%
147The Professional Bar & Restaurant School66%146Waikato School of Hairdressing Limited55%148Waikato Institute for Leisure & Sport66%147Raffles College of Design and Commerce54%149New Zealand Welding School66%148Freelance Animation School Limited52%	144	Trade Education		67%	144	EOS Computer Training Limited		55%
Waikato Institute for Leisure & Sport 66% 147 Raffles College of Design and Commerce 54% New Zealand Welding School 66% 148 Freelance Animation School Limited 52%	146	Te Kura Motuhake O Te Ataarangi		67%	145	Ag Challenge Ltd		55%
149 New Zealand Welding School 66% 148 Freelance Animation School Limited 52%	147	The Professional Bar & Restaurant School		66%	146	Waikato School of Hairdressing Limited		55%
	148	Waikato Institute for Leisure & Sport		66%	147	Raffles College of Design and Commerce		54%
150 Workforce Development Limited 66% 149 Waikato Institute for Leisure & Sport 51%	149	New Zealand Welding School		66%	148	Freelance Animation School Limited		52%
	150	Workforce Development Limited		66%	149	Waikato Institute for Leisure & Sport		51%

		Median	: 20%
	131	Elite International	4%
	132	AMS Group Training	3%
	133	Alpha Training and Development Centre	0%
	133	Blueprint Centre For Learning	0%
	133	International College of Auckland	0%
	133	International College of Camille	0%
	133	Kyrewood Equestrian Centre	0%
,	133	Land Based Training Ltd	0%
	133	National School of Aesthetics	0%
	133	Nelson Technical Institute Ltd	0%
	133	NZ Inst of Electrolysis & Beauty Therapy	0%
	133	NZ School of Acupuncture & TCM	0%
	133	NZ School of Outdoor Studies Limited	0%
	133	Plant and Food Research	0%
	133	School of Business Limited	0%
	133	Success Maker Education Centre	0%
	133	The College of Future Learning NZ	0%
	133	The NZ School of Travel & Tourism	0%
	133	Trade Education	0%
	133	Tumahaurangi Trust	0%

		Median:	66%
130	Airways Training Centre		59%
131	Nelson Technical Institute Ltd		59%
132	Tectra Limited		59%
133	Te Whare Wananga O Te Pihopatanga		59%
134	IT Training Limited		58%
135	Waikato Institute of Education		57%
136	Training For You Ltd		57%
137	Waikato Institute for Leisure & Sport		57%
138	Waikato School of Hairdressing Limited		57%
139	Sues Unlimited		57%
140	Anamata		56%
141	Good Shepherd College - Te Hepara Pai		56%
142	New Zealand Welding School		56%
143	Bay of Plenty College of Homeopathy		55%
144	Community Colleges New Zealand Ltd		55%
145	AMS Group Training		55%
146	Pacific Training Institute		55%
147	National College of Security Personnel		53%
148	Agribusiness Training Limited		52%
149	Metro Training Services Limited		52%
150	Te Wananga Whare Tapere O Takitimu		51%

How to read the graphs: 00% 00 Lorem ipsum Organisation Percentage

Disclaimer: The results in this report are generated from data submitted by Tertiary Education Organisations. While efforts have been made to verify the information, the Tertiary Education Commission does not attest to the accuracy or completeness of the results

Report Name: Û aşac ÁÒ å &æa }

Date Effective: 1 September, 2010 Report Version: 3 Page Title: Comparative Educational Performance

Date/Time Created: 03/09/2010 - 16:42



Quality Education

Organisation Type: Private Training Establishment Year: 2009



This measure shows the proportion of courses in a given year that are successfully completed.



Completion of Qualifications

This measure shows the proportion of students in a given year who complete a qualification.



Student Progression to Higher Level Study

This measure shows the proportion of students in a given year who progress to study at a higher level after completing a qualification at levels 1 - 4.



Students Retained in Study

This measure shows the proportion of students in a given year that complete a qualification or re-enrol at the same tertiary

		Median:	74%		N	Лedian:	71%
151	Servilles Academy of Hairdressing		65%	150	Workforce Development Limited		51%
152	Nelson Technical Institute Ltd		64%	151	New Zealand Skydiving School Ltd		50%
153	The Hairdressing College		64%	152	Wellington Catholic Education Centre		50%
154	Going Places		64%	153	Patrick's Hairdressing Training School		50%
155	Adventure Education Limited		64%	154	Martin-Hautus Pacific Peoples Inst		49%
156	EOS Computer Training Limited		64%	155	Ruben Blades Hairdressing Academy		48%
157	Waikato Institute of Education		64%	156	Gestalt Institute of NZ		46%
158	New Zealand Skydiving School Ltd		63%	157	Advanced Training Academy Limited		46%
159	Success Maker Education Centre		63%	158	Royal Business College		45%
160	Quality Education		63%	159	Te Roopu a Iwi o Te Arawa		45%
161	Patrick's Hairdressing Training School		62%	160	School of Business Limited		45%
162	Training For You Ltd		62%	161	Metro Training Services Limited		44%
163	Waikato School of Hairdressing Limited		62%	162	Good Shepherd College - Te Hepara Pai		43%
164	The NZ School of Travel & Tourism		62%	163	Chubb New Zealand Limited		42%
165	Avonmore Tertiary Academy		62%	164	The Hairdressing Academy Ltd		42%
166	BEST Pacific Institute of Education		62%	165	Wellpark College of Natural Therapies		40%
167	AMS Group Training		62%	166	Winters the School of Hairdressing		40%
168	Action Adventure		60%	167	Success Maker Education Centre		39%
169	International Travel College of NZ		60%	168	Te Wananga Takiura		39%
170	Auckland College of Classical Homeopathy		60%	169	The Professional Bar & Restaurant School		39%
171	Aromaflex International Aromatherapy Sch		59%	170	NZ Training Centre		38%

	edu	cation organisation in the following year.	-
		Median:	66%
	151	Palmerston North School of Design	50%
	152	The Learning Connexion Ltd	50%
	153	Polyethnic Institute of Studies	48%
	154	Action Adventure	48%
	155	Advance Training Centres Limited	46%
	156	Crown Institute of Studies	46%
	157	Royal Business College	44%
	157	Te Roopu a lwi o Te Arawa	44%
	159	Raffles College of Design and Commerce	44%
	160	Chubb New Zealand Limited	43%
	161	Going Places	43%
	162	Aperfield Montessori Trust	43%
	162	The Hairdressing Academy Ltd	43%
	164	Ag Challenge Ltd	43%
	165	Mara Marketing Ltd	43%
	166	Techtorium NZ Institute of Info Tech	42%
ı	167	Tumahaurangi Trust	42%
	168	Quality Education	41%
	169	MSL Training Limited	41%
	170	Quantum Learning NZ Ltd	40%
	171	Adventure Education Limited	40%

How to read the graphs: 00% 00 Lorem ipsum Organisation Percentage

Disclaimer: The results in this report are generated from data submitted by Tertiary Education Organisations. While efforts have been made to verify the information, the Tertiary Education Commission does not attest to the accuracy or completeness of the results

Report Name: Quality Education

Date Effective: 1 September, 2010 Report Version: 3 Page Title: Comparative Educational Performance

Date/Time Created: 03/09/2010 - 16:42



Quality Education

Organisation Type: Private Training Establishment Year: 2009



This measure shows the proportion of courses in a given year that are successfully completed.



Completion of **Q**ualifications

This measure shows the proportion of students in a given year who complete a qualification.



This measure shows the proportion of students in a given year who progress to study at a higher level after completing a qualification at levels 1 - 4.



This measure shows the proportion of students in a given year that complete a qualification or re-enrol at the same tertiary education organisation in the following year

		Median:	74%			Median:	71%
172	Naturopathic College of N Z Ltd		57%	171	Naturopathic College of N Z Ltd		38%
173	Trinity Methodist Theological College		56%	172	Mara Marketing Ltd		37%
174	The New Zealand College of Massage		55%	173	Bay of Plenty College of Homeopathy		37%
175	Ruben Blades Hairdressing Academy		55%	174	Tumahaurangi Trust		35%
176	Polyethnic Institute of Studies		55%	175	Framework Solutions Ltd		35%
177	Bay of Plenty College of Homeopathy		54%	176	Plant and Food Research		33%
178	Elliott Hairdressing Training Centre		54%	177	Stotts Cengage Education		33%
179	Metro Training Services Limited		53%	178	Crown Institute of Studies		32%
180	Computer Power Institute		53%	179	ILP Education & Training Ltd		31%
181	Royal Business College		52%	180	Practical Education Institute Ltd		29%
182	Winters the School of Hairdressing		52%	181	Sir Edmund Hillary Outdoor Pursuits		26%
183	Practical Education Institute Ltd		49%	182	Target Education		25%
184	Gestalt Institute of NZ		49%	183	The NZ School of Travel & Tourism		25%
185	Te Roopu a lwi o Te Arawa		48%	184	New Zealand College of Chiropractic		22%
186	Te Whare Wananga O Te Pihopatanga		48%	185	Ellipse Institute		21%
187	Plant and Food Research		47%	186	Ecumenical Board of Theological Studies		19%
188	The Hairdressing Academy Ltd		47%	187	Institute of Applied Learning Limited		18%
189	Framework Solutions Ltd		43%	188	Learning Post Limited		17%
190	Learning Post Limited		42%	189	Auckland College of Classical Homeopathy		17%
191	ILP Education & Training Ltd		42%	190	Education & Training Consultants		15%
192	Crown Institute of Studies		39%	191	Whitireia Performing Arts Company		14%

eau	cation organisation in the following year.		
		Median:	66%
172	Aromaflex International Aromatherapy Sch		40%
173	Wellington Catholic Education Centre		39%
174	Winters the School of Hairdressing		38%
175	Institute of Applied Learning Limited		36%
176	ILP Education & Training Ltd		35%
177	Ecumenical Board of Theological Studies		35%
179	Naturopathic College of N Z Ltd		33%
180	Ruben Blades Hairdressing Academy		33%
181	The Professional Bar & Restaurant School		33%
182	Pathways College of Bible & Mission		32%
183	EOS Computer Training Limited		31%
184	Patrick's Hairdressing Training School		30%
185	Stotts Cengage Education		29%
186	The College of Future Learning NZ		25%
187	Practical Education Institute Ltd		25%
188	Success Maker Education Centre		23%
189	Framework Solutions Ltd		21%
190	Auckland College of Classical Homeopathy		20%
191	Directions Appearance Technology Trng		20%
192	Target Education		20%
193	Occupational Safety Management (NZ) Ltd		19%

How to read the graphs: 00% 00 Lorem ipsum Organisation Percentage

Disclaimer: The results in this report are generated from data submitted by Tertiary Education Organisations. While efforts have been made to verify the information, the Tertiary Education Commission does not attest to the accuracy or completeness of the results

Report Name: Quality Education

Date Effective: 1 September, 2010 Report Version: 3



Quality Education

Organisation Type: Private Training Establishment Year: 2009



This measure shows the proportion of courses in a given year that are successfully completed.

		Median:	74%
93	Stotts Cengage Education		33%
94	Chubb New Zealand Limited		33%
95	Institute of Applied Learning Limited		31%
96	Advanced Training Academy Limited		26%
97	Mara Marketing Ltd		21%
99	Directions Appearance Technology Trng		0%



This measure shows the proportion of students in a given year who complete a qualification.

	Median:	71%
192	International College of Auckland	10%
193	Te Whare Wānanga o Te Pihopatanga	3%
194	Directions Appearance Technology Trng	0%
194	New Zealand Career College (2010) Ltd	0%
194	Occupational Safety Management (NZ) Ltd	0%
194	Tipu Ora Charitable Trust	0%



This measure shows the proportion of students in a given year who progress to study at a higher level after completing a qualification at levels 1 - 4.



This measure shows the proportion of students in a given year that complete a qualification or re-enrol at the same tertiary education organisation in the following year.

	Median	1:	66%
195	Learning Post Limited		17%
196	The NZ School of Travel & Tourism		17%
197	International College of Auckland		17%
198	Plant and Food Research		13%
199	Beauty Therapy College of New Zealand		0%
199	ITTI Limited		0%
199	New Zealand Career College 2008 Ltd		0%
199	New Zealand Institute of Education		0%
199	NZ College of Early Childhood Education		0%
199	School of Business Limited		0%

How to read the graphs: 00% 00 Lorem ipsum Organisation Percentage

Disclaimer: The results in this report are generated from data submitted by Tertiary Education Organisations. While efforts have been made to verify the information, the Tertiary Education Commission does not attest to the accuracy or completeness of the results

Report Name: Quality Education Date Effective: 1 September, 2010 Report Version: 3