

All Private Training Establishments

Year: 2009



*Information not available at this level

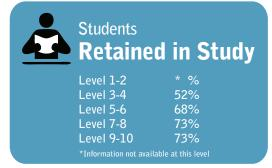
This measure shows the proportion of courses in a given year that are successfully completed.



This measure shows the proportion of students in a given year who complete a qualification.



This measure shows the proportion of students in a given year who progress to study at a higher level after completing a qualification at levels 1-4.



This measure shows the proportion of students in a given year who complete a qualification or re-enrol at the same tertiary education organisation in the following year.

About Private Training Establishments

The TEC funds 199 individual Private Training Establishments through its Student Achievement Component fund. These organisations range in size from those receiving funding for fewer than 20 to those receiving funding for over 1,500 equivalent full-time student places. The details in this document are only about Student Achievement Component funded provision.

In many cases, Private Training Establishments also receive other TEC or Government funding. This, along with the differences in size means that meaningful comparison between Private Training Establishments can be difficult.

The type of students at a specific Private Training Establishment will influence its performance as well as the quality of the provision. For example, part-time and extra-mural students often have work or family commitments and cannot devote as much time and energy to their studies. They may also have different study goals.

Government expectations of Private Training Establishments

The Government expects Private Training Establishments to:

- Enable students to complete high-quality qualifications that lead to employment or higher-level education
- Deliver tailored learning opportunities, such as marae and iwibased provision and Pasifika learning environments
- Provide specialised qualifications and training

Tertiary Education Strategy

The Tertiary Education Strategy calls for better performance from the tertiary education sector as well as raising achievement for all learners under 25, and for Māori and Pacific learners.

Context	
Number of students in total:	47,715
Number of equivalent full- time student places:	27,878

Student ethnicity*		Level of study	
European	52%	Level 1-2	0%
Māori	26%	Level 3-4	58%
Pacific	17%	Level 5-6	28%
Asian	11%	Level 7-8	11%
Other	4%	Level 9-10	1%

^{*}Total may exceed 100% as some students identify with more than one ethnicity.

Disclaimer: The results in this report are generated from data submitted by Tertiary Education Organisations. While efforts have been made to verify the information, the Tertiary Education Commission does not attest to the accuracy or completeness of the results.

Report Version: 3 Date Effective: 21 August, 2010



Pacific Training Institute






This measure shows the proportion of courses in a given year that are successfully completed.



This measure shows the proportion of students in a given year who complete a qualification.



This measure shows the proportion of students in a given year who progress to study at a higher level after completing a qualification at levels 1 - 4.



This measure shows the proportion of students in a given year that complete a qualification or re-enrol at the same tertiary education organisation in the following year.

Context

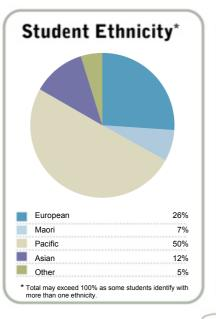
Students:

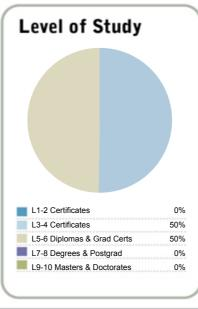
EFTS*: 18

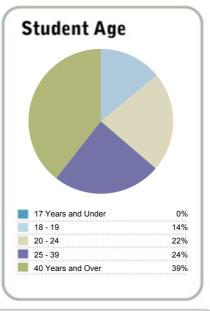
25

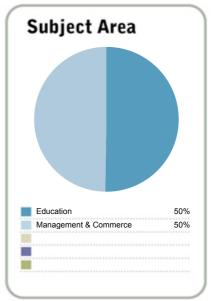
Further information about student characteristics may be available on the organisation's website.

* Number of equivalent full time students











Contacts

Street Te Aro **WELLINGTON 6011** New Zealand 04 384 1069

www.pti.co.nz/

Disclaimer: The results in this report are generated from data submitted by Tertiary Education Organisations. While efforts have been made to verify the information, the Tertiary Education Commission does not attest to the accuracy or completeness of the results.

Report Name: Pacific Training Institute

Date Effective: 1 September, 2010 Report Version: 3 Date/Time Created: 03/09/2010 - 16:34



Pacific Training Institute

Organisation Type: Private Training Establishment Year: 2009



This measure shows the proportion of courses in a given year that are successfully completed.



Completion of Qualifications

This measure shows the proportion of students in a given year who complete a qualification.



Student Progression to Higher Level Study

This measure shows the proportion of students in a given year who progress to study at a higher level after completing a qualification at levels 1 - 4.



Retained in Study

This measure shows the proportion of students in a given year that complete a qualification or re-enrol at the same tertiary education organisation in the following year

Median: 74% Median: 71% Median: 71% Median: 20% 1 EDENZ Colleges Ltd 100% 1 Action Adventure 100% 1 Pacific Training Institute 100% 1 Manaakitanga Aotearoa Charitable Trust 100% 1 Agribusiness Training Limited 100% 1 Peter Minturn Goldsmith School Limited 100% 1 RuralTec Ltd 100% 1 South Pacific Bible College 199% 1 Air New Zealand Ltd (People Devt & Trng) 100% 3 AMES Training & Resource Centre Limited 85% 1 Taranaki Educare Training Trust 1000 Amaaakitanga Aotearoa Charitable Trust 100% 1 Manaakitanga Aotearoa Charitable Trust 100% 1 Trust 100% 1 Manaakitanga Aotearoa Charitable Trust 100% 1 Manaakitanga Aotear	llowing year.	
1 Manaakitanga Aotearoa Charitable Trust 100% 1 Agribusiness Training Limited 100% 1 Peter Minturn Goldsmith School Limited 100% 1 RuralTec Ltd 5 South Pacific Bible College 99% 1 Air New Zealand Ltd (People Devt & Trng) 100% 3 AMES Training & Resource Centre Limited 85% 1 Taranaki Educare Training Trust 6 Land Based Training Ltd 98% 1 AMES Training & Resource Centre Limited 100% 4 Manaakitanga Aotearoa Charitable Trust 83% 5 Trade Education 7 Tipu Ora Charitable Trust 98% 1 Ardmore Flying School Ltd 100% 5 Hungry Creek Art And Crafts School 73% 6 The New Zealand Film & Telev	Median:	66%
5 South Pacific Bible College 99% 1 Air New Zealand Ltd (People Devt & Trng) 100% 3 AMES Training & Resource Centre Limited 85% 1 Taranaki Educare Training True Land Based Training Ltd 98% 1 AMES Training & Resource Centre Limited 100% 4 Manaakitanga Aotearoa Charitable Trust 83% 5 Trade Education Tipu Ora Charitable Trust 98% 1 Ardmore Flying School Ltd 100% 5 Hungry Creek Art And Crafts School 73% 6 The New Zealand Film & Telev	able Trust	100%
6 Land Based Training Ltd 98% 1 AMES Training & Resource Centre Limited 100% 4 Manaakitanga Aotearoa Charitable Trust 83% 5 Trade Education 7 Tipu Ora Charitable Trust 98% 1 Ardmore Flying School Ltd 100% 5 Hungry Creek Art And Crafts School 73% 6 The New Zealand Film & Telev		100%
7 Tipu Ora Charitable Trust 98% 1 Ardmore Flying School Ltd 100% 5 Hungry Creek Art And Crafts School 73% 6 The New Zealand Film & Telev	st	100%
, , , , , , , , , , , , , , , , , , , ,		97%
8 College of Law New Zealand Limited 98% 1 Carey Baptist College 100% 6 Natcoll Design Technology 71% 7 Elliott Hairdressing Training Co	rision School	96%
	entre	96%
9 Eastwest College of Intercultural Studie 97% 1 EDENZ Colleges Ltd 100% 7 Whitecliffe College of Arts and Design 69% 8 Peter Minturn Goldsmith Scho	ol Limited	95%
Peter Minturn Goldsmith School Limited 97% 1 Horowhenua Learning Centre 100% 8 Hair to Train 67% 9 Air New Zealand Ltd (People III)	evt & Trng)	94%
11 New Zealand College of Chiropractic 97% 1 Land Based Training Ltd 100% 8 Palmerston North School of Design 67% 10 EDENZ Colleges Ltd		94%
12 NZ Training Centre 97% 1 Mahurangi Technical Institute 100% 10 Alphacrucis Limited 66% 11 Faith Bible College		93%
13 NZ School of Outdoor Studies Limited 96% 1 NZ College of Early Childhood Education 100% 11 New Zealand Tertiary College 65% 12 Excel Ministries Schl of Perform	ming Arts	92%
14 The New Zealand Film & Television School 95% 1 NZ School of Acupuncture & TCM 100% 12 Learning Post Limited 62% 13 South Pacific Bible College		92%
15 Occupational Safety Management (NZ) Ltd 95% 1 Pacific Intl Hotel Mgmt School 100% 13 Martin-Hautus Pacific Peoples Inst 60% 14 The New Zealand School of R	adio	91%
16 South Seas Film and Television School 94% 1 South Pacific Bible College 100% 14 Taranaki Educare Training Trust 57% 15 South Seas Film and Television	n School	91%
17 Rangi Ruru Early Childhood College 93% 1 Taranaki Educare Training Trust 100% 15 Te Wananga Takiura 56% 16 Wellington School of Beauty 2	005 Ltd	90%
18 Blueprint Centre For Learning 93% 1 The Learning Connexion Ltd 100% 16 International Travel College of NZ 53% 17 New Zealand College of Chiro	oractic	90%
19 Air New Zealand Ltd (People Devt & Trng) 92% 1 Trade Education 100% 17 Sir George Seymour College 50% 18 Computer Power Institute		89%
20 Mr Barber Ltd 92% 1 Trinity Methodist Theological College 100% 18 AIS St Helens 50% 19 Te Kura Motuhake O Te Ataar	angi	88%
21 NZ Inst of Electrolysis & Beauty Therapy 92% 1 Whitecliffe College of Arts and Design 100% 18 Laidlaw College 50% 20 Sir Edmund Hillary Outdoor Po	rsuits	88%
22 ACTS Auckland City Training School 92% 21 AIS St Helens 99% 18 Te Kura Motuhake O Te Ataarangi 50% 21 Blueprint Centre For Learning		87%
23 Good Shepherd College - Te Hepara Pai 92% 22 Pathways College of Bible & Mission 99% 21 Fairview Educational Services Limited 47% 22 College of Law New Zealand L	imited	87%

How to read the graphs: 00% 00 Lorem ipsum Organisation Percentage

Disclaimer: The results in this report are generated from data submitted by Tertiary Education Organisations. While efforts have been made to verify the information, the Tertiary Education Commission does not attest to the accuracy or completeness of the results

Report Name: Pacific Training Institute

Date Effective: 1 September, 2010 Report Version: 3 Page Title: Comparative Educational Performance



Pacific Training Institute

Organisation Type: Private Training Establishment Year: 2009



This measure shows the proportion of courses in a given year that are successfully completed.



Completion of

This measure shows the proportion of students in a given year who complete a qualification.



98% 98% 98% 96% 95%

94% 94% 93% 93% 93% 93% 92% 92% 92% 91% 91% 90% 89%

Student Progression to Higher Level Study

This measure shows the proportion of students in a given year who progress to study at a higher level after completing a qualification at levels 1 - 4.



This measure shows the proportion of students in a given year that complete a qualification or re-enrol at the same tertiary education organisation in the following year.

		Median:	74%			Median:
24	New Zealand College of Chinese Medicine		91%	23	Manaakitanga Aotearoa Charitable Trust	
25	Pacific Intl Hotel Mgmt School		91%	24	Mr Barber Ltd	
26	New Zealand Institute of Education 2007		91%	25	The New Zealand Film & Television School	
27	Te Ata Hou Trust		90%	26	NZ Inst of Electrolysis & Beauty Therapy	
28	Kyrewood Equestrian Centre		90%	27	RuralTec Ltd	
29	Sir Edmund Hillary Outdoor Pursuits		90%	28	Nelson Technical Institute Ltd	
30	Carey Baptist College		90%	29	New Zealand School of Education Limited	
31	Advance Training Centres Limited		90%	30	Design and Arts College of New Zealand	
32	Travel Careers and Training Limited		89%	31	Corporate Academy Group	
33	Alpha Training and Development Centre		89%	32	Blueprint Centre For Learning	
34	Mahurangi Technical Institute		89%	33	Lifeway College	
35	Airways Training Centre		88%	34	Kyrewood Equestrian Centre	
36	ACE Training Limited		88%	35	Eastwest College of Intercultural Studie	
37	Ellipse Institute		88%	36	ACTS Auckland City Training School	
38	WellCare Education Ltd		88%	37	New Zealand Radio Training School	
39	The New Zealand School of Radio		88%	38	Phlair International College	
40	New Zealand Tertiary College		87%	39	South Seas Film and Television School	
41	Design and Arts College of New Zealand		87%	40	International Pacific College	
42	Sir George Seymour College		87%	41	WellCare Education Ltd	
43	Whitecliffe College of Arts and Design		86%	42	Faith Bible College	
44	National School of Aesthetics		86%	43	Elliott Hairdressing Training Centre	

	Wicdian	2070
22	Design and Arts College of New Zealand	44%
24	ATC New Zealand	42%
25	Rapu Ki Rua Institute	42%
26	Academy of Diving Trust	42%
27	Ministry Training College of NZ	41%
28	BEST Pacific Institute of Education	40%
29	Mara Marketing Ltd	40%
30	New Zealand Welding School	39%
31	Servilles Academy of Hairdressing	39%
32	NZ Institute of Sport	38%
33	Agriculture New Zealand	38%
34	Cut Above Academy	36%
35	Turanga Ararau	34%
36	New Zealand Management Academies Ltd	34%
37	Workforce Development Limited	34%
38	Advance Training Centres Limited	33%
38	Education & Training Consultants	33%
38	The Professional Bar & Restaurant School	33%
42	Academy New Zealand - Group	33%
43	Waikato School of Hairdressing Limited	32%
44	Training For You Ltd	31%

	0 0,		
		Median:	66%
23	Pacific Intl Hotel Mgmt School		86%
25	Sir George Seymour College		86%
26	Corporate Academy Group		86%
27	The Hairdressing College		85%
28	AMES Training & Resource Centre Limited		85%
29	Samala Robinson Academy		85%
30	Wellington Nannies College Limited		85%
31	New Zealand College of Chinese Medicine		85%
32	Rangi Ruru Early Childhood College		85%
33	Natcoll Design Technology		84%
34	Travel Careers and Training Limited		84%
35	New Zealand Tertiary College		84%
36	Ardmore Flying School Ltd		84%
36	New Zealand Skydiving School Ltd		84%
38	NZ School of Acupuncture & TCM		84%
39	International Pacific College		83%
39	NZ Training Centre		83%
41	Media Design School Limited		83%
42	CPS Training		83%
43	Horowhenua Learning Centre		82%
44	Kyrewood Equestrian Centre		82%

How to read the graphs: 00% 00 Lorem ipsum Organisation Percentage

Disclaimer: The results in this report are generated from data submitted by Tertiary Education Organisations. While efforts have been made to verify the information, the Tertiary Education Commission does not attest to the accuracy or completeness of the results

Report Name: Pacific Training Institute

Date Effective: 1 September, 2010 Report Version: 3 Page Title: Comparative Educational Performance



Pacific Training Institute

Organisation Type: Private Training Establishment Year: 2009



This measure shows the proportion of courses in a given year that are successfully completed.



Completion of **Q**ualifications

This measure shows the proportion of students in a given year who complete a qualification.



Student Progression to Higher Level Study

This measure shows the proportion of students in a given year who progress to study at a higher level after completing a qualification at levels 1 - 4.



Students **Retained in Study**

This measure shows the proportion of students in a given year that complete a qualification or re-enrol at the same tertiary education organisation in the following year.

		Median:	74%			Median:	71%
45	Whitireia Performing Arts Company		86%	44	International College of Camille		89%
46	New Zealand Radio Training School		86%	45	Peter Minturn Goldsmith School Limited		88%
47	Porse ECE Training (NZ) Ltd		86%	45	The New Zealand School of Radio		88%
48	Solomon Group		86%	47	New Zealand Career College Limited		87%
49	Excel Ministries Schl of Performing Arts		86%	48	The Hairdressing College		87%
50	North Shore International Academy		85%	49	College of Law New Zealand Limited		86%
51	Queenstown Resort College		85%	50	National School of Aesthetics		86%
52	Bethlehem Tertiary Institute		85%	51	Waikato Centre for Herbal Medicine Ltd		86%
53	NZ School of Acupuncture & TCM		85%	52	Solomon Group		86%
54	South Pacific College of Natural Therapy		85%	53	Community Colleges New Zealand Ltd		85%
55	Wellington Nannies College Limited		84%	54	ACE Training Limited		85%
56	New Zealand Institute of Fashion Tech		84%	55	Ashton Warner Nanny Academy		84%
57	Faith Bible College		83%	56	Te Ata Hou Trust		83%
58	Pathways College of Bible & Mission		83%	57	Airways Training Centre		83%
59	Taranaki Educare Training Trust		83%	58	Tectra Limited		83%
60	Phlair International College		82%	59	Porse ECE Training (NZ) Ltd		83%
61	Ashton Warner Nanny Academy		82%	60	Rangi Ruru Early Childhood College		83%
62	Te Wananga Takiura		82%	61	Media Design School Limited		82%
63	Academy New Zealand - Group		82%	62	Wellington Nannies College Limited		82%
64	Aperfield Montessori Trust		82%	63	Academy New Zealand - Group		82%
65	Canterbury College of Natural Medicine		82%	64	Alpha Training and Development Centre		82%

45	ACTS Auckland City Training School	31%
46	New Zealand Institute of Fashion Tech	31%
47	Going Places	31%
48	Winters the School of Hairdressing	30%
49	Advanced Training Academy Limited	29%
50	Practical Education Institute Ltd	29%
51	Anamata	29%
52	Action Adventure	28%
53	Phlair International College	28%
55	Quality Education	28%
56	Excel Ministries Schl of Performing Arts	27%
57	Corporate Academy Group	27%
58	Agribusiness Training Limited	26%
59	Waikato Institute of Education	26%
60	EOS Computer Training Limited	26%
61	Directions Appearance Technology Trng	25%
61	IT Training Limited	25%
61	Metro Training Services Limited	25%
61	The New Zealand School of Radio	25%
65	Naturopathic College of N Z Ltd	25%
65	Polyethnic Institute of Studies	25%

		Median:	66%
44	Land Based Training Ltd		82%
44	NZ Inst of Electrolysis & Beauty Therapy		82%
47	Whitecliffe College of Arts and Design		82%
48	Queenstown Resort College		82%
49	Advanced Training Academy Limited		81%
50	Eastwest College of Intercultural Studie		81%
51	The Nanny Centre New Zealand Limited		81%
52	Academy New Zealand - Group		80%
53	ACE Training Limited		80%
54	Design and Arts College of New Zealand		80%
55	Lotus Holistic Centre		80%
56	New Zealand Radio Training School		79%
57	Ministry Training College of NZ		78%
58	National School of Aesthetics		78%
59	New Zealand School of Education Limited		78%
60	Phlair International College		78%
61	Ashton Warner Nanny Academy		78%
62	Agriculture New Zealand		78%
63	Tipu Ora Charitable Trust		77%
64	Gestalt Institute of NZ		76%
65	Hungry Creek Art And Crafts School		75%

How to read the graphs:					
00	Lorem ipsum	00%			
	Organisation	Percentage			

Disclaimer: The results in this report are generated from data submitted by Tertiary Education Organisations. While efforts have been made to verify the information, the Tertiary Education Commission does not attest to the accuracy or completeness of the results

Report Name: Pacific Training Institute

Date Effective: 1 September, 2010 Report Version: 3 Page Title: Comparative Educational Performance Date/Time Created: 03/09/2010 - 16:45



Pacific Training Institute

Organisation Type: Private Training Establishment Year: 2009



This measure shows the proportion of courses in a given year that are successfully completed.



Completion of **Qualifications**

This measure shows the proportion of students in a given year who complete a qualification.



Student Progression to Higher Level Study

This measure shows the proportion of students in a given year who progress to study at a higher level after completing a qualification at levels 1 - 4.



Students Retained in Study

This measure shows the proportion of students in a given year that complete a qualification or re-enrol at the same tertiary education organisation in the following year.

		Median:	74%
66	Ardmore Flying School Ltd		82%
67	Techtorium NZ Institute of Info Tech		81%
68	Samala Robinson Academy		81%
69	Horowhenua Learning Centre		81%
70	Taruna College		81%
71	Media Design School Limited		81%
72	Wellpark College of Natural Therapies		80%
73	Corporate Academy Group		80%
74	Tectra Limited		80%
75	Pacific Training Institute		80%
76	AMES Training & Resource Centre Limited		80%
77	Agriculture New Zealand		79%
78	DAS Training Solutions Limited		79%
79	Lotus Holistic Centre		79%
80	AIS St Helens		79%
81	Hungry Creek Art And Crafts School		79%
82	Freelance Animation School Limited		79%
83	Laidlaw College		79%
84	Sues Unlimited		78%
85	New Zealand School of Education Limited		78%
86	Academy of Diving Trust		78%

		Median:	71%
65	Sir George Seymour College		82%
66	Rapu Ki Rua Institute		81%
67	Samala Robinson Academy		81%
68	Excel Ministries Schl of Performing Arts		80%
69	Netcor Campus (NZ Education & Tourism)		80%
70	Eastbay Rural Ed Activities Prog (REAP)		80%
71	Advance Training Centres Limited		80%
72	The New Zealand College of Massage		80%
73	Hungry Creek Art And Crafts School		80%
74	Ministry Training College of NZ		80%
75	The College of Future Learning NZ		79%
76	Taruna College		79%
77	Training For You Ltd		78%
78	New Zealand Tertiary College		78%
79	Computer Power Institute		78%
80	Natcoll Design Technology		77%
81	New Zealand Institute of Fashion Tech		77%
82	Travel Careers and Training Limited		77%
83	New Zealand Institute of Education 2007		76%
84	Hair to Train		76%
85	Agriculture New Zealand		76%

		wedian.	20%
67	Tectra Limited		24%
68	Quantum Learning NZ Ltd		23%
69	Aronui Technical Training Centre		22%
70	Northern Business College (Head Office)		22%
71	Raffles College of Design and Commerce		21%
72	The Hairdressing College		21%
73	Sir Edmund Hillary Outdoor Pursuits		21%
74	National College of Security Personnel		20%
74	Solomon Group		20%
74	The Hairdressing Academy Ltd		20%
78	Avonmore Tertiary Academy		19%
79	The Nanny Centre New Zealand Limited		19%
80	Electec National College of Technology		18%
80	Te Ata Hou Trust		18%
82	EDENZ Colleges Ltd		17%
83	Ashton Warner Nanny Academy		17%
83	Eastbay Rural Ed Activities Prog (REAP)		17%
85	RuralTec Ltd		16%
86	Mahurangi Technical Institute		16%
87	Stotts Cengage Education		16%
88	DAS Training Solutions Limited		16%

	• • • • • • • • • • • • • • • • • • • •		
		Median:	66%
66	South Pacific College of Natural Therapy		75%
67	Alpha Training and Development Centre		75%
68	Porse ECE Training (NZ) Ltd		75%
69	Mr Barber Ltd		75%
70	WellCare Education Ltd		74%
71	NZ School of Food & Wine		74%
72	Canterbury College of Natural Medicine		74%
73	BEST Pacific Institute of Education		73%
74	Academy of Diving Trust		73%
75	NZ Graduate School of Education		72%
76	AIS St Helens		72%
77	Lifeway College		72%
78	Wellpark College of Natural Therapies		72%
79	Netcor Campus (NZ Education & Tourism)		72%
80	Headquarters Hairdressing Academy		71%
81	Vineyard College		71%
82	Northern Business College (Head Office)		71%
83	Mahurangi Technical Institute		71%
84	Carey Baptist College		71%
85	Turanga Ararau		70%
86	NZ College of Early Childhood Education		70%

How to read the graphs:

00 Lorem ipsum 00%

Organisation Percentage

Disclaimer: The results in this report are generated from data submitted by Tertiary Education Organisations. While efforts have been made to verify the information, the Tertiary Education Commission does not attest to the accuracy or completeness of the results

Report Name: Pacific Training Institute

Report Version: 3 Page Title: Comparative Educational Performance Date/Time Created: 03/09/2010 - 16:45

Date Effective: 1 September, 2010



Pacific Training Institute

Organisation Type: Private Training Establishment Year: 2009



This measure shows the proportion of courses in a given year that are successfully completed.



Completion of

This measure shows the proportion of students in a given year who complete a qualification.



Student Progression to Higher Level Study

This measure shows the proportion of students in a given year who progress to study at a higher level after completing a qualification at levels 1 - 4.



education organisation in the following year.

This measure shows the proportion of students in a given year that complete a qualification or re-enrol at the same tertiary

,,,,,					
		Median:	74%		
87	Anamata		78%		
88	Ministry Training College of NZ		78%		
89	Rapu Ki Rua Institute		77%		
90	Hair to Train		77%		
91	Lifeway College		77%		
92	Premier Hairdressing College		77%		
93	RuralTec Ltd		77%		
94	NZ College of Early Childhood Education		77%		
95	Martin-Hautus Pacific Peoples Inst		76%		
96	Natcoll Design Technology		76%		
97	Electec National College of Technology		76%		
98	MSL Training Limited		76%		
99	ATC New Zealand		75%		
100	Community Colleges New Zealand Ltd		75%		
101	Aronui Technical Training Centre		74%		
102	Agribusiness Training Limited		74%		
103	Alphacrucis Limited		74%		
104	NZ Institute of Sport		74%		
105	The Learning Connexion Ltd		74%		

)			Median:	71%	
,	86	The Nanny Centre New Zealand Limited		75%	
,	87	NZ School of Outdoor Studies Limited		75%	
,	88	New Zealand Management Academies Ltd		75%	
,	89	DAS Training Solutions Limited		75%	
,	90	Aromaflex International Aromatherapy Sch		74%	
,	91	New Zealand College of Chinese Medicine		74%	
,	92	South Pacific College of Natural Therapy		74%	
,	93	Premier Hairdressing College		73%	
,	94	Vineyard College		73%	
,	95	Turanga Ararau		73%	
,	96	Auckland Hotel & Chefs Training School		72%	
,	97	Aronui Technical Training Centre		72%	
,	98	Aperfield Montessori Trust		72%	
,	99	MSL Training Limited		71%	
,	100	Electec National College of Technology		71%	
,	101	Academy of Diving Trust		71%	
,	102	Headquarters Hairdressing Academy		70%	
,	103	NZ Graduate School of Education		70%	
,	104	NZ School of Food & Wine		70%	
,	105	Sues Unlimited		70%	

106 International Travel College of NZ

	Median	n: 20%
89	Vineyard College	16%
90	Adventure Education Limited	15%
91	Aromaflex International Aromatherapy Sch	14%
91	Crown Institute of Studies	14%
91	Institute of Applied Learning Limited	14%
94	The New Zealand College of Massage	14%
95	Occupational Safety Management (NZ) Ltd	14%
96	Horowhenua Learning Centre	14%
97	Headquarters Hairdressing Academy	13%
97	NZ School of Food & Wine	13%
99	Tipu Ora Charitable Trust	13%
100	Lifeway College	13%
100	Te Roopu a Iwi o Te Arawa	13%
102	MSL Training Limited	12%
103	Waikato Institute for Leisure & Sport	12%
104	New Zealand Institute of Education 2007	12%
105	Netcor Campus (NZ Education & Tourism)	11%
106	Auckland Hotel & Chefs Training School	11%
106	Wellington Nannies College Limited	11%
108	Ag Challenge Ltd	11%
109	Samala Robinson Academy	11%

	Media	an:	66%
87	Aronui Technical Training Centre		70%
88	Te Wananga Takiura		70%
89	Rapu Ki Rua Institute		70%
90	New Zealand Institute of Fashion Tech		69%
91	Taruna College		69%
92	Northland Hairdressing Training School		68%
93	The New Zealand College of Massage		67%
94	Bethlehem Tertiary Institute		67%
95	Hair to Train		67%
96	G and H Training Limited		67%
97	Freelance Animation School Limited		67%
98	Cut Above Academy		67%
98	Solomon Group		67%
100	NZ School of Outdoor Studies Limited		66%
101	New Zealand Institute of Education 2007		66%
102	Electec National College of Technology		66%
103	International Travel College of NZ		66%
104	New Zealand Career College Limited		65%
105	Fairview Educational Services Limited		65%
106	Laidlaw College		65%
107	ATC New Zealand		65%

	How to read the grap	ohs:
00	Lorem ipsum	00%
	Organisation	Percentage

Disclaimer: The results in this report are generated from data submitted by Tertiary Education Organisations. While efforts have been made to verify the information, the Tertiary Education Commission does not attest to the accuracy or completeness of the results

Report Name: Pacific Training Institute

106 Raffles College of Design and Commerce 107 Palmerston North School of Design

Report Version: 3 Page Title: Comparative Educational Performance Date/Time Created: 03/09/2010 - 16:45

Date Effective: 1 September, 2010



Pacific Training Institute

Organisation Type: Private Training Establishment Year: 2009



This measure shows the proportion of courses in a given year that are successfully completed.



Completion of

This measure shows the proportion of students in a given year who complete a qualification.



Student Progression to Higher Level Study

This measure shows the proportion of students in a given year who progress to study at a higher level after completing a qualification at levels 1 - 4.



This measure shows the proportion of students in a given year that complete a qualification or re-enrol at the same tertiary education organisation in the following year.

		Median:	74%
108	The Nanny Centre New Zealand Limited		73%
109	Waikato Centre for Herbal Medicine Ltd		73%
110	Vineyard College		73%
111	Headquarters Hairdressing Academy		73%
112	Eastbay Rural Ed Activities Prog (REAP)		73%
113	Elite International		73%
114	NZ Graduate School of Education		72%
115	International Pacific College		72%
116	Auckland Hotel & Chefs Training School		72%
117	Turanga Ararau		72%
118	Education & Training Consultants		72%
119	Target Education		72%
120	Ag Challenge Ltd		72%
121	New Zealand Management Academies Ltd		72%
122	International College of Camille		71%
123	Wellington Catholic Education Centre		71%
124	Te Wananga Whare Tapere O Takitimu		71%
125	SAE Institute		71%
126	New Zealand Career College Limited		71%
127	IT Training Limited		71%
128	New Zealand Career College (2010) Ltd		71%

		ı	Median:	71%
	107	IT Training Limited		69%
	108	NZ Institute of Sport		69%
	109	Lotus Holistic Centre		68%
	110	Queenstown Resort College		68%
	112	Cut Above Academy		67%
	113	Techtorium NZ Institute of Info Tech		67%
	114	Elite International		67%
	115	BEST Pacific Institute of Education		67%
	116	Northland Hairdressing Training School		67%
	116	Te Kura Motuhake O Te Ataarangi		67%
	118	Te Wananga Whare Tapere O Takitimu		67%
	119	Maata Waka Enterprises		66%
	120	New Zealand Welding School		66%
	121	Quantum Learning NZ Ltd		66%
	122	Alphacrucis Limited		65%
	123	Servilles Academy of Hairdressing		64%
	124	Adventure Education Limited		63%
•	125	Anamata		63%
	126	Pacific Training Institute		62%
	127	SAE Institute		62%

128 Canterbury College of Natural Medicine

•		IVIC	Jiaii.	20 /0
Ď	110	Air New Zealand Ltd (People Devt & Trng)		10%
Ď	111	Elliott Hairdressing Training Centre		10%
Ď	112	Wellington School of Beauty 2005 Ltd		10%
Ď	113	Porse ECE Training (NZ) Ltd		10%
Ď	114	ILP Education & Training Ltd		10%
Ď	115	Computer Power Institute		9%
Ď	116	New Zealand Radio Training School		9%
Ď	117	Travel Careers and Training Limited		8%
Ď	118	North Shore International Academy		8%
Ď	119	Mr Barber Ltd		8%
Ď	120	Ruben Blades Hairdressing Academy		7%
Ď	121	G and H Training Limited		7%
Ď	122	Taruna College		7%
Ď	123	Ellipse Institute		7%
Ď	124	WellCare Education Ltd		6%
Ď	125	Northland Hairdressing Training School		6%
Ď	126	Premier Hairdressing College		6%
Ď	127	Chubb New Zealand Limited		5%
, D	128	Framework Solutions Ltd		5%
Ď	129	New Zealand College of Chinese Medicine		5%
Ď	130	Community Colleges New Zealand Ltd		4%

	Medi	ian:	66%
108	Workforce Development Limited		65%
110	Alphacrucis Limited		64%
111	Auckland Hotel & Chefs Training School		64%
112	Te Ata Hou Trust		64%
113	Eastbay Rural Ed Activities Prog (REAP)		63%
114	North Shore International Academy		63%
115	International College of Camille		63%
116	NZ Institute of Sport		62%
117	DAS Training Solutions Limited		62%
118	ACTS Auckland City Training School		62%
119	Servilles Academy of Hairdressing		62%
120	Maata Waka Enterprises		62%
121	Avonmore Tertiary Academy		61%
122	New Zealand Management Academies Ltd		61%
123	SAE Institute		61%
124	Martin-Hautus Pacific Peoples Inst		61%
125	Education & Training Consultants		60%
126	Waikato Centre for Herbal Medicine Ltd		60%
127	Premier Hairdressing College		60%
128	Ellipse Institute		60%
129	Elite International		60%

How to read the graphs: 00% 00 Lorem ipsum Organisation Percentage

Disclaimer: The results in this report are generated from data submitted by Tertiary Education Organisations. While efforts have been made to verify the information, the Tertiary Education Commission does not attest to the accuracy or completeness of the results

Report Name: Pacific Training Institute

Date Effective: 1 September, 2010 Report Version: 3 Page Title: Comparative Educational Performance



Pacific Training Institute

Organisation Type: Private Training Establishment Year: 2009



This measure shows the proportion of courses in a given year that are successfully completed.



Completion of

This measure shows the proportion of students in a given year who complete a qualification.



Student Progression to Higher Level Study

This measure shows the proportion of students in a given year who progress to study at a higher level after completing a qualification at levels 1 - 4.



This measure shows the proportion of students in a given year that complete a qualification or re-enrol at the same tertiary education organisation in the following year.

		Median:	74%			Median:	71%
129	Cut Above Academy		71%	129	Polyethnic Institute of Studies		61%
130	Tumahaurangi Trust		71%	130	G and H Training Limited		61%
131	G and H Training Limited		70%	131	National College of Security Personnel		61%
132	CPS Training		70%	132	Laidlaw College		61%
133	Northland Hairdressing Training School		69%	133	CPS Training		60%
134	Ecumenical Board of Theological Studies		69%	133	Palmerston North School of Design		60%
135	The College of Future Learning NZ		69%	135	Quality Education		59%
136	Netcor Campus (NZ Education & Tourism)		69%	136	North Shore International Academy		59%
137	National College of Security Personnel		68%	137	Avonmore Tertiary Academy		59%
138	Fairview Educational Services Limited		68%	138	Fairview Educational Services Limited		58%
139	School of Business Limited		68%	139	Going Places		58%
140	NZ School of Food & Wine		68%	140	AMS Group Training		58%
141	Quantum Learning NZ Ltd		68%	141	Bethlehem Tertiary Institute		57%
142	Maata Waka Enterprises		67%	142	ATC New Zealand		56%
143	International College of Auckland		67%	143	Waikato Institute of Education		55%
144	Trade Education		67%	144	EOS Computer Training Limited		55%
146	Te Kura Motuhake O Te Ataarangi		67%	145	Ag Challenge Ltd		55%
147	The Professional Bar & Restaurant School		66%	146	Waikato School of Hairdressing Limited		55%
148	Waikato Institute for Leisure & Sport		66%	147	Raffles College of Design and Commerce		54%
149	New Zealand Welding School		66%	148	Freelance Animation School Limited		52%
150	Workforce Development Limited		66%	149	Waikato Institute for Leisure & Sport		51%

	Median	20%
131	Elite International	4%
132	AMS Group Training	3%
133	Alpha Training and Development Centre	0%
133	Blueprint Centre For Learning	0%
133	International College of Auckland	0%
133	International College of Camille	0%
133	Kyrewood Equestrian Centre	0%
133	Land Based Training Ltd	0%
133	National School of Aesthetics	0%
133	Nelson Technical Institute Ltd	0%
133	NZ Inst of Electrolysis & Beauty Therapy	0%
133	NZ School of Acupuncture & TCM	0%
133	NZ School of Outdoor Studies Limited	0%
133	Plant and Food Research	0%
133	School of Business Limited	0%
133	Success Maker Education Centre	0%
133	The College of Future Learning NZ	0%
133	The NZ School of Travel & Tourism	0%
133	Trade Education	0%
133	Tumahaurangi Trust	0%

	Med	ian:	66%
130	Airways Training Centre		59%
131	Nelson Technical Institute Ltd		59%
132	Tectra Limited		59%
133	Te Whare Wananga O Te Pihopatanga		59%
134	IT Training Limited		58%
135	Waikato Institute of Education		57%
136	Training For You Ltd		57%
137	Waikato Institute for Leisure & Sport		57%
138	Waikato School of Hairdressing Limited		57%
139	Sues Unlimited		57%
140	Anamata		56%
141	Good Shepherd College - Te Hepara Pai		56%
142	New Zealand Welding School		56%
143	Bay of Plenty College of Homeopathy		55%
144	Community Colleges New Zealand Ltd		55%
145	AMS Group Training		55%
146	Pacific Training Institute		55%
147	National College of Security Personnel		53%
148	Agribusiness Training Limited		52%
149	Metro Training Services Limited		52%
150	Te Wananga Whare Tanere O Takitimu		51%

How to read the graphs: 00% 00 Lorem ipsum Organisation Percentage

Disclaimer: The results in this report are generated from data submitted by Tertiary Education Organisations. While efforts have been made to verify the information, the Tertiary Education Commission does not attest to the accuracy or completeness of the results

Report Name: Pacific Training Institute

Date Effective: 1 September, 2010 Report Version: 3 Page Title: Comparative Educational Performance



Pacific Training Institute

Organisation Type: Private Training Establishment Year: 2009



This measure shows the proportion of courses in a given year that are successfully completed.



Completion of **Qualifications**

This measure shows the proportion of students in a given year who complete a qualification.



Student Progression to Higher Level Study

This measure shows the proportion of students in a given year who progress to study at a higher level after completing a qualification at levels 1 - 4.



Students Retained in Study

This measure shows the proportion of students in a given year that complete a qualification or re-enrol at the same tertiary education organisation in the following year.

151 Servilles Academy of Hairdressing 65% Workforce Development Limited 51% Nelson Technical Institute Ltd 64% New Zealand Skydiving School Ltd 50% The Hairdressing College 64% Wellington Catholic Education Centre 50% 64% Patrick's Hairdressing Training School 50% 154 Going Places 155 Adventure Education Limited 64% Martin-Hautus Pacific Peoples Inst 49% **EOS Computer Training Limited** 64% Ruben Blades Hairdressing Academy 48% 157 Waikato Institute of Education 64% Gestalt Institute of NZ 46% New Zealand Skydiving School Ltd 63% Advanced Training Academy Limited 46% 159 Success Maker Education Centre 63% Royal Business College 45% Quality Education 63% Te Roopu a lwi o Te Arawa 45% Patrick's Hairdressing Training School 62% School of Business Limited 45% 161 44% Training For You Ltd 62% Metro Training Services Limited Waikato School of Hairdressing Limited 62% Good Shepherd College - Te Hepara Pai 43% The NZ School of Travel & Tourism 62% Chubb New Zealand Limited 42% 165 Avonmore Tertiary Academy 62% The Hairdressing Academy Ltd 42% BEST Pacific Institute of Education 62% Wellpark College of Natural Therapies 40% 167 AMS Group Training 62% Winters the School of Hairdressing 40% Success Maker Education Centre 168 Action Adventure 60% 39% International Travel College of NZ 60% Te Wananga Takiura 39% 170 Auckland College of Classical Homeopathy 60% The Professional Bar & Restaurant School 39% 59% 171 Aromaflex International Aromatherapy Sch NZ Training Centre 38%

Median: 20%

edu	cation organisation in the following year.		
		Median:	669
151	Palmerston North School of Design		50%
152	The Learning Connexion Ltd		50%
153	Polyethnic Institute of Studies		48%
154	Action Adventure		48%
155	Advance Training Centres Limited		46%
156	Crown Institute of Studies		46%
157	Royal Business College		44%
157	Te Roopu a lwi o Te Arawa		44%
159	Raffles College of Design and Commerce		44%
160	Chubb New Zealand Limited		43%
161	Going Places		43%
162	Aperfield Montessori Trust		43%
162	The Hairdressing Academy Ltd		43%
164	Ag Challenge Ltd		43%
165	Mara Marketing Ltd		43%
166	Techtorium NZ Institute of Info Tech		42%
167	Tumahaurangi Trust		42%
168	Quality Education		41%
169	MSL Training Limited		41%
170	Quantum Learning NZ Ltd		40%
171	Adventure Education Limited		40%

Date Effective: 1 September, 2010

How to read the graphs:

00 Lorem ipsum 00%

Organisation Percentage

Disclaimer: The results in this report are generated from data submitted by Tertiary Education Organisations. While efforts have been made to verify the information, the Tertiary Education Commission does not attest to the accuracy or completeness of the results.

Report Name: Pacific Training Institute

Report Version: 3 Page Title: Comparative Educational Performance Date/Time Created: 03/09/2010 - 16:45



Pacific Training Institute

Organisation Type: Private Training Establishment Year: 2009



This measure shows the proportion of courses in a given year that are successfully completed.



Completion of **Qualifications**

This measure shows the proportion of students in a given year who complete a qualification.



Student Progression to Higher Level Study

This measure shows the proportion of students in a given year who progress to study at a higher level after completing a qualification at levels 1 - 4.



Students Retained in Study

This measure shows the proportion of students in a given year that complete a qualification or re-enrol at the same tertiary education organisation in the following year.

	0,		
		Median:	66%
172	Aromaflex International Aromatherapy Sch		40%
173	Wellington Catholic Education Centre		39%
174	Winters the School of Hairdressing		38%
175	Institute of Applied Learning Limited		36%
176	ILP Education & Training Ltd		35%
177	Ecumenical Board of Theological Studies		35%
179	Naturopathic College of N Z Ltd		33%
180	Ruben Blades Hairdressing Academy		33%
181	The Professional Bar & Restaurant School		33%
182	Pathways College of Bible & Mission		32%
183	EOS Computer Training Limited		31%
184	Patrick's Hairdressing Training School		30%
185	Stotts Cengage Education		29%
186	The College of Future Learning NZ		25%
187	Practical Education Institute Ltd		25%
188	Success Maker Education Centre		23%
189	Framework Solutions Ltd		21%
190	Auckland College of Classical Homeopathy		20%
191	Directions Appearance Technology Trng		20%
192	Target Education		20%
193	Occupational Safety Management (NZ) Ltd		19%

		Median:	74%			Median:	71%
172	Naturopathic College of N Z Ltd		57%	171	Naturopathic College of N Z Ltd		38%
173	Trinity Methodist Theological College		56%	172	Mara Marketing Ltd		37%
174	The New Zealand College of Massage		55%	173	Bay of Plenty College of Homeopathy		37%
175	Ruben Blades Hairdressing Academy		55%	174	Tumahaurangi Trust		35%
176	Polyethnic Institute of Studies		55%	175	Framework Solutions Ltd		35%
177	Bay of Plenty College of Homeopathy		54%	176	Plant and Food Research		33%
178	Elliott Hairdressing Training Centre		54%	177	Stotts Cengage Education		33%
179	Metro Training Services Limited		53%	178	Crown Institute of Studies		32%
180	Computer Power Institute		53%	179	ILP Education & Training Ltd		31%
181	Royal Business College		52%	180	Practical Education Institute Ltd		29%
182	Winters the School of Hairdressing		52%	181	Sir Edmund Hillary Outdoor Pursuits		26%
183	Practical Education Institute Ltd		49%	182	Target Education		25%
184	Gestalt Institute of NZ		49%	183	The NZ School of Travel & Tourism		25%
185	Te Roopu a lwi o Te Arawa		48%	184	New Zealand College of Chiropractic		22%
186	Te Whare Wananga O Te Pihopatanga		48%	185	Ellipse Institute		21%
187	Plant and Food Research		47%	186	Ecumenical Board of Theological Studies		19%
188	The Hairdressing Academy Ltd		47%	187	Institute of Applied Learning Limited		18%
189	Framework Solutions Ltd		43%	188	Learning Post Limited		17%
190	Learning Post Limited		42%	189	Auckland College of Classical Homeopathy		17%
191	ILP Education & Training Ltd		42%	190	Education & Training Consultants		15%
192	Crown Institute of Studies		39%	191	Whitireia Performing Arts Company		14%

How to read the graphs:

00 Lorem ipsum 00%

Organisation Percentage

Disclaimer: The results in this report are generated from data submitted by Tertiary Education Organisations. While efforts have been made to verify the information, the Tertiary Education Commission does not attest to the accuracy or completeness of the results.

Report Name: Pacific Training Institute

Date Effective: 1 September, 2010

Report Version: 3 Page Title: Comparative Educational Performance Date/Time Created: 03/09/2010 - 16:45



Pacific Training Institute

Organisation Type: Private Training Establishment Year: 2009



This measure shows the proportion of courses in a given year that are successfully completed.

		Median:	74%
93	Stotts Cengage Education		33%
94	Chubb New Zealand Limited		33%
95	Institute of Applied Learning Limited		31%
96	Advanced Training Academy Limited		26%
97	Mara Marketing Ltd		21%
99	Directions Appearance Technology Trng		0%



This measure shows the proportion of students in a given year who complete a qualification.

	Median:	71%
192	International College of Auckland	10%
193	Te Whare Wananga O Te Pihopatanga	3%
194	Directions Appearance Technology Trng	0%
194	New Zealand Career College (2010) Ltd	0%
194	Occupational Safety Management (NZ) Ltd	0%
194	Tipu Ora Charitable Trust	0%



This measure shows the proportion of students in a given year who progress to study at a higher level after completing a qualification at levels 1 - 4.



This measure shows the proportion of students in a given year that complete a qualification or re-enrol at the same tertiary education organisation in the following year.

	Median	1:	66%
195	Learning Post Limited		17%
196	The NZ School of Travel & Tourism		17%
197	International College of Auckland		17%
198	Plant and Food Research		13%
199	Beauty Therapy College of New Zealand		0%
199	ITTI Limited		0%
199	New Zealand Career College 2008 Ltd		0%
199	New Zealand Institute of Education		0%
199	NZ College of Early Childhood Education		0%
199	School of Business Limited		0%

How to read the graphs: 00% 00 Lorem ipsum Organisation Percentage

Disclaimer: The results in this report are generated from data submitted by Tertiary Education Organisations. While efforts have been made to verify the information, the Tertiary Education Commission does not attest to the accuracy or completeness of the results

Report Name: Pacific Training Institute Date Effective: 1 September, 2010 Report Version: 3 Date/Time Created: 03/09/2010 - 16:45