# The Performance of Tertiary Education Organisations



## All Private Training Establishments

Year: 2009



\*Information not available at this level

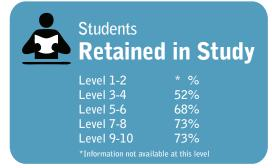
This measure shows the proportion of courses in a given year that are successfully completed.



This measure shows the proportion of students in a given year who complete a qualification.



This measure shows the proportion of students in a given year who progress to study at a higher level after completing a qualification at levels 1-4.



This measure shows the proportion of students in a given year who complete a qualification or re-enrol at the same tertiary education organisation in the following year.

#### **About Private Training Establishments**

The TEC funds 199 individual Private Training Establishments through its Student Achievement Component fund. These organisations range in size from those receiving funding for fewer than 20 to those receiving funding for over 1,500 equivalent full-time student places. The details in this document are only about Student Achievement Component funded provision.

In many cases, Private Training Establishments also receive other TEC or Government funding. This, along with the differences in size means that meaningful comparison between Private Training Establishments can be difficult.

The type of students at a specific Private Training Establishment will influence its performance as well as the quality of the provision. For example, part-time and extra-mural students often have work or family commitments and cannot devote as much time and energy to their studies. They may also have different study goals.

#### Government expectations of Private Training Establishments

The Government expects Private Training Establishments to:

- Enable students to complete high-quality qualifications that lead to employment or higher-level education
- Deliver tailored learning opportunities, such as marae and iwibased provision and Pasifika learning environments
- Provide specialised qualifications and training

#### **Tertiary Education Strategy**

The Tertiary Education Strategy calls for better performance from the tertiary education sector as well as raising achievement for all learners under 25, and for Māori and Pacific learners.

Context	
Number of students in total:	47,715
Number of equivalent full- time student places:	27,878

Student ethnicity*		Level of study	
European	52%	Level 1-2	0%
Māori	26%	Level 3-4	58%
Pacific	17%	Level 5-6	28%
Asian	11%	Level 7-8	11%
Other	4%	Level 9-10	1%

<sup>\*</sup>Total may exceed 100% as some students identify with more than one ethnicity.

Disclaimer: The results in this report are generated from data submitted by Tertiary Education Organisations. While efforts have been made to verify the information, the Tertiary Education Commission does not attest to the accuracy or completeness of the results.

Report Version: 3 Date Effective: 21 August, 2010

# The Performance of Tertiary Education Organisations



## **Polyethnic Institute of Studies**






Information is not available for this level group.	
easure shows the proportion of courses in a given year	



This measure shows the proportion of students in a given year who complete a qualification.



This measure shows the proportion of students in a given year who progress to study at a higher level after completing a qualification at levels 1 - 4.



This measure shows the proportion of students in a given year that complete a qualification or re-enrol at the same tertiary education organisation in the following year.

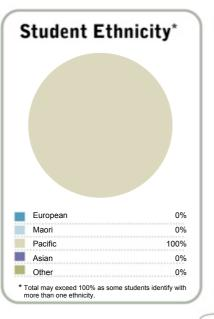
#### Context

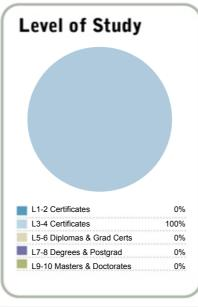
EFTS\*: 79
Students: 177

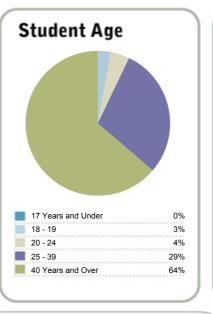
that are successfully completed

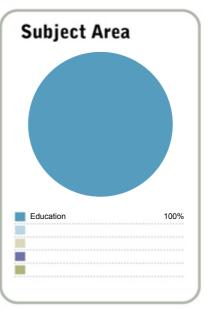
Further information about student characteristics may be available on the organisation's website.

 Number of equivalent full time students.









### PO Box 61167

Contacts

PO Box 61167 Otara Manukau 2159 New Zealand 09 271 6106

A Website is not available for this organisation.

Disclaimer: The results in this report are generated from data submitted by Tertiary Education Organisations. While efforts have been made to verify the information, the Tertiary Education Commission does not attest to the accuracy or completeness of the results.

Report Name: Polyethnic Institute of Studies

Report Version: 3

Date Effective: 1 September, 2010

Page Title: Educational Performance & Contextual Information



## **Polyethnic Institute of Studies**

#### Organisation Type: Private Training Establishment Year: 2009



This measure shows the proportion of courses in a given year that are successfully completed.



#### Completion of Qualifications

This measure shows the proportion of students in a given year who complete a qualification.



## Student Progression to Higher Level Study

This measure shows the proportion of students in a given year who progress to study at a higher level after completing a qualification at levels 1 - 4.



## Retained in Study

This measure shows the proportion of students in a given year that complete a qualification or re-enrol at the same tertiary education organisation in the following year.

	Media	ın: 7	4%		Median	ո։ 71%
1	EDENZ Colleges Ltd	10	0%	1	Action Adventure	100%
1	Manaakitanga Aotearoa Charitable Trust	10	0%	1	Agribusiness Training Limited	100%
5	South Pacific Bible College	9	9%	1	Air New Zealand Ltd (People Devt & Trng)	100%
6	Land Based Training Ltd	98	8%	1	AMES Training & Resource Centre Limited	100%
7	Tipu Ora Charitable Trust	98	8%	1	Ardmore Flying School Ltd	100%
8	College of Law New Zealand Limited	98	8%	1	Carey Baptist College	100%
9	Eastwest College of Intercultural Studie	9	7%	1	EDENZ Colleges Ltd	100%
10	Peter Minturn Goldsmith School Limited	9	7%	1	Horowhenua Learning Centre	100%
11	New Zealand College of Chiropractic	9	7%	1	Land Based Training Ltd	100%
12	NZ Training Centre	9	7%	1	Mahurangi Technical Institute	100%
13	NZ School of Outdoor Studies Limited	9	6%	1	NZ College of Early Childhood Education	100%
14	The New Zealand Film & Television School	9	5%	1	NZ School of Acupuncture & TCM	100%
15	Occupational Safety Management (NZ) Ltd	9	5%	1	Pacific Intl Hotel Mgmt School	100%
16	South Seas Film and Television School	94	4%	1	South Pacific Bible College	100%
17	Rangi Ruru Early Childhood College	9:	3%	1	Taranaki Educare Training Trust	100%
18	Blueprint Centre For Learning	9:	3%	1	The Learning Connexion Ltd	100%
19	Air New Zealand Ltd (People Devt & Trng)	9:	2%	1	Trade Education	100%
20	Mr Barber Ltd	9:	2%	1	Trinity Methodist Theological College	100%
21	NZ Inst of Electrolysis & Beauty Therapy	9:	2%	1	Whitecliffe College of Arts and Design	100%
22	ACTS Auckland City Training School	9:	2%	21	AIS St Helens	99%
23	Good Shepherd College - Te Hepara Pai	9:	2%	22	Pathways College of Bible & Mission	99%

1	Pacific Training Institute	100%
1	Peter Minturn Goldsmith School Limited	100%
3	AMES Training & Resource Centre Limited	85%
4	Manaakitanga Aotearoa Charitable Trust	83%
5	Hungry Creek Art And Crafts School	73%
6	Natcoll Design Technology	71%
7	Whitecliffe College of Arts and Design	69%
8	Hair to Train	67%
8	Palmerston North School of Design	67%
10	Alphacrucis Limited	66%
11	New Zealand Tertiary College	65%
12	Learning Post Limited	62%
13	Martin-Hautus Pacific Peoples Inst	60%
14	Taranaki Educare Training Trust	57%
15	Te Wananga Takiura	56%
16	International Travel College of NZ	53%
17	Sir George Seymour College	50%
18	AIS St Helens	50%
18	Laidlaw College	50%
18	Te Kura Motuhake O Te Ataarangi	50%
21	Fairview Educational Services Limited	47%

	Median	: 669
1	Manaakitanga Aotearoa Charitable Trust	100%
1	RuralTec Ltd	100%
1	Taranaki Educare Training Trust	100%
5	Trade Education	97%
6	The New Zealand Film & Television School	96%
7	Elliott Hairdressing Training Centre	96%
8	Peter Minturn Goldsmith School Limited	95%
9	Air New Zealand Ltd (People Devt & Trng)	94%
10	EDENZ Colleges Ltd	94%
11	Faith Bible College	93%
12	Excel Ministries Schl of Performing Arts	92%
13	South Pacific Bible College	92%
14	The New Zealand School of Radio	91%
15	South Seas Film and Television School	91%
16	Wellington School of Beauty 2005 Ltd	90%
17	New Zealand College of Chiropractic	90%
18	Computer Power Institute	89%
19	Te Kura Motuhake O Te Ataarangi	88%
20	Sir Edmund Hillary Outdoor Pursuits	88%
21	Blueprint Centre For Learning	87%
22	College of Law New Zealand Limited	87%

How to read the graphs: 00% 00 Lorem ipsum Organisation Percentage

Disclaimer: The results in this report are generated from data submitted by Tertiary Education Organisations. While efforts have been made to verify the information, the Tertiary Education Commission does not attest to the accuracy or completeness of the results

Report Name: Polyethnic Institute of Studies

Date Effective: 1 September, 2010 Report Version: 3 Page Title: Comparative Educational Performance



## **Polyethnic Institute of Studies**

Organisation Type: Private Training Establishment Year: 2009



This measure shows the proportion of courses in a given year that are successfully completed.



## Completion of

This measure shows the proportion of students in a given year who complete a qualification.



Median: 71%

## Student Progression to Higher Level Study

This measure shows the proportion of students in a given year who progress to study at a higher level after completing a qualification at levels 1 - 4.



#### Students Retained in Study

This measure shows the proportion of students in a given year that complete a qualification or re-enrol at the same tertiary education organisation in the following year.

		Median:	74%
24	New Zealand College of Chinese Medicine		91%
25	Pacific Intl Hotel Mgmt School		91%
26	New Zealand Institute of Education 2007		91%
27	Te Ata Hou Trust		90%
28	Kyrewood Equestrian Centre		90%
29	Sir Edmund Hillary Outdoor Pursuits		90%
30	Carey Baptist College		90%
31	Advance Training Centres Limited		90%
32	Travel Careers and Training Limited		89%
33	Alpha Training and Development Centre		89%
34	Mahurangi Technical Institute		89%
35	Airways Training Centre		88%
36	ACE Training Limited		88%
37	Ellipse Institute		88%
38	WellCare Education Ltd		88%
39	The New Zealand School of Radio		88%
40	New Zealand Tertiary College		87%
41	Design and Arts College of New Zealand		87%
42	Sir George Seymour College		87%
43	Whitecliffe College of Arts and Design		86%
44	National School of Aesthetics		86%

		wicdian.	1 1 70
23	Manaakitanga Aotearoa Charitable Trust		98%
24	Mr Barber Ltd		98%
25	The New Zealand Film & Television School		98%
26	NZ Inst of Electrolysis & Beauty Therapy		96%
27	RuralTec Ltd		95%
28	Nelson Technical Institute Ltd		94%
29	New Zealand School of Education Limited		94%
30	Design and Arts College of New Zealand		94%
31	Corporate Academy Group		93%
32	Blueprint Centre For Learning		93%
33	Lifeway College		93%
34	Kyrewood Equestrian Centre		93%
35	Eastwest College of Intercultural Studie		92%
36	ACTS Auckland City Training School		92%
37	New Zealand Radio Training School		92%
38	Phlair International College		91%
39	South Seas Film and Television School		91%
40	International Pacific College		90%
41	WellCare Education Ltd		89%
42	Faith Bible College		89%
43	Elliott Hairdressing Training Centre		89%

		wedian:	20%
22	Design and Arts College of New Zealand		44%
24	ATC New Zealand		42%
25	Rapu Ki Rua Institute		42%
26	Academy of Diving Trust		42%
27	Ministry Training College of NZ		41%
28	BEST Pacific Institute of Education		40%
29	Mara Marketing Ltd		40%
30	New Zealand Welding School		39%
31	Servilles Academy of Hairdressing		39%
32	NZ Institute of Sport		38%
33	Agriculture New Zealand		38%
34	Cut Above Academy		36%
35	Turanga Ararau		34%
36	New Zealand Management Academies Ltd		34%
37	Workforce Development Limited		34%
38	Advance Training Centres Limited		33%
38	Education & Training Consultants		33%
38	The Professional Bar & Restaurant School		33%
42	Academy New Zealand - Group		33%
43	Waikato School of Hairdressing Limited		32%
44	Training For You Ltd		31%

	oddon organioddon in tho rononnig y odn.		
		Median:	66%
23	Pacific Intl Hotel Mgmt School		86%
25	Sir George Seymour College		86%
26	Corporate Academy Group		86%
27	The Hairdressing College		85%
28	AMES Training & Resource Centre Limited		85%
29	Samala Robinson Academy		85%
30	Wellington Nannies College Limited		85%
31	New Zealand College of Chinese Medicine		85%
32	Rangi Ruru Early Childhood College		85%
33	Natcoll Design Technology		84%
34	Travel Careers and Training Limited		84%
35	New Zealand Tertiary College		84%
36	Ardmore Flying School Ltd		84%
36	New Zealand Skydiving School Ltd		84%
38	NZ School of Acupuncture & TCM		84%
39	International Pacific College		83%
39	NZ Training Centre		83%
41	Media Design School Limited		83%
42	CPS Training		83%
43	Horowhenua Learning Centre		82%
44	Kyrewood Equestrian Centre		82%

How to read the graphs: 00% 00 Lorem ipsum Organisation Percentage

Disclaimer: The results in this report are generated from data submitted by Tertiary Education Organisations. While efforts have been made to verify the information, the Tertiary Education Commission does not attest to the accuracy or completeness of the results

Report Name: Polyethnic Institute of Studies

Date Effective: 1 September, 2010 Report Version: 3 Page Title: Comparative Educational Performance



## **Polyethnic Institute of Studies**

#### Organisation Type: Private Training Establishment Year: 2009



This measure shows the proportion of courses in a given year that are successfully completed.



#### Completion of **Q**ualifications

This measure shows the proportion of students in a given year who complete a qualification.



## Student Progression to Higher Level Study

This measure shows the proportion of students in a given year who progress to study at a higher level after completing a qualification at levels 1 - 4.



This measure shows the proportion of students in a given year that complete a qualification or re-enrol at the same tertiary education organisation in the following year.

		Median:	74%			Median:	71%
45	Whitireia Performing Arts Company		86%	44	International College of Camille		89%
46	New Zealand Radio Training School		86%	45	Peter Minturn Goldsmith School Limited		88%
47	Porse ECE Training (NZ) Ltd		86%	45	The New Zealand School of Radio		88%
48	Solomon Group		86%	47	New Zealand Career College Limited		87%
49	Excel Ministries Schl of Performing Arts		86%	48	The Hairdressing College		87%
50	North Shore International Academy		85%	49	College of Law New Zealand Limited		86%
51	Queenstown Resort College		85%	50	National School of Aesthetics		86%
52	Bethlehem Tertiary Institute		85%	51	Waikato Centre for Herbal Medicine Ltd		86%
53	NZ School of Acupuncture & TCM		85%	52	Solomon Group		86%
54	South Pacific College of Natural Therapy		85%	53	Community Colleges New Zealand Ltd		85%
55	Wellington Nannies College Limited		84%	54	ACE Training Limited		85%
56	New Zealand Institute of Fashion Tech		84%	55	Ashton Warner Nanny Academy		84%
57	Faith Bible College		83%	56	Te Ata Hou Trust		83%
58	Pathways College of Bible & Mission		83%	57	Airways Training Centre		83%
59	Taranaki Educare Training Trust		83%	58	Tectra Limited		83%
60	Phlair International College		82%	59	Porse ECE Training (NZ) Ltd		83%
61	Ashton Warner Nanny Academy		82%	60	Rangi Ruru Early Childhood College		83%
62	Te Wananga Takiura		82%	61	Media Design School Limited		82%
63	Academy New Zealand - Group		82%	62	Wellington Nannies College Limited		82%
64	Aperfield Montessori Trust		82%	63	Academy New Zealand - Group		82%
65	Canterbury College of Natural Medicine		82%	64	Alpha Training and Development Centre		82%

		iviedian:	20%
45	ACTS Auckland City Training School		31%
46	New Zealand Institute of Fashion Tech		31%
47	Going Places		31%
48	Winters the School of Hairdressing		30%
49	Advanced Training Academy Limited		29%
50	Practical Education Institute Ltd		29%
51	Anamata		29%
52	Action Adventure		28%
53	Phlair International College		28%
55	Quality Education		28%
56	Excel Ministries Schl of Performing Arts		27%
57	Corporate Academy Group		27%
58	Agribusiness Training Limited		26%
59	Waikato Institute of Education		26%
60	EOS Computer Training Limited		26%
61	Directions Appearance Technology Trng		25%
61	IT Training Limited		25%
61	Metro Training Services Limited		25%
61	The New Zealand School of Radio		25%
65	Naturopathic College of N Z Ltd		25%
65	Polyethnic Institute of Studies		25%

	0 0,		
		Median:	66%
44	Land Based Training Ltd		82%
44	NZ Inst of Electrolysis & Beauty Therapy		82%
47	Whitecliffe College of Arts and Design		82%
48	Queenstown Resort College		82%
49	Advanced Training Academy Limited		81%
50	Eastwest College of Intercultural Studie		81%
51	The Nanny Centre New Zealand Limited		81%
52	Academy New Zealand - Group		80%
53	ACE Training Limited		80%
54	Design and Arts College of New Zealand		80%
55	Lotus Holistic Centre		80%
56	New Zealand Radio Training School		79%
57	Ministry Training College of NZ		78%
58	National School of Aesthetics		78%
59	New Zealand School of Education Limited		78%
60	Phlair International College		78%
61	Ashton Warner Nanny Academy		78%
62	Agriculture New Zealand		78%
63	Tipu Ora Charitable Trust		77%
64	Gestalt Institute of NZ		76%
65	Hungry Creek Art And Crafts School		75%

How to read the graphs: 00% 00 Lorem ipsum Organisation Percentage

Disclaimer: The results in this report are generated from data submitted by Tertiary Education Organisations. While efforts have been made to verify the information, the Tertiary Education Commission does not attest to the accuracy or completeness of the results

Report Name: Polyethnic Institute of Studies

Date Effective: 1 September, 2010 Report Version: 3 Page Title: Comparative Educational Performance



## **Polyethnic Institute of Studies**

#### Organisation Type: Private Training Establishment Year: 2009



This measure shows the proportion of courses in a given year that are successfully completed.



#### Completion of Qualifications

This measure shows the proportion of students in a given year who complete a qualification.



## Student Progression to Higher Level Study

This measure shows the proportion of students in a given year who progress to study at a higher level after completing a qualification at levels 1 - 4.



#### Students **Retained in Study**

This measure shows the proportion of students in a given year that complete a qualification or re-enrol at the same tertiary education organisation in the following year.

66Ardmore Flying School Ltd82%65Sir George Seymour College82%67Techtorium NZ Institute of Info Tech81%66Rapu Ki Rua Institute81%68Samala Robinson Academy81%67Samala Robinson Academy81%69Horowhenua Learning Centre81%68Excel Ministries Schl of Performing Arts80%70Taruna College81%69Netcor Campus (NZ Education & Tourism)80%71Media Design School Limited81%70Eastbay Rural Ed Activities Prog (REAP)80%72Wellpark College of Natural Therapies80%71Advance Training Centres Limited80%73Corporate Academy Group80%72The New Zealand College of Massage80%74Tectra Limited80%73Hungry Creek Art And Crafts School80%75Pacific Training Institute80%74Ministry Training College of NZ80%76AMES Training & Resource Centre Limited80%75The College of Future Learning NZ79%77Agriculture New Zealand79%76Taruna College79%78DAS Training Solutions Limited79%77Training For You Ltd78%80AIS St Helens79%79Computer Power Institute78%81Hungry Creek Art And Crafts School79%80Natcoll Design Technology77%82Freelance Animation School Limited79%81New Zealand Institute of Education			Median:	74%			Median:	71%
81% 67 Samala Robinson Academy 81% 67 Samala Robinson Academy 81% 68 Excel Ministries Schl of Performing Arts 80% 70 Taruna College 81% 69 Netcor Campus (NZ Education & Tourism) 80% 71 Media Design School Limited 81% 70 Eastbay Rural Ed Activities Prog (REAP) 80% 72 Wellpark College of Natural Therapies 80% 71 Advance Training Centres Limited 80% 73 Corporate Academy Group 80% 72 The New Zealand College of Massage 80% 74 Tectra Limited 80% 73 Hungry Creek Art And Crafts School 80% 75 Pacific Training Institute 80% 74 Ministry Training College of NZ 80% 76 AMES Training & Resource Centre Limited 80% 75 The College of Future Learning NZ 79% 76 Taruna College 79% 77 Training Solutions Limited 79% 78 New Zealand Tertiary College 78% 80 AIS St Helens 79% 79 Computer Power Institute 78% 81 Hungry Creek Art And Crafts School 79% 82 Trevel Careers and Training Limited 77% 83 Laidlaw College 79% 84 Sues Unlimited 78% 83 New Zealand Institute of Education 2007 76% 85 New Zealand School of Education Limited 78% 84 Hair to Train	66	Ardmore Flying School Ltd		82%	65	Sir George Seymour College		82%
69 Horowhenua Learning Centre 81% 68 Excel Ministries Schl of Performing Arts 80% 70 Taruna College 81% 69 Netcor Campus (NZ Education & Tourism) 80% 71 Media Design School Limited 81% 70 Eastbay Rural Ed Activities Prog (REAP) 80% 72 Wellpark College of Natural Therapies 80% 71 Advance Training Centres Limited 80% 73 Corporate Academy Group 80% 72 The New Zealand College of Massage 80% 74 Tectra Limited 80% 73 Hungry Creek Art And Crafts School 80% 75 Pacific Training Institute 80% 74 Ministry Training College of NZ 80% 80% 80% 75 The College of Future Learning NZ 80% 80% 80% 76 Taruna College of Future Learning NZ 80% 80% 80% 77 Training Solutions Limited 80% 78 New Zealand Tertiary College 80 AIS St Helens 80 AIS St Helens 80 Natcoll Design Technology 81 New Zealand Institute of Fashion Tech 83 Laidlaw College 84 New Zealand Institute of Education 2007 85 New Zealand School of Education Limited 86 New Zealand Institute of Education 2007 87 New Zealand Institute of Education 2007 88 New Zealand Institute of Education 2007 89 New Zealand Institute of Education 2007	67	Techtorium NZ Institute of Info Tech		81%	66	Rapu Ki Rua Institute		81%
To Taruna College  81% 69 Netcor Campus (NZ Education & Tourism)  80% 71 Media Design School Limited  81% 70 Eastbay Rural Ed Activities Prog (REAP)  80% 71 Advance Training Centres Limited  80% 72 The New Zealand College of Massage  80% 73 Hungry Creek Art And Crafts School  80% 74 Ministry Training College of NZ  80% 75 The College of Future Learning NZ  80% 76 AMES Training & Resource Centre Limited  80% 76 Taruna College  80% 77 Training For You Ltd  80% 78 New Zealand Tertiary College  80% 79% 70 Computer Power Institute  80% 81S t Helens  80% 82 Travel Careers and Training Limited  81 New Zealand Institute  82 Travel Careers and Training Limited  83 New Zealand Institute  84 Sues Zealand School of Education Limited  85 New Zealand Institute of Education 2007  86 New Zealand Institute of Education 2007  87 New Zealand Institute of Education 2007  88 New Zealand Institute of Education 2007  89 New Zealand Institute of Education 2007  80 New Zealand Institute of Education 2007  80 New Zealand Institute of Education 2007  81 New Zealand Institute of Education 2007  82 New Zealand School of Education Limited  83 New Zealand Institute of Education 2007  84 New Zealand School of Education Limited  85 New Zealand School of Education Limited  86 New Zealand Institute of Education 2007	68	Samala Robinson Academy		81%	67	Samala Robinson Academy		81%
Media Design School Limited  81%  70 Eastbay Rural Ed Activities Prog (REAP)  80%  71 Advance Training Centres Limited  80%  72 The New Zealand College of Massage  80%  73 Hungry Creek Art And Crafts School  80%  74 Ministry Training College of NZ  80%  80%  75 Pacific Training Institute  80%  80%  76 AMES Training & Resource Centre Limited  80%  77 The College of Future Learning NZ  80%  78 DAS Training Solutions Limited  79%  80%  70 Eastbay Rural Ed Activities Prog (REAP)  80%  71 Advance Training Centres Limited  80%  72 The New Zealand College of Massage  80%  80%  80%  80%  80%  80%  80%  80	69	Horowhenua Learning Centre		81%	68	Excel Ministries Schl of Performing Arts		80%
Wellpark College of Natural Therapies 80% 71 Advance Training Centres Limited 80% 72 The New Zealand College of Massage 80% 73 Hungry Creek Art And Crafts School 80% 74 Hungry Creek Art And Crafts School 80% 75 Pacific Training Institute 80% 75 The College of NZ 80% 76 AMES Training & Resource Centre Limited 80% 75 The College of Future Learning NZ 79% 76 Taruna College 79% 76 Taruna College 79% 77 Training Solutions Limited 79% 77 Training For You Ltd 78% 78 New Zealand Tertiary College 78% 79 Computer Power Institute 78% 79 Computer Power Institute 78% 79% 79 Computer Power Institute 78% 79% 79% 79% 79% 79% 79% 79% 79% 79% 79	70	Taruna College		81%	69	Netcor Campus (NZ Education & Tourism)		80%
73 Corporate Academy Group  80%  72 The New Zealand College of Massage  80%  73 Hungry Creek Art And Crafts School  80%  74 Ministry Training College of NZ  80%  75 The College of Future Learning NZ  76 AMES Training & Resource Centre Limited  80%  77 Agriculture New Zealand  79%  78 DAS Training Solutions Limited  79%  78 Lotus Holistic Centre  79%  78 New Zealand Tertiary College  78%  80 Natcoll Design Technology  77%  81 New Zealand Institute of Fashion Tech  77%  82 Ereelance Animation School Limited  78%  83 New Zealand Institute of Education 2007  76%  84 Hair to Train  76%	71	Media Design School Limited		81%	70	Eastbay Rural Ed Activities Prog (REAP)		80%
74 Tectra Limited 80% 73 Hungry Creek Art And Crafts School 80% 75 Pacific Training Institute 80% 74 Ministry Training College of NZ 80% 76 AMES Training & Resource Centre Limited 80% 75 The College of Future Learning NZ 79% 76 Taruna College 79% 77 Training Solutions Limited 79% 77 Training For You Ltd 78% 78 Lotus Holistic Centre 79% 78 New Zealand Tertiary College 78% 80 AIS St Helens 79% 79 Computer Power Institute 78% 81 Hungry Creek Art And Crafts School 79% 80 Natcoll Design Technology 77% 81 New Zealand Institute of Fashion Tech 77% 82 Laidlaw College 79% 82 Travel Careers and Training Limited 77% 83 New Zealand Institute of Education 2007 76% 84 New Zealand School of Education Limited 78% 85 New Zealand Institute of Education 2007 76% 86 New Zealand School of Education Limited 78% 86 Hair to Train 76%	72	Wellpark College of Natural Therapies		80%	71	Advance Training Centres Limited		80%
75 Pacific Training Institute  80% 74 Ministry Training College of NZ 80% 75 The College of Future Learning NZ 79% 76 AMES Training & Resource Centre Limited 80% 75 The College of Future Learning NZ 79% 76 Taruna College 79% 77 Training For You Ltd 78% 79 Lotus Holistic Centre 79% 78 New Zealand Tertiary College 78% 80 AIS St Helens 79% 79 Computer Power Institute 78% 81 Hungry Creek Art And Crafts School 79% 82 Freelance Animation School Limited 79% 83 New Zealand Institute of Fashion Tech 77% 84 Sues Unlimited 78% 85 New Zealand Institute of Education 2007 76% 76% 77% 77% 78% 78 New Zealand Institute of Education 2007 77% 78% 79% 80 New Zealand Institute of Education 2007 77% 81 New Zealand School of Education Limited 78% 82 Hair to Train	73	Corporate Academy Group		80%	72	The New Zealand College of Massage		80%
76 AMES Training & Resource Centre Limited 80% 75 The College of Future Learning NZ 79% 76 Taruna College 79% 76 Taruna College 79% 78 DAS Training Solutions Limited 79% 77 Training For You Ltd 78% 79 Lotus Holistic Centre 79% 78 New Zealand Tertiary College 78% 80 AIS St Helens 79% 79 Computer Power Institute 78% 81 Hungry Creek Art And Crafts School 79% 80 Natcoll Design Technology 77% 81 New Zealand Institute of Fashion Tech 77% 82 Travel Careers and Training Limited 77% 82 Uses Unlimited 78% 83 New Zealand Institute of Education 2007 76% 85 New Zealand School of Education Limited 78% 84 Hair to Train 76%	74	Tectra Limited		80%	73	Hungry Creek Art And Crafts School		80%
77 Agriculture New Zealand 79% 76 Taruna College 79% 78 DAS Training Solutions Limited 79% 77 Training For You Ltd 78% 79 Lotus Holistic Centre 79% 78 New Zealand Tertiary College 78% 80 AIS St Helens 79% 79 Computer Power Institute 78% 81 Hungry Creek Art And Crafts School 79% 80 Natcoll Design Technology 77% 82 Freelance Animation School Limited 79% 81 New Zealand Institute of Fashion Tech 77% 83 Laidlaw College 79% 82 Travel Careers and Training Limited 77% 84 Sues Unlimited 78% 83 New Zealand Institute of Education 2007 76% 85 New Zealand School of Education Limited 78% 84 Hair to Train 76%	75	Pacific Training Institute		80%	74	Ministry Training College of NZ		80%
78DAS Training Solutions Limited79%77Training For You Ltd78%79Lotus Holistic Centre79%78New Zealand Tertiary College78%80AIS St Helens79%79Computer Power Institute78%81Hungry Creek Art And Crafts School79%80Natcoll Design Technology77%82Freelance Animation School Limited79%81New Zealand Institute of Fashion Tech77%83Laidlaw College79%82Travel Careers and Training Limited77%84Sues Unlimited78%83New Zealand Institute of Education 200776%85New Zealand School of Education Limited78%84Hair to Train76%	76	AMES Training & Resource Centre Limited		80%	75	The College of Future Learning NZ		79%
79 Lotus Holistic Centre 79% 78 New Zealand Tertiary College 78% 80 AIS St Helens 79% 79 Computer Power Institute 78% 81 Hungry Creek Art And Crafts School 79% 80 Natcoll Design Technology 77% 81 New Zealand Institute of Fashion Tech 77% 82 Ereelance Animation School Limited 79% 81 New Zealand Institute of Fashion Tech 77% 82 Laidlaw College 79% 82 Travel Careers and Training Limited 77% 83 New Zealand Institute of Education 2007 76% 84 New Zealand School of Education Limited 78% 84 Hair to Train 76%	77	Agriculture New Zealand		79%	76	Taruna College		79%
80 AIS St Helens 79% 79 Computer Power Institute 78% 81 Hungry Creek Art And Crafts School 79% 80 Natcoll Design Technology 77% 82 Freelance Animation School Limited 79% 81 New Zealand Institute of Fashion Tech 77% 83 Laidlaw College 79% 82 Travel Careers and Training Limited 77% 84 Sues Unlimited 78% 83 New Zealand Institute of Education 2007 76% 85 New Zealand School of Education Limited 78% 84 Hair to Train 76%	78	DAS Training Solutions Limited		79%	77	Training For You Ltd		78%
81Hungry Creek Art And Crafts School79%80Natcoll Design Technology77%82Freelance Animation School Limited79%81New Zealand Institute of Fashion Tech77%83Laidlaw College79%82Travel Careers and Training Limited77%84Sues Unlimited78%83New Zealand Institute of Education 200776%85New Zealand School of Education Limited78%84Hair to Train76%	79	Lotus Holistic Centre		79%	78	New Zealand Tertiary College		78%
82Freelance Animation School Limited79%81New Zealand Institute of Fashion Tech77%83Laidlaw College79%82Travel Careers and Training Limited77%84Sues Unlimited78%83New Zealand Institute of Education 200776%85New Zealand School of Education Limited78%84Hair to Train76%	80	AIS St Helens		79%	79	Computer Power Institute		78%
83Laidlaw College79%82Travel Careers and Training Limited77%84Sues Unlimited78%83New Zealand Institute of Education 200776%85New Zealand School of Education Limited78%84Hair to Train76%	81	Hungry Creek Art And Crafts School		79%	80	Natcoll Design Technology		77%
84 Sues Unlimited 78% 83 New Zealand Institute of Education 2007 76% 85 New Zealand School of Education Limited 78% 84 Hair to Train 76%	82	Freelance Animation School Limited		79%	81	New Zealand Institute of Fashion Tech		77%
85 New Zealand School of Education Limited 78% 84 Hair to Train 76%	83	Laidlaw College		79%	82	Travel Careers and Training Limited		77%
	84	Sues Unlimited		78%	83	New Zealand Institute of Education 2007		76%
86 Academy of Diving Trust 78% 85 Agriculture New Zealand 76%	85	New Zealand School of Education Limited		78%	84	Hair to Train		76%
	86	Academy of Diving Trust		78%	85	Agriculture New Zealand		76%

		Median:	20%
67	Tectra Limited		24%
68	Quantum Learning NZ Ltd		23%
69	Aronui Technical Training Centre		22%
70	Northern Business College (Head Office)		22%
71	Raffles College of Design and Commerce		21%
72	The Hairdressing College		21%
73	Sir Edmund Hillary Outdoor Pursuits		21%
74	National College of Security Personnel		20%
74	Solomon Group		20%
74	The Hairdressing Academy Ltd		20%
78	Avonmore Tertiary Academy		19%
79	The Nanny Centre New Zealand Limited		19%
80	Electec National College of Technology		18%
80	Te Ata Hou Trust		18%
82	EDENZ Colleges Ltd		17%
83	Ashton Warner Nanny Academy		17%
83	Eastbay Rural Ed Activities Prog (REAP)		17%
85	RuralTec Ltd		16%
86	Mahurangi Technical Institute		16%
87	Stotts Cengage Education		16%
88	DAS Training Solutions Limited		16%

	•		
		Median:	66%
66	South Pacific College of Natural Therapy		75%
67	Alpha Training and Development Centre		75%
68	Porse ECE Training (NZ) Ltd		75%
69	Mr Barber Ltd		75%
70	WellCare Education Ltd		74%
71	NZ School of Food & Wine		74%
72	Canterbury College of Natural Medicine		74%
73	BEST Pacific Institute of Education		73%
74	Academy of Diving Trust		73%
75	NZ Graduate School of Education		72%
76	AIS St Helens		72%
77	Lifeway College		72%
78	Wellpark College of Natural Therapies		72%
79	Netcor Campus (NZ Education & Tourism)		72%
80	Headquarters Hairdressing Academy		71%
81	Vineyard College		71%
82	Northern Business College (Head Office)		71%
83	Mahurangi Technical Institute		71%
84	Carey Baptist College		71%
85	Turanga Ararau		70%
86	NZ College of Early Childhood Education		70%

How to read the graphs: 00% 00 Lorem ipsum Organisation Percentage

Disclaimer: The results in this report are generated from data submitted by Tertiary Education Organisations. While efforts have been made to verify the information, the Tertiary Education Commission does not attest to the accuracy or completeness of the results

Report Name: Polyethnic Institute of Studies

Date Effective: 1 September, 2010 Report Version: 3 Page Title: Comparative Educational Performance



### **Polyethnic Institute of Studies**

#### Organisation Type: Private Training Establishment Year: 2009



This measure shows the proportion of courses in a given year that are successfully completed.



#### Completion of Qualifications

This measure shows the proportion of students in a given year who complete a qualification.



## Student Progression to Higher Level Study

This measure shows the proportion of students in a given year who progress to study at a higher level after completing a



#### Students Retained in Study

This measure shows the proportion of students in a given year that complete a qualification or re-enrol at the same tertiary

							qual	fication at levels 1 - 4.			edu	cation organisation in the following year.		
	Media	n: 74%			Median:	71%		N	/ledian:	20%			Median:	66%
87	Anamata	78%	86	The Nanny Centre New Zealand Limited		75%	89	Vineyard College		16%	87	Aronui Technical Training Centre		70%
88	Ministry Training College of NZ	78%	87	NZ School of Outdoor Studies Limited		75%	90	Adventure Education Limited		15%	88	Te Wananga Takiura		70%
89	Rapu Ki Rua Institute	77%	88	New Zealand Management Academies Ltd		75%	91	Aromaflex International Aromatherapy Sch		14%	89	Rapu Ki Rua Institute		70%
90	Hair to Train	77%	89	DAS Training Solutions Limited		75%	91	Crown Institute of Studies		14%	90	New Zealand Institute of Fashion Tech		69%
91	Lifeway College	77%	90	Aromaflex International Aromatherapy Sch		74%	91	Institute of Applied Learning Limited		14%	91	Taruna College		69%
92	Premier Hairdressing College	77%	91	New Zealand College of Chinese Medicine		74%	94	The New Zealand College of Massage		14%	92	Northland Hairdressing Training School		68%
93	RuralTec Ltd	77%	92	South Pacific College of Natural Therapy		74%	95	Occupational Safety Management (NZ) Ltd		14%	93	The New Zealand College of Massage		67%
94	NZ College of Early Childhood Education	77%	93	Premier Hairdressing College		73%	96	Horowhenua Learning Centre		14%	94	Bethlehem Tertiary Institute		67%
95	Martin-Hautus Pacific Peoples Inst	76%	94	Vineyard College		73%	97	Headquarters Hairdressing Academy		13%	95	Hair to Train		67%
96	Natcoll Design Technology	76%	95	Turanga Ararau		73%	97	NZ School of Food & Wine		13%	96	G and H Training Limited		67%
97	Electec National College of Technology	76%	96	Auckland Hotel & Chefs Training School		72%	99	Tipu Ora Charitable Trust		13%	97	Freelance Animation School Limited		67%
98	MSL Training Limited	76%	97	Aronui Technical Training Centre		72%	100	Lifeway College		13%	98	Cut Above Academy		67%
99	ATC New Zealand	75%	98	Aperfield Montessori Trust		72%	100	Te Roopu a lwi o Te Arawa		13%	98	Solomon Group		67%
100	Community Colleges New Zealand Ltd	75%	99	MSL Training Limited		71%	102	MSL Training Limited		12%	100	NZ School of Outdoor Studies Limited		66%
101	Aronui Technical Training Centre	74%	100	Electec National College of Technology		71%	103	Waikato Institute for Leisure & Sport		12%	101	New Zealand Institute of Education 2007		66%
102	Agribusiness Training Limited	74%	101	Academy of Diving Trust		71%	104	New Zealand Institute of Education 2007		12%	102	Electec National College of Technology		66%
103	Alphacrucis Limited	74%	102	Headquarters Hairdressing Academy		70%	105	Netcor Campus (NZ Education & Tourism)		11%	103	International Travel College of NZ		66%
104	NZ Institute of Sport	74%	103	NZ Graduate School of Education		70%	106	Auckland Hotel & Chefs Training School		11%	104	New Zealand Career College Limited		65%
105	The Learning Connexion Ltd	74%	104	NZ School of Food & Wine		70%	106	Wellington Nannies College Limited		11%	105	Fairview Educational Services Limited		65%
106	Raffles College of Design and Commerce	74%	105	Sues Unlimited		70%	108	Ag Challenge Ltd		11%	106	Laidlaw College		65%
107	Palmerston North School of Design	74%	106	International Travel College of NZ		69%	109	Samala Robinson Academy		11%	107	ATC New Zealand		65%

How to read the graphs: 00% 00 Lorem ipsum Organisation Percentage

Disclaimer: The results in this report are generated from data submitted by Tertiary Education Organisations. While efforts have been made to verify the information, the Tertiary Education Commission does not attest to the accuracy or completeness of the results

Report Name: Polyethnic Institute of Studies

Date Effective: 1 September, 2010 Report Version: 3 Page Title: Comparative Educational Performance



## **Polyethnic Institute of Studies**

Median: 74%

71%

71%

71%

71%

71%

#### Organisation Type: Private Training Establishment Year: 2009



This measure shows the proportion of courses in a given year that are successfully completed

The Nanny Centre New Zealand Limited

Waikato Centre for Herbal Medicine Ltd

111 Headquarters Hairdressing Academy

114 NZ Graduate School of Education

International Pacific College

118 Education & Training Consultants

122 International College of Camille

112 Eastbay Rural Ed Activities Prog (REAP)

116 Auckland Hotel & Chefs Training School

121 New Zealand Management Academies Ltd

Wellington Catholic Education Centre

New Zealand Career College Limited

128 New Zealand Career College (2010) Ltd

124 Te Wananga Whare Tapere O Takitimu

110 Vineyard College

117 Turanga Ararau

119 Target Education 120 Ag Challenge Ltd

125 SAE Institute

127 IT Training Limited



## Completion of

This measure shows the proportion of students in a given year who complete a qualification.



Median: 71%

#### Student Progression to Higher Level Study

This measure shows the proportion of students in a given year who progress to study at a higher level after completing a qualification at levels 1 - 4.

110 Air New Zealand Ltd (People Devt & Trng)

Elliott Hairdressing Training Centre

Porse ECE Training (NZ) Ltd

ILP Education & Training Ltd

116 New Zealand Radio Training School

Computer Power Institute

Wellington School of Beauty 2005 Ltd



This measure shows the proportion of students in a given year

that complete a qualification or re-enrol at the same tertiary

education organisation in the following year. 10% Workforce Development Limited 65% 10% Alphacrucis Limited 64% 111 Auckland Hotel & Chefs Training School 10% 64% Te Ata Hou Trust 10% Eastbay Rural Ed Activities Prog (REAP) 63% North Shore International Academy 63% International College of Camille 63% NZ Institute of Sport 62% DAS Training Solutions Limited 62% ACTS Auckland City Training School 62% Servilles Academy of Hairdressing 62% Maata Waka Enterprises 62% Avonmore Tertiary Academy New Zealand Management Academies Ltd 61% 123 SAE Institute 61% Martin-Hautus Pacific Peoples Inst 61% 125 Education & Training Consultants 60% Waikato Centre for Herbal Medicine Ltd 60% Premier Hairdressing College 60% Ellipse Institute 129 Elite Internationa

73%	107	IT Training Limited	69%
73%	108	NZ Institute of Sport	69%
73%	109	Lotus Holistic Centre	68%
73%	110	Queenstown Resort College	68%
73%	112	Cut Above Academy	67%
73%	113	Techtorium NZ Institute of Info Tech	67%
72%	114	Elite International	67%
72%	115	BEST Pacific Institute of Education	67%
72%	116	Northland Hairdressing Training School	67%
72%	116	Te Kura Motuhake O Te Ataarangi	67%
72%	118	Te Wananga Whare Tapere O Takitimu	67%
72%	119	Maata Waka Enterprises	66%
72%	120	New Zealand Welding School	66%
72%	121	Quantum Learning NZ Ltd	66%
71%	122	Alphacrucis Limited	65%
71%	123	Servilles Academy of Hairdressing	64%

124 Adventure Education Limited

Pacific Training Institute

Canterbury College of Natural Media

SAE Institute

			3	
	67%	117	Travel Careers and Training Limited	8%
hool	67%	118	North Shore International Academy	8%
	67%	119	Mr Barber Ltd	8%
timu	67%	120	Ruben Blades Hairdressing Academy	7%
	66%	121	G and H Training Limited	7%
	66%	122	Taruna College	7%
	66%	123	Ellipse Institute	7%
	65%	124	WellCare Education Ltd	6%
	64%	125	Northland Hairdressing Training School	6%
	63%	126	Premier Hairdressing College	6%
	63%	127	Chubb New Zealand Limited	5%
	62%	128	Framework Solutions Ltd	5%
	62%	129	New Zealand College of Chinese Medicine	5%
cine	62%	130	Community Colleges New Zealand Ltd	4%

	How to read the grap	ohs:	
00	Lorem ipsum	00%	
	Organisation	Percentage	

Disclaimer: The results in this report are generated from data submitted by Tertiary Education Organisations. While efforts have been made to verify the information, the Tertiary Education Commission does not attest to the accuracy or completeness of the results

Report Name: Polyethnic Institute of Studies

Report Version: 3 Page Title: Comparative Educational Performance Date/Time Created: 03/09/2010 - 16:45

Date Effective: 1 September, 2010



## **Polyethnic Institute of Studies**

#### Organisation Type: Private Training Establishment Year: 2009



This measure shows the proportion of courses in a given year that are successfully completed.



#### Completion of Qualifications

This measure shows the proportion of students in a given year who complete a qualification.



## Student Progression to Higher Level Study

This measure shows the proportion of students in a given year who progress to study at a higher level after completing a qualification at levels 1 - 4.



This measure shows the proportion of students in a given year that complete a qualification or re-enrol at the same tertiary education organisation in the following year.

		Median:	74%		•	Median:	71%
129	Cut Above Academy		71%	129	Polyethnic Institute of Studies		61%
130	Tumahaurangi Trust		71%	130	G and H Training Limited		61%
131	G and H Training Limited		70%	131	National College of Security Personnel		61%
132	CPS Training		70%	132	Laidlaw College		61%
133	Northland Hairdressing Training School		69%	133	CPS Training		60%
134	Ecumenical Board of Theological Studies		69%	133	Palmerston North School of Design		60%
135	The College of Future Learning NZ		69%	135	Quality Education		59%
136	Netcor Campus (NZ Education & Tourism)		69%	136	North Shore International Academy		59%
137	National College of Security Personnel		68%	137	Avonmore Tertiary Academy		59%
138	Fairview Educational Services Limited		68%	138	Fairview Educational Services Limited		58%
139	School of Business Limited		68%	139	Going Places		58%
140	NZ School of Food & Wine		68%	140	AMS Group Training		58%
141	Quantum Learning NZ Ltd		68%	141	Bethlehem Tertiary Institute		57%
142	Maata Waka Enterprises		67%	142	ATC New Zealand		56%
143	International College of Auckland		67%	143	Waikato Institute of Education		55%
144	Trade Education		67%	144	EOS Computer Training Limited		55%
146	Te Kura Motuhake O Te Ataarangi		67%	145	Ag Challenge Ltd		55%
147	The Professional Bar & Restaurant School		66%	146	Waikato School of Hairdressing Limited		55%
148	Waikato Institute for Leisure & Sport		66%	147	Raffles College of Design and Commerce		54%
149	New Zealand Welding School		66%	148	Freelance Animation School Limited		52%
150	Workforce Development Limited		66%	149	Waikato Institute for Leisure & Sport		51%

		wedian.	20%
131	Elite International		4%
132	AMS Group Training		3%
133	Alpha Training and Development Centre		0%
133	Blueprint Centre For Learning		0%
133	International College of Auckland		0%
133	International College of Camille		0%
133	Kyrewood Equestrian Centre		0%
133	Land Based Training Ltd		0%
133	National School of Aesthetics		0%
133	Nelson Technical Institute Ltd		0%
133	NZ Inst of Electrolysis & Beauty Therapy		0%
133	NZ School of Acupuncture & TCM		0%
133	NZ School of Outdoor Studies Limited		0%
133	Plant and Food Research		0%
133	School of Business Limited		0%
133	Success Maker Education Centre		0%
133	The College of Future Learning NZ		0%
133	The NZ School of Travel & Tourism		0%
133	Trade Education		0%
133	Tumahaurangi Trust		0%

		Median:	66%
130	Airways Training Centre		59%
131	Nelson Technical Institute Ltd		59%
132	Tectra Limited		59%
133	Te Whare Wananga O Te Pihopatanga		59%
134	IT Training Limited		58%
135	Waikato Institute of Education		57%
136	Training For You Ltd		57%
137	Waikato Institute for Leisure & Sport		57%
138	Waikato School of Hairdressing Limited		57%
139	Sues Unlimited		57%
140	Anamata		56%
141	Good Shepherd College - Te Hepara Pai		56%
142	New Zealand Welding School		56%
143	Bay of Plenty College of Homeopathy		55%
144	Community Colleges New Zealand Ltd		55%
145	AMS Group Training		55%
146	Pacific Training Institute		55%
147	National College of Security Personnel		53%
148	Agribusiness Training Limited		52%
149	Metro Training Services Limited		52%
150	Te Wananga Whare Tapere O Takitimu		51%

How to read the graphs: 00% 00 Lorem ipsum Organisation Percentage

Disclaimer: The results in this report are generated from data submitted by Tertiary Education Organisations. While efforts have been made to verify the information, the Tertiary Education Commission does not attest to the accuracy or completeness of the results

Report Name: Polyethnic Institute of Studies

Date Effective: 1 September, 2010 Report Version: 3 Page Title: Comparative Educational Performance



## **Polyethnic Institute of Studies**

Organisation Type: Private Training Establishment Year: 2009



This measure shows the proportion of courses in a given year that are successfully completed.



#### Completion of **Q**ualifications

This measure shows the proportion of students in a given year who complete a qualification.



## Student Progression to Higher Level Study

This measure shows the proportion of students in a given year who progress to study at a higher level after completing a qualification at levels 1 - 4.



## Retained in Study

This measure shows the proportion of students in a given year that complete a qualification or re-enrol at the same tertiary education organisation in the following year

		Median:	74%		Med	lian:	71%
151	Servilles Academy of Hairdressing		65%	150	Workforce Development Limited		51%
152	Nelson Technical Institute Ltd		64%	151	New Zealand Skydiving School Ltd		50%
153	The Hairdressing College		64%	152	Wellington Catholic Education Centre		50%
154	Going Places		64%	153	Patrick's Hairdressing Training School		50%
155	Adventure Education Limited		64%	154	Martin-Hautus Pacific Peoples Inst		49%
156	EOS Computer Training Limited		64%	155	Ruben Blades Hairdressing Academy		48%
157	Waikato Institute of Education		64%	156	Gestalt Institute of NZ		46%
158	New Zealand Skydiving School Ltd		63%	157	Advanced Training Academy Limited		46%
159	Success Maker Education Centre		63%	158	Royal Business College		45%
160	Quality Education		63%	159	Te Roopu a Iwi o Te Arawa		45%
161	Patrick's Hairdressing Training School		62%	160	School of Business Limited		45%
162	Training For You Ltd		62%	161	Metro Training Services Limited		44%
163	Waikato School of Hairdressing Limited		62%	162	Good Shepherd College - Te Hepara Pai		43%
164	The NZ School of Travel & Tourism		62%	163	Chubb New Zealand Limited		42%
165	Avonmore Tertiary Academy		62%	164	The Hairdressing Academy Ltd		42%
166	BEST Pacific Institute of Education		62%	165	Wellpark College of Natural Therapies		40%
167	AMS Group Training		62%	166	Winters the School of Hairdressing		40%
168	Action Adventure		60%	167	Success Maker Education Centre		39%
169	International Travel College of NZ		60%	168	Te Wananga Takiura		39%
170	Auckland College of Classical Homeopathy		60%	169	The Professional Bar & Restaurant School		39%
171	Aromaflex International Aromatherapy Sch		59%	170	NZ Training Centre		38%

eau	cation organisation in the following year.	
	Media	n: 66
151	Palmerston North School of Design	50%
152	The Learning Connexion Ltd	50%
153	Polyethnic Institute of Studies	489
154	Action Adventure	48%
155	Advance Training Centres Limited	46%
156	Crown Institute of Studies	469
157	Royal Business College	449
157	Te Roopu a lwi o Te Arawa	449
159	Raffles College of Design and Commerce	449
160	Chubb New Zealand Limited	43%
161	Going Places	43%
162	Aperfield Montessori Trust	43%
162	The Hairdressing Academy Ltd	439
164	Ag Challenge Ltd	43%
165	Mara Marketing Ltd	43%
166	Techtorium NZ Institute of Info Tech	429
167	Tumahaurangi Trust	429
168	Quality Education	419
169	MSL Training Limited	419
170	Quantum Learning NZ Ltd	40%
171	Adventure Education Limited	40%

How to read the graphs: 00% 00 Lorem ipsum Organisation Percentage

Disclaimer: The results in this report are generated from data submitted by Tertiary Education Organisations. While efforts have been made to verify the information, the Tertiary Education Commission does not attest to the accuracy or completeness of the results

Report Name: Polyethnic Institute of Studies

Report Version: 3 Page Title: Comparative Educational Performance



## **Polyethnic Institute of Studies**

Organisation Type: Private Training Establishment Year: 2009



This measure shows the proportion of courses in a given year that are successfully completed.



#### Completion of Qualifications

This measure shows the proportion of students in a given year who complete a qualification.



This measure shows the proportion of students in a given year who progress to study at a higher level after completing a qualification at levels 1 - 4.



This measure shows the proportion of students in a given year that complete a qualification or re-enrol at the same tertiary education organisation in the following year

		Median:	74%			Median:	71%
172	Naturopathic College of N Z Ltd		57%	171	Naturopathic College of N Z Ltd		38%
173	Trinity Methodist Theological College		56%	172	Mara Marketing Ltd		37%
174	The New Zealand College of Massage		55%	173	Bay of Plenty College of Homeopathy		37%
175	Ruben Blades Hairdressing Academy		55%	174	Tumahaurangi Trust		35%
176	Polyethnic Institute of Studies		55%	175	Framework Solutions Ltd		35%
177	Bay of Plenty College of Homeopathy		54%	176	Plant and Food Research		33%
178	Elliott Hairdressing Training Centre		54%	177	Stotts Cengage Education		33%
179	Metro Training Services Limited		53%	178	Crown Institute of Studies		32%
180	Computer Power Institute		53%	179	ILP Education & Training Ltd		31%
181	Royal Business College		52%	180	Practical Education Institute Ltd		29%
182	Winters the School of Hairdressing		52%	181	Sir Edmund Hillary Outdoor Pursuits		26%
183	Practical Education Institute Ltd		49%	182	Target Education		25%
184	Gestalt Institute of NZ		49%	183	The NZ School of Travel & Tourism		25%
185	Te Roopu a lwi o Te Arawa		48%	184	New Zealand College of Chiropractic		22%
186	Te Whare Wananga O Te Pihopatanga		48%	185	Ellipse Institute		21%
187	Plant and Food Research		47%	186	Ecumenical Board of Theological Studies		19%
188	The Hairdressing Academy Ltd		47%	187	Institute of Applied Learning Limited		18%
189	Framework Solutions Ltd		43%	188	Learning Post Limited		17%
190	Learning Post Limited		42%	189	Auckland College of Classical Homeopathy		17%
191	ILP Education & Training Ltd		42%	190	Education & Training Consultants		15%
192	Crown Institute of Studies		39%	191	Whitireia Performing Arts Company		14%

education organisation in the following year.				
			Median:	66%
	172	Aromaflex International Aromatherapy Sch		40%
	173	Wellington Catholic Education Centre		39%
	174	Winters the School of Hairdressing		38%
	175	Institute of Applied Learning Limited		36%
	176	ILP Education & Training Ltd		35%
	177	Ecumenical Board of Theological Studies		35%
	179	Naturopathic College of N Z Ltd		33%
	180	Ruben Blades Hairdressing Academy		33%
	181	The Professional Bar & Restaurant School		33%
	182	Pathways College of Bible & Mission		32%
	183	EOS Computer Training Limited		31%
	184	Patrick's Hairdressing Training School		30%
	185	Stotts Cengage Education		29%
	186	The College of Future Learning NZ		25%
	187	Practical Education Institute Ltd		25%
	188	Success Maker Education Centre		23%
	189	Framework Solutions Ltd		21%
	190	Auckland College of Classical Homeopathy		20%
	191	Directions Appearance Technology Trng		20%
	192	Target Education		20%
	193	Occupational Safety Management (NZ) Ltd		19%

How to read the graphs: 00% 00 Lorem ipsum Organisation Percentage

Disclaimer: The results in this report are generated from data submitted by Tertiary Education Organisations. While efforts have been made to verify the information, the Tertiary Education Commission does not attest to the accuracy or completeness of the results

Report Name: Polyethnic Institute of Studies Date Effective: 1 September, 2010 Report Version: 3

Page Title: Comparative Educational Performance Date/Time Created: 03/09/2010 - 16:45



## **Polyethnic Institute of Studies**

Organisation Type: Private Training Establishment Year: 2009



This measure shows the proportion of courses in a given year that are successfully completed.

	Median	: 74%
193	Stotts Cengage Education	33%
194	Chubb New Zealand Limited	33%
195	Institute of Applied Learning Limited	31%
196	Advanced Training Academy Limited	26%
197	Mara Marketing Ltd	21%
199	Directions Appearance Technology Trng	0%



This measure shows the proportion of students in a given year who complete a qualification.

		Median:	71%
19	92	International College of Auckland	10%
19	93	Te Whare Wananga O Te Pihopatanga	3%
19	94	Directions Appearance Technology Trng	0%
19	94	New Zealand Career College (2010) Ltd	0%
19	94	Occupational Safety Management (NZ) Ltd	0%
19	94	Tipu Ora Charitable Trust	0%



This measure shows the proportion of students in a given year who progress to study at a higher level after completing a qualification at levels 1 - 4.



This measure shows the proportion of students in a given year that complete a qualification or re-enrol at the same tertiary education organisation in the following year.

	Media	n: 66%
195	Learning Post Limited	17%
196	The NZ School of Travel & Tourism	17%
197	International College of Auckland	17%
198	Plant and Food Research	13%
199	Beauty Therapy College of New Zealand	0%
199	ITTI Limited	0%
199	New Zealand Career College 2008 Ltd	0%
199	New Zealand Institute of Education	0%
199	NZ College of Early Childhood Education	0%
199	School of Business Limited	0%

How to read the graphs: 00% 00 Lorem ipsum Organisation Percentage

Disclaimer: The results in this report are generated from data submitted by Tertiary Education Organisations. While efforts have been made to verify the information, the Tertiary Education Commission does not attest to the accuracy or completeness of the results

Report Name: Polyethnic Institute of Studies Date Effective: 1 September, 2010 Report Version: 3 Date/Time Created: 03/09/2010 - 16:45