

All Private Training Establishments

Year: 2009



*Information not available at this level

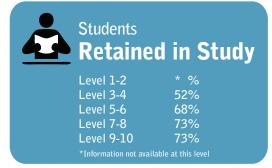
This measure shows the proportion of courses in a given year that are successfully completed.



This measure shows the proportion of students in a given year who complete a qualification.



This measure shows the proportion of students in a given year who progress to study at a higher level after completing a qualification at levels 1-4.



This measure shows the proportion of students in a given year who complete a qualification or re-enrol at the same tertiary education organisation in the following year.

About Private Training Establishments

The TEC funds 199 individual Private Training Establishments through its Student Achievement Component fund. These organisations range in size from those receiving funding for fewer than 20 to those receiving funding for over 1,500 equivalent full-time student places. The details in this document are only about Student Achievement Component funded provision.

In many cases, Private Training Establishments also receive other TEC or Government funding. This, along with the differences in size means that meaningful comparison between Private Training Establishments can be difficult.

The type of students at a specific Private Training Establishment will influence its performance as well as the quality of the provision. For example, part-time and extra-mural students often have work or family commitments and cannot devote as much time and energy to their studies. They may also have different study goals.

Government expectations of Private Training Establishments

The Government expects Private Training Establishments to:

- Enable students to complete high-quality qualifications that lead to employment or higher-level education
- Deliver tailored learning opportunities, such as marae and iwibased provision and Pasifika learning environments
- Provide specialised qualifications and training

Tertiary Education Strategy

The Tertiary Education Strategy calls for better performance from the tertiary education sector as well as raising achievement for all learners under 25, and for Māori and Pacific learners.

Context	
Number of students in total:	47,715
Number of equivalent full- time student places:	27,878

Student ethnicity*		Level of study	
European	52%	Level 1-2	0%
Māori	26%	Level 3-4	58%
Pacific	17%	Level 5-6	28%
Asian	11%	Level 7-8	11%
Other	4%	Level 9-10	1%

^{*}Total may exceed 100% as some students identify with more than one ethnicity.

Disclaimer: The results in this report are generated from data submitted by Tertiary Education Organisations. While efforts have been made to verify the information, the Tertiary Education Commission does not attest to the accuracy or completeness of the results.

Report Version: 3 Date Effective: 21 August, 2010



Whitecliffe College of Arts and Design

Organisation Type: Private Training Establishment Year: 2009



This measure shows the proportion of courses in a given year that are successfully completed.

406



This measure shows the proportion of students in a given year who complete a qualification.



This measure shows the proportion of students in a given year who progress to study at a higher level after completing a qualification at levels 1 - 4.



This measure shows the proportion of students in a given year that complete a qualification or re-enrol at the same tertiary education organisation in the following year.

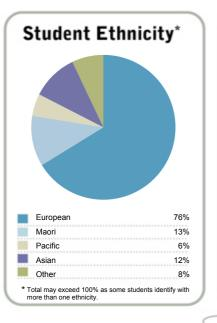
Context

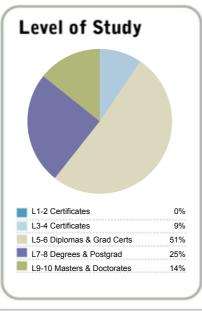
Students:

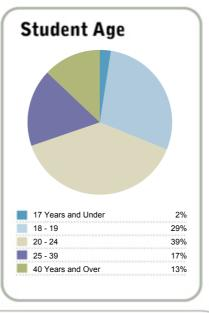
EFTS*: 364

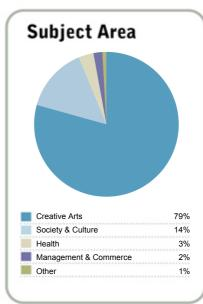
Further information about student characteristics may be available on the organisation's website.

* Number of equivalent full time students.









PO Box 8192 Parnell

Contacts

Parnell AUCKLAND 1150 New Zealand 09 309 5970

www.whitecliffe.ac.nz

Disclaimer: The results in this report are generated from data submitted by Tertiary Education Organisations. While efforts have been made to verify the information, the Tertiary Education Commission does not attest to the accuracy or completeness of the results.

Report Name: Whitecliffe College of Arts and Design

Report Version: 3

Date Effective: 1 September, 2010

Page Title: Educational Performance & Contextual Information



Whitecliffe College of Arts and Design

Organisation Type: Private Training Establishment Year: 2009



This measure shows the proportion of courses in a given year that are successfully completed.



Completion of Qualifications

This measure shows the proportion of students in a given year who complete a qualification.



Median: 71%

Student Progression to Higher Level Study

This measure shows the proportion of students in a given year who progress to study at a higher level after completing a qualification at levels 1 - 4.



This measure shows the proportion of students in a given year that complete a qualification or re-enrol at the same tertiary education organisation in the following year.

		Median:	74%	
1	EDENZ Colleges Ltd		100%	
1	Manaakitanga Aotearoa Charitable Trust		100%	
5	South Pacific Bible College		99%	
6	Land Based Training Ltd		98%	
7	Tipu Ora Charitable Trust		98%	
8	College of Law New Zealand Limited		98%	
9	Eastwest College of Intercultural Studie		97%	
10	Peter Minturn Goldsmith School Limited		97%	
11	New Zealand College of Chiropractic		97%	
12	NZ Training Centre		97%	
13	NZ School of Outdoor Studies Limited		96%	
14	The New Zealand Film & Television School		95%	
15	Occupational Safety Management (NZ) Ltd		95%	
16	South Seas Film and Television School		94%	
17	Rangi Ruru Early Childhood College		93%	
18	Blueprint Centre For Learning		93%	
19	Air New Zealand Ltd (People Devt & Trng)		92%	
20	Mr Barber Ltd		92%	
21	NZ Inst of Electrolysis & Beauty Therapy		92%	
22	ACTS Auckland City Training School		92%	
23	Good Shepherd College - Te Hepara Pai		92%	

		wicdian.	7 1 70
1	Action Adventure		100%
1	Agribusiness Training Limited		100%
1	Air New Zealand Ltd (People Devt & Trng)		100%
1	AMES Training & Resource Centre Limited		100%
1	Ardmore Flying School Ltd		100%
1	Carey Baptist College		100%
1	EDENZ Colleges Ltd		100%
1	Horowhenua Learning Centre		100%
1	Land Based Training Ltd		100%
1	Mahurangi Technical Institute		100%
1	NZ College of Early Childhood Education		100%
1	NZ School of Acupuncture & TCM		100%
1	Pacific Intl Hotel Mgmt School		100%
1	South Pacific Bible College		100%
1	Taranaki Educare Training Trust		100%
1	The Learning Connexion Ltd		100%
1	Trade Education		100%
1	Trinity Methodist Theological College		100%
1	Whitecliffe College of Arts and Design		100%
21	AIS St Helens		99%
22	Pathways College of Bible & Mission		99%

1	Pacific Training Institute	100%
1	Peter Minturn Goldsmith School Limited	100%
3	AMES Training & Resource Centre Limited	85%
4	Manaakitanga Aotearoa Charitable Trust	83%
5	Hungry Creek Art And Crafts School	73%
6	Natcoll Design Technology	71%
7	Whitecliffe College of Arts and Design	69%
8	Hair to Train	67%
8	Palmerston North School of Design	67%
10	Alphacrucis Limited	66%
11	New Zealand Tertiary College	65%
12	Learning Post Limited	62%
13	Martin-Hautus Pacific Peoples Inst	60%
14	Taranaki Educare Training Trust	57%
15	Te Wananga Takiura	56%
16	International Travel College of NZ	53%
17	Sir George Seymour College	50%
18	AIS St Helens	50%
18	Laidlaw College	50%
18	Te Kura Motuhake O Te Ataarangi	50%
21	Fairview Educational Services Limited	47%

	Me	edian:	669
1	Manaakitanga Aotearoa Charitable Trust		100%
1	RuralTec Ltd		100%
1	Taranaki Educare Training Trust		100%
5	Trade Education		97%
6	The New Zealand Film & Television School		96%
7	Elliott Hairdressing Training Centre		96%
8	Peter Minturn Goldsmith School Limited		95%
9	Air New Zealand Ltd (People Devt & Trng)		94%
10	EDENZ Colleges Ltd		94%
11	Faith Bible College		93%
12	Excel Ministries Schl of Performing Arts		92%
13	South Pacific Bible College		92%
14	The New Zealand School of Radio		91%
15	South Seas Film and Television School		91%
16	Wellington School of Beauty 2005 Ltd		90%
17	New Zealand College of Chiropractic		90%
18	Computer Power Institute		89%
19	Te Kura Motuhake O Te Ataarangi		88%
20	Sir Edmund Hillary Outdoor Pursuits		88%
21	Blueprint Centre For Learning		87%
22	College of Law New Zealand Limited		87%

How to read the graphs:

00 Lorem ipsum 00%

Organisation Percentage

Disclaimer: The results in this report are generated from data submitted by Tertiary Education Organisations. While efforts have been made to verify the information, the Tertiary Education Commission does not attest to the accuracy or completeness of the results.

Report Name: Whitecliffe College of Arts and Design

Report Version: 3 Page Title: Comparative Educational Performance Date/Time Created: 03/09/2010 - 16:43



Whitecliffe College of Arts and Design

Organisation Type: Private Training Establishment Year: 2009



This measure shows the proportion of courses in a given year that are successfully completed.



Completion of **Qualifications**

This measure shows the proportion of students in a given year who complete a qualification.



Student Progression to **Higher Level Study**

This measure shows the proportion of students in a given year who progress to study at a higher level after completing a qualification at levels 1 - 4.



This measure shows the proportion of students in a given year that complete a qualification or re-enrol at the same tertiary education organisation in the following year.

		Median:	74%
24	New Zealand College of Chinese Medicine		91%
25	Pacific Intl Hotel Mgmt School		91%
26	New Zealand Institute of Education 2007		91%
27	Te Ata Hou Trust		90%
28	Kyrewood Equestrian Centre		90%
29	Sir Edmund Hillary Outdoor Pursuits		90%
30	Carey Baptist College		90%
31	Advance Training Centres Limited		90%
32	Travel Careers and Training Limited		89%
33	Alpha Training and Development Centre		89%
34	Mahurangi Technical Institute		89%
35	Airways Training Centre		88%
36	ACE Training Limited		88%
37	Ellipse Institute		88%
38	WellCare Education Ltd		88%
39	The New Zealand School of Radio		88%
40	New Zealand Tertiary College		87%
41	Design and Arts College of New Zealand		87%
42	Sir George Seymour College		87%
43	Whitecliffe College of Arts and Design		86%
44	National School of Aesthetics		86%

	ı	Median:	71%
23	Manaakitanga Aotearoa Charitable Trust		98%
24	Mr Barber Ltd		98%
25	The New Zealand Film & Television School		98%
26	NZ Inst of Electrolysis & Beauty Therapy		96%
27	RuralTec Ltd		95%
28	Nelson Technical Institute Ltd		94%
29	New Zealand School of Education Limited		94%
30	Design and Arts College of New Zealand		94%
31	Corporate Academy Group		93%
32	Blueprint Centre For Learning		93%
33	Lifeway College		93%
34	Kyrewood Equestrian Centre		93%
35	Eastwest College of Intercultural Studie		92%
36	ACTS Auckland City Training School		92%
37	New Zealand Radio Training School		92%
38	Phlair International College		91%
39	South Seas Film and Television School		91%
40	International Pacific College		90%
41	WellCare Education Ltd		89%
42	Faith Bible College		89%
43	Elliott Hairdressing Training Centre		89%

,	22	Design and Arts College of New Zealand	44%
,	24	ATC New Zealand	42%
	25	Rapu Ki Rua Institute	42%
	26	Academy of Diving Trust	42%
	27	Ministry Training College of NZ	41%
,	28	BEST Pacific Institute of Education	40%
,	29	Mara Marketing Ltd	40%
	30	New Zealand Welding School	39%
	31	Servilles Academy of Hairdressing	39%
,	32	NZ Institute of Sport	38%
,	33	Agriculture New Zealand	38%
,	34	Cut Above Academy	36%
	35	Turanga Ararau	34%
	36	New Zealand Management Academies Ltd	34%
	37	Workforce Development Limited	34%
,	38	Advance Training Centres Limited	33%
,	38	Education & Training Consultants	33%
	38	The Professional Bar & Restaurant School	33%
	42	Academy New Zealand - Group	33%
	43	Waikato School of Hairdressing Limited	32%
	44	Training For You Ltd	31%

		Median:	66%
23	Pacific Intl Hotel Mgmt School		86%
25	Sir George Seymour College		86%
26	Corporate Academy Group		86%
27	The Hairdressing College		85%
28	AMES Training & Resource Centre Limited		85%
29	Samala Robinson Academy		85%
30	Wellington Nannies College Limited		85%
31	New Zealand College of Chinese Medicine		85%
32	Rangi Ruru Early Childhood College		85%
33	Natcoll Design Technology		84%
34	Travel Careers and Training Limited		84%
35	New Zealand Tertiary College		84%
36	Ardmore Flying School Ltd		84%
36	New Zealand Skydiving School Ltd		84%
38	NZ School of Acupuncture & TCM		84%
39	International Pacific College		83%
39	NZ Training Centre		83%
41	Media Design School Limited		83%
42	CPS Training		83%
43	Horowhenua Learning Centre		82%
44	Kyrewood Equestrian Centre		82%

How to read the graphs:

00 Lorem ipsum 00%

Organisation Percentage

Disclaimer: The results in this report are generated from data submitted by Tertiary Education Organisations. While efforts have been made to verify the information, the Tertiary Education Commission does not attest to the accuracy or completeness of the results.

Report Name: Whitecliffe College of Arts and Design

Report Version: 3 Page Title: Comparative Educational Performance Date/Time Created: 03/09/2010 - 16:43



Whitecliffe College of Arts and Design

Organisation Type: Private Training Establishment Year: 2009



This measure shows the proportion of courses in a given year that are successfully completed.



Completion of Qualifications

This measure shows the proportion of students in a given year who complete a qualification.



Student Progression to Higher Level Study

This measure shows the proportion of students in a given year who progress to study at a higher level after completing a qualification at levels 1 - 4.



This measure shows the proportion of students in a given year that complete a qualification or re-enrol at the same tertiary education organisation in the following year.

		Median:	74%			Median:	71%	
45	Whitireia Performing Arts Company		86%	44	International College of Camille		89%	45
46	New Zealand Radio Training School		86%	45	Peter Minturn Goldsmith School Limited		88%	46
47	Porse ECE Training (NZ) Ltd		86%	45	The New Zealand School of Radio		88%	47
48	Solomon Group		86%	47	New Zealand Career College Limited		87%	48
49	Excel Ministries Schl of Performing Arts		86%	48	The Hairdressing College		87%	49
50	North Shore International Academy		85%	49	College of Law New Zealand Limited		86%	50
51	Queenstown Resort College		85%	50	National School of Aesthetics		86%	51
52	Bethlehem Tertiary Institute		85%	51	Waikato Centre for Herbal Medicine Ltd		86%	52
53	NZ School of Acupuncture & TCM		85%	52	Solomon Group		86%	53
54	South Pacific College of Natural Therapy		85%	53	Community Colleges New Zealand Ltd		85%	55
55	Wellington Nannies College Limited		84%	54	ACE Training Limited		85%	56
56	New Zealand Institute of Fashion Tech		84%	55	Ashton Warner Nanny Academy		84%	57
57	Faith Bible College		83%	56	Te Ata Hou Trust		83%	58
58	Pathways College of Bible & Mission		83%	57	Airways Training Centre		83%	59
59	Taranaki Educare Training Trust		83%	58	Tectra Limited		83%	60
60	Phlair International College		82%	59	Porse ECE Training (NZ) Ltd		83%	61
61	Ashton Warner Nanny Academy		82%	60	Rangi Ruru Early Childhood College		83%	61
62	Te Wananga Takiura		82%	61	Media Design School Limited		82%	61
63	Academy New Zealand - Group		82%	62	Wellington Nannies College Limited		82%	61
64	Aperfield Montessori Trust		82%	63	Academy New Zealand - Group		82%	65
65	Canterbury College of Natural Medicine		82%	64	Alpha Training and Development Centre		82%	65

	Wedan	. 2070
45	ACTS Auckland City Training School	31%
46	New Zealand Institute of Fashion Tech	31%
47	Going Places	31%
48	Winters the School of Hairdressing	30%
49	Advanced Training Academy Limited	29%
50	Practical Education Institute Ltd	29%
51	Anamata	29%
52	Action Adventure	28%
53	Phlair International College	28%
55	Quality Education	28%
56	Excel Ministries Schl of Performing Arts	27%
57	Corporate Academy Group	27%
58	Agribusiness Training Limited	26%
59	Waikato Institute of Education	26%
60	EOS Computer Training Limited	26%
61	Directions Appearance Technology Trng	25%
61	IT Training Limited	25%
61	Metro Training Services Limited	25%
61	The New Zealand School of Radio	25%
65	Naturopathic College of N Z Ltd	25%
65	Polyethnic Institute of Studies	25%

	Median	: 66%
44	Land Based Training Ltd	82%
44	NZ Inst of Electrolysis & Beauty Therapy	82%
47	Whitecliffe College of Arts and Design	82%
48	Queenstown Resort College	82%
49	Advanced Training Academy Limited	81%
50	Eastwest College of Intercultural Studie	81%
51	The Nanny Centre New Zealand Limited	81%
52	Academy New Zealand - Group	80%
53	ACE Training Limited	80%
54	Design and Arts College of New Zealand	80%
55	Lotus Holistic Centre	80%
56	New Zealand Radio Training School	79%
57	Ministry Training College of NZ	78%
58	National School of Aesthetics	78%
59	New Zealand School of Education Limited	78%
60	Phlair International College	78%
61	Ashton Warner Nanny Academy	78%
62	Agriculture New Zealand	78%
63	Tipu Ora Charitable Trust	77%
64	Gestalt Institute of NZ	76%
65	Hungry Creek Art And Crafts School	75%

How to read the graphs:

00 Lorem ipsum 00%
Organisation Percentage

Disclaimer: The results in this report are generated from data submitted by Tertiary Education Organisations. While efforts have been made to verify the information, the Tertiary Education Commission does not attest to the accuracy or completeness of the results.

Report Name: Whitecliffe College of Arts and Design

Report Version: 3 Page Title: Comparative Educational Performance Date/Time Created: 03/09/2010 - 16:43



Whitecliffe College of Arts and Design

Organisation Type: Private Training Establishment Year: 2009



This measure shows the proportion of courses in a given year that are successfully completed.



Completion of Qualifications

This measure shows the proportion of students in a given year who complete a qualification.



Student Progression to Higher Level Study

This measure shows the proportion of students in a given year who progress to study at a higher level after completing a qualification at levels 1 - 4.



This measure shows the proportion of students in a given year that complete a qualification or re-enrol at the same tertiary education organisation in the following year.

		Median:	74%			Median:	71%
66	Ardmore Flying School Ltd		82%	65	Sir George Seymour College		82%
67	Techtorium NZ Institute of Info Tech		81%	66	Rapu Ki Rua Institute		81%
68	Samala Robinson Academy		81%	67	Samala Robinson Academy		81%
69	Horowhenua Learning Centre		81%	68	Excel Ministries Schl of Performing Arts		80%
70	Taruna College		81%	69	Netcor Campus (NZ Education & Tourism)		80%
71	Media Design School Limited		81%	70	Eastbay Rural Ed Activities Prog (REAP)		80%
72	Wellpark College of Natural Therapies		80%	71	Advance Training Centres Limited		80%
73	Corporate Academy Group		80%	72	The New Zealand College of Massage		80%
74	Tectra Limited		80%	73	Hungry Creek Art And Crafts School		80%
75	Pacific Training Institute		80%	74	Ministry Training College of NZ		80%
76	AMES Training & Resource Centre Limited		80%	75	The College of Future Learning NZ		79%
77	Agriculture New Zealand		79%	76	Taruna College		79%
78	DAS Training Solutions Limited		79%	77	Training For You Ltd		78%
79	Lotus Holistic Centre		79%	78	New Zealand Tertiary College		78%
80	AIS St Helens		79%	79	Computer Power Institute		78%
81	Hungry Creek Art And Crafts School		79%	80	Natcoll Design Technology		77%
82	Freelance Animation School Limited		79%	81	New Zealand Institute of Fashion Tech		77%
83	Laidlaw College		79%	82	Travel Careers and Training Limited		77%
84	Sues Unlimited		78%	83	New Zealand Institute of Education 2007		76%
85	New Zealand School of Education Limited		78%	84	Hair to Train		76%
86	Academy of Diving Trust		78%	85	Agriculture New Zealand		76%

	ME	uian.	20%
67	Tectra Limited		24%
68	Quantum Learning NZ Ltd		23%
69	Aronui Technical Training Centre		22%
70	Northern Business College (Head Office)		22%
71	Raffles College of Design and Commerce		21%
72	The Hairdressing College		21%
73	Sir Edmund Hillary Outdoor Pursuits		21%
74	National College of Security Personnel		20%
74	Solomon Group		20%
74	The Hairdressing Academy Ltd		20%
78	Avonmore Tertiary Academy		19%
79	The Nanny Centre New Zealand Limited		19%
80	Electec National College of Technology		18%
80	Te Ata Hou Trust		18%
82	EDENZ Colleges Ltd		17%
83	Ashton Warner Nanny Academy		17%
83	Eastbay Rural Ed Activities Prog (REAP)		17%
85	RuralTec Ltd		16%
86	Mahurangi Technical Institute		16%
87	Stotts Cengage Education		16%
88	DAS Training Solutions Limited		16%

		Median:	66%
66	South Pacific College of Natural Therapy		75%
67	Alpha Training and Development Centre		75%
68	Porse ECE Training (NZ) Ltd		75%
69	Mr Barber Ltd		75%
70	WellCare Education Ltd		74%
71	NZ School of Food & Wine		74%
72	Canterbury College of Natural Medicine		74%
73	BEST Pacific Institute of Education		73%
74	Academy of Diving Trust		73%
75	NZ Graduate School of Education		72%
76	AIS St Helens		72%
77	Lifeway College		72%
78	Wellpark College of Natural Therapies		72%
79	Netcor Campus (NZ Education & Tourism)		72%
80	Headquarters Hairdressing Academy		71%
81	Vineyard College		71%
82	Northern Business College (Head Office)		71%
83	Mahurangi Technical Institute		71%
84	Carey Baptist College		71%
85	Turanga Ararau		70%
86	NZ College of Early Childhood Education		70%

How to read the graphs: 00% 00 Lorem ipsum Organisation Percentage

Disclaimer: The results in this report are generated from data submitted by Tertiary Education Organisations. While efforts have been made to verify the information, the Tertiary Education Commission does not attest to the accuracy or completeness of the results

Report Name: Whitecliffe College of Arts and Design

Date Effective: 1 September, 2010 Report Version: 3 Page Title: Comparative Educational Performance

Date/Time Created: 03/09/2010 - 16:43



Whitecliffe College of Arts and Design

Organisation Type: Private Training Establishment Year: 2009



This measure shows the proportion of courses in a given year that are successfully completed.



Completion of Qualifications

This measure shows the proportion of students in a given year who complete a qualification.



Student Progression to Higher Level Study

This measure shows the proportion of students in a given year who progress to study at a higher level after completing a qualification at levels 1 - 4.



This measure shows the proportion of students in a given year that complete a qualification or re-enrol at the same tertiary education organisation in the following year.

		Median:	74%			Median:	71%
87	Anamata		78%	86	The Nanny Centre New Zealand Limited		75%
88	Ministry Training College of NZ		78%	87	NZ School of Outdoor Studies Limited		75%
89	Rapu Ki Rua Institute		77%	88	New Zealand Management Academies Ltd		75%
90	Hair to Train		77%	89	DAS Training Solutions Limited		75%
91	Lifeway College		77%	90	Aromaflex International Aromatherapy Sch		74%
92	Premier Hairdressing College		77%	91	New Zealand College of Chinese Medicine		74%
93	RuralTec Ltd		77%	92	South Pacific College of Natural Therapy		74%
94	NZ College of Early Childhood Education		77%	93	Premier Hairdressing College		73%
95	Martin-Hautus Pacific Peoples Inst		76%	94	Vineyard College		73%
96	Natcoll Design Technology		76%	95	Turanga Ararau		73%
97	Electec National College of Technology		76%	96	Auckland Hotel & Chefs Training School		72%
98	MSL Training Limited		76%	97	Aronui Technical Training Centre		72%
99	ATC New Zealand		75%	98	Aperfield Montessori Trust		72%
100	Community Colleges New Zealand Ltd		75%	99	MSL Training Limited		71%
101	Aronui Technical Training Centre		74%	100	Electec National College of Technology		71%
102	Agribusiness Training Limited		74%	101	Academy of Diving Trust		71%
103	Alphacrucis Limited		74%	102	Headquarters Hairdressing Academy		70%
104	NZ Institute of Sport		74%	103	NZ Graduate School of Education		70%
105	The Learning Connexion Ltd		74%	104	NZ School of Food & Wine		70%
106	Raffles College of Design and Commerce		74%	105	Sues Unlimited		70%
107	Palmerston North School of Design		74%	106	International Travel College of NZ		69%

,			wicalan.	2070
Ď	89	Vineyard College		16%
Ď	90	Adventure Education Limited		15%
Ď	91	Aromaflex International Aromatherapy Sch		14%
Ď	91	Crown Institute of Studies		14%
Ď	91	Institute of Applied Learning Limited		14%
Ď	94	The New Zealand College of Massage		14%
Ď	95	Occupational Safety Management (NZ) Ltd		14%
Ď	96	Horowhenua Learning Centre		14%
Ď	97	Headquarters Hairdressing Academy		13%
Ď	97	NZ School of Food & Wine		13%
Ď	99	Tipu Ora Charitable Trust		13%
Ď	100	Lifeway College		13%
Ď	100	Te Roopu a lwi o Te Arawa		13%
Ď	102	MSL Training Limited		12%
Ď	103	Waikato Institute for Leisure & Sport		12%
Ď	104	New Zealand Institute of Education 2007		12%
Ď	105	Netcor Campus (NZ Education & Tourism)		11%
Ď	106	Auckland Hotel & Chefs Training School		11%
Ď	106	Wellington Nannies College Limited		11%
Ď	108	Ag Challenge Ltd		11%
Ď	109	Samala Robinson Academy		11%

		Median:	66%
87	Aronui Technical Training Centre		70%
88	Te Wananga Takiura		70%
89	Rapu Ki Rua Institute		70%
90	New Zealand Institute of Fashion Tech		69%
91	Taruna College		69%
92	Northland Hairdressing Training School		68%
93	The New Zealand College of Massage		67%
94	Bethlehem Tertiary Institute		67%
95	Hair to Train		67%
96	G and H Training Limited		67%
97	Freelance Animation School Limited		67%
98	Cut Above Academy		67%
98	Solomon Group		67%
100	NZ School of Outdoor Studies Limited		66%
101	New Zealand Institute of Education 2007		66%
102	Electec National College of Technology		66%
103	International Travel College of NZ		66%
104	New Zealand Career College Limited		65%
105	Fairview Educational Services Limited		65%
106	Laidlaw College		65%
107	ATC New Zealand		65%

How to read the graphs:								
00	Lorem ipsum	00%						
	Organisation	Percentage						

Disclaimer: The results in this report are generated from data submitted by Tertiary Education Organisations. While efforts have been made to verify the information, the Tertiary Education Commission does not attest to the accuracy or completeness of the results

Report Name: Whitecliffe College of Arts and Design

Date Effective: 1 September, 2010 Report Version: 3 Page Title: Comparative Educational Performance Date/Time Created: 03/09/2010 - 16:43



Whitecliffe College of Arts and Design

Organisation Type: Private Training Establishment Year: 2009



This measure shows the proportion of courses in a given year that are successfully completed.



Completion of Qualifications

This measure shows the proportion of students in a given year who complete a qualification.



Student Progression to Higher Level Study

This measure shows the proportion of students in a given year who progress to study at a higher level after completing a



This measure shows the proportion of students in a given year that complete a qualification or re-enrol at the same tertiary

	, , ,						quali	fication at levels 1 - 4.			edu	cation organisation in the following year.		
	Median:	74%			Median:	71%			Median:	20%			Median:	66%
108	The Nanny Centre New Zealand Limited	73%	107	IT Training Limited		69%	110	Air New Zealand Ltd (People Devt & Trng)		10%	108	Workforce Development Limited		65%
109	Waikato Centre for Herbal Medicine Ltd	73%	108	NZ Institute of Sport		69%	111	Elliott Hairdressing Training Centre		10%	110	Alphacrucis Limited		64%
110	Vineyard College	73%	109	Lotus Holistic Centre		68%	112	Wellington School of Beauty 2005 Ltd		10%	111	Auckland Hotel & Chefs Training School		64%
111	Headquarters Hairdressing Academy	73%	110	Queenstown Resort College		68%	113	Porse ECE Training (NZ) Ltd		10%	112	Te Ata Hou Trust		64%
112	Eastbay Rural Ed Activities Prog (REAP)	73%	112	Cut Above Academy		67%	114	ILP Education & Training Ltd		10%	113	Eastbay Rural Ed Activities Prog (REAP)		63%
113	Elite International	73%	113	Techtorium NZ Institute of Info Tech		67%	115	Computer Power Institute		9%	114	North Shore International Academy		63%
114	NZ Graduate School of Education	72%	114	Elite International		67%	116	New Zealand Radio Training School		9%	115	International College of Camille		63%
115	International Pacific College	72%	115	BEST Pacific Institute of Education		67%	117	Travel Careers and Training Limited		8%	116	NZ Institute of Sport		62%
116	Auckland Hotel & Chefs Training School	72%	116	Northland Hairdressing Training School		67%	118	North Shore International Academy		8%	117	DAS Training Solutions Limited		62%
117	Turanga Ararau	72%	116	Te Kura Motuhake O Te Ataarangi		67%	119	Mr Barber Ltd		8%	118	ACTS Auckland City Training School		62%
118	Education & Training Consultants	72%	118	Te Wananga Whare Tapere O Takitimu		67%	120	Ruben Blades Hairdressing Academy		7%	119	Servilles Academy of Hairdressing		62%
119	Target Education	72%	119	Maata Waka Enterprises		66%	121	G and H Training Limited		7%	120	Maata Waka Enterprises		62%
120	Ag Challenge Ltd	72%	120	New Zealand Welding School		66%	122	Taruna College		7%	121	Avonmore Tertiary Academy		61%
121	New Zealand Management Academies Ltd	72%	121	Quantum Learning NZ Ltd		66%	123	Ellipse Institute		7%	122	New Zealand Management Academies Ltd		61%
122	International College of Camille	71%	122	Alphacrucis Limited		65%	124	WellCare Education Ltd		6%	123	SAE Institute		61%
123	Wellington Catholic Education Centre	71%	123	Servilles Academy of Hairdressing		64%	125	Northland Hairdressing Training School		6%	124	Martin-Hautus Pacific Peoples Inst		61%
124	Te Wananga Whare Tapere O Takitimu	71%	124	Adventure Education Limited		63%	126	Premier Hairdressing College		6%	125	Education & Training Consultants		60%
125	SAE Institute	71%	125	Anamata		63%	127	Chubb New Zealand Limited		5%	126	Waikato Centre for Herbal Medicine Ltd		60%
126	New Zealand Career College Limited	71%	126	Pacific Training Institute		62%	128	Framework Solutions Ltd		5%	127	Premier Hairdressing College		60%
127	IT Training Limited	71%	127	SAE Institute		62%	129	New Zealand College of Chinese Medicine		5%	128	Ellipse Institute		60%
128	New Zealand Career College (2010) Ltd	71%	128	Canterbury College of Natural Medicine		62%	130	Community Colleges New Zealand Ltd		4%	129	Elite International		60%

How to read the graphs: 00% 00 Lorem ipsum Organisation Percentage

Disclaimer: The results in this report are generated from data submitted by Tertiary Education Organisations. While efforts have been made to verify the information, the Tertiary Education Commission does not attest to the accuracy or completeness of the results

Report Name: Whitecliffe College of Arts and Design

Date Effective: 1 September, 2010 Report Version: 3 Page Title: Comparative Educational Performance

Date/Time Created: 03/09/2010 - 16:43



Whitecliffe College of Arts and Design

Organisation Type: Private Training Establishment Year: 2009



This measure shows the proportion of courses in a given year that are successfully completed.



Completion of **Qualifications**

This measure shows the proportion of students in a given year who complete a qualification.



Student Progression to **Higher Level Study**

This measure shows the proportion of students in a given year who progress to study at a higher level after completing a qualification at levels 1 - 4.



This measure shows the proportion of students in a given year that complete a qualification or re-enrol at the same tertiary education organisation in the following year.

		Median:	74%		Med	ian:	71%
129	Cut Above Academy		71%	129	Polyethnic Institute of Studies		61%
130	Tumahaurangi Trust		71%	130	G and H Training Limited		61%
131	G and H Training Limited		70%	131	National College of Security Personnel		61%
132	CPS Training		70%	132	Laidlaw College		61%
133	Northland Hairdressing Training School		69%	133	CPS Training		60%
134	Ecumenical Board of Theological Studies		69%	133	Palmerston North School of Design		60%
135	The College of Future Learning NZ		69%	135	Quality Education		59%
136	Netcor Campus (NZ Education & Tourism)		69%	136	North Shore International Academy		59%
137	National College of Security Personnel		68%	137	Avonmore Tertiary Academy		59%
138	Fairview Educational Services Limited		68%	138	Fairview Educational Services Limited		58%
139	School of Business Limited		68%	139	Going Places		58%
140	NZ School of Food & Wine		68%	140	AMS Group Training		58%
141	Quantum Learning NZ Ltd		68%	141	Bethlehem Tertiary Institute		57%
142	Maata Waka Enterprises		67%	142	ATC New Zealand		56%
143	International College of Auckland		67%	143	Waikato Institute of Education		55%
144	Trade Education		67%	144	EOS Computer Training Limited		55%
146	Te Kura Motuhake O Te Ataarangi		67%	145	Ag Challenge Ltd		55%
147	The Professional Bar & Restaurant School		66%	146	Waikato School of Hairdressing Limited		55%
148	Waikato Institute for Leisure & Sport		66%	147	Raffles College of Design and Commerce		54%
149	New Zealand Welding School		66%	148	Freelance Animation School Limited		52%
150	Workforce Development Limited		66%	149	Waikato Institute for Leisure & Sport		51%

	Medi	a 11.	20%
131	Elite International		4%
132	AMS Group Training		3%
133	Alpha Training and Development Centre		0%
133	Blueprint Centre For Learning		0%
133	International College of Auckland		0%
133	International College of Camille		0%
133	Kyrewood Equestrian Centre		0%
133	Land Based Training Ltd		0%
133	National School of Aesthetics		0%
133	Nelson Technical Institute Ltd		0%
133	NZ Inst of Electrolysis & Beauty Therapy		0%
133	NZ School of Acupuncture & TCM		0%
133	NZ School of Outdoor Studies Limited		0%
133	Plant and Food Research		0%
133	School of Business Limited		0%
133	Success Maker Education Centre		0%
133	The College of Future Learning NZ		0%
133	The NZ School of Travel & Tourism		0%
133	Trade Education		0%
133	Tumahaurangi Trust		0%

		Median:	66%
130	Airways Training Centre		59%
131	Nelson Technical Institute Ltd		59%
132	Tectra Limited		59%
133	Te Whare Wananga O Te Pihopatanga		59%
134	IT Training Limited		58%
135	Waikato Institute of Education		57%
136	Training For You Ltd		57%
137	Waikato Institute for Leisure & Sport		57%
138	Waikato School of Hairdressing Limited		57%
139	Sues Unlimited		57%
140	Anamata		56%
141	Good Shepherd College - Te Hepara Pai		56%
142	New Zealand Welding School		56%
143	Bay of Plenty College of Homeopathy		55%
144	Community Colleges New Zealand Ltd		55%
145	AMS Group Training		55%
146	Pacific Training Institute		55%
147	National College of Security Personnel		53%
148	Agribusiness Training Limited		52%
149	Metro Training Services Limited		52%
150	Te Wananga Whare Tapere O Takitimu		51%

How to read the graphs:

00 Lorem ipsum 00%

Organisation Percentage

Disclaimer: The results in this report are generated from data submitted by Tertiary Education Organisations. While efforts have been made to verify the information, the Tertiary Education Commission does not attest to the accuracy or completeness of the results.

Report Name: Whitecliffe College of Arts and Design

Report Version: 3 Page Title: Comparative Educational Performance Date/Time Created: 03/09/2010 - 16:43



Whitecliffe College of Arts and Design

60%

60%

60%

59%

Organisation Type: Private Training Establishment Year: 2009



This measure shows the proportion of courses in a given year that are successfully completed

151 Servilles Academy of Hairdressing

Nelson Technical Institute Ltd

Adventure Education Limited

EOS Computer Training Limited

New Zealand Skydiving School Ltd

The NZ School of Travel & Tourism

BEST Pacific Institute of Education

International Travel College of NZ

170 Auckland College of Classical Homeopathy

171 Aromaflex International Aromatherapy Sch

Waikato Institute of Education

159 Success Maker Education Centre

Quality Education

Training For You Ltd

165 Avonmore Tertiary Academy

AMS Group Training

Action Adventure

The Hairdressing College

154 Going Places

155

157

161

168



Completion of Qualifications

This measure shows the proportion of students in a given year who complete a qualification.

Student Progression to **Higher Level Study**

This measure shows the proportion of students in a given year who progress to study at a higher level after completing a qualification at levels 1 - 4.



Students **Retained in Study**

This measure shows the proportion of students in a given year that complete a qualification or re-enrol at the same tertiary

65% Workforce Development Limited 51% 64% 151 New Zealand Skydiving School Ltd 50% 64% Wellington Catholic Education Centre 50% 64% Patrick's Hairdressing Training School 50% 64% Martin-Hautus Pacific Peoples Inst 49% 64% Ruben Blades Hairdressing Academy 64% Gestalt Institute of NZ 46% 63% Advanced Training Academy Limited 46% 63% Royal Business College 45% 63% Te Roopu a lwi o Te Arawa 45% Patrick's Hairdressing Training School 62% School of Business Limited 45% 44% 62% Metro Training Services Limited Waikato School of Hairdressing Limited 62% Good Shepherd College - Te Hepara Pai 43% 62% Chubb New Zealand Limited 42% 62% The Hairdressing Academy Ltd 42% 62% Wellpark College of Natural Therapies 40% 62% Winters the School of Hairdressing 40%

Success Maker Education Centre

The Professional Bar & Restaurant School

Te Wananga Takiura

NZ Training Centre

education organisation in the following year.				
			Median:	66
	151	Palmerston North School of Design		50%
	152	The Learning Connexion Ltd		50%
	153	Polyethnic Institute of Studies		48%
	154	Action Adventure		48%
	155	Advance Training Centres Limited		46%
	156	Crown Institute of Studies		46%
	157	Royal Business College		449
	157	Te Roopu a Iwi o Te Arawa		44%
	159	Raffles College of Design and Commerce		44%
	160	Chubb New Zealand Limited		43%
	161	Going Places		43%
	162	Aperfield Montessori Trust		43%
	162	The Hairdressing Academy Ltd		43%
	164	Ag Challenge Ltd		43%
	165	Mara Marketing Ltd		43%
	166	Techtorium NZ Institute of Info Tech		42%
	167	Tumahaurangi Trust		42%
	168	Quality Education		419
	169	MSL Training Limited		419
	170	Quantum Learning NZ Ltd		40%
	171	Adventure Education Limited		40%

How to read the graphs: 00% 00 Lorem ipsum Organisation Percentage

39%

39%

39%

38%

Disclaimer: The results in this report are generated from data submitted by Tertiary Education Organisations. While efforts have been made to verify the information, the Tertiary Education Commission does not attest to the accuracy or completeness of the results

Report Name: Whitecliffe College of Arts and Design Date/Time Created: 03/09/2010 - 16:43

Report Version: 3 Page Title: Comparative Educational Performance



Whitecliffe College of Arts and Design

Organisation Type: Private Training Establishment Year: 2009



This measure shows the proportion of courses in a given year that are successfully completed.



Completion of Qualifications

This measure shows the proportion of students in a given year who complete a qualification.



Student Progression to Higher Level Study

This measure shows the proportion of students in a given year who progress to study at a higher level after completing a qualification at levels 1 - 4.



Students Retained in Study

This measure shows the proportion of students in a given year that complete a qualification or re-enrol at the same tertiary education organisation in the following year.

		Median:	66%
172	Aromaflex International Aromatherapy Sch		40%
173	Wellington Catholic Education Centre		39%
174	Winters the School of Hairdressing		38%
175	Institute of Applied Learning Limited		36%
176	ILP Education & Training Ltd		35%
177	Ecumenical Board of Theological Studies		35%
179	Naturopathic College of N Z Ltd		33%
180	Ruben Blades Hairdressing Academy		33%
181	The Professional Bar & Restaurant School		33%
182	Pathways College of Bible & Mission		32%
183	EOS Computer Training Limited		31%
184	Patrick's Hairdressing Training School		30%
185	Stotts Cengage Education		29%
186	The College of Future Learning NZ		25%
187	Practical Education Institute Ltd		25%
188	Success Maker Education Centre		23%
189	Framework Solutions Ltd		21%
190	Auckland College of Classical Homeopathy		20%
191	Directions Appearance Technology Trng		20%
192	Target Education		20%
193	Occupational Safety Management (NZ) Ltd		19%

172Naturopathic College of N Z Ltd57%171Naturopathic College of N Z Ltd38%173Trinity Methodist Theological College56%172Mara Marketing Ltd37%174The New Zealand College of Massage55%173Bay of Plenty College of Homeopathy37%175Ruben Blades Hairdressing Academy55%174Tumahaurangi Trust35%176Polyethnic Institute of Studies55%175Framework Solutions Ltd35%177Bay of Plenty College of Homeopathy54%176Plant and Food Research33%178Elliott Hairdressing Training Centre54%177Stotts Cengage Education33%179Metro Training Services Limited53%178Crown Institute of Studies32%180Computer Power Institute53%179ILP Education & Training Ltd31%181Royal Business College52%180Practical Education Institute Ltd29%182Winters the School of Hairdressing52%181Sir Edmund Hillary Outdoor Pursuits26%183Practical Education Institute Ltd49%182Target Education25%184Gestalt Institute of NZ49%183The NZ School of Travel & Tourism25%185Te Roopu a lwi o Te Arawa48%184New Zealand College of Chiropractic22%186Te Whare Wananga O Te Pihopatanga48%185Ellipse Institute21%187Plant and Food Research47%<			Median:	74%			Median:	71%
The New Zealand College of Massage 55% 173 Bay of Plenty College of Homeopathy 37% Ruben Blades Hairdressing Academy 55% 174 Tumahaurangi Trust 35% 176 Polyethnic Institute of Studies 55% 175 Framework Solutions Ltd 35% 177 Bay of Plenty College of Homeopathy 54% 176 Plant and Food Research 33% 178 Elliott Hairdressing Training Centre 54% 177 Stotts Cengage Education 33% 179 Metro Training Services Limited 53% 178 Crown Institute of Studies 32% 179 ILP Education & Training Ltd 31% 180 Computer Power Institute 53% 179 ILP Education & Training Ltd 31% 181 Royal Business College 52% 180 Practical Education Institute Ltd 29% 182 Winters the School of Hairdressing 52% 181 Sir Edmund Hillary Outdoor Pursuits 26% 183 Practical Education Institute Ltd 49% 182 Target Education 25% 184 Gestalt Institute of NZ 49% 183 The NZ School of Travel & Tourism 25% 185 Te Roopu a lwi o Te Arawa 48% 184 New Zealand College of Chiropractic 22% 186 Te Whare Wananga O Te Pihopatanga 48% 185 Ellipse Institute 187 Plant and Food Research 47% 186 Ecumenical Board of Theological Studies 19% 188 The Hairdressing Academy Ltd 47% 187 Institute of Applied Learning Limited 18% 189 Framework Solutions Ltd 42% 189 Auckland College of Classical Homeopathy 17% 180 Learning Post Limited 17% 180 Ecuration & Training Consultants 15%	172	Naturopathic College of N Z Ltd		57%	171	Naturopathic College of N Z Ltd		38%
Ruben Blades Hairdressing Academy 55% 174 Tumahaurangi Trust 35% 176 Polyethnic Institute of Studies 55% 175 Framework Solutions Ltd 35% 177 Bay of Plenty College of Homeopathy 54% 176 Plant and Food Research 33% 178 Elliott Hairdressing Training Centre 54% 177 Stotts Cengage Education 33% 179 Metro Training Services Limited 53% 178 Crown Institute of Studies 32% 179 ILP Education & Training Ltd 31% 179 Royal Business College 52% 180 Practical Education Institute Ltd 29% 181 Sir Edmund Hillary Outdoor Pursuits 26% 181 Feature of NZ 182 Fractical Education Institute Ltd 49% 182 Target Education 25% 184 Gestalt Institute of NZ 185 Te Roopu a lwi o Te Arawa 186 Te Whare Wananga O Te Pihopatanga 187 Plant and Food Research 187 Plant and Food Research 188 The Hairdressing Academy Ltd 189 Framework Solutions Ltd 189 Framework Solutions Ltd 189 Framework Solutions Ltd 180 Learning Post Limited 17% 180 Learning Post Limited 17% 180 Learning Consultants 15% 180 Education & Training Consultants 15% 180 Education & Training Consultants 15% 180 Education & Training Consultants 15%	173	Trinity Methodist Theological College		56%	172	Mara Marketing Ltd		37%
176Polyethnic Institute of Studies55%175Framework Solutions Ltd35%177Bay of Plenty College of Homeopathy54%176Plant and Food Research33%178Elliott Hairdressing Training Centre54%177Stotts Cengage Education33%179Metro Training Services Limited53%178Crown Institute of Studies32%180Computer Power Institute53%179ILP Education & Training Ltd31%181Royal Business College52%180Practical Education Institute Ltd29%182Winters the School of Hairdressing52%181Sir Edmund Hillary Outdoor Pursuits26%183Practical Education Institute Ltd49%182Target Education25%184Gestalt Institute of NZ49%183The NZ School of Travel & Tourism25%185Te Roopu a lwi o Te Arawa48%184New Zealand College of Chiropractic22%186Te Whare Wananga O Te Pihopatanga48%185Ellipse Institute21%187Plant and Food Research47%186Ecumenical Board of Theological Studies19%188The Hairdressing Academy Ltd47%187Institute of Applied Learning Limited18%189Framework Solutions Ltd43%188Learning Post Limited17%190Learning Post Limited42%189Auckland College of Classical Homeopathy17%191ILP Education & Training Ltd42%<	174	The New Zealand College of Massage		55%	173	Bay of Plenty College of Homeopathy		37%
177Bay of Plenty College of Homeopathy54%176Plant and Food Research33%178Elliott Hairdressing Training Centre54%177Stotts Cengage Education33%179Metro Training Services Limited53%178Crown Institute of Studies32%180Computer Power Institute53%179ILP Education & Training Ltd31%181Royal Business College52%180Practical Education Institute Ltd29%182Winters the School of Hairdressing52%181Sir Edmund Hillary Outdoor Pursuits26%183Practical Education Institute Ltd49%182Target Education25%184Gestalt Institute of NZ49%183The NZ School of Travel & Tourism25%185Te Roopu a lwi o Te Arawa48%184New Zealand College of Chiropractic22%186Te Whare Wananga O Te Pihopatanga48%185Ellipse Institute21%187Plant and Food Research47%186Ecumenical Board of Theological Studies19%188The Hairdressing Academy Ltd47%187Institute of Applied Learning Limited18%189Framework Solutions Ltd43%188Learning Post Limited17%190Learning Post Limited42%189Auckland College of Classical Homeopathy17%191ILP Education & Training Ltd42%190Education & Training Consultants15%	175	Ruben Blades Hairdressing Academy		55%	174	Tumahaurangi Trust		35%
178Elliott Hairdressing Training Centre54%177Stotts Cengage Education33%179Metro Training Services Limited53%178Crown Institute of Studies32%180Computer Power Institute53%179ILP Education & Training Ltd31%181Royal Business College52%180Practical Education Institute Ltd29%182Winters the School of Hairdressing52%181Sir Edmund Hillary Outdoor Pursuits26%183Practical Education Institute Ltd49%182Target Education25%184Gestalt Institute of NZ49%183The NZ School of Travel & Tourism25%185Te Roopu a lwi o Te Arawa48%184New Zealand College of Chiropractic22%186Te Whare Wananga O Te Pihopatanga48%185Ellipse Institute21%187Plant and Food Research47%186Ecumenical Board of Theological Studies19%188The Hairdressing Academy Ltd47%187Institute of Applied Learning Limited18%189Framework Solutions Ltd43%188Learning Post Limited17%190Learning Post Limited42%189Auckland College of Classical Homeopathy17%191ILP Education & Training Ltd42%190Education & Training Consultants15%	176	Polyethnic Institute of Studies		55%	175	Framework Solutions Ltd		35%
179 Metro Training Services Limited 53% 178 Crown Institute of Studies 32% 180 Computer Power Institute 53% 179 ILP Education & Training Ltd 31% 181 Royal Business College 52% 180 Practical Education Institute Ltd 29% 182 Winters the School of Hairdressing 52% 181 Sir Edmund Hillary Outdoor Pursuits 26% 183 Practical Education Institute Ltd 49% 182 Target Education 25% 184 Gestalt Institute of NZ 49% 183 The NZ School of Travel & Tourism 25% 185 Te Roopu a lwi o Te Arawa 48% 184 New Zealand College of Chiropractic 22% 186 Te Whare Wananga O Te Pihopatanga 48% 185 Ellipse Institute 187 Plant and Food Research 47% 186 Ecumenical Board of Theological Studies 19% 188 The Hairdressing Academy Ltd 47% 187 Institute of Applied Learning Limited 18% 189 Framework Solutions Ltd 43% 188 Learning Post Limited 17% 190 Learning Post Limited 42% 190 Education & Training Consultants 15%	177	Bay of Plenty College of Homeopathy		54%	176	Plant and Food Research		33%
180 Computer Power Institute 53% 179 ILP Education & Training Ltd 31% 181 Royal Business College 52% 180 Practical Education Institute Ltd 29% 182 Winters the School of Hairdressing 52% 181 Sir Edmund Hillary Outdoor Pursuits 26% 183 Practical Education Institute Ltd 49% 182 Target Education 25% 184 Gestalt Institute of NZ 49% 183 The NZ School of Travel & Tourism 25% 185 Te Roopu a lwi o Te Arawa 48% 184 New Zealand College of Chiropractic 22% 186 Te Whare Wananga O Te Pihopatanga 48% 185 Ellipse Institute 21% 187 Plant and Food Research 47% 186 Ecumenical Board of Theological Studies 19% 188 The Hairdressing Academy Ltd 47% 187 Institute of Applied Learning Limited 18% 189 Framework Solutions Ltd 43% 188 Learning Post Limited 17% 190 Learning Post Limited 42%	178	Elliott Hairdressing Training Centre		54%	177	Stotts Cengage Education		33%
181Royal Business College52%180Practical Education Institute Ltd29%182Winters the School of Hairdressing52%181Sir Edmund Hillary Outdoor Pursuits26%183Practical Education Institute Ltd49%182Target Education25%184Gestalt Institute of NZ49%183The NZ School of Travel & Tourism25%185Te Roopu a lwi o Te Arawa48%184New Zealand College of Chiropractic22%186Te Whare Wananga O Te Pihopatanga48%185Ellipse Institute21%187Plant and Food Research47%186Ecumenical Board of Theological Studies19%188The Hairdressing Academy Ltd47%187Institute of Applied Learning Limited18%189Framework Solutions Ltd43%188Learning Post Limited17%190Learning Post Limited42%189Auckland College of Classical Homeopathy17%191ILP Education & Training Ltd42%190Education & Training Consultants15%	179	Metro Training Services Limited		53%	178	Crown Institute of Studies		32%
182Winters the School of Hairdressing52%181Sir Edmund Hillary Outdoor Pursuits26%183Practical Education Institute Ltd49%182Target Education25%184Gestalt Institute of NZ49%183The NZ School of Travel & Tourism25%185Te Roopu a lwi o Te Arawa48%184New Zealand College of Chiropractic22%186Te Whare Wananga O Te Pihopatanga48%185Ellipse Institute21%187Plant and Food Research47%186Ecumenical Board of Theological Studies19%188The Hairdressing Academy Ltd47%187Institute of Applied Learning Limited18%189Framework Solutions Ltd43%188Learning Post Limited17%190Learning Post Limited42%189Auckland College of Classical Homeopathy17%191ILP Education & Training Ltd42%190Education & Training Consultants15%	180	Computer Power Institute		53%	179	ILP Education & Training Ltd		31%
183 Practical Education Institute Ltd 49% 182 Target Education 25% 184 Gestalt Institute of NZ 49% 183 The NZ School of Travel & Tourism 25% 185 Te Roopu a lwi o Te Arawa 48% 184 New Zealand College of Chiropractic 22% 186 Te Whare Wananga O Te Pihopatanga 48% 185 Ellipse Institute 21% 187 Plant and Food Research 47% 186 Ecumenical Board of Theological Studies 19% 188 The Hairdressing Academy Ltd 47% 187 Institute of Applied Learning Limited 18% 189 Framework Solutions Ltd 43% 188 Learning Post Limited 17% 190 Learning Post Limited 42% 189 Auckland College of Classical Homeopathy 17% 191 ILP Education & Training Ltd 42% 190 Education & Training Consultants 15%	181	Royal Business College		52%	180	Practical Education Institute Ltd		29%
184 Gestalt Institute of NZ 49% 183 The NZ School of Travel & Tourism 25% 185 Te Roopu a Iwi o Te Arawa 48% 184 New Zealand College of Chiropractic 22% 186 Te Whare Wananga O Te Pihopatanga 48% 185 Ellipse Institute 21% 187 Plant and Food Research 47% 186 Ecumenical Board of Theological Studies 19% 188 The Hairdressing Academy Ltd 47% 187 Institute of Applied Learning Limited 18% 189 Framework Solutions Ltd 43% 188 Learning Post Limited 17% 190 Learning Post Limited 42% 189 Auckland College of Classical Homeopathy 17% 191 ILP Education & Training Ltd 42% 190 Education & Training Consultants 15%	182	Winters the School of Hairdressing		52%	181	Sir Edmund Hillary Outdoor Pursuits		26%
185 Te Roopu a Iwi o Te Arawa 48% 184 New Zealand College of Chiropractic 22% 186 Te Whare Wananga O Te Pihopatanga 48% 185 Ellipse Institute 21% 187 Plant and Food Research 47% 186 Ecumenical Board of Theological Studies 19% 188 The Hairdressing Academy Ltd 47% 187 Institute of Applied Learning Limited 18% 189 Framework Solutions Ltd 43% 188 Learning Post Limited 17% 190 Learning Post Limited 42% 189 Auckland College of Classical Homeopathy 17% 191 ILP Education & Training Ltd 42% 190 Education & Training Consultants 15%	183	Practical Education Institute Ltd		49%	182	Target Education		25%
186Te Whare Wananga O Te Pihopatanga48%185Ellipse Institute21%187Plant and Food Research47%186Ecumenical Board of Theological Studies19%188The Hairdressing Academy Ltd47%187Institute of Applied Learning Limited18%189Framework Solutions Ltd43%188Learning Post Limited17%190Learning Post Limited42%189Auckland College of Classical Homeopathy17%191ILP Education & Training Ltd42%190Education & Training Consultants15%	184	Gestalt Institute of NZ		49%	183	The NZ School of Travel & Tourism		25%
187Plant and Food Research47%186Ecumenical Board of Theological Studies19%188The Hairdressing Academy Ltd47%187Institute of Applied Learning Limited18%189Framework Solutions Ltd43%188Learning Post Limited17%190Learning Post Limited42%189Auckland College of Classical Homeopathy17%191ILP Education & Training Ltd42%190Education & Training Consultants15%	185	Te Roopu a Iwi o Te Arawa		48%	184	New Zealand College of Chiropractic		22%
188The Hairdressing Academy Ltd47%187Institute of Applied Learning Limited18%189Framework Solutions Ltd43%188Learning Post Limited17%190Learning Post Limited42%189Auckland College of Classical Homeopathy17%191ILP Education & Training Ltd42%190Education & Training Consultants15%	186	Te Whare Wananga O Te Pihopatanga		48%	185	Ellipse Institute		21%
189 Framework Solutions Ltd 43% 188 Learning Post Limited 17% 190 Learning Post Limited 42% 189 Auckland College of Classical Homeopathy 17% 191 ILP Education & Training Ltd 42% 190 Education & Training Consultants 15%	187	Plant and Food Research		47%	186	Ecumenical Board of Theological Studies		19%
190 Learning Post Limited 42% 189 Auckland College of Classical Homeopathy 17% 191 ILP Education & Training Ltd 42% 190 Education & Training Consultants 15%	188	The Hairdressing Academy Ltd		47%	187	Institute of Applied Learning Limited		18%
191 ILP Education & Training Ltd 42% 190 Education & Training Consultants 15%	189	Framework Solutions Ltd		43%	188	Learning Post Limited		17%
, , , , , , , , , , , , , , , , , , ,	190	Learning Post Limited		42%	189	Auckland College of Classical Homeopathy		17%
192 Crown Institute of Studies 39% 191 Whitireia Performing Arts Company 14%	191	ILP Education & Training Ltd		42%	190	Education & Training Consultants		15%
	192	Crown Institute of Studies		39%	191	Whitireia Performing Arts Company		14%

How to read the graphs: 00% 00 Lorem ipsum Organisation Percentage

Disclaimer: The results in this report are generated from data submitted by Tertiary Education Organisations. While efforts have been made to verify the information, the Tertiary Education Commission does not attest to the accuracy or completeness of the results

Report Name: Whitecliffe College of Arts and Design Date Effective: 1 September, 2010 Report Version: 3

Page Title: Comparative Educational Performance Date/Time Created: 03/09/2010 - 16:43



Whitecliffe College of Arts and Design

Organisation Type: Private Training Establishment Year: 2009



This measure shows the proportion of courses in a given year that are successfully completed.

	Me	edian:	74%
193	Stotts Cengage Education		33%
194	Chubb New Zealand Limited		33%
195	Institute of Applied Learning Limited		31%
196	Advanced Training Academy Limited		26%
197	Mara Marketing Ltd		21%
199	Directions Appearance Technology Trng		0%



This measure shows the proportion of students in a given year who complete a qualification.

	Median:	71%
192	International College of Auckland	10%
193	Te Whare Wānanga o Te Pihopatanga	3%
194	Directions Appearance Technology Trng	0%
194	New Zealand Career College (2010) Ltd	0%
194	Occupational Safety Management (NZ) Ltd	0%
194	Tipu Ora Charitable Trust	0%



This measure shows the proportion of students in a given year who progress to study at a higher level after completing a qualification at levels 1 - 4.



This measure shows the proportion of students in a given year that complete a qualification or re-enrol at the same tertiary education organisation in the following year.

	Median	1:	66%
195	Learning Post Limited		17%
196	The NZ School of Travel & Tourism		17%
197	International College of Auckland		17%
198	Plant and Food Research		13%
199	Beauty Therapy College of New Zealand		0%
199	ITTI Limited		0%
199	New Zealand Career College 2008 Ltd		0%
199	New Zealand Institute of Education		0%
199	NZ College of Early Childhood Education		0%
199	School of Business Limited		0%

How to read the graphs: 00% 00 Lorem ipsum Organisation Percentage

Disclaimer: The results in this report are generated from data submitted by Tertiary Education Organisations. While efforts have been made to verify the information, the Tertiary Education Commission does not attest to the accuracy or completeness of the results

Report Name: Whitecliffe College of Arts and Design Date Effective: 1 September, 2010 Report Version: 3 Date/Time Created: 03/09/2010 - 16:43