

## All Private Training Establishments

Year: 2009



\*Information not available at this level

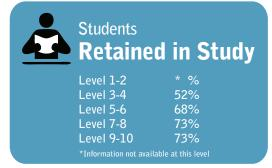
This measure shows the proportion of courses in a given year that are successfully completed.



This measure shows the proportion of students in a given year who complete a qualification.



This measure shows the proportion of students in a given year who progress to study at a higher level after completing a qualification at levels 1-4.



This measure shows the proportion of students in a given year who complete a qualification or re-enrol at the same tertiary education organisation in the following year.

#### **About Private Training Establishments**

The TEC funds 199 individual Private Training Establishments through its Student Achievement Component fund. These organisations range in size from those receiving funding for fewer than 20 to those receiving funding for over 1,500 equivalent full-time student places. The details in this document are only about Student Achievement Component funded provision.

In many cases, Private Training Establishments also receive other TEC or Government funding. This, along with the differences in size means that meaningful comparison between Private Training Establishments can be difficult.

The type of students at a specific Private Training Establishment will influence its performance as well as the quality of the provision. For example, part-time and extra-mural students often have work or family commitments and cannot devote as much time and energy to their studies. They may also have different study goals.

#### Government expectations of Private Training Establishments

The Government expects Private Training Establishments to:

- Enable students to complete high-quality qualifications that lead to employment or higher-level education
- Deliver tailored learning opportunities, such as marae and iwibased provision and Pasifika learning environments
- Provide specialised qualifications and training

#### **Tertiary Education Strategy**

The Tertiary Education Strategy calls for better performance from the tertiary education sector as well as raising achievement for all learners under 25, and for Māori and Pacific learners.

Context	
Number of students in total:	47,715
Number of equivalent full- time student places:	27,878

Student ethnicity*		Level of study	
European	52%	Level 1-2	0%
Māori	26%	Level 3-4	58%
Pacific	17%	Level 5-6	28%
Asian	11%	Level 7-8	11%
Other	4%	Level 9-10	1%

<sup>\*</sup>Total may exceed 100% as some students identify with more than one ethnicity.

Disclaimer: The results in this report are generated from data submitted by Tertiary Education Organisations. While efforts have been made to verify the information, the Tertiary Education Commission does not attest to the accuracy or completeness of the results.

Report Version: 3 Date Effective: 21 August, 2010



### **New Zealand College of Chiropractic**

### Organisation Type: Private Training Establishment

Year: 2009



	etion of <mark>ificatio</mark> i	15
All Levels of Study	Level 1-2	
	Level 3-4	
220/	Level 5-6	
<b>22%</b>	Level 7-8	22%
	Level 9-10	

This measure shows the proportion of students in a given year who progress to study at a higher level after completing a

qualification at levels 1 - 4.



This measure shows the proportion of students in a given year that complete a qualification or re-enrol at the same tertiary education organisation in the following year.

**Students** 

All Levels of Study



This measure shows the proportion of courses in a given year that are successfully completed.

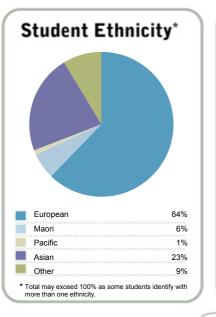
This measure shows the proportion of students in a given year who complete a qualification.

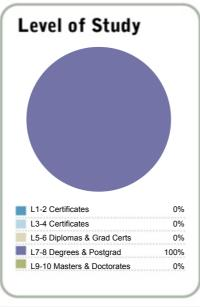
#### Context

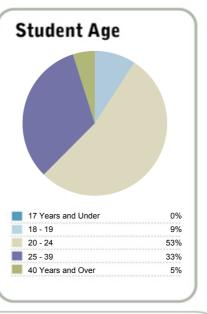
EFTS\*: 197 Students: 219

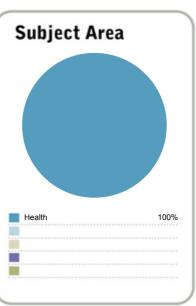
Further information about student characteristics may be available on the organisation's website.

\* Number of equivalent full time students









#### Contacts

Retained in Study

Level 3-4

Level 9-10

PO Box 113044 Mt Wellington **AUCKLAND 1149** New Zealand 09 526 6789

www nzchiro co nz

Disclaimer: The results in this report are generated from data submitted by Tertiary Education Organisations. While efforts have been made to verify the information, the Tertiary Education Commission does not attest to the accuracy or completeness of the results

Report Name: New Zealand College of Chiropractic

Report Version: 3

Date Effective: 1 September, 2010

Page Title: Educational Performance & Contextual Information Date/Time Created: 03/09/2010 - 16:26



### **New Zealand College of Chiropractic**

## Organisation Type: Private Training Establishment Year: 2009



This measure shows the proportion of courses in a given year that are successfully completed.



## Completion of **Qualifications**

This measure shows the proportion of students in a given year who complete a qualification.



## Student Progression to **Higher Level Study**

This measure shows the proportion of students in a given year who progress to study at a higher level after completing a qualification at levels 1 - 4.



This measure shows the proportion of students in a given year that complete a qualification or re-enrol at the same tertiary education organisation in the following year.

						4	
	Median:	74%		Median	n: 71%		
1	EDENZ Colleges Ltd	100%	1	Action Adventure	100%	1	Pacific Training In
1	Manaakitanga Aotearoa Charitable Trust	100%	1	Agribusiness Training Limited	100%	1	Peter Minturn Gol
5	South Pacific Bible College	99%	1	Air New Zealand Ltd (People Devt & Trng)	100%	3	AMES Training &
6	Land Based Training Ltd	98%	1	AMES Training & Resource Centre Limited	100%	4	Manaakitanga Ao
7	Tipu Ora Charitable Trust	98%	1	Ardmore Flying School Ltd	100%	5	Hungry Creek Art
8	College of Law New Zealand Limited	98%	1	Carey Baptist College	100%	6	Natcoll Design Te
9	Eastwest College of Intercultural Studie	97%	1	EDENZ Colleges Ltd	100%	7	Whitecliffe College
10	Peter Minturn Goldsmith School Limited	97%	1	Horowhenua Learning Centre	100%	8	Hair to Train
11	New Zealand College of Chiropractic	97%	1	Land Based Training Ltd	100%	8	Palmerston North
12	NZ Training Centre	97%	1	Mahurangi Technical Institute	100%	10	Alphacrucis Limite
13	NZ School of Outdoor Studies Limited	96%	1	NZ College of Early Childhood Education	100%	11	New Zealand Ten
14	The New Zealand Film & Television School	95%	1	NZ School of Acupuncture & TCM	100%	12	Learning Post Lim
15	Occupational Safety Management (NZ) Ltd	95%	1	Pacific Intl Hotel Mgmt School	100%	13	Martin-Hautus Pa
16	South Seas Film and Television School	94%	1	South Pacific Bible College	100%	14	Taranaki Educare
17	Rangi Ruru Early Childhood College	93%	1	Taranaki Educare Training Trust	100%	15	Te Wananga Taki
18	Blueprint Centre For Learning	93%	1	The Learning Connexion Ltd	100%	16	International Trav
19	Air New Zealand Ltd (People Devt & Trng)	92%	1	Trade Education	100%	17	Sir George Seymo
20	Mr Barber Ltd	92%	1	Trinity Methodist Theological College	100%	18	AIS St Helens
21	NZ Inst of Electrolysis & Beauty Therapy	92%	1	Whitecliffe College of Arts and Design	100%	18	Laidlaw College
22	ACTS Auckland City Training School	92%	21	AIS St Helens	99%	18	Te Kura Motuhake
23	Good Shepherd College - Te Hepara Pai	92%	22	Pathways College of Bible & Mission	99%	21	Fairview Education

1	Pacific Training Institute	100%
1	Peter Minturn Goldsmith School Limited	100%
3	AMES Training & Resource Centre Limited	85%
4	Manaakitanga Aotearoa Charitable Trust	83%
5	Hungry Creek Art And Crafts School	73%
6	Natcoll Design Technology	71%
7	Whitecliffe College of Arts and Design	69%
8	Hair to Train	67%
8	Palmerston North School of Design	67%
10	Alphacrucis Limited	66%
11	New Zealand Tertiary College	65%
12	Learning Post Limited	62%
13	Martin-Hautus Pacific Peoples Inst	60%
14	Taranaki Educare Training Trust	57%
15	Te Wananga Takiura	56%
16	International Travel College of NZ	53%
17	Sir George Seymour College	50%
18	AIS St Helens	50%
18	Laidlaw College	50%
18	Te Kura Motuhake O Te Ataarangi	50%
21	Fairview Educational Services Limited	47%

	Med	dian:	669
1	Manaakitanga Aotearoa Charitable Trust		100%
1	RuralTec Ltd		100%
1	Taranaki Educare Training Trust		100%
5	Trade Education		97%
6	The New Zealand Film & Television School		96%
7	Elliott Hairdressing Training Centre		96%
8	Peter Minturn Goldsmith School Limited		95%
9	Air New Zealand Ltd (People Devt & Trng)		94%
10	EDENZ Colleges Ltd		94%
11	Faith Bible College		93%
12	Excel Ministries Schl of Performing Arts		92%
13	South Pacific Bible College		92%
14	The New Zealand School of Radio		91%
15	South Seas Film and Television School		91%
16	Wellington School of Beauty 2005 Ltd		90%
17	New Zealand College of Chiropractic		90%
18	Computer Power Institute		89%
19	Te Kura Motuhake O Te Ataarangi		88%
20	Sir Edmund Hillary Outdoor Pursuits		88%
21	Blueprint Centre For Learning		87%
22	College of Law New Zealand Limited		87%

How to read the graphs:

00 Lorem ipsum 00%

Organisation Percentage

Disclaimer: The results in this report are generated from data submitted by Tertiary Education Organisations. While efforts have been made to verify the information, the Tertiary Education Commission does not attest to the accuracy or completeness of the results

Report Name: New Zealand College of Chiropractic

Report Version: 3 Page Title: Comparative Educational Performance Date/Time Created: 03/09/2010 - 16:42



### **New Zealand College of Chiropractic**

## Organisation Type: Private Training Establishment Year: 2009



This measure shows the proportion of courses in a given year that are successfully completed.



## Completion of **Qualifications**

This measure shows the proportion of students in a given year who complete a qualification.



#### Student Progression to Higher Level Study

This measure shows the proportion of students in a given year who progress to study at a higher level after completing a qualification at levels 1 - 4.



This measure shows the proportion of students in a given year that complete a qualification or re-enrol at the same tertiary education organisation in the following year.

		Median:	74%
24	New Zealand College of Chinese Medicine		91%
25	Pacific Intl Hotel Mgmt School		91%
26	New Zealand Institute of Education 2007		91%
27	Te Ata Hou Trust		90%
28	Kyrewood Equestrian Centre		90%
29	Sir Edmund Hillary Outdoor Pursuits		90%
30	Carey Baptist College		90%
31	Advance Training Centres Limited		90%
32	Travel Careers and Training Limited		89%
33	Alpha Training and Development Centre		89%
34	Mahurangi Technical Institute		89%
35	Airways Training Centre		88%
36	ACE Training Limited		88%
37	Ellipse Institute		88%
38	WellCare Education Ltd		88%
39	The New Zealand School of Radio		88%
40	New Zealand Tertiary College		87%
41	Design and Arts College of New Zealand		87%
42	Sir George Seymour College		87%
43	Whitecliffe College of Arts and Design		86%
44	National School of Aesthetics		86%

		Median:	71%
23	Manaakitanga Aotearoa Charitable Trust		98%
24	Mr Barber Ltd		98%
25	The New Zealand Film & Television School		98%
26	NZ Inst of Electrolysis & Beauty Therapy		96%
27	RuralTec Ltd		95%
28	Nelson Technical Institute Ltd		94%
29	New Zealand School of Education Limited		94%
30	Design and Arts College of New Zealand		94%
31	Corporate Academy Group		93%
32	Blueprint Centre For Learning		93%
33	Lifeway College		93%
34	Kyrewood Equestrian Centre		93%
35	Eastwest College of Intercultural Studie		92%
36	ACTS Auckland City Training School		92%
37	New Zealand Radio Training School		92%
38	Phlair International College		91%
39	South Seas Film and Television School		91%
40	International Pacific College		90%
41	WellCare Education Ltd		89%
42	Faith Bible College		89%
43	Elliott Hairdressing Training Centre		89%

,			wicaian.	20 /0
Ď	22	Design and Arts College of New Zealand		44%
Ď	24	ATC New Zealand		42%
Ď	25	Rapu Ki Rua Institute		42%
Ď	26	Academy of Diving Trust		42%
Ď	27	Ministry Training College of NZ		41%
Ď	28	BEST Pacific Institute of Education		40%
Ď	29	Mara Marketing Ltd		40%
Ď	30	New Zealand Welding School		39%
Ď	31	Servilles Academy of Hairdressing		39%
Ď	32	NZ Institute of Sport		38%
Ď	33	Agriculture New Zealand		38%
Ď	34	Cut Above Academy		36%
Ď	35	Turanga Ararau		34%
Ď	36	New Zealand Management Academies Ltd		34%
Ď	37	Workforce Development Limited		34%
Ď	38	Advance Training Centres Limited		33%
Ď	38	Education & Training Consultants		33%
Ď	38	The Professional Bar & Restaurant School		33%
Ď	42	Academy New Zealand - Group		33%
Ď	43	Waikato School of Hairdressing Limited		32%
Ď	44	Training For You Ltd		31%

		Median:	66%
23	Pacific Intl Hotel Mgmt School		86%
25	Sir George Seymour College		86%
26	Corporate Academy Group		86%
27	The Hairdressing College		85%
28	AMES Training & Resource Centre Limited		85%
29	Samala Robinson Academy		85%
30	Wellington Nannies College Limited		85%
31	New Zealand College of Chinese Medicine		85%
32	Rangi Ruru Early Childhood College		85%
33	Natcoll Design Technology		84%
34	Travel Careers and Training Limited		84%
35	New Zealand Tertiary College		84%
36	Ardmore Flying School Ltd		84%
36	New Zealand Skydiving School Ltd		84%
38	NZ School of Acupuncture & TCM		84%
39	International Pacific College		83%
39	NZ Training Centre		83%
41	Media Design School Limited		83%
42	CPS Training		83%
43	Horowhenua Learning Centre		82%
44	Kyrewood Equestrian Centre		82%

	How to read the grap	ohs:
00	Lorem ipsum	00%
	Organisation	Percentage

Disclaimer: The results in this report are generated from data submitted by Tertiary Education Organisations. While efforts have been made to verify the information, the Tertiary Education Commission does not attest to the accuracy or completeness of the results.

Report Name: New Zealand College of Chiropractic

Report Version: 3 Page Title: Comparative Educational Performance Date/Time Created: 03/09/2010 - 16:42



## **New Zealand College of Chiropractic**

Organisation Type: Private Training Establishment Year: 2009



This measure shows the proportion of courses in a given year that are successfully completed.



## Completion of **Qualifications**

This measure shows the proportion of students in a given year who complete a qualification.



# Student Progression to Higher Level Study

This measure shows the proportion of students in a given year who progress to study at a higher level after completing a qualification at levels 1 - 4.



# Students Retained in Study

This measure shows the proportion of students in a given year that complete a qualification or re-enrol at the same tertiary education organisation in the following year.

		Median:	74%			Median:	71%
		iviculari.	7470			wiculan.	7 1 70
45	Whitireia Performing Arts Company		86%	44	International College of Camille		89%
46	New Zealand Radio Training School		86%	45	Peter Minturn Goldsmith School Limited		88%
47	Porse ECE Training (NZ) Ltd		86%	45	The New Zealand School of Radio		88%
48	Solomon Group		86%	47	New Zealand Career College Limited		87%
49	Excel Ministries Schl of Performing Arts		86%	48	The Hairdressing College		87%
50	North Shore International Academy		85%	49	College of Law New Zealand Limited		86%
51	Queenstown Resort College		85%	50	National School of Aesthetics		86%
52	Bethlehem Tertiary Institute		85%	51	Waikato Centre for Herbal Medicine Ltd		86%
53	NZ School of Acupuncture & TCM		85%	52	Solomon Group		86%
54	South Pacific College of Natural Therapy		85%	53	Community Colleges New Zealand Ltd		85%
55	Wellington Nannies College Limited		84%	54	ACE Training Limited		85%
56	New Zealand Institute of Fashion Tech		84%	55	Ashton Warner Nanny Academy		84%
57	Faith Bible College		83%	56	Te Ata Hou Trust		83%
58	Pathways College of Bible & Mission		83%	57	Airways Training Centre		83%
59	Taranaki Educare Training Trust		83%	58	Tectra Limited		83%
60	Phlair International College		82%	59	Porse ECE Training (NZ) Ltd		83%
61	Ashton Warner Nanny Academy		82%	60	Rangi Ruru Early Childhood College		83%
62	Te Wananga Takiura		82%	61	Media Design School Limited		82%
63	Academy New Zealand - Group		82%	62	Wellington Nannies College Limited		82%
64	Aperfield Montessori Trust		82%	63	Academy New Zealand - Group		82%
65	Canterbury College of Natural Medicine		82%	64	Alpha Training and Development Centre		82%

45	ACTS Auckland City Training School	31%
46	New Zealand Institute of Fashion Tech	31%
47	Going Places	31%
48	Winters the School of Hairdressing	30%
49	Advanced Training Academy Limited	29%
50	Practical Education Institute Ltd	29%
51	Anamata	29%
52	Action Adventure	28%
53	Phlair International College	28%
55	Quality Education	28%
56	Excel Ministries Schl of Performing Arts	27%
57	Corporate Academy Group	27%
58	Agribusiness Training Limited	26%
59	Waikato Institute of Education	26%
60	EOS Computer Training Limited	26%
61	Directions Appearance Technology Trng	25%
61	IT Training Limited	25%
61	Metro Training Services Limited	25%
61	The New Zealand School of Radio	25%
65	Naturopathic College of N Z Ltd	25%
65	Polyethnic Institute of Studies	25%

		Median:	66%
44	Land Based Training Ltd		82%
44	NZ Inst of Electrolysis & Beauty Therapy		82%
47	Whitecliffe College of Arts and Design		82%
48	Queenstown Resort College		82%
49	Advanced Training Academy Limited		81%
50	Eastwest College of Intercultural Studie		81%
51	The Nanny Centre New Zealand Limited		81%
52	Academy New Zealand - Group		80%
53	ACE Training Limited		80%
54	Design and Arts College of New Zealand		80%
55	Lotus Holistic Centre		80%
56	New Zealand Radio Training School		79%
57	Ministry Training College of NZ		78%
58	National School of Aesthetics		78%
59	New Zealand School of Education Limited		78%
60	Phlair International College		78%
61	Ashton Warner Nanny Academy		78%
62	Agriculture New Zealand		78%
63	Tipu Ora Charitable Trust		77%
64	Gestalt Institute of NZ		76%
65	Hungry Creek Art And Crafts School		75%

	How to read the grap	ohs:	
00	Lorem ipsum	00%	
	Organisation	Percentage	

Disclaimer: The results in this report are generated from data submitted by Tertiary Education Organisations. While efforts have been made to verify the information, the Tertiary Education Commission does not attest to the accuracy or completeness of the results.

Report Name: New Zealand College of Chiropractic

Report Version: 3 Page Title: Comparative Educational Performance Date/Time Created: 03/09/2010 - 16:42



### **New Zealand College of Chiropractic**

#### Organisation Type: Private Training Establishment Year: 2009



This measure shows the proportion of courses in a given year that are successfully completed.



#### Completion of Qualifications

This measure shows the proportion of students in a given year who complete a qualification.



# Student Progression to Higher Level Study

This measure shows the proportion of students in a given year who progress to study at a higher level after completing a qualification at levels 1 - 4.



This measure shows the proportion of students in a given year that complete a qualification or re-enrol at the same tertiary education organisation in the following year.

		Median:	74%			Median:	71%
66	Ardmore Flying School Ltd		82%	65	Sir George Seymour College		82%
67	Techtorium NZ Institute of Info Tech		81%	66	Rapu Ki Rua Institute		81%
68	Samala Robinson Academy		81%	67	Samala Robinson Academy		81%
69	Horowhenua Learning Centre		81%	68	Excel Ministries Schl of Performing Arts		80%
70	Taruna College		81%	69	Netcor Campus (NZ Education & Tourism)		80%
71	Media Design School Limited		81%	70	Eastbay Rural Ed Activities Prog (REAP)		80%
72	Wellpark College of Natural Therapies		80%	71	Advance Training Centres Limited		80%
73	Corporate Academy Group		80%	72	The New Zealand College of Massage		80%
74	Tectra Limited		80%	73	Hungry Creek Art And Crafts School		80%
75	Pacific Training Institute		80%	74	Ministry Training College of NZ		80%
76	AMES Training & Resource Centre Limited		80%	75	The College of Future Learning NZ		79%
77	Agriculture New Zealand		79%	76	Taruna College		79%
78	DAS Training Solutions Limited		79%	77	Training For You Ltd		78%
79	Lotus Holistic Centre		79%	78	New Zealand Tertiary College		78%
80	AIS St Helens		79%	79	Computer Power Institute		78%
81	Hungry Creek Art And Crafts School		79%	80	Natcoll Design Technology		77%
82	Freelance Animation School Limited		79%	81	New Zealand Institute of Fashion Tech		77%
83	Laidlaw College		79%	82	Travel Careers and Training Limited		77%
84	Sues Unlimited		78%	83	New Zealand Institute of Education 2007		76%
85	New Zealand School of Education Limited		78%	84	Hair to Train		76%
86	Academy of Diving Trust		78%	85	Agriculture New Zealand		76%

	ME	uian.	20%
67	Tectra Limited		24%
68	Quantum Learning NZ Ltd		23%
69	Aronui Technical Training Centre		22%
70	Northern Business College (Head Office)		22%
71	Raffles College of Design and Commerce		21%
72	The Hairdressing College		21%
73	Sir Edmund Hillary Outdoor Pursuits		21%
74	National College of Security Personnel		20%
74	Solomon Group		20%
74	The Hairdressing Academy Ltd		20%
78	Avonmore Tertiary Academy		19%
79	The Nanny Centre New Zealand Limited		19%
80	Electec National College of Technology		18%
80	Te Ata Hou Trust		18%
82	EDENZ Colleges Ltd		17%
83	Ashton Warner Nanny Academy		17%
83	Eastbay Rural Ed Activities Prog (REAP)		17%
85	RuralTec Ltd		16%
86	Mahurangi Technical Institute		16%
87	Stotts Cengage Education		16%
88	DAS Training Solutions Limited		16%

		Median:	66%
66	South Pacific College of Natural Therapy		75%
67	Alpha Training and Development Centre		75%
68	Porse ECE Training (NZ) Ltd		75%
69	Mr Barber Ltd		75%
70	WellCare Education Ltd		74%
71	NZ School of Food & Wine		74%
72	Canterbury College of Natural Medicine		74%
73	BEST Pacific Institute of Education		73%
74	Academy of Diving Trust		73%
75	NZ Graduate School of Education		72%
76	AIS St Helens		72%
77	Lifeway College		72%
78	Wellpark College of Natural Therapies		72%
79	Netcor Campus (NZ Education & Tourism)		72%
80	Headquarters Hairdressing Academy		71%
81	Vineyard College		71%
82	Northern Business College (Head Office)		71%
83	Mahurangi Technical Institute		71%
84	Carey Baptist College		71%
85	Turanga Ararau		70%
86	NZ College of Early Childhood Education		70%

How to read the graphs: 00% 00 Lorem ipsum Organisation Percentage

Disclaimer: The results in this report are generated from data submitted by Tertiary Education Organisations. While efforts have been made to verify the information, the Tertiary Education Commission does not attest to the accuracy or completeness of the results

Report Name: New Zealand College of Chiropractic

Date Effective: 1 September, 2010 Report Version: 3

Page Title: Comparative Educational Performance Date/Time Created: 03/09/2010 - 16:42



### **New Zealand College of Chiropractic**

#### Organisation Type: Private Training Establishment Year: 2009



This measure shows the proportion of courses in a given year that are successfully completed.



## Completion of

This measure shows the proportion of students in a given year who complete a qualification.



#### Student Progression to Higher Level Study

This measure shows the proportion of students in a given year who progress to study at a higher level after completing a qualification at levels 1 - 4



#### Students Retained in Study

This measure shows the proportion of students in a given year that complete a qualification or re-enrol at the same tertiary education organisation in the following year

								quaii	fication at levels 1 - 4.			education organisation in the following year.		
	Med	dian:	74%		ı	Median:	71%			Median:	20%		Median:	66%
87	Anamata	7	78%	86	The Nanny Centre New Zealand Limited		75%	89	Vineyard College		16%	87 Aronui Technical Training Centre		70%
88	Ministry Training College of NZ	7	78%	87	NZ School of Outdoor Studies Limited		75%	90	Adventure Education Limited		15%	88 Te Wananga Takiura		70%
89	Rapu Ki Rua Institute	7	77%	88	New Zealand Management Academies Ltd		75%	91	Aromaflex International Aromatherapy Sch		14%	89 Rapu Ki Rua Institute		70%
90	Hair to Train	7	77%	89	DAS Training Solutions Limited		75%	91	Crown Institute of Studies		14%	90 New Zealand Institute of Fashion Tech		69%
91	Lifeway College	7	77%	90	Aromaflex International Aromatherapy Sch		74%	91	Institute of Applied Learning Limited		14%	91 Taruna College		69%
92	Premier Hairdressing College	7	77%	91	New Zealand College of Chinese Medicine		74%	94	The New Zealand College of Massage		14%	92 Northland Hairdressing Training School		68%
93	RuralTec Ltd	7	77%	92	South Pacific College of Natural Therapy		74%	95	Occupational Safety Management (NZ) Ltd		14%	93 The New Zealand College of Massage		67%
94	NZ College of Early Childhood Education	7	77%	93	Premier Hairdressing College		73%	96	Horowhenua Learning Centre		14%	94 Bethlehem Tertiary Institute		67%
95	Martin-Hautus Pacific Peoples Inst	7	76%	94	Vineyard College		73%	97	Headquarters Hairdressing Academy		13%	95 Hair to Train		67%
96	Natcoll Design Technology	7	76%	95	Turanga Ararau		73%	97	NZ School of Food & Wine		13%	96 G and H Training Limited		67%
97	Electec National College of Technology	7	76%	96	Auckland Hotel & Chefs Training School		72%	99	Tipu Ora Charitable Trust		13%	97 Freelance Animation School Limited		67%
98	MSL Training Limited	7	76%	97	Aronui Technical Training Centre		72%	100	Lifeway College		13%	98 Cut Above Academy		67%
99	ATC New Zealand	7	75%	98	Aperfield Montessori Trust		72%	100	Te Roopu a lwi o Te Arawa		13%	98 Solomon Group		67%
100	Community Colleges New Zealand Ltd	7	75%	99	MSL Training Limited		71%	102	MSL Training Limited		12%	100 NZ School of Outdoor Studies Limited		66%
101	Aronui Technical Training Centre	7	74%	100	Electec National College of Technology		71%	103	Waikato Institute for Leisure & Sport		12%	101 New Zealand Institute of Education 2007		66%
102	Agribusiness Training Limited	7	74%	101	Academy of Diving Trust		71%	104	New Zealand Institute of Education 2007		12%	102 Electec National College of Technology		66%
103	Alphacrucis Limited	7	74%	102	Headquarters Hairdressing Academy		70%	105	Netcor Campus (NZ Education & Tourism)		11%	103 International Travel College of NZ		66%
104	NZ Institute of Sport	7	74%	103	NZ Graduate School of Education		70%	106	Auckland Hotel & Chefs Training School		11%	104 New Zealand Career College Limited		65%
105	The Learning Connexion Ltd	7	74%	104	NZ School of Food & Wine		70%	106	Wellington Nannies College Limited		11%	105 Fairview Educational Services Limited		65%
106	Raffles College of Design and Commerce	7	74%	105	Sues Unlimited		70%	108	Ag Challenge Ltd		11%	106 Laidlaw College		65%
107	Palmerston North School of Design		74%	106	International Travel College of NZ		69%	109	Samala Robinson Academy		11%	107 ATC New Zealand		65%

How to read the graphs: 00% 00 Lorem ipsum Organisation Percentage

Disclaimer: The results in this report are generated from data submitted by Tertiary Education Organisations. While efforts have been made to verify the information, the Tertiary Education Commission does not attest to the accuracy or completeness of the results

Report Name: New Zealand College of Chiropractic

Date Effective: 1 September, 2010 Report Version: 3

Page Title: Comparative Educational Performance Date/Time Created: 03/09/2010 - 16:42



### **New Zealand College of Chiropractic**

Organisation Type: Private Training Establishment Year: 2009



This measure shows the proportion of courses in a given year that are successfully completed.



#### Completion of Qualifications

This measure shows the proportion of students in a given year who complete a qualification.



# Student Progression to Higher Level Study

This measure shows the proportion of students in a given year who progress to study at a higher level after completing a



This measure shows the proportion of students in a given year that complete a qualification or re-enrol at the same tertiary

	•						quali	fication at levels 1 - 4.			edu	cation organisation in the following year.		
	Median:	74%			Median:	71%			Median:	20%			Median:	66%
108	The Nanny Centre New Zealand Limited	73%	107	IT Training Limited		69%	110	Air New Zealand Ltd (People Devt & Trng)		10%	108	Workforce Development Limited		65%
109	Waikato Centre for Herbal Medicine Ltd	73%	108	NZ Institute of Sport		69%	111	Elliott Hairdressing Training Centre		10%	110	Alphacrucis Limited		64%
110	Vineyard College	73%	109	Lotus Holistic Centre		68%	112	Wellington School of Beauty 2005 Ltd		10%	111	Auckland Hotel & Chefs Training School		64%
111	Headquarters Hairdressing Academy	73%	110	Queenstown Resort College		68%	113	Porse ECE Training (NZ) Ltd		10%	112	Te Ata Hou Trust		64%
112	Eastbay Rural Ed Activities Prog (REAP)	73%	112	Cut Above Academy		67%	114	ILP Education & Training Ltd		10%	113	Eastbay Rural Ed Activities Prog (REAP)		63%
113	Elite International	73%	113	Techtorium NZ Institute of Info Tech		67%	115	Computer Power Institute		9%	114	North Shore International Academy		63%
114	NZ Graduate School of Education	72%	114	Elite International		67%	116	New Zealand Radio Training School		9%	115	International College of Camille		63%
115	International Pacific College	72%	115	BEST Pacific Institute of Education		67%	117	Travel Careers and Training Limited		8%	116	NZ Institute of Sport		62%
116	Auckland Hotel & Chefs Training School	72%	116	Northland Hairdressing Training School		67%	118	North Shore International Academy		8%	117	DAS Training Solutions Limited		62%
117	Turanga Ararau	72%	116	Te Kura Motuhake O Te Ataarangi		67%	119	Mr Barber Ltd		8%	118	ACTS Auckland City Training School		62%
118	Education & Training Consultants	72%	118	Te Wananga Whare Tapere O Takitimu		67%	120	Ruben Blades Hairdressing Academy		7%	119	Servilles Academy of Hairdressing		62%
119	Target Education	72%	119	Maata Waka Enterprises		66%	121	G and H Training Limited		7%	120	Maata Waka Enterprises		62%
120	Ag Challenge Ltd	72%	120	New Zealand Welding School		66%	122	Taruna College		7%	121	Avonmore Tertiary Academy		61%
121	New Zealand Management Academies Ltd	72%	121	Quantum Learning NZ Ltd		66%	123	Ellipse Institute		7%	122	New Zealand Management Academies Ltd		61%
122	International College of Camille	71%	122	Alphacrucis Limited		65%	124	WellCare Education Ltd		6%	123	SAE Institute		61%
123	Wellington Catholic Education Centre	71%	123	Servilles Academy of Hairdressing		64%	125	Northland Hairdressing Training School		6%	124	Martin-Hautus Pacific Peoples Inst		61%
124	Te Wananga Whare Tapere O Takitimu	71%	124	Adventure Education Limited		63%	126	Premier Hairdressing College		6%	125	Education & Training Consultants		60%
125	SAE Institute	71%	125	Anamata		63%	127	Chubb New Zealand Limited		5%	126	Waikato Centre for Herbal Medicine Ltd		60%
126	New Zealand Career College Limited	71%	126	Pacific Training Institute		62%	128	Framework Solutions Ltd		5%	127	Premier Hairdressing College		60%
127	IT Training Limited	71%	127	SAE Institute		62%	129	New Zealand College of Chinese Medicine		5%	128	Ellipse Institute		60%
128	New Zealand Career College (2010) Ltd	71%	128	Canterbury College of Natural Medicine		62%	130	Community Colleges New Zealand Ltd		4%	129	Elite International		60%

How to read the graphs: 00% 00 Lorem ipsum Organisation Percentage

Disclaimer: The results in this report are generated from data submitted by Tertiary Education Organisations. While efforts have been made to verify the information, the Tertiary Education Commission does not attest to the accuracy or completeness of the results

Report Name: New Zealand College of Chiropractic

Date Effective: 1 September, 2010 Report Version: 3 Page Title: Comparative Educational Performance

Date/Time Created: 03/09/2010 - 16:42



### **New Zealand College of Chiropractic**

#### Organisation Type: Private Training Establishment Year: 2009



This measure shows the proportion of courses in a given year that are successfully completed.



## Completion of

This measure shows the proportion of students in a given year who complete a qualification.



#### Student Progression to Higher Level Study

This measure shows the proportion of students in a given year who progress to study at a higher level after completing a qualification at levels 1 - 4.



This measure shows the proportion of students in a given year that complete a qualification or re-enrol at the same tertiary education organisation in the following year.

		Median:	74%		Medi	an: 71	1%
129	Cut Above Academy		71%	129	Polyethnic Institute of Studies	61	1%
130	Tumahaurangi Trust		71%	130	G and H Training Limited	61	1%
131	G and H Training Limited		70%	131	National College of Security Personnel	61	1%
132	CPS Training		70%	132	Laidlaw College	61	1%
133	Northland Hairdressing Training School		69%	133	CPS Training	60	0%
134	Ecumenical Board of Theological Studies		69%	133	Palmerston North School of Design	60	0%
135	The College of Future Learning NZ		69%	135	Quality Education	59	9%
136	Netcor Campus (NZ Education & Tourism)		69%	136	North Shore International Academy	59	9%
137	National College of Security Personnel		68%	137	Avonmore Tertiary Academy	59	9%
138	Fairview Educational Services Limited		68%	138	Fairview Educational Services Limited	58	8%
139	School of Business Limited		68%	139	Going Places	58	8%
140	NZ School of Food & Wine		68%	140	AMS Group Training	58	8%
141	Quantum Learning NZ Ltd		68%	141	Bethlehem Tertiary Institute	57	7%
142	Maata Waka Enterprises		67%	142	ATC New Zealand	56	6%
143	International College of Auckland		67%	143	Waikato Institute of Education	55	5%
144	Trade Education		67%	144	EOS Computer Training Limited	55	5%
146	Te Kura Motuhake O Te Ataarangi		67%	145	Ag Challenge Ltd	55	5%
147	The Professional Bar & Restaurant School		66%	146	Waikato School of Hairdressing Limited	55	5%
148	Waikato Institute for Leisure & Sport		66%	147	Raffles College of Design and Commerce	54	4%
149	New Zealand Welding School		66%	148	Freelance Animation School Limited	52	2%
150	Workforce Development Limited		66%	149	Waikato Institute for Leisure & Sport	51	1%

		Wieulan.	20 /0
,	131	Elite International	4%
	132	AMS Group Training	3%
,	133	Alpha Training and Development Centre	0%
,	133	Blueprint Centre For Learning	0%
,	133	International College of Auckland	0%
,	133	International College of Camille	0%
,	133	Kyrewood Equestrian Centre	0%
	133	Land Based Training Ltd	0%
	133	National School of Aesthetics	0%
	133	Nelson Technical Institute Ltd	0%
	133	NZ Inst of Electrolysis & Beauty Therapy	0%
	133	NZ School of Acupuncture & TCM	0%
,	133	NZ School of Outdoor Studies Limited	0%
,	133	Plant and Food Research	0%
,	133	School of Business Limited	0%
	133	Success Maker Education Centre	0%
	133	The College of Future Learning NZ	0%
,	133	The NZ School of Travel & Tourism	0%
	133	Trade Education	0%
	133	Tumahaurangi Trust	0%

		Median:	66%
130	Airways Training Centre		59%
131	Nelson Technical Institute Ltd		59%
132	Tectra Limited		59%
133	Te Whare Wananga O Te Pihopatanga		59%
134	IT Training Limited		58%
135	Waikato Institute of Education		57%
136	Training For You Ltd		57%
137	Waikato Institute for Leisure & Sport		57%
138	Waikato School of Hairdressing Limited		57%
139	Sues Unlimited		57%
140	Anamata		56%
141	Good Shepherd College - Te Hepara Pai		56%
142	New Zealand Welding School		56%
143	Bay of Plenty College of Homeopathy		55%
144	Community Colleges New Zealand Ltd		55%
145	AMS Group Training		55%
146	Pacific Training Institute		55%
147	National College of Security Personnel		53%
148	Agribusiness Training Limited		52%
149	Metro Training Services Limited		52%
150	Te Wananga Whare Tapere O Takitimu		51%

How to read the graphs: 00% 00 Lorem ipsum Organisation Percentage

Disclaimer: The results in this report are generated from data submitted by Tertiary Education Organisations. While efforts have been made to verify the information, the Tertiary Education Commission does not attest to the accuracy or completeness of the results

Report Name: New Zealand College of Chiropractic

Date Effective: 1 September, 2010 Report Version: 3

Page Title: Comparative Educational Performance Date/Time Created: 03/09/2010 - 16:42



## **New Zealand College of Chiropractic**

Organisation Type: Private Training Establishment Year: 2009



This measure shows the proportion of courses in a given year that are successfully completed.



## Completion of **Qualifications**

This measure shows the proportion of students in a given year who complete a qualification.



# Student Progression to Higher Level Study

This measure shows the proportion of students in a given year who progress to study at a higher level after completing a qualification at levels 1 - 4.



# Students Retained in Study

This measure shows the proportion of students in a given year that complete a qualification or re-enrol at the same tertiary education organisation in the following year

		Median:	74%			Median:	71%
151	Servilles Academy of Hairdressing		65%	150	Workforce Development Limited		51%
152	Nelson Technical Institute Ltd		64%	151	New Zealand Skydiving School Ltd		50%
153	The Hairdressing College		64%	152	Wellington Catholic Education Centre		50%
154	Going Places		64%	153	Patrick's Hairdressing Training School		50%
155	Adventure Education Limited		64%	154	Martin-Hautus Pacific Peoples Inst		49%
156	EOS Computer Training Limited		64%	155	Ruben Blades Hairdressing Academy		48%
157	Waikato Institute of Education		64%	156	Gestalt Institute of NZ		46%
158	New Zealand Skydiving School Ltd		63%	157	Advanced Training Academy Limited		46%
159	Success Maker Education Centre		63%	158	Royal Business College		45%
160	Quality Education		63%	159	Te Roopu a lwi o Te Arawa		45%
161	Patrick's Hairdressing Training School		62%	160	School of Business Limited		45%
162	Training For You Ltd		62%	161	Metro Training Services Limited		44%
163	Waikato School of Hairdressing Limited		62%	162	Good Shepherd College - Te Hepara Pai		43%
164	The NZ School of Travel & Tourism		62%	163	Chubb New Zealand Limited		42%
165	Avonmore Tertiary Academy		62%	164	The Hairdressing Academy Ltd		42%
166	BEST Pacific Institute of Education		62%	165	Wellpark College of Natural Therapies		40%
167	AMS Group Training		62%	166	Winters the School of Hairdressing		40%
168	Action Adventure		60%	167	Success Maker Education Centre		39%
169	International Travel College of NZ		60%	168	Te Wananga Takiura		39%
170	Auckland College of Classical Homeopathy		60%	169	The Professional Bar & Restaurant School		39%
171	Aromaflex International Aromatherapy Sch		59%	170	NZ Training Centre		38%

Median: 20%

edu	cation organisation in the following year.		
		Median:	66%
151	Palmerston North School of Design		50%
152	The Learning Connexion Ltd		50%
153	Polyethnic Institute of Studies		48%
154	Action Adventure		48%
155	Advance Training Centres Limited		46%
156	Crown Institute of Studies		46%
157	Royal Business College		44%
157	Te Roopu a lwi o Te Arawa		44%
159	Raffles College of Design and Commerce		44%
160	Chubb New Zealand Limited		43%
161	Going Places		43%
162	Aperfield Montessori Trust		43%
162	The Hairdressing Academy Ltd		43%
164	Ag Challenge Ltd		43%
165	Mara Marketing Ltd		43%
166	Techtorium NZ Institute of Info Tech		42%
167	Tumahaurangi Trust		42%
168	Quality Education		41%
169	MSL Training Limited		41%
170	Quantum Learning NZ Ltd		40%
171	Adventure Education Limited		40%

How to read the graphs:

00 Lorem ipsum 00%

Organisation Percentage

Disclaimer: The results in this report are generated from data submitted by Tertiary Education Organisations. While efforts have been made to verify the information, the Tertiary Education Commission does not attest to the accuracy or completeness of the results.

Report Name: New Zealand College of Chiropractic

Report Version: 3 Page Title: Comparative Educational Performance Date/Time Created: 03/09/2010 - 16:42



### **New Zealand College of Chiropractic**

43%

42%

42%

39%

Organisation Type: Private Training Establishment Year: 2009



This measure shows the proportion of courses in a given year that are successfully completed

172 Naturopathic College of N Z Ltd

176 Polyethnic Institute of Studies

Computer Power Institute

Royal Business College Winters the School of Hairdressind

Gestalt Institute of NZ

Te Roopu a Iwi o Te Arawa

Plant and Food Research

Framework Solutions Ltd

Learning Post Limited

191 ILP Education & Training Ltd

192 Crown Institute of Studies

The Hairdressing Academy Ltd

182

186

189

Metro Training Services Limited

Practical Education Institute Ltd



#### Completion of Qualifications

This measure shows the proportion of students in a given year who complete a qualification.



Median: 71%

#### Student Progression to **Higher Level Study**

This measure shows the proportion of students in a given year who progress to study at a higher level after completing a qualification at levels 1 - 4.



#### Students Retained in Study

This measure shows the proportion of students in a given year that complete a qualification or re-enrol at the same tertiary education organisation in the following year

Naturopathic College of N Z Ltd 38% 57% 173 Trinity Methodist Theological College 56% Mara Marketing Ltd 37% 174 The New Zealand College of Massage 55% Bay of Plenty College of Homeopathy 37% 175 Ruben Blades Hairdressing Academy 55% Tumahaurangi Trust 35% 35% 55% Framework Solutions Ltd Bay of Plenty College of Homeopathy 54% Plant and Food Research 33% 178 Elliott Hairdressing Training Centre 54% Stotts Cengage Education 33% 53% Crown Institute of Studies 32% 53% ILP Education & Training Ltd 31% Practical Education Institute Ltd 52% 29% 52% Sir Edmund Hillary Outdoor Pursuits 26% 49% Target Education 25% 49% The NZ School of Travel & Tourism 25% 48% New Zealand College of Chiropractic 22% Te Whare Wananga O Te Pihopatanga 48% Ellipse Institute 21% 47% Ecumenical Board of Theological Studies 19% 47% Institute of Applied Learning Limited 18%

Learning Post Limited

Auckland College of Classical Homeopathy

**Education & Training Consultants** 

Whitireia Performing Arts Company

eau	cation organisation in the following year.		
		Median:	66%
172	Aromaflex International Aromatherapy Sch		40%
173	Wellington Catholic Education Centre		39%
174	Winters the School of Hairdressing		38%
175	Institute of Applied Learning Limited		36%
176	ILP Education & Training Ltd		35%
177	Ecumenical Board of Theological Studies		35%
179	Naturopathic College of N Z Ltd		33%
180	Ruben Blades Hairdressing Academy		33%
181	The Professional Bar & Restaurant School		33%
182	Pathways College of Bible & Mission		32%
183	EOS Computer Training Limited		31%
184	Patrick's Hairdressing Training School		30%
185	Stotts Cengage Education		29%
186	The College of Future Learning NZ		25%
187	Practical Education Institute Ltd		25%
188	Success Maker Education Centre		23%
189	Framework Solutions Ltd		21%
190	Auckland College of Classical Homeopathy		20%
191	Directions Appearance Technology Trng		20%
192	Target Education		20%
193	Occupational Safety Management (NZ) Ltd		19%

How to read the graphs: 00% 00 Lorem ipsum Organisation Percentage

17%

17%

15%

14%

Disclaimer: The results in this report are generated from data submitted by Tertiary Education Organisations. While efforts have been made to verify the information, the Tertiary Education Commission does not attest to the accuracy or completeness of the results

Report Name: New Zealand College of Chiropractic Date Effective: 1 September, 2010

Report Version: 3 Page Title: Comparative Educational Performance Date/Time Created: 03/09/2010 - 16:42



### **New Zealand College of Chiropractic**

Organisation Type: Private Training Establishment Year: 2009



This measure shows the proportion of courses in a given year that are successfully completed.

	Median:	74%
193	Stotts Cengage Education	33%
194	Chubb New Zealand Limited	33%
195	Institute of Applied Learning Limited	31%
196	Advanced Training Academy Limited	26%
197	Mara Marketing Ltd	21%
199	Directions Appearance Technology Trng	0%



This measure shows the proportion of students in a given year who complete a qualification.

	Median:	71%
193	! International College of Auckland	10%
193	Te Whare Wānanga o Te Pihopatanga	3%
194	Directions Appearance Technology Trng	0%
19	New Zealand Career College (2010) Ltd	0%
19	Occupational Safety Management (NZ) Ltd	0%
194	Tipu Ora Charitable Trust	0%



This measure shows the proportion of students in a given year who progress to study at a higher level after completing a qualification at levels 1 - 4.



This measure shows the proportion of students in a given year that complete a qualification or re-enrol at the same tertiary education organisation in the following year.

	Media	n:	66%
195	Learning Post Limited		17%
196	The NZ School of Travel & Tourism		17%
197	International College of Auckland		17%
198	Plant and Food Research		13%
199	Beauty Therapy College of New Zealand		0%
199	ITTI Limited		0%
199	New Zealand Career College 2008 Ltd		0%
199	New Zealand Institute of Education		0%
199	NZ College of Early Childhood Education		0%
199	School of Business Limited		0%

How to read the graphs: 00% 00 Lorem ipsum Organisation Percentage

Disclaimer: The results in this report are generated from data submitted by Tertiary Education Organisations. While efforts have been made to verify the information, the Tertiary Education Commission does not attest to the accuracy or completeness of the results

Report Name: New Zealand College of Chiropractic Date Effective: 1 September, 2010 Report Version: 3 Date/Time Created: 03/09/2010 - 16:42