# The Performance of Tertiary Education Organisations



## All Institutes of Technology and Polytechnics



## Successful Completion of

Level 1-2 61% Level 3-4 65% Level 5-6 69% Level 7-8 83 %

This measure shows the proportion of courses in a given year that are successfully completed.



## Completion of **Qualifications**

Level 1-2 42% Level 3-4 44% Level 5-6 44% 70% Level 7-8 Level 9-10 64%

This measure shows the proportion of students in a given year who complete a qualification.



Level 1 35% Level 2 32% 26% Level 3 24% Level 4

This measure shows the proportion of students in a given year who progress to study at a higher level after completing a qualification at levels 1-4.



Year: 2009

Level 1-2 31% Level 3-4 36% Level 5-6 52% Level 7-8 73% Level 9-10 79%

This measure shows the proportion of students in a given year who complete a qualification or re-enrol at the same tertiary education organisation in the following year.

#### **About Institutes of Technology and Polytechnics**

The TEC funds 20 Institutes of Technology and Polytechnics around New Zealand through Student Achievement Component funding.

These organisations range from those receiving funding for 1,009 to over 8,000 equivalent full-time student places.

The type of students at a specific individual Institute of Technology or Polytechnic will influence its performance. For example, part-time and extra-mural students often have work or family commitments and cannot devote as much time and energy to their studies. They may also have different study goals. This can be seen for example with the Open Polytechnic of New Zealand which has a large distance learning roll.

#### **Government expectations of Institutes** of Technology and Polytechnics

The Government expects Institutes of Technology and Polytechnics to:

- Enable a wide range of students to complete industry relevant certificate, diploma and applied degree qualifications
- Enable local access to appropriate tertiary education
- Support students with low literacy, language and numeracy skills to improve these skills and progress to higher levels of learning
- Work with industry to ensure that vocational learning meets industry needs

#### **Tertiary Education Strategy**

The Tertiary Education Strategy calls for better performance from the tertiary education sector as well as raising achievement for all learners under 25, and for Māori and Pacific learners.

#### Context

Number of students in total: 184, 157

Number of equivalent fulltime student places:

67,491

Student ethnicity*		Level of study	
European	67%	Level 1-2	17%
Māori	20%	Level 3-4	38%
Pacific	8%	Level 5-6	21%
Asian	10%	Level 7-8	24%
Other	5%	Level 9-10	0%

<sup>\*</sup>Total may exceed 100% as some students identify with more than one ethnicity.

Disclaimer: The results in this report are generated from data submitted by Tertiary Education Organisations, While efforts have been made to verify the information, the Tertiary Education Commission does not attest to the accuracy or completeness of the results.

Report Version: 3 Date Effective: 21 August, 2010

# The Performance of Tertiary Education Organisations



## Waiariki Institute of Technology


## Organisation Type: Institute of Technology or Polytechnic Year: 2009




This measure shows the proportion of courses in a given year that are successfully completed.



This measure shows the proportion of students in a given year who complete a qualification.



This measure shows the proportion of students in a given year who progress to study at a higher level after completing a qualification at levels 1 - 4.



This measure shows the proportion of students in a given year that complete a qualification or re-enrol at the same tertiary education organisation in the following year.

#### Context

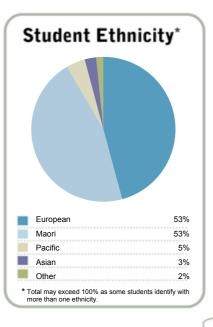
Students:

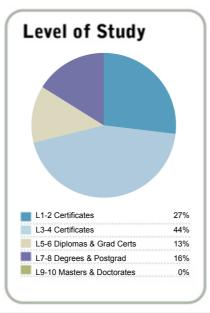
EFTS\*: 2895

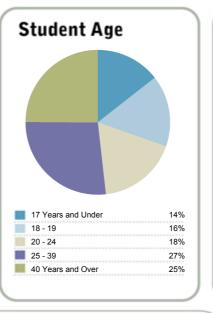
5724

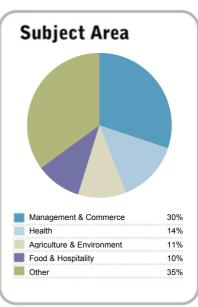
Further information about student characteristics may be available on the organisation's website.

\* Number of equivalent full time students.











Contacts

Utuhina ROTORUA 3046 New Zealand 07 346 8999

www.waiariki.ac.nz

Disclaimer: The results in this report are generated from data submitted by Tertiary Education Organisations. While efforts have been made to verify the information, the Tertiary Education Commission does not attest to the accuracy or completeness of the results.

Report Name: Waiariki Institute of Technology

Report Version: 3

Date Effective: 1 September, 2010

Page Title: Educational Performance & Contextual Information Date/Time Created: 03/09/2010 - 16:39

# The Performance of Tertiary Education Organisations



## Waiariki Institute of Technology

Organisation Type: Institute of Technology or Polytechnic Year: 2009



### Successful Completion of Courses

This measure shows the proportion of courses in a given year that are successfully completed.

	· · · · · · · · · · · · · · · · · · ·		
	Median:	70%	
1	Christchurch Polytechnic Inst of	78%	
2	Aoraki Polytechnic	76%	
3	Manukau Institute of Technology	76%	
4	Waikato Institute of Technology	76%	
5	Unitec New Zealand	75%	
6	Otago Polytechnic	74%	
7	Tai Poutini Polytechnic	73%	
8	Whitireia Community Polytechnic	73%	
9	Northland Polytechnic	72%	
10	Telford Rural Polytechnic	72%	
11	Nelson Marlborough Inst of	68%	
12	Bay of Plenty Polytechnic	68%	
13	Eastern Institute of Technology	67%	
14	Wellington Institute of Technology	67%	
15	Southern Institute of Technology	66%	
16	Western Institute of Technology	65%	
17	Open Polytechnic	62%	
18	Tairawhiti Polytechnic	59%	
19	Universal College of Learning	56%	
20	Waiariki Institute of Technology	50%	



### Completion of Qualifications

This measure shows the proportion of students in a given year who complete a qualification.

	Median:	51%	
1	Waikato Institute of Technology	65%	
2	Otago Polytechnic	64%	
3	Manukau Institute of Technology	58%	
4	Telford Rural Polytechnic	58%	
5	Wellington Institute of Technology	57%	
6	Whitireia Community Polytechnic	56%	
7	Unitec New Zealand	55%	
8	Bay of Plenty Polytechnic	55%	
9	Christchurch Polytechnic Inst of	54%	
10	Aoraki Polytechnic	51%	l
11	Nelson Marlborough Inst of	51%	
12	Western Institute of Technology	45%	
13	Universal College of Learning	45%	
14	Tai Poutini Polytechnic	44%	
15	Tairawhiti Polytechnic	44%	
16	Northland Polytechnic	44%	
17	Eastern Institute of Technology	43%	
18	Southern Institute of Technology	42%	
19	Waiariki Institute of Technology	34%	
20	Open Polytechnic	21%	



## Student Progression to Higher Level Study

This measure shows the proportion of students in a given year who progress to study at a higher level after completing a qualification at levels 1 - 4.





## Students **Retained in Study**

This measure shows the proportion of students in a given year that complete a qualification or re-enrol at the same tertiary education organisation in the following year.

	Median:	47%	
1	Telford Rural Polytechnic	68%	
2	Unitec New Zealand	59%	
3	Universal College of Learning	53%	
4	Manukau Institute of Technology	52%	
5	Waikato Institute of Technology	51%	
6	Wellington Institute of Technology	51%	
7	Whitireia Community Polytechnic	49%	
8	Eastern Institute of Technology	49%	
9	Nelson Marlborough Inst of	47%	
10	Otago Polytechnic	47%	
11	Northland Polytechnic	46%	
12	Bay of Plenty Polytechnic	45%	
13	Christchurch Polytechnic Inst of	44%	
14	Tairawhiti Polytechnic	43%	
15	Western Institute of Technology	40%	
16	Southern Institute of Technology	38%	
17	Waiariki Institute of Technology	28%	
18	Aoraki Polytechnic	27%	
19	Tai Poutini Polytechnic	26%	
20	Open Polytechnic	24%	

	How to read th	ne graphs:	
00	Lorem ipsum	00%	
	Organisation	^ Percentage	Performance

Disclaimer: The results in this report are generated from data submitted by Tertiary Education Organisations. While efforts have been made to verify the information, the Tertiary Education Commission does not attest to the accuracy or completeness of the results

Report Name: Waiariki Institute of Technology Page Title: Comparative Educational Performance Date/Time Created: 03/09/2010 - 16:39

Report Version: 3

Date Effective: 1 September, 2010