

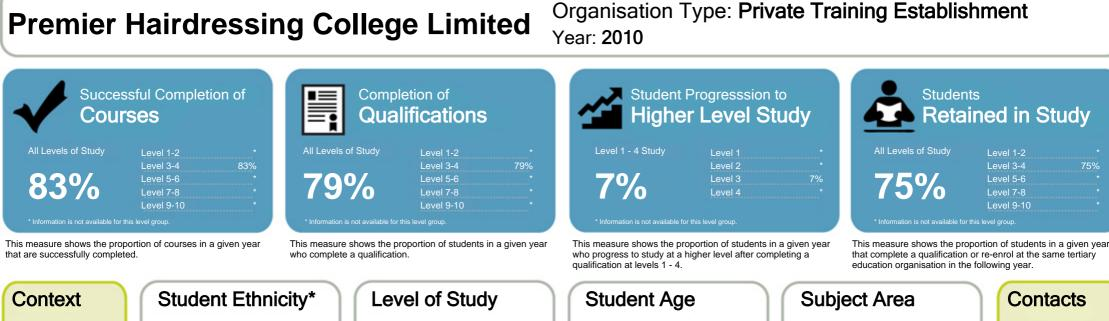
Tertiary Education Commission Te Amorangi Mātauranga Matua

#### The Private Training Establishment sector

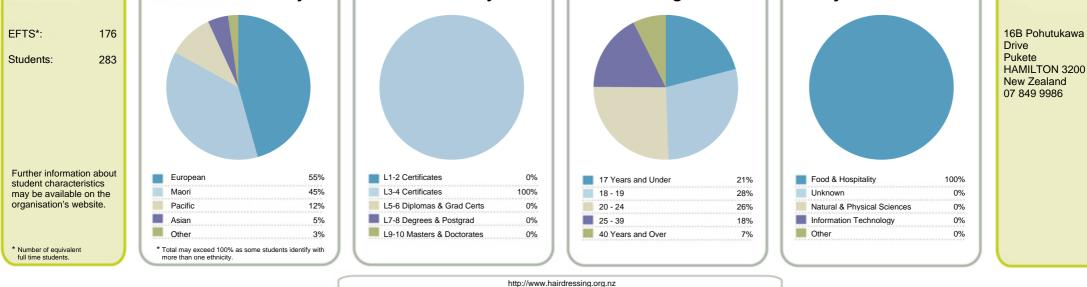
#### Year: 2010

	ccessful Corr D <b>UISES</b>	pletion of		Completion Qualific		Student F Highe	<sup>o</sup> rogresssi <b>r Level</b>			tudents Retained	d in Stud
	vel 1-2	81%		Level 1-2	88%	Level 1	* %			evel 1-2	92%
	vel 3-4	76%		Level 3-4	71%	Level 2	13%			evel 3-4	58%
	vel 5-6	77%		Level 5-6	77%	Level 3	34%			evel 5-6	68%
Lev	vel 7-8	84%		Level 7-8 Level 9-10	84% 88%	Level 4	20%			evel 7-8 evel 9-10	74% 75%
					on of students in a given		portion of stude		This measure sho		
About the P	Private Train	dividual Private Tr	ment sector	Government Training Est		year who progress to study a a qualification at levels 1 - 4.	at a higher level		year that complete tertiary education		r re-enrol at the sar e following year. 46,984
n 2010, the TE Establishments Component fund	Private Traini EC funded 196 inc s (PTEs) through nd, for fewer than	dividual Private Tr	nent sector	nplete a qualification. Government Training Est The governmer	e expectations of t ablishment sector nt expects PTEs to:	year who progress to study a a qualification at levels 1 - 4.	at a higher level	after completing Context Number of stu	year that complete tertiary education	organisation in th	e following year. 46,98-
About the P n 2010, the TEC Establishments Component fund full-time student	Private Traini EC funded 196 ind s (PTEs) through nd, for fewer than nt places.	dividual Private Tr its Student Achiev 20 to over 1,500	nent sector aining ement equivalent	Training Est The government The governmer Enable employ	t expectations of t ablishment sector nt expects PTEs to: e students to complete h yment or higher-level ed	year who progress to study a a qualification at levels 1 - 4. he Private igh-quality qualifications that lucation	at a higher level	after completing Context Number of stu	year that complete tertiary education idents in total: uivalent full- time s	organisation in th	e following year. 46,98- 26,67
About the P n 2010, the TEC Establishments Component fund ull-time student Comparing PTE	Private Traini EC funded 196 inc s (PTEs) through nd, for fewer than	dividual Private Tr its Student Achiev 20 to over 1,500 It due to additiona	nent sector aining ement equivalent	Training Est The government The governmer Enable employ Deliver provisi	t expectations of t ablishment sector int expects PTEs to: e students to complete h yment or higher-level ed r tailored learning oppor ion and Pasifika learning	year who progress to study a a qualification at levels 1 - 4. <b>he Private</b> igh-quality qualifications that lucation tunities, such as marae and i g enviornments and training	at a higher level	after completing Context Number of stu Number of eq	year that complete tertiary education idents in total: uivalent full- time s	organisation in th student places:	e following year. 46,98- 26,67
About the P n 2010, the TEC Establishments Component fund ull-time student Comparing PTE some PTEs, and	Private Traini EC funded 196 ind s (PTEs) through nd, for fewer than nt places. Es may be difficu nd also the differe	dividual Private Tr its Student Achiev 20 to over 1,500 It due to additiona nt sizes of PTEs.	ment sector aining rement equivalent I funding for	Training Est The government The governmer Enable employ Deliver provisi	t expectations of t ablishment sector int expects PTEs to: e students to complete h yment or higher-level ed r tailored learning oppor	year who progress to study a a qualification at levels 1 - 4. <b>he Private</b> igh-quality qualifications that lucation tunities, such as marae and i g enviornments and training	at a higher level	after completing Context Number of stu Number of eq Student ethn	year that complete tertiary education idents in total: uivalent full- time s icity*	student places:	e following year. 46,98- 26,67 <b>Jdy</b>
About the P n 2010, the TEC Establishments Component fund ull-time student Comparing PTE some PTEs, and The nature of er performance as	Private Traini EC funded 196 ind s (PTEs) through nd, for fewer than nt places. Es may be difficu	dividual Private Tr its Student Achiev 20 to over 1,500 It due to additiona nt sizes of PTEs. pecific PTE will inf ity of the provisior	ment sector aining rement equivalent I funding for luence its b. For	Training Est The government Enable employ Deliver provisi Provide	t expectations of t ablishment sector int expects PTEs to: e students to complete h yment or higher-level ed r tailored learning oppor ion and Pasifika learning	year who progress to study a a qualification at levels 1 - 4. <b>he Private</b> igh-quality qualifications that lucation tunities, such as marae and i g enviornments and training	at a higher level	after completing Context Number of stu Number of eq Student ethn European	idents in total: uivalent full- time s icity*	student places: Level of stu Level 1-2	e following year. 46,98 26,67 <b>Jdy</b> 09
About the P n 2010, the TEO Establishments Component fund full-time student Comparing PTE some PTEs, and The nature of er performance as example, part-tio or family commi	Private Traini EC funded 196 ind s (PTEs) through nd, for fewer than nt places. Es may be difficu nd also the differe enrolments at a sp s well as the qual	dividual Private Tr its Student Achiev 20 to over 1,500 It due to additiona nt sizes of PTEs. pecific PTE will inf ity of the provisior ural students ofter not devote as muc	ment sector aining rement equivalent I funding for luence its . For . For . have work h time and	The government Training Est The governmer Enable employ Deliver provisi Provide Tertiary Edu	t expectations of t ablishment sector ablishment sector ablishment sector at expects PTEs to: e students to complete h yment or higher-level ed r tailored learning oppor on and Pasifika learning e speicalised qualification ucation Strategy ducation Strategy calls for	year who progress to study a a qualification at levels 1 - 4. <b>he Private</b> igh-quality qualifications that lucation tunities, such as marae and i g enviornments and training	et tertiary	after completing Context Number of stu Number of eq Student ethn European Maori	icity*	student places: Level of stu Level 1-2 Level 3-4	e following year. 46,98 26,67 <b>Jdy</b> 09 559





www.tec.govt.nz





### Premier Hairdressing College Limited

Median: 81%

Organisation Type: **Private Training Establishment** Year: **2010** 

Median: 22%

Successful Completion of Courses



This measure shows the proportion of courses in a given year that are successfully completed.

EDENZ Colleges Ltd	100%	1	A
Manaakitanga Aotearoa Charitable Trust	100%	1	A
New Zealand School of Radio Limited	100%	1	AI
Occupational Safety Management (NZ) Ltd	100%	1	A
Peter Minturn (NZ) Goldsmith School	100%	1	A
The Film School	100%	1	Aı
Tipu Ora	100%	1	Ba
Corporate Academy Group	99%	1	С
NZ Inst of Electrolysis & Beauty Therapy	99%	1	C
College of Law NZ	99%	1	С
NZ School of Outdoor Studies Limited	98%	1	С
New Zealand College of Chiropractic	97%	1	Ea
Success Maker Education Centre	97%	1	E
Eastwest Coll of Intercultural Studies	96%	1	Er
New Zealand Training Centre	95%	1	Fa
Mr Barber Training Centre	95%	1	М
Queenstown Resort College	95%	1	N
Pathways Bible and Mission College	95%	1	N
Good Shepherd College - Te Hepara Pai	95%	1	N
ACE Development	94%	1	Pa
Travel Careers & Training Limited	93%	1	Pa
	Manaakitanga Aotearoa Charitable Trust New Zealand School of Radio Limited Occupational Safety Management (NZ) Ltd Peter Minturn (NZ) Goldsmith School The Film School Tipu Ora Corporate Academy Group NZ Inst of Electrolysis & Beauty Therapy College of Law NZ NZ School of Outdoor Studies Limited New Zealand College of Chiropractic Success Maker Education Centre Eastwest Coll of Intercultural Studies New Zealand Training Centre Mr Barber Training Centre Queenstown Resort College Pathways Bible and Mission College Good Shepherd College - Te Hepara Pai ACE Development	Manaakitanga Aotearoa Charitable Trust100%New Zealand School of Radio Limited100%Occupational Safety Management (NZ) Ltd100%Peter Minturn (NZ) Goldsmith School100%The Film School100%Tipu Ora100%Corporate Academy Group99%NZ Inst of Electrolysis & Beauty Therapy99%College of Law NZ99%NZ School of Outdoor Studies Limited98%New Zealand College of Chiropractic97%Success Maker Education Centre97%Eastwest Coll of Intercultural Studies96%New Zealand Training Centre95%Queenstown Resort College95%Pathways Bible and Mission College95%Good Shepherd College - Te Hepara Pai95%ACE Development94%	Manaakitanga Aotearoa Charitable Trust100%1New Zealand School of Radio Limited100%1Occupational Safety Management (NZ) Ltd100%1Peter Minturn (NZ) Goldsmith School100%1The Film School100%1Tipu Ora100%1Corporate Academy Group99%1NZ Inst of Electrolysis & Beauty Therapy99%1College of Law NZ99%1NZ School of Outdoor Studies Limited98%1New Zealand College of Chiropractic97%1Success Maker Education Centre97%1Restwest Coll of Intercultural Studies96%1New Zealand Training Centre95%1Queenstown Resort College95%1Pathways Bible and Mission College95%1ACE Development94%1



This measure shows the proportion of students in a given year who complete a qualification.

	Ν	ledian: 75%
1	Action Adventure	100%
1	AIS St Helens	100%
1	AMES Training and Resource Centre Ltd	100%
1	Anamata PTE - Whakatane	100%
1	Ardmore Flying School	100%
1	Aromaflex Academy	100%
1	Bay of Plenty College of Homeopathy Ltd	100%
1	Canterbury College of Natural Medicine	100%
1	Carey Baptist College	100%
1	College of Law NZ	100%
1	Corporate Academy Group	100%
1	Eastwest Coll of Intercultural Studies	100%
1	EDENZ Colleges Ltd	100%
1	English Teaching College	100%
1	Faith Bible College	100%
1	Manaakitanga Aotearoa Charitable Trust	100%
1	New Zealand College of Chinese Medicine	100%
1	New Zealand School of Radio Limited	100%
1	NZ School of Acupuncture & TCM	100%
1	Pacific Int Hotel Management School Ltd	100%
1	Pathways Bible and Mission College	100%



This measure shows the proportion of students in a given year who progress to study at a higher level after completing a qualification at levels 1 - 4.

1	Eastwest Coll of Intercultural Studies	100%	
1	ICA	100%	
3	Natcoll Design Technology	83%	
4	Hungry Creek Art and Crafts School	74%	
5	AMES Training and Resource Centre Ltd	74%	
6	Whitecliffe College of Arts and Design	69%	
7	English Teaching College	67%	
7	New Zealand Tertiary College Limited	67%	
9	Advance Training Centres	65%	
10	Raffles College of Design and Commerce	64%	1
11	Te Kura Motuhake o Te Ataarangi Inc	60%	1
12	Learning Post Ltd	60%	1
13	Ministry Training College Of Nz	60%	1
14	Action Adventure	58%	1
15	International Travel College of NZ	58%	1
16	Te Wananga Takiura	58%	1
17	Alphacrucis Limited	55%	1
18	Faith Bible College	55%	1
19	Manaakitanga Aotearoa Charitable Trust	52%	1
20	Martin-Hautus	51%	2
21	Design and Arts College of NZ Ltd	51%	2



This measure shows the proportion of students in a given year that complete a qualification or re-enrol at the same tertiary education organisation in the following year.

Median: 69%

1	Air New Zealand Aviation Institute	100%
1	Horowhenua Learning Centre	100%
1	KAAT Trust	100%
1	Land Based Training Limited	100%
1	Manaakitanga Aotearoa Charitable Trust	100%
1	South Pacific Bible College	100%
1	Trade Education Limited	100%
8	The Film School	98%
9	Elliott Hairdressing Training Centre Ltd	97%
10	Ruraltec Limited	97%
11	NZ School of Outdoor Studies Limited	96%
12	Eastwest Coll of Intercultural Studies	95%
13	NZ Inst of Electrolysis & Beauty Therapy	95%
14	Mahurangi Technical Institute	95%
15	Blueprint for Learning	93%
16	New Zealand Radio Training School	92%
17	New Zealand College of Chiropractic	91%
18	NZ Institute of Education 2007 Limited	91%
19	South Seas Film & Television School Ltd	91%
20	AMES Training and Resource Centre Ltd	90%
21	EDENZ Colleges Ltd	90%



## Premier Hairdressing College Limited

Successful Completion of

Modian: 81%

This measure shows the proportion of courses in a given year that are successfully completed.

Courses

		Median:	81%		
22	Mahurangi Technical Institute		93%	1	Pe
23	National College of Security Personnel		93%	1	Ra
24	Carey Baptist College		93%	1	St
25	Ashton Warner Nanny Academy		93%	1	Та
26	South Seas Film & Television School Ltd		93%	1	Te
27	Nelson Technical Institute Ltd		92%	1	Th
28	NZ Institute of Education 2007 Limited		92%	1	T۲
29	Airways Training Centre		92%	1	Tij
30	Target Education		92%	1	W
31	Te Wananga Whare Tapere O Takitimu		91%	1	W
32	Pacific Int Hotel Management School Ltd		91%	32	Ag
33	Faith Bible College		91%	33	NZ
34	Sir George Seymour College		90%	34	Ne
35	Porse ECE Training (NZ) Limited		90%	35	AI
36	Bethlehem Institute Limited		90%	36	Mi
37	Alpha Training Centre		90%	37	EI
38	New Zealand College of Chinese Medicine		89%	38	M
39	Techtorium NZ Institute of IT Ltd		89%	39	Pe
40	English Teaching College		89%	40	NZ
41	New Zealand Tertiary College Limited		88%	41	Si
42	Taruna College		88%	42	T٢



Completion of **Qualifications** 

This measure shows the proportion of students in a given year who complete a qualification.

		Median:	75%
1	Peter Minturn (NZ) Goldsmith School		100%
1	Rangi Ruru Early Childhood College		100%
1	Stott's Cengage Education		100%
1	Taranaki Educare		100%
1	Te Wananga Whare Tapere O Takitimu		100%
1	The Film School		100%
1	The Hairdressing College		100%
1	Tipu Ora		100%
1	Whitecliffe College of Arts and Design		100%
1	Whitireia Performing Arts Company Ltd		100%
32	Agriculture New Zealand		99%
33	NZ Inst of Electrolysis & Beauty Therapy		99%
34	New Zealand School of Education Limited		99%
35	Alpha Training Centre		97%
36	Ministry Training College Of Nz		96%
37	Elliott Hairdressing Training Centre Ltd		96%
38	Mr Barber Training Centre		96%
39	People Potential Limited		95%
40	NZ School of Outdoor Studies Limited		95%
41	Sir George Seymour College		95%
42	The Learning Connexion Limited		94%



Year: 2010

Organisation Type: Private Training Establishment

Median: 22%

This measure shows the proportion of students in a given year who progress to study at a higher level after completing a qualification at levels 1 - 4.

		moulan.	22 /0	
22	Information Technology Training Inst.		50%	22
22	Metro Training Services (MTS)		50%	23
22	NZIH		50%	24
22	Peter Minturn (NZ) Goldsmith School		50%	25
22	Taranaki Educare		50%	26
27	Sir George Seymour College		49%	27
28	Fashion and Faces International		49%	28
29	Rapu Ki Rua Institute		48%	29
30	Land Based Training Limited		44%	30
30	Waikato School of Hairdressing Limited		44%	31
32	ATC New Zealand		44%	32
33	Fairview Educational Services Limited		43%	33
34	New Zealand Management Academies		43%	34
35	Hair to Train		43%	35
36	Excel Ministries - Performing Arts		41%	36
37	NZ Institute of Education 2007 Limited		40%	37
38	The Hairdressing College		40%	38
39	Winters School of Hairdressing 2008		39%	39
40	New Zealand Welding School		39%	40
41	Headquarters Hairdressing Academy Ltd		38%	41
42	Academy Group (NZ) Limited		36%	42



This measure shows the proportion of students in a given year that complete a qualification or re-enrol at the same tertiary education organisation in the following year.

	Me	dian:	69%
22	Mr Barber Training Centre		89%
23	Sir George Seymour College		88%
24	Queenstown Resort College		88%
25	New Zealand School of Radio Limited		88%
26	New Zealand Training Centre		87%
27	Faith Bible College		86%
28	Solomon Group		86%
29	The National School of Aesthetics		85%
30	Excel Ministries - Performing Arts		85%
31	The Hairdressing College		85%
32	Rangi Ruru Early Childhood College		85%
33	New Zealand College of Chinese Medicine		85%
34	Design and Arts College of NZ Ltd		84%
35	Alpha Training Centre		84%
36	Peter Minturn (NZ) Goldsmith School		83%
37	NZ School of Acupuncture & TCM		83%
38	Rapu Ki Rua Institute		82%
39	Ardmore Flying School		82%
40	Kyrewood Equestrian Centre Limited		82%
41	Lifeway College		81%
42	Wellington Nannies College Limited		81%



## Premier Hairdressing College Limited

Organisation Type: **Private Training Establishment** Year: **2010** 

Successful Completion of Courses



This measure shows the proportion of courses in a given year that are successfully completed. This measure show who complete a quite the successful the succ

		Median:	81%		
43	South Pacific Bible College		88%	43	Μ
44	Land Based Training Limited		88%	44	Т
45	Trinity Methodist Theological College		88%	45	La
46	Praxis		88%	46	A
47	Blueprint for Learning		88%	47	Т
48	New Zealand Inst of Fashion Tech Ltd		88%	48	P
49	NZ School of Acupuncture & TCM		87%	49	A
50	Lifeway College		87%	50	н
51	Air New Zealand Aviation Institute		87%	51	In
52	Information Technology Training Inst.		87%	52	в
53	North Shore International Academy (NSIA)		87%	53	s
54	Canterbury College of Natural Medicine		87%	54	W
55	Ardmore Flying School		87%	55	Ν
56	NZ College of Early Childhood Education		86%	56	Ν
57	Netcor Campus (NZ Education & Tourism)		86%	57	s
58	Tectra Limited		86%	58	Т
59	Electec National College of Tech Ltd		86%	59	Ν
60	Rangi Ruru Early Childhood College		86%	60	A
61	People Potential Limited		86%	61	Т
62	Freelance Animation School Limited		86%	62	Т
63	The Cut Above Academy Limited		86%	63	A



Completion of

This measure shows the proportion of students in a given year who complete a qualification.

		Median:	75%
43	Mahurangi Technical Institute		93%
44	Travel Careers & Training Limited		92%
45	Land Based Training Limited		91%
46	Ashton Warner Nanny Academy		91%
47	The College of Future Learning NZ Ltd		90%
48	Porse ECE Training (NZ) Limited		90%
49	Airways Training Centre		90%
50	Hungry Creek Art and Crafts School		88%
51	Information Technology Training Inst.		88%
52	Blueprint for Learning		88%
53	South Seas Film & Television School Ltd		88%
54	Waikato Institute for Leisure and Sport		87%
55	New Zealand Management Academies		87%
56	New Zealand Career College Ltd		87%
57	South Pacific Bible College		87%
58	Taruna College		86%
59	National College of Security Personnel		86%
60	Air New Zealand Aviation Institute		85%
61	The Cut Above Academy Limited		85%
62	Tectra Limited		85%
63	Avonmore Tertiary Institute		84%



This measure shows the proportion of students in a given year who progress to study at a higher level after completing a qualification at levels 1 - 4.

			weulan.	2270		
	43	New Zealand Institute of Sport		36%	43	Wellcare Ed
•	44	Workforce Development Limited		36%	44	Academy G
•	45	Pacific Training Institute (PTI)		33%	45	Ashton War
•	45	Palmerston North School of Design Ltd		33%	46	Media Desig
•	45	Patricks School of Hairdressing Limited		33%	47	ACE Develo
•	48	The Cut Above Academy Limited		32%	48	Taruna Colle
•	49	Adventure Education		32%	49	Samala Rob
•	50	BEST Pacific Institute of Education Ltd		30%	50	Natcoll Desi
•	51	New Zealand Career College Ltd		28%	51	Advance Tra
•	52	Mara Marketing Limited		28%	52	Internationa
	53	Agribusiness Training Limited		28%	53	AIS St Heler
•	54	Quantum Education Group Limited		28%	54	Phlair Intern
•	55	Agriculture New Zealand		27%	55	Travel Care
•	56	PEI		27%	56	Agriculture N
•	57	Tectra Limited		27%	57	Pathways B
•	58	Lifeway College		27%	58	Bethlehem I
	59	Quantum Education Group ES Ltd		27%	59	Hair to Train
•	60	New Zealand Inst of Fashion Tech Ltd		27%	60	Corporate A
•	61	Institute of Applied Learning Limited		27%	61	Te Wananga
•	62	Auckland City Training School		25%	62	Whitecliffe C
	63	Quantum Education Group QT Limited		25%	63	BEST Pacifi



This measure shows the proportion of students in a given year that complete a qualification or re-enrol at the same tertiary education organisation in the following year.

Median:	22%			Median:	69%
	36%	43	Wellcare Education Limited		81%
	36%	44	Academy Group (NZ) Limited		81%
	33%	45	Ashton Warner Nanny Academy		80%
	33%	46	Media Design School Limited		80%
	33%	47	ACE Development		79%
	32%	48	Taruna College		79%
	32%	49	Samala Robinson Academy Ltd		79%
	30%	50	Natcoll Design Technology		79%
	28%	51	Advance Training Centres		79%
	28%	52	International Pacific College NZ		79%
	28%	53	AIS St Helens		78%
	28%	54	Phlair International College		78%
	27%	55	Travel Careers & Training Limited		78%
	27%	56	Agriculture New Zealand		78%
	27%	57	Pathways Bible and Mission College		78%
	27%	58	Bethlehem Institute Limited		78%
	27%	59	Hair to Train		77%
	27%	60	Corporate Academy Group		77%
	27%	61	Te Wananga Whare Tapere O Takitimu		77%
	25%	62	Whitecliffe College of Arts and Design		77%
	25%	63	BEST Pacific Institute of Education Ltd		77%



## **Premier Hairdressing College Limited**

Successful Completion of Courses

This measure shows the proportion of courses in a given year that are successfully completed.

	Median:	81%		
64	Ministry Training College Of Nz	86%	64	Nev
65	Auckland City Training School	85%	65	Solo
66	New Zealand Skydiving School Ltd	85%	66	We
67	Wellcare Education Limited	85%	67	Fre
68	NZ Graduate School of Education Limited	85%	68	Adv
69	Te Wananga Takiura	84%	69	Cor
70	Ellipse Institute	84%	70	The
71	Aperfield Montessori Trust	84%	71	Aro
72	Media Design School Limited	84%	72	Nev
73	The National School of Aesthetics	84%	73	NZ
74	Premier Hairdressing College Limited	83%	74	We
74 75	Premier Hairdressing College Limited Solomon Group	<mark>83%</mark> 83%	74 75	We NZ
	• •			
75	Solomon Group	83%	75	NZ
75 76	Solomon Group AIS St Helens	83% 83%	75 76	NZ Hea
75 76 77	Solomon Group AIS St Helens Whitecliffe College of Arts and Design	83% 83% 83%	75 76 77	NZ Hea Rur
75 76 77 78	Solomon Group AIS St Helens Whitecliffe College of Arts and Design Laidlaw College Incorporated	83% 83% 83% 83%	75 76 77 78	NZ Hea Rur NZ
75 76 77 78 79	Solomon Group AIS St Helens Whitecliffe College of Arts and Design Laidlaw College Incorporated Vineyard College	83% 83% 83% 83% 83%	75 76 77 78 79	NZ Hea Rur NZ Hai
75 76 77 78 79 80	Solomon Group AIS St Helens Whitecliffe College of Arts and Design Laidlaw College Incorporated Vineyard College Action Adventure	83% 83% 83% 83% 83% 82%	75 76 77 78 79 80	NZ Hea Rur NZ Hai
75 76 77 78 79 80 81	Solomon Group AIS St Helens Whitecliffe College of Arts and Design Laidlaw College Incorporated Vineyard College Action Adventure New Zealand Career College Ltd	83% 83% 83% 83% 83% 82%	75 76 77 78 79 80 81	NZ Hea Rur NZ Hair Life



This measure shows the proportion of students in a given year who complete a qualification.

		Median:	75%
64	New Zealand Radio Training School		84%
65	Solomon Group		83%
66	Wellington Nannies College Limited		83%
67	Freelance Animation School Limited		83%
68	Advanced Training Academy Limited		83%
69	Construction Trade Training Unit		82%
70	The National School of Aesthetics		82%
71	Aronui Technical Training Centre		82%
72	New Zealand Training Centre		82%
73	NZ College of Early Childhood Education		82%
74	Wellpark College		82%
75	NZ College of Massage		82%
76	Headquarters Hairdressing Academy Ltd		81%
77	Ruraltec Limited		80%
78	NZ Institute of Education 2007 Limited		80%
79	Hair to Train		80%
80	Lifeway College		80%
81	Media Design School Limited		80%
82	Kyrewood Equestrian Centre Limited		80%
83	Premier Hairdressing College Limited		79%
84	Techtorium NZ Institute of IT Ltd		79%



Year: 2010

Madian, 750

Organisation Type: Private Training Establishment

Median: 22%

This measure shows the proportion of students in a given year who progress to study at a higher level after completing a qualification at levels 1 - 4.

			0
64	Aronui Technical Training Centre	25%	64
65	Advanced Training Academy Limited	25%	65
65	The Hairdressing Academy & Col of Beauty	25%	66
65	Turanga Ararau	25%	67
65	Whitireia Performing Arts Company Ltd	25%	68
69	Avonmore Tertiary Institute	24%	69
70	Onsite Education	24%	6 70
71	Aromaflex Academy	24%	6 71
72	Polyethnic Institute of Studies	23%	6 72
73	The NZ School of Travel & Tourism	22%	6 73
74	North Shore International Academy (NSIA)	22%	б <b>7</b> 4
75	NZ College of Massage	21%	6 75
76	Going Places Education Ltd	21%	6 76
77	Ruraltec Limited	21%	6 77
78	MSL Training Ltd	21%	6 78
79	Academy of Diving Trust	20%	6 79
80	Naturopathic College of New Zealand	20%	6 80
81	New Zealand College of Chinese Medicine	19%	6 81
82	Anamata PTE - Whakatane	19%	6 82
82	Success Maker Education Centre	19%	6 83
84	Framework Solutions Limited	18%	6 84
	<ul> <li>65</li> <li>65</li> <li>65</li> <li>69</li> <li>70</li> <li>71</li> <li>72</li> <li>73</li> <li>74</li> <li>75</li> <li>76</li> <li>77</li> <li>78</li> <li>79</li> <li>80</li> <li>81</li> <li>82</li> <li>82</li> </ul>	<ul> <li>Advanced Training Academy Limited</li> <li>Advanced Training Academy Limited</li> <li>The Hairdressing Academy &amp; Col of Beauty</li> <li>Turanga Ararau</li> <li>Whitireia Performing Arts Company Ltd</li> <li>Avonmore Tertiary Institute</li> <li>Onsite Education</li> <li>Aromaflex Academy</li> <li>Polyethnic Institute of Studies</li> <li>The NZ School of Travel &amp; Tourism</li> <li>North Shore International Academy (NSIA)</li> <li>NZ College of Massage</li> <li>Going Places Education Ltd</li> <li>Ruraltec Limited</li> <li>MSL Training Ltd</li> <li>Naturopathic College of New Zealand</li> <li>New Zealand College of Chinese Medicine</li> <li>Success Maker Education Centre</li> </ul>	65Advanced Training Academy Limited25%65The Hairdressing Academy & Col of Beauty25%65Turanga Ararau25%65Turanga Ararau25%66Whitireia Performing Arts Company Ltd25%67Avonmore Tertiary Institute24%70Onsite Education24%71Aromaflex Academy24%72Polyethnic Institute of Studies23%73The NZ School of Travel & Tourism22%74North Shore International Academy (NSIA)22%75NZ College of Massage21%76Going Places Education Ltd21%78MSL Training Ltd21%79Academy of Diving Trust20%80Naturopathic College of Chinese Medicine19%81New Zealand College of Chinese Medicine19%82Success Maker Education Centre19%



This measure shows the proportion of students in a given year that complete a qualification or re-enrol at the same tertiary education organisation in the following year.

Modian: 60%

		Median:	69%
64	Porse ECE Training (NZ) Limited		77%
65	New Zealand Tertiary College Limited		76%
66	Te Wananga Takiura		76%
67	Premier Hairdressing College Limited		75%
68	Pacific Int Hotel Management School Ltd		75%
69	Elite Int School Of Beauty Therapy		74%
70	College of Law NZ		74%
71	Te Kura Motuhake o Te Ataarangi Inc		74%
72	New Zealand Inst of Fashion Tech Ltd		74%
73	Academy of Diving Trust		74%
74	Community Colleges New Zealand Ltd		73%
75	Aronui Technical Training Centre		73%
76	Turanga Ararau		73%
77	Carey Baptist College		73%
78	The Nanny Centre NZ		72%
79	Techtorium NZ Institute of IT Ltd		72%
80	Te Ata Hou Trust		72%
81	New Zealand School of Education Limited		72%
82	Canterbury College of Natural Medicine		72%
83	Wellpark College		71%
84	Freelance Animation School Limited		71%




### **Premier Hairdressing College Limited**

Successful Completion of Courses

This measure shows the proportion of courses in a given year that are successfully completed.

	Med	ian:	81%		
85	Academy of Diving Trust		82%	85	٧
86	Agriculture New Zealand		82%	86	C
87	AMES Training and Resource Centre Ltd		81%	87	h
88	Martin-Hautus		81%	88	5
89	Waikato Institute for Leisure and Sport		81%	89	Ν
90	Ruraltec Limited		81%	90	٧
91	The College of Future Learning NZ Ltd		81%	91	٢
92	Wellington Nannies College Limited		81%	92	F
93	The Professional Bar & Restaurant School		81%	93	٧
94	New Zealand Management Academies		81%	94	F
95	Winters School of Hairdressing 2008		81%	95	٢
96	Palmerston North School of Design Ltd		81%	96	F
97	New Zealand Radio Training School		81%	97	H
98	Samala Robinson Academy Ltd		80%	98	F
99	Waikato School of Hairdressing Limited		80%	99	٢
100	Maata Waka Enterprises		80%	100	F
101	New Zealand School of Education Limited		79%	101	F
102	Excel Ministries - Performing Arts		79%	102	٦
103	International Pacific College NZ		79%	103	٢
104	Catholic Institute of Aotearoa NZ		79%	104	F
105	Turanga Ararau		79%	105	C



This measure shows the proportion of students in a given year

Qualifications

Completion of

	Media	an:	75%
85	Winters School of Hairdressing 2008		78%
86	Good Shepherd College - Te Hepara Pai		78%
87	International College of Camille		78%
88	Samala Robinson Academy Ltd		78%
89	MSL Training Ltd		78%
90	Wellcare Education Limited		77%
91	KAAT Trust		77%
92	Academy of Diving Trust		76%
93	Waikato Institute of Education		76%
94	Auckland City Training School		76%
95	New Zealand Inst of Fashion Tech Ltd		75%
96	Auckland Hotel & Chefs Training School		75%
97	Horowhenua Learning Centre		75%
98	Ag Challenge Limited		74%
99	Natcoll Design Technology		74%
100	ATC New Zealand		74%
101	Adventure Education		74%
102	The Sir Edmund Hillary Outdoor Pursuits		74%
103	Netcor Campus (NZ Education & Tourism)		74%
104	Advance Training Centres		74%
105	Going Places Education Ltd		74%

Student Progresssion to Higher Level Study

Year: 2010

Modian: 75%

Organisation Type: Private Training Establishment

This measure shows the proportion of students in a given year who progress to study at a higher level after completing a qualification at levels 1 - 4.

		h	viedian:	22%		
>	85	Wellington Nannies College Limited		18%	85	The College
5	86	Stott's Cengage Education		18%	86	Internationa
>	87	Vineyard College		17%	87	NZ College
5	88	Pathways Bible and Mission College		17%	88	DAS Interna
5	88	Solomon Group		17%	89	Headquarte
5	90	NZ School of Food and Wine Ltd		16%	90	Auckland He
5	91	Computer Power (NZ) Ltd (Spherion)		16%	91	Netcor Cam
5	92	Elliott Hairdressing Training Centre Ltd		15%	92	Computer P
5	92	Phlair International College		15%	93	NZ Graduat
5	94	Corporate Academy Group		15%	94	Anamata PT
5	95	AIS St Helens		14%	95	The Cut Abo
5	95	Electec National College of Tech Ltd		14%	96	Laidlaw Col
	95	Nelson Technical Institute Ltd		14%	97	Lotus Holist
5	95	Te Roopu A Iwi o Te Arawa		14%	98	Electec Nati
	99	National College of Security Personnel		14%	99	Airways Tra
5	100	Netcor Campus (NZ Education & Tourism)		14%	99	NZ School of
	101	Crown Institute of Studies		14%	101	Ag Challeng
ò	102	Ag Challenge Limited		14%	102	New Zealan
>	103	Elite Int School Of Beauty Therapy		13%	103	Ministry Tra
5	103	Waikato Institute of Education		13%	104	New Zealar
5	105	Samala Robinson Academy Ltd		13%	105	Gestalt Insti



This measure shows the proportion of students in a given year that complete a qualification or re-enrol at the same tertiary education organisation in the following year.

Median:	22%			Median:	69%
	18%	85	The College of Future Learning NZ Ltd		71%
	18%	86	International Travel College of NZ		71%
	17%	87	NZ College of Early Childhood Education		71%
	17%	88	DAS International Academy		71%
	17%	89	Headquarters Hairdressing Academy Ltd		71%
	16%	90	Auckland Hotel & Chefs Training School		70%
	16%	91	Netcor Campus (NZ Education & Tourism)		70%
	15%	92	Computer Power (NZ) Ltd (Spherion)		70%
	15%	93	NZ Graduate School of Education Limited		70%
	15%	94	Anamata PTE - Whakatane		70%
	14%	95	The Cut Above Academy Limited		70%
	14%	96	Laidlaw College Incorporated		70%
	14%	97	Lotus Holistic Centre		69%
	14%	98	Electec National College of Tech Ltd		69%
	14%	99	Airways Training Centre		69%
	14%	99	NZ School of Food and Wine Ltd		69%
	14%	101	Ag Challenge Limited		69%
	14%	102	New Zealand Institute of Sport		69%
	13%	103	Ministry Training College Of Nz		68%
	13%	104	New Zealand Welding School		67%
	13%	105	Gestalt Institute of NZ		67%



## Premier Hairdressing College Limited

Organisation Type: **Private Training Establishment** Year: **2010** 

Median: 22%

Successful Completion of Courses



This measure shows the proportion of courses in a given year that are successfully completed.

	Me	dian:	81%		
106	Hungry Creek Art and Crafts School		78%	106	International
107	Whitireia Performing Arts Company Ltd		78%	107	Design and
108	MSL Training Ltd		78%	108	Royal Busine
109	Ecumenical Board of Theological Studies		78%	109	The Professi
110	Bay of Plenty College of Homeopathy Ltd		78%	110	Ellipse Institu
111	Quantum Education Group QT Limited		77%	111	Turanga Ara
112	New Zealand Institute of Sport		77%	112	Vineyard Co
113	Royal Business College Limited		77%	113	Waikato Sch
114	AMS Group Training		77%	114	New Zealand
115	The Learning Connexion Limited		77%	115	NZ Graduate
116	Sue's Computer Training Company		77%	116	Excel Ministr
117	Kyrewood Equestrian Centre Limited		77%	117	DAS Internat
118	Gestalt Institute of NZ		77%	118	G & H Traini
119	Raffles College of Design and Commerce		76%	119	School of Bu
120	New Zealand Welding School		76%	120	North Shore
121	Phlair International College		76%	121	Praxis
122	Te Kura Motuhake o Te Ataarangi Inc		76%	122	Sue's Comp
123	Avonmore Tertiary Institute		76%	123	Maata Waka
124	Wellpark College		76%	124	SAE Institute
125	Agribusiness Training Limited		76%	125	Community (
126	Quantum Education Group ES Ltd		75%	126	New Zealand



Completion of

This measure shows the proportion of students in a given year who complete a qualification.

		Median:	75%
106	International Travel College of NZ		74%
107	Design and Arts College of NZ Ltd		73%
108	Royal Business College Limited		73%
109	The Professional Bar & Restaurant School		73%
110	Ellipse Institute		73%
111	Turanga Ararau		73%
112	Vineyard College		72%
113	Waikato School of Hairdressing Limited		72%
114	New Zealand Institute of Sport		71%
115	NZ Graduate School of Education Limited		71%
116	Excel Ministries - Performing Arts		71%
117	DAS International Academy		71%
118	G & H Training		71%
119	School of Business Ltd		70%
120	North Shore International Academy (NSIA)		70%
121	Praxis		69%
122	Sue's Computer Training Company		69%
123	Maata Waka Enterprises		69%
124	SAE Institute		68%
125	Community Colleges New Zealand Ltd		68%
126	New Zealand Welding School		68%



This measure shows the proportion of students in a given year who progress to study at a higher level after completing a qualification at levels 1 - 4.

	141	culan.	22 /0	
106	New Zealand Radio Training School		13%	1
107	Training For You Limited		12%	1
108	Travel Careers & Training Limited		12%	1
109	EDENZ Colleges Ltd		12%	1
109	School of Business Ltd		12%	1
111	The Professional Bar & Restaurant School		11%	1
112	The College of Future Learning NZ Ltd		11%	1
113	Ruben Blades Hairdressing Academy		11%	1
114	DAS International Academy		10%	1
115	Blueprint for Learning		10%	1
116	Kyrewood Equestrian Centre Limited		10%	1
116	Te Ata Hou Trust		10%	1
116	The National School of Aesthetics		10%	1
119	Waikato Institute for Leisure and Sport		10%	1
120	Porse ECE Training (NZ) Limited		9%	1
121	AMS Group Training		9%	1
122	Taruna College		8%	1
123	Air New Zealand Aviation Institute		8%	1
124	Premier Hairdressing College Limited		7%	1
125	Horowhenua Learning Centre		7%	1
125	NZ Inst of Electrolysis & Beauty Therapy		7%	1



This measure shows the proportion of students in a given year that complete a qualification or re-enrol at the same tertiary education organisation in the following year.

þ			Median:	69%
•	105	Sue's Computer Training Company		67%
	107	New Zealand Management Academies		66%
	108	Information Technology Training Inst.		66%
	109	International College of Camille		66%
	110	Winters School of Hairdressing 2008		65%
	111	Te Whare Wananga O Te Pihopatanga		65%
	112	English Teaching College		65%
	113	G & H Training		65%
	114	MSL Training Ltd		65%
	115	ATC New Zealand		64%
	116	Advanced Training Academy Limited		64%
	117	Hungry Creek Art and Crafts School		64%
	118	Aromaflex Academy		64%
	119	North Shore International Academy (NSIA)		63%
	120	National College of Security Personnel		63%
	121	New Zealand Career College Ltd		63%
	122	CPS Training		63%
	123	Target Education		62%
	124	Fashion and Faces International		62%
	125	Action Adventure		62%
	126	SAE Institute		62%



## Premier Hairdressing College Limited

Successful Completion of **Courses** 



This measure shows the proportion of courses in a given year that are successfully completed.

	М	ledian:	81%		
127	Design and Arts College of NZ Ltd		75%	127	New Zealand
128	DAS International Academy		75%	128	Gestalt Institu
129	Advance Training Centres		75%	129	Queenstown
130	Natcoll Design Technology		75%	130	Mara Marketi
131	Academy Group (NZ) Limited		75%	131	Success Mak
132	SAE Institute		75%	132	Patricks Scho
133	Going Places Education Ltd		74%	133	The Hairdres
134	Aronui Technical Training Centre		74%	134	BEST Pacific
135	Te Roopu A Iwi o Te Arawa		74%	135	Academy Gro
136	Auckland Hotel & Chefs Training School		74%	136	New Zealand
137	ATC New Zealand		74%	137	Trade Educat
138	Quantum Education Group Limited		74%	138	Learning Pos
139	G & H Training		74%	139	Quantum Edu
140	Pacific Training Institute (PTI)		74%	140	CPS Training
141	Horowhenua Learning Centre		73%	141	Fairview Edu
142	Metro Training Services (MTS)		73%	142	Te Kura Motu
143	Advanced Training Academy Limited		73%	143	Te Ata Hou T
144	Elite Int School Of Beauty Therapy		73%	144	Fashion and
145	Elliott Hairdressing Training Centre Ltd		71%	145	Quantum Edu
146	Alphacrucis Limited		71%	146	NZ School of
147	Lotus Holistic Centre		71%	147	Raffles Colleg



This measure shows the proportion of students in a given year who complete a qualification.

6			Median:	75%
6	127	New Zealand Tertiary College Limited		68%
6	128	Gestalt Institute of NZ		68%
6	129	Queenstown Resort College		68%
6	130	Mara Marketing Limited		67%
6	131	Success Maker Education Centre		67%
6	132	Patricks School of Hairdressing Limited		65%
6	133	The Hairdressing Academy & Col of Beauty		65%
6	134	BEST Pacific Institute of Education Ltd		65%
6	135	Academy Group (NZ) Limited		64%
6	136	New Zealand Skydiving School Ltd		64%
6	137	Trade Education Limited		64%
6	138	Learning Post Ltd		64%
6	139	Quantum Education Group QT Limited		63%
6	140	CPS Training		63%
6	141	Fairview Educational Services Limited		63%
6	142	Te Kura Motuhake o Te Ataarangi Inc		62%
6	143	Te Ata Hou Trust		62%
6	144	Fashion and Faces International		61%
6	145	Quantum Education Group Limited		61%
6	146	NZ School of Food and Wine Ltd		60%
6	147	Raffles College of Design and Commerce		60%



Year: 2010

Median: 75%

Organisation Type: Private Training Establishment

Modian:

This measure shows the proportion of students in a given year who progress to study at a higher level after completing a qualification at levels 1 - 4.

	Median:	22
127	Mr Barber Training Centre	e
128	Chubb Training Solutions	e
129	Wellcare Education Limited	6
130	Auckland Hotel & Chefs Training School	Ę
131	Ashton Warner Nanny Academy	Ę
132	The Nanny Centre NZ	4
133	Community Colleges New Zealand Ltd	4
134	NZ School of Outdoor Studies Limited	4
135	Mahurangi Technical Institute	4
136	Ellipse Institute	3
137	Alpha Training Centre	(
137	Carey Baptist College	(
137	Construction Trade Training Unit	(
137	G & H Training	(
137	International College of Camille	(
137	KAAT Trust	(
137	New Zealand School of Radio Limited	(
137	The Sir Edmund Hillary Outdoor Pursuits	(
137	Trade Education Limited	(



This measure shows the proportion of students in a given year that complete a qualification or re-enrol at the same tertiary education organisation in the following year.

22%			Median:	69%
6%	127	New Zealand Skydiving School Ltd		62%
6%	128	Vineyard College		61%
6%	129	Trinity Methodist Theological College		61%
5%	130	Auckland City Training School		61%
5%	131	Maata Waka Enterprises		60%
4%	132	Waikato Institute for Leisure and Sport		60%
4%	133	Training For You Limited		60%
4%	134	The Learning Connexion Limited		60%
4%	135	Raffles College of Design and Commerce		60%
3%	136	Palmerston North School of Design Ltd		59%
0%	137	Adventure Education		59%
0%	138	NZ College of Massage		58%
0%	139	Waikato School of Hairdressing Limited		58%
0%	140	Mara Marketing Limited		58%
0%	141	Tectra Limited		57%
0%	142	Avonmore Tertiary Institute		57%
0%	143	Construction Trade Training Unit		57%
0%	144	Quantum Education Group QT Limited		56%
0%	145	Fairview Educational Services Limited		56%
	146	Polyethnic Institute of Studies		56%
	147	School of Business Ltd		54%



## **Premier Hairdressing College Limited**

Organisation Type: Private Training Establishment Year: 2010

Successful Completion of Courses



This measure shows the proportion of courses in a given year that are successfully completed.

	1	Aedian:	81%		
148	Hair to Train		70%	148	Quantum Education Group ES Ltd
149	Te Ata Hou Trust		70%	149	Bethlehem Institute Limited
150	Ag Challenge Limited		70%	150	Elite Int School Of Beauty Therapy
151	Patricks School of Hairdressing Limited		69%	151	Workforce Development Limited
152	KAAT Trust		69%	152	Te Roopu A Iwi o Te Arawa
153	BEST Pacific Institute of Education Ltd		69%	153	Metro Training Services (MTS)
154	NZ School of Food and Wine Ltd		69%	154	Pacific Training Institute (PTI)
155	Rapu Ki Rua Institute		69%	155	Target Education
156	Learning Post Ltd		69%	156	ACE Development
157	Naturopathic College of New Zealand		69%	157	Institute of Applied Learning Limited
158	Workforce Development Limited		68%	158	Laidlaw College Incorporated
159	Community Colleges New Zealand Ltd		68%	159	Training For You Limited
160	South Pacific College of Nat Therapies		67%	160	Polyethnic Institute of Studies
161	Headquarters Hairdressing Academy Ltd		67%	161	Rapu Ki Rua Institute
162	Construction Trade Training Unit		66%	162	Catholic Institute of Aotearoa NZ
163	International College of Camille		65%	163	Naturopathic College of New Zealand
164	School of Business Ltd		65%	164	Martin-Hautus
165	Adventure Education		65%	165	International Pacific College NZ
166	Polyethnic Institute of Studies		65%	166	Te Wananga Takiura
167	Crown Institute of Studies		65%	167	Palmerston North School of Design L
168	Fairview Educational Services Limited		64%	168	Phlair International College



This measure shows the proportion of students in a given year who complete a qualification.

1%			Median:	75%
'0%	148	Quantum Education Group ES Ltd		59%
'0%	149	Bethlehem Institute Limited		59%
'0%	150	Elite Int School Of Beauty Therapy		59%
9%	151	Workforce Development Limited		59%
9%	152	Te Roopu A Iwi o Te Arawa		59%
9%	153	Metro Training Services (MTS)		58%
9%	154	Pacific Training Institute (PTI)		58%
9%	155	Target Education		58%
9%	156	ACE Development		56%
9%	157	Institute of Applied Learning Limited		56%
8%	158	Laidlaw College Incorporated		56%
8%	159	Training For You Limited		55%
7%	160	Polyethnic Institute of Studies		55%
7%	161	Rapu Ki Rua Institute		54%
6%	162	Catholic Institute of Aotearoa NZ		54%
5%	163	Naturopathic College of New Zealand		54%
5%	164	Martin-Hautus		53%
5%	165	International Pacific College NZ		50%
5%	166	Te Wananga Takiura		50%
5%	167	Palmerston North School of Design Ltd		50%
4%	168	Phlair International College		49%



This measure shows the proportion of students in a given year who progress to study at a higher level after completing a qualification at levels 1 - 4.

Median: 22%



This measure shows the proportion of students in a given year that complete a qualification or re-enrol at the same tertiary education organisation in the following year.

Median: 69%

148	Pacific Training Institute (PTI)	54%
148	Taranaki Educare	54%
150	Martin-Hautus	53%
151	Workforce Development Limited	53%
152	Bay of Plenty College of Homeopathy Ltd	53%
153	Quantum Education Group Limited	52%
154	Royal Business College Limited	52%
155	Alphacrucis Limited	51%
156	Going Places Education Ltd	51%
157	Te Roopu A Iwi o Te Arawa	50%
157	Whitireia Performing Arts Company Ltd	50%
159	The Professional Bar & Restaurant School	49%
160	Aperfield Montessori Trust	49%
161	South Pacific College of Nat Therapies	49%
162	Patricks School of Hairdressing Limited	48%
163	Ecumenical Board of Theological Studies	48%
164	Quantum Education Group ES Ltd	47%
165	Good Shepherd College - Te Hepara Pai	47%
166	Metro Training Services (MTS)	45%
167	Agribusiness Training Limited	45%
168	AMS Group Training	45%



## **Premier Hairdressing College Limited**

Organisation Type: Private Training Establishment Year: 2010

Successful Completion of Courses



This measure shows the proportion of courses in a given year that are successfully completed.

		Median:	81%		
169	International Travel College of NZ		64%	169	Computer Power (I
170	Taranaki Educare		63%	170	Agribusiness Train
171	NZ College of Massage		63%	171	Lotus Holistic Cent
172	Training For You Limited		61%	172	Crown Institute of S
173	The Hairdressing Academy & Col of Beauty		60%	173	Alphacrucis Limited
174	Te Whare Wananga O Te Pihopatanga		60%	174	South Pacific Colle
175	Fashion and Faces International		59%	175	New Zealand Colle
176	Aromaflex Academy		58%	176	Onsite Education
177	Mara Marketing Limited		57%	177	PEI
178	CPS Training		55%	178	Electec National C
179	Computer Power (NZ) Ltd (Spherion)		53%	179	Nelson Technical I
180	PEI		52%	180	Framework Solutio
181	The NZ School of Travel & Tourism		50%	181	Aperfield Montesso
182	Ruben Blades Hairdressing Academy		50%	182	AMS Group Trainin
183	Waikato Institute of Education		47%	183	Ecumenical Board
184	Onsite Education		47%	184	Ruben Blades Hair
185	Institute of Applied Learning Limited		46%	185	Waikato Centre for
186	Stott's Cengage Education		46%	186	Te Whare Wanang
187	Waikato Centre for Herbal Medicine Ltd		45%	187	The NZ School of 1
188	Framework Solutions Limited		44%	188	Chubb Training So
189	ICA		43%	189	Auckland College



This measure shows the proportion of students in a given year who complete a qualification.

%		Ν	Aedian:	75%
%	169	Computer Power (NZ) Ltd (Spherion)		49%
%	170	Agribusiness Training Limited		48%
%	171	Lotus Holistic Centre		48%
%	172	Crown Institute of Studies		47%
%	173	Alphacrucis Limited		46%
%	174	South Pacific College of Nat Therapies		46%
%	175	New Zealand College of Chiropractic		43%
%	176	Onsite Education		42%
%	177	PEI		42%
%	178	Electec National College of Tech Ltd		41%
%	179	Nelson Technical Institute Ltd		40%
%	180	Framework Solutions Limited		36%
%	181	Aperfield Montessori Trust		35%
%	182	AMS Group Training		26%
%	183	Ecumenical Board of Theological Studies		23%
%	184	Ruben Blades Hairdressing Academy		22%
%	185	Waikato Centre for Herbal Medicine Ltd		17%
%	186	Te Whare Wananga O Te Pihopatanga		16%
%	187	The NZ School of Travel & Tourism		16%
%	188	Chubb Training Solutions		15%
%	189	Auckland College of Classical Homeopathy		0%



This measure shows the proportion of students in a given year who progress to study at a higher level after completing a qualification at levels 1 - 4.

Median: 22%



This measure shows the proportion of students in a given year that complete a qualification or re-enrol at the same tertiary education organisation in the following year.

		Median:	69%
169	The Hairdressing Academy & Col of Beauty		43%
170	Waikato Centre for Herbal Medicine Ltd		43%
171	NZIH		43%
172	Catholic Institute of Aotearoa NZ		41%
173	Waikato Institute of Education		40%
174	Ruben Blades Hairdressing Academy		40%
175	Crown Institute of Studies		40%
176	Success Maker Education Centre		40%
177	Onsite Education		38%
178	Naturopathic College of New Zealand		35%
179	Stott's Cengage Education		33%
180	Nelson Technical Institute Ltd		33%
181	Institute of Applied Learning Limited		31%
182	Learning Post Ltd		30%
183	The Sir Edmund Hillary Outdoor Pursuits		30%
184	Framework Solutions Limited		29%
185	Chubb Training Solutions		29%
186	Ellipse Institute		28%
187	PEI		27%
188	Tipu Ora		24%
189	The NZ School of Travel & Tourism		17%



## **Premier Hairdressing College Limited**

#### Organisation Type: Private Training Establishment Year: 2010

Successful Completion of Courses



This measure shows the proportion of courses in a given year that are successfully completed.

	Wedan	. 0170
190	Trade Education Limited	38%
191	Auckland College of Classical Homeopathy	33%
192	NZ Career College (2010) Limited	32%
193	Chubb Training Solutions	15%



This measure shows the proportion of students in a given year who complete a qualification.

Median:	81%			Median:	75%
	38%	189	ICA		0%
	33%	189	NZ Career College (2010) Limited		0%
	32%	189	Occupational Safety Management (NZ) Ltd		0%
	15%	189	Trinity Methodist Theological College		0%



This measure shows the proportion of students in a given year who progress to study at a higher level after completing a qualification at levels 1 - 4.

Median: 22%



This measure shows the proportion of students in a given year that complete a qualification or re-enrol at the same tertiary education organisation in the following year.

Median: 69%

190	ICA	4%
191	Auckland College of Classical Homeopathy	1%
192	Directions Appearance Technology Trainin	0%
192	MASTERS Institute	0%
192	NZ Career College (2010) Limited	0%
192	Occupational Safety Management (NZ) Ltd	0%
192	Wellington Performing Arts Centre Limite	0%