

The Private Training Establishment sector



Level 1-2 81% Level 3-4 Level 5-6 77% Level 7-8 84%

This measure shows the proportion of courses in a given year that are successfully completed.



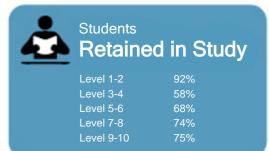
Level 5-6 77% Level 7-8 84% Level 9-10

This measure shows the proportion of students in a given year who complete a qualification.



Level 1 Level 2 Level 3 Level 4

This measure shows the proportion of students in a given year who progress to study at a higher level after completing a qualification at levels 1 - 4.



This measure shows the proportion of students in a given year that complete a qualification or re-enrol at the same tertiary education organisation in the following year.

About the Private Training Establishment sector Government expectations of the Private **Training Establishment sector**

In 2010, the TEC funded 196 individual Private Training Establishments (PTEs) through its Student Achievement Component fund, for fewer than 20 to over 1,500 equivalent full-time student places.

Comparing PTEs may be difficult due to additional funding for some PTEs, and also the different sizes of PTEs.

The nature of enrolments at a specific PTE will influence its performance as well as the quality of the provision. For example, part-time and extra-mural students often have work or family commitments and cannot devote as much time and energy to their studies. They may also have different study goals.

An increase in enrolments in lengthy qualifications in 2010 may lower some TEOs' qualification completion rate

The government expects PTEs to:

- Enable students to complete high-quality qualifications that lead to employment or higher-level education
- Deliver tailored learning opportunities, such as marae and iwi-based provision and Pasifika learning enviornments and training
- Provide speicalised qualifications and training

Tertiary Education Strategy

The Tertiary Education Strategy calls for better performance from the tertiary education sector as well as raising achievment for all learners under 25, and for Māori and Pacific learners.

Context

Year: 2010

Number of students in total: 46.984 26.677 Number of equivalent full-time student places:

| Student ethnicity* | | Level of study | |
|--------------------|-----|----------------|-----|
| European | 52% | Level 1-2 | 0% |
| Maori | 25% | Level 3-4 | 55% |
| Pacific | 17% | Level 5-6 | 30% |
| Asian | 13% | Level 7-8 | 14% |
| Other | 4% | Level 9-10 | 1% |

*Total may exceed 100% as some students identify with more than one ethnicity.

Disclaimer: The results in this report are generated from data submitted by Tertiary Education Organisations. While efforts have been made to verify the information, the Tertiary Education Commission does not attest to the accuracy or completeness of the results

Report Name: TEC-009979-2010-G001-Educational Performance Indicators-20110716 closed.pdf Report Version: 1 Asset ID: M0001v01

Cutoff Type: Closed

Date Effective: 16 July, 2011 Date/Time Created: 24/08/2011 - 04:24





New Zealand Inst of Fashion Tech Ltd

Organisation Type: **Private Training Establishment**Year: 2010



This measure shows the proportion of courses in a given year that are successfully completed.

| | letion of lifications | |
|--------------------|---------------------------------|-----|
| II Levels of Study | Level 1-2 | |
| | Level 3-4 | 74% |
| 750/ | Level 5-6 | |
| 75% | Level 7-8 | |
| | | |

This measure shows the proportion of students in a given year who complete a qualification.



This measure shows the proportion of students in a given year who progress to study at a higher level after completing a qualification at levels 1 - 4.



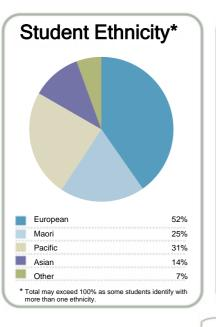
This measure shows the proportion of students in a given year that complete a qualification or re-enrol at the same tertiary education organisation in the following year.

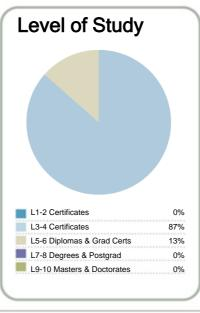
Context

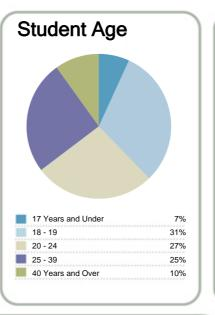
EFTS*: 200
Students: 222

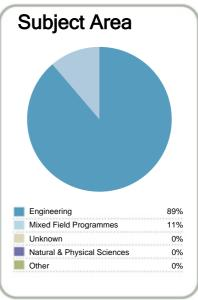
Further information about student characteristics may be available on the organisation's website.

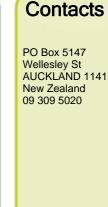
* Number of equivalent full time students.











http://www.nzfashiontech.ac.nz

Disclaimer: The results in this report are generated from data submitted by Tertiary Education Organisations. While efforts have been made to verify the information, the Tertiary Education Commission does not attest to the accuracy or completeness of the results.





New Zealand Inst of Fashion Tech Ltd

Organisation Type: Private Training Establishment

Year: 2010



This measure shows the proportion of courses in a given year that are successfully completed.



Completion of **Qualifications**

This measure shows the proportion of students in a given year who complete a qualification.



Student Progresssion to Higher Level Study

This measure shows the proportion of students in a given year who progress to study at a higher level after completing a qualification at levels 1 - 4.



This measure shows the proportion of students in a given year that complete a qualification or re-enrol at the same tertiary education organisation in the following year.

| | | | | | | | quan | noution at levele 1 | | out | oation organication in the following year. | | |
|----|--|--------|---|---|---------|------|------|--|-------------|-----|--|---------|------|
| | Media | n: 819 | 6 | | Median: | 75% | | | Median: 22% | | | Median: | 69% |
| 1 | EDENZ Colleges Ltd | 1009 | 6 | Action Adventure | | 100% | 1 | Eastwest Coll of Intercultural Studies | 100% | 1 | Air New Zealand Aviation Institute | | 100% |
| 1 | Manaakitanga Aotearoa Charitable Trust | 1009 | 6 | AIS St Helens | | 100% | 1 | ICA | 100% | 1 | Horowhenua Learning Centre | | 100% |
| 1 | New Zealand School of Radio Limited | 1009 | 6 | AMES Training and Resource Centre Ltd | | 100% | 3 | Natcoll Design Technology | 83% | 1 | KAAT Trust | | 100% |
| 1 | Occupational Safety Management (NZ) Ltd | 1009 | 6 | Anamata PTE - Whakatane | | 100% | 4 | Hungry Creek Art and Crafts School | 74% | 1 | Land Based Training Limited | | 100% |
| 1 | Peter Minturn (NZ) Goldsmith School | 1009 | 6 | Ardmore Flying School | | 100% | 5 | AMES Training and Resource Centre Ltd | 74% | 1 | Manaakitanga Aotearoa Charitable Trust | | 100% |
| 1 | The Film School | 1009 | 6 | Aromaflex Academy | | 100% | 6 | Whitecliffe College of Arts and Design | 69% | 1 | South Pacific Bible College | | 100% |
| 1 | Tipu Ora | 1009 | 6 | Bay of Plenty College of Homeopathy Ltd | | 100% | 7 | English Teaching College | 67% | 1 | Trade Education Limited | | 100% |
| 8 | Corporate Academy Group | 999 | 6 | Canterbury College of Natural Medicine | | 100% | 7 | New Zealand Tertiary College Limited | 67% | 8 | The Film School | | 98% |
| 9 | NZ Inst of Electrolysis & Beauty Therapy | 999 | 6 | Carey Baptist College | | 100% | 9 | Advance Training Centres | 65% | 9 | Elliott Hairdressing Training Centre Ltd | | 97% |
| 10 | College of Law NZ | 999 | 6 | College of Law NZ | | 100% | 10 | Raffles College of Design and Commerce | 64% | 10 | Ruraltec Limited | | 97% |
| 11 | NZ School of Outdoor Studies Limited | 989 | 6 | Corporate Academy Group | | 100% | 11 | Te Kura Motuhake o Te Ataarangi Inc | 60% | 11 | NZ School of Outdoor Studies Limited | | 96% |
| 12 | New Zealand College of Chiropractic | 979 | 6 | Eastwest Coll of Intercultural Studies | | 100% | 12 | Learning Post Ltd | 60% | 12 | Eastwest Coll of Intercultural Studies | | 95% |
| 13 | Success Maker Education Centre | 979 | 6 | EDENZ Colleges Ltd | | 100% | 13 | Ministry Training College Of Nz | 60% | 13 | NZ Inst of Electrolysis & Beauty Therapy | | 95% |
| 14 | Eastwest Coll of Intercultural Studies | 969 | 6 | English Teaching College | | 100% | 14 | Action Adventure | 58% | 14 | Mahurangi Technical Institute | | 95% |
| 15 | New Zealand Training Centre | 959 | 6 | Faith Bible College | | 100% | 15 | International Travel College of NZ | 58% | 15 | Blueprint for Learning | | 93% |
| 16 | Mr Barber Training Centre | 959 | 6 | Manaakitanga Aotearoa Charitable Trust | | 100% | 16 | Te Wananga Takiura | 58% | 16 | New Zealand Radio Training School | | 92% |
| 17 | Queenstown Resort College | 959 | 6 | New Zealand College of Chinese Medicine | | 100% | 17 | Alphacrucis Limited | 55% | 17 | New Zealand College of Chiropractic | | 91% |
| 18 | Pathways Bible and Mission College | 959 | 6 | New Zealand School of Radio Limited | | 100% | 18 | Faith Bible College | 55% | 18 | NZ Institute of Education 2007 Limited | | 91% |
| 19 | Good Shepherd College - Te Hepara Pai | 959 | 6 | NZ School of Acupuncture & TCM | | 100% | 19 | Manaakitanga Aotearoa Charitable Trust | 52% | 19 | South Seas Film & Television School Ltd | | 91% |
| 20 | ACE Development | 949 | 6 | Pacific Int Hotel Management School Ltd | | 100% | 20 | Martin-Hautus | 51% | 20 | AMES Training and Resource Centre Ltd | | 90% |
| 21 | Travel Careers & Training Limited | 939 | 6 | Pathways Bible and Mission College | | 100% | 21 | Design and Arts College of NZ Ltd | 51% | 21 | EDENZ Colleges Ltd | | 90% |

Disclaimer: The results in this report are generated from data submitted by Tertiary Education Organisations. While efforts have been made to verify the information, the Tertiary Education Commission does not attest to the accuracy or completeness of the results.





New Zealand Inst of Fashion Tech Ltd

Organisation Type: Private Training Establishment

Year: 2010



This measure shows the proportion of courses in a given year that are successfully completed.



Completion of **Qualifications**

This measure shows the proportion of students in a given year who complete a qualification.



This measure shows the proportion of students in a given year who progress to study at a higher level after completing a qualification at levels 1 - 4.



This measure shows the proportion of students in a given year that complete a qualification or re-enrol at the same tertiary education organisation in the following year.

| | , . | | | | | qua | lification at levels 1 - 4. | | | education organisation in the following year. | | |
|----|---|--------|-----|--|-------------|-----|--|---------|-----|---|---------|-----|
| | Media | n: 81% | | | Median: 75% | | | Median: | 22% | | Median: | 69% |
| 22 | Mahurangi Technical Institute | 93% | 5 1 | Peter Minturn (NZ) Goldsmith School | 100% | 22 | Information Technology Training Inst. | | 50% | 22 Mr Barber Training Centre | | 89% |
| 23 | National College of Security Personnel | 93% | 5 1 | Rangi Ruru Early Childhood College | 100% | 22 | Metro Training Services (MTS) | | 50% | 23 Sir George Seymour College | | 88% |
| 24 | Carey Baptist College | 93% | 5 1 | Stott's Cengage Education | 100% | 22 | NZIH | | 50% | 24 Queenstown Resort College | | 88% |
| 25 | Ashton Warner Nanny Academy | 93% | 5 1 | Taranaki Educare | 100% | 22 | Peter Minturn (NZ) Goldsmith School | | 50% | 25 New Zealand School of Radio Limited | | 88% |
| 26 | South Seas Film & Television School Ltd | 93% | 5 1 | Te Wananga Whare Tapere O Takitimu | 100% | 22 | Taranaki Educare | | 50% | 26 New Zealand Training Centre | | 87% |
| 27 | Nelson Technical Institute Ltd | 92% | 5 1 | The Film School | 100% | 27 | Sir George Seymour College | | 49% | 27 Faith Bible College | | 86% |
| 28 | NZ Institute of Education 2007 Limited | 92% | 5 1 | The Hairdressing College | 100% | 28 | Fashion and Faces International | | 49% | 28 Solomon Group | | 86% |
| 29 | Airways Training Centre | 92% | 5 1 | Tipu Ora | 100% | 29 | Rapu Ki Rua Institute | | 48% | 29 The National School of Aesthetics | | 85% |
| 30 | Target Education | 92% | 5 1 | Whitecliffe College of Arts and Design | 100% | 30 | Land Based Training Limited | | 44% | 30 Excel Ministries - Performing Arts | | 85% |
| 31 | Te Wananga Whare Tapere O Takitimu | 91% | 5 1 | Whitireia Performing Arts Company Ltd | 100% | 30 | Waikato School of Hairdressing Limited | | 44% | 31 The Hairdressing College | | 85% |
| 32 | Pacific Int Hotel Management School Ltd | 91% | 32 | Agriculture New Zealand | 99% | 32 | ATC New Zealand | | 44% | 32 Rangi Ruru Early Childhood College | | 85% |
| 33 | Faith Bible College | 91% | 33 | NZ Inst of Electrolysis & Beauty Therapy | 99% | 33 | Fairview Educational Services Limited | | 43% | 33 New Zealand College of Chinese Medicine | | 85% |
| 34 | Sir George Seymour College | 90% | 34 | New Zealand School of Education Limited | 99% | 34 | New Zealand Management Academies | | 43% | 34 Design and Arts College of NZ Ltd | | 84% |
| 35 | Porse ECE Training (NZ) Limited | 90% | 35 | Alpha Training Centre | 97% | 35 | Hair to Train | | 43% | 35 Alpha Training Centre | | 84% |
| 36 | Bethlehem Institute Limited | 90% | 36 | Ministry Training College Of Nz | 96% | 36 | Excel Ministries - Performing Arts | | 41% | 36 Peter Minturn (NZ) Goldsmith School | | 83% |
| 37 | Alpha Training Centre | 90% | 37 | Elliott Hairdressing Training Centre Ltd | 96% | 37 | NZ Institute of Education 2007 Limited | | 40% | 37 NZ School of Acupuncture & TCM | | 83% |
| 38 | New Zealand College of Chinese Medicine | 89% | 38 | Mr Barber Training Centre | 96% | 38 | The Hairdressing College | | 40% | 38 Rapu Ki Rua Institute | | 82% |
| 39 | Techtorium NZ Institute of IT Ltd | 89% | 39 | People Potential Limited | 95% | 39 | Winters School of Hairdressing 2008 | | 39% | 39 Ardmore Flying School | | 82% |
| 40 | English Teaching College | 89% | 40 | NZ School of Outdoor Studies Limited | 95% | 40 | New Zealand Welding School | | 39% | 40 Kyrewood Equestrian Centre Limited | | 82% |
| 41 | New Zealand Tertiary College Limited | 88% | 41 | Sir George Seymour College | 95% | 41 | Headquarters Hairdressing Academy Ltd | | 38% | 41 Lifeway College | | 81% |
| 42 | Taruna College | 88% | 42 | The Learning Connexion Limited | 94% | 42 | Academy Group (NZ) Limited | | 36% | 42 Wellington Nannies College Limited | | 81% |

Disclaimer: The results in this report are generated from data submitted by Tertiary Education Organisations. While efforts have been made to verify the information, the Tertiary Education Commission does not attest to the accuracy or completeness of the results.





New Zealand Inst of Fashion Tech Ltd

Organisation Type: Private Training Establishment

Year: 2010



This measure shows the proportion of courses in a given year that are successfully completed.



Completion of **Qualifications**

This measure shows the proportion of students in a given year who complete a qualification.



Student Progresssion to Higher Level Study

This measure shows the proportion of students in a given year who progress to study at a higher level after completing a qualification at levels 1 - 4.

| 4 | Students Retained | in | Study |
|---|-------------------|----|-------|
| | | | |

This measure shows the proportion of students in a given year that complete a qualification or re-enrol at the same tertiary education organisation in the following year.

| | · | | | | | | quali | fication at levels 1 - 4. | | | edu | cation organisation in the following year. | | |
|----|--|-----|----|---|---------|-----|-------|---|---------|-----|-----|--|---------|-----|
| | Median | 81% | | | Median: | 75% | | | Median: | 22% | | | Median: | 69% |
| 43 | South Pacific Bible College | 88% | 43 | Mahurangi Technical Institute | | 93% | 43 | New Zealand Institute of Sport | | 36% | 43 | Wellcare Education Limited | | 81% |
| 44 | Land Based Training Limited | 88% | 44 | Travel Careers & Training Limited | | 92% | 44 | Workforce Development Limited | | 36% | 44 | Academy Group (NZ) Limited | | 81% |
| 45 | Trinity Methodist Theological College | 88% | 45 | Land Based Training Limited | | 91% | 45 | Pacific Training Institute (PTI) | | 33% | 45 | Ashton Warner Nanny Academy | | 80% |
| 46 | Praxis | 88% | 46 | Ashton Warner Nanny Academy | | 91% | 45 | Palmerston North School of Design Ltd | | 33% | 46 | Media Design School Limited | | 80% |
| 47 | Blueprint for Learning | 88% | 47 | The College of Future Learning NZ Ltd | | 90% | 45 | Patricks School of Hairdressing Limited | | 33% | 47 | ACE Development | | 79% |
| 48 | New Zealand Inst of Fashion Tech Ltd | 88% | 48 | Porse ECE Training (NZ) Limited | | 90% | 48 | The Cut Above Academy Limited | | 32% | 48 | Taruna College | | 79% |
| 49 | NZ School of Acupuncture & TCM | 87% | 49 | Airways Training Centre | | 90% | 49 | Adventure Education | | 32% | 49 | Samala Robinson Academy Ltd | | 79% |
| 50 | Lifeway College | 87% | 50 | Hungry Creek Art and Crafts School | | 88% | 50 | BEST Pacific Institute of Education Ltd | | 30% | 50 | Natcoll Design Technology | | 79% |
| 51 | Air New Zealand Aviation Institute | 87% | 51 | Information Technology Training Inst. | | 88% | 51 | New Zealand Career College Ltd | | 28% | 51 | Advance Training Centres | | 79% |
| 52 | Information Technology Training Inst. | 87% | 52 | Blueprint for Learning | | 88% | 52 | Mara Marketing Limited | | 28% | 52 | International Pacific College NZ | | 79% |
| 53 | North Shore International Academy (NSIA) | 87% | 53 | South Seas Film & Television School Ltd | | 88% | 53 | Agribusiness Training Limited | | 28% | 53 | AIS St Helens | | 78% |
| 54 | Canterbury College of Natural Medicine | 87% | 54 | Waikato Institute for Leisure and Sport | | 87% | 54 | Quantum Education Group Limited | | 28% | 54 | Phlair International College | | 78% |
| 55 | Ardmore Flying School | 87% | 55 | New Zealand Management Academies | | 87% | 55 | Agriculture New Zealand | | 27% | 55 | Travel Careers & Training Limited | | 78% |
| 56 | NZ College of Early Childhood Education | 86% | 56 | New Zealand Career College Ltd | | 87% | 56 | PEI | | 27% | 56 | Agriculture New Zealand | | 78% |
| 57 | Netcor Campus (NZ Education & Tourism) | 86% | 57 | South Pacific Bible College | | 87% | 57 | Tectra Limited | | 27% | 57 | Pathways Bible and Mission College | | 78% |
| 58 | Tectra Limited | 86% | 58 | Taruna College | | 86% | 58 | Lifeway College | | 27% | 58 | Bethlehem Institute Limited | | 78% |
| 59 | Electec National College of Tech Ltd | 86% | 59 | National College of Security Personnel | | 86% | 59 | Quantum Education Group ES Ltd | | 27% | 59 | Hair to Train | | 77% |
| 60 | Rangi Ruru Early Childhood College | 86% | 60 | Air New Zealand Aviation Institute | | 85% | 60 | New Zealand Inst of Fashion Tech Ltd | | 27% | 60 | Corporate Academy Group | | 77% |
| 61 | People Potential Limited | 86% | 61 | The Cut Above Academy Limited | | 85% | 61 | Institute of Applied Learning Limited | | 27% | 61 | Te Wananga Whare Tapere O Takitimu | | 77% |
| 62 | Freelance Animation School Limited | 86% | 62 | Tectra Limited | | 85% | 62 | Auckland City Training School | | 25% | 62 | Whitecliffe College of Arts and Design | | 77% |
| 63 | The Cut Above Academy Limited | 86% | 63 | Avonmore Tertiary Institute | | 84% | 63 | Quantum Education Group QT Limited | | 25% | 63 | BEST Pacific Institute of Education Ltd | | 77% |

Disclaimer: The results in this report are generated from data submitted by Tertiary Education Organisations. While efforts have been made to verify the information, the Tertiary Education Commission does not attest to the accuracy or completeness of the results.

The Performance of Tertiary Education Organisations www.tec.govt.nz





New Zealand Inst of Fashion Tech Ltd

Organisation Type: Private Training Establishment

Year: 2010



This measure shows the proportion of courses in a given year that are successfully completed.



Completion of Qualifications

This measure shows the proportion of students in a given year who complete a qualification.



This measure shows the proportion of students in a given year who progress to study at a higher level after completing a



This measure shows the proportion of students in a given year that complete a qualification or re-enrol at the same tertiary

| triat | are outdooding completion. | | | | | | qual | ification at levels 1 - 4. | _ | | edu | cation organisation in the following year. | - | |
|-------|---|--------|------|---|---------|-----|------|--|---------|-----|-----|--|---------|-----|
| | Medi | an: 81 | % | | Median: | 75% | | | Median: | 22% | | | Median: | 69% |
| 64 | Ministry Training College Of Nz | 86 | % 64 | New Zealand Radio Training School | | 84% | 64 | Aronui Technical Training Centre | | 25% | 64 | Porse ECE Training (NZ) Limited | | 77% |
| 65 | Auckland City Training School | 85 | % 65 | Solomon Group | | 83% | 65 | Advanced Training Academy Limited | | 25% | 65 | New Zealand Tertiary College Limited | | 76% |
| 66 | New Zealand Skydiving School Ltd | 85 | % 66 | Wellington Nannies College Limited | | 83% | 65 | The Hairdressing Academy & Col of Beauty | | 25% | 66 | Te Wananga Takiura | | 76% |
| 67 | Wellcare Education Limited | 85 | % 67 | Freelance Animation School Limited | | 83% | 65 | Turanga Ararau | | 25% | 67 | Premier Hairdressing College Limited | | 75% |
| 68 | NZ Graduate School of Education Limited | 85 | % 68 | Advanced Training Academy Limited | | 83% | 65 | Whitireia Performing Arts Company Ltd | | 25% | 68 | Pacific Int Hotel Management School Ltd | | 75% |
| 69 | Te Wananga Takiura | 84 | % 69 | Construction Trade Training Unit | | 82% | 69 | Avonmore Tertiary Institute | | 24% | 69 | Elite Int School Of Beauty Therapy | | 74% |
| 70 | Ellipse Institute | 84 | % 70 | The National School of Aesthetics | | 82% | 70 | Onsite Education | | 24% | 70 | College of Law NZ | | 74% |
| 71 | Aperfield Montessori Trust | 84 | % 71 | Aronui Technical Training Centre | | 82% | 71 | Aromaflex Academy | | 24% | 71 | Te Kura Motuhake o Te Ataarangi Inc | | 74% |
| 72 | Media Design School Limited | 84 | % 72 | New Zealand Training Centre | | 82% | 72 | Polyethnic Institute of Studies | | 23% | 72 | New Zealand Inst of Fashion Tech Ltd | | 74% |
| 73 | The National School of Aesthetics | 84 | % 73 | NZ College of Early Childhood Education | | 82% | 73 | The NZ School of Travel & Tourism | | 22% | 73 | Academy of Diving Trust | | 74% |
| 74 | Premier Hairdressing College Limited | 83 | % 74 | Wellpark College | | 82% | 74 | North Shore International Academy (NSIA) | | 22% | 74 | Community Colleges New Zealand Ltd | | 73% |
| 75 | Solomon Group | 83 | % 75 | NZ College of Massage | | 82% | 75 | NZ College of Massage | | 21% | 75 | Aronui Technical Training Centre | | 73% |
| 76 | AIS St Helens | 83 | % 76 | Headquarters Hairdressing Academy Ltd | | 81% | 76 | Going Places Education Ltd | | 21% | 76 | Turanga Ararau | | 73% |
| 77 | Whitecliffe College of Arts and Design | 83 | % 77 | Ruraltec Limited | | 80% | 77 | Ruraltec Limited | | 21% | 77 | Carey Baptist College | | 73% |
| 78 | Laidlaw College Incorporated | 83 | % 78 | NZ Institute of Education 2007 Limited | | 80% | 78 | MSL Training Ltd | | 21% | 78 | The Nanny Centre NZ | | 72% |
| 79 | Vineyard College | 83 | % 79 | Hair to Train | | 80% | 79 | Academy of Diving Trust | | 20% | 79 | Techtorium NZ Institute of IT Ltd | | 72% |
| 80 | Action Adventure | 82 | % 80 | Lifeway College | | 80% | 80 | Naturopathic College of New Zealand | | 20% | 80 | Te Ata Hou Trust | | 72% |
| 81 | New Zealand Career College Ltd | 82 | % 81 | Media Design School Limited | | 80% | 81 | New Zealand College of Chinese Medicine | | 19% | 81 | New Zealand School of Education Limited | | 72% |
| 82 | The Sir Edmund Hillary Outdoor Pursuits | 82 | % 82 | Kyrewood Equestrian Centre Limited | | 80% | 82 | Anamata PTE - Whakatane | | 19% | 82 | Canterbury College of Natural Medicine | | 72% |
| 83 | Anamata PTE - Whakatane | 82 | % 83 | Premier Hairdressing College Limited | | 79% | 82 | Success Maker Education Centre | | 19% | 83 | Wellpark College | | 71% |
| 84 | The Hairdressing College | 82 | % 84 | Techtorium NZ Institute of IT Ltd | | 79% | 84 | Framework Solutions Limited | | 18% | 84 | Freelance Animation School Limited | | 71% |
| | | | | | | | | | | | | | | |

Disclaimer: The results in this report are generated from data submitted by Tertiary Education Organisations. While efforts have been made to verify the information, the Tertiary Education Commission does not attest to the accuracy or completeness of the results.

Cutoff Type: Closed Date Effective: 16 July, 2011 Date/Time Created: 24/08/2011 - 04:24

Report Name: TEC-009979-2010-G001-Educational_Performance_Indicators-20110716_closed.pdf





New Zealand Inst of Fashion Tech Ltd

Organisation Type: Private Training Establishment

Year: 2010



This measure shows the proportion of courses in a given year that are successfully completed.



Completion of **Qualifications**

This measure shows the proportion of students in a given year who complete a qualification.



Student Progresssion to Higher Level Study

This measure shows the proportion of students in a given year who progress to study at a higher level after completing a qualification at levels 1 - 4.



This measure shows the proportion of students in a given year that complete a qualification or re-enrol at the same tertiary education organisation in the following year.

| | | | | | | | quaii | ilication at levels 1 - 4. | | | euu | ication organisation in the following year. | | |
|-----|--|-------|-----|---|-------|-----|-------|--|---------|-----|-----|---|---------|-----|
| | Median | : 81% | | Me | dian: | 75% | | N | Median: | 22% | | | Median: | 69% |
| 85 | Academy of Diving Trust | 82% | 85 | Winters School of Hairdressing 2008 | | 78% | 85 | Wellington Nannies College Limited | | 18% | 85 | The College of Future Learning NZ Ltd | | 71% |
| 86 | Agriculture New Zealand | 82% | 86 | Good Shepherd College - Te Hepara Pai | | 78% | 86 | Stott's Cengage Education | | 18% | 86 | International Travel College of NZ | | 71% |
| 87 | AMES Training and Resource Centre Ltd | 81% | 87 | International College of Camille | | 78% | 87 | Vineyard College | | 17% | 87 | NZ College of Early Childhood Education | | 71% |
| 88 | Martin-Hautus | 81% | 88 | Samala Robinson Academy Ltd | | 78% | 88 | Pathways Bible and Mission College | | 17% | 88 | DAS International Academy | | 71% |
| 89 | Waikato Institute for Leisure and Sport | 81% | 89 | MSL Training Ltd | | 78% | 88 | Solomon Group | | 17% | 89 | Headquarters Hairdressing Academy Ltd | | 71% |
| 90 | Ruraltec Limited | 81% | 90 | Wellcare Education Limited | | 77% | 90 | NZ School of Food and Wine Ltd | | 16% | 90 | Auckland Hotel & Chefs Training School | | 70% |
| 91 | The College of Future Learning NZ Ltd | 81% | 91 | KAAT Trust | | 77% | 91 | Computer Power (NZ) Ltd (Spherion) | | 16% | 91 | Netcor Campus (NZ Education & Tourism) | | 70% |
| 92 | Wellington Nannies College Limited | 81% | 92 | Academy of Diving Trust | | 76% | 92 | Elliott Hairdressing Training Centre Ltd | | 15% | 92 | Computer Power (NZ) Ltd (Spherion) | | 70% |
| 93 | The Professional Bar & Restaurant School | 81% | 93 | Waikato Institute of Education | | 76% | 92 | Phlair International College | | 15% | 93 | NZ Graduate School of Education Limited | | 70% |
| 94 | New Zealand Management Academies | 81% | 94 | Auckland City Training School | | 76% | 94 | Corporate Academy Group | | 15% | 94 | Anamata PTE - Whakatane | | 70% |
| 95 | Winters School of Hairdressing 2008 | 81% | 95 | New Zealand Inst of Fashion Tech Ltd | | 75% | 95 | AIS St Helens | | 14% | 95 | The Cut Above Academy Limited | | 70% |
| 96 | Palmerston North School of Design Ltd | 81% | 96 | Auckland Hotel & Chefs Training School | | 75% | 95 | Electec National College of Tech Ltd | | 14% | 96 | Laidlaw College Incorporated | | 70% |
| 97 | New Zealand Radio Training School | 81% | 97 | Horowhenua Learning Centre | | 75% | 95 | Nelson Technical Institute Ltd | | 14% | 97 | Lotus Holistic Centre | | 69% |
| 98 | Samala Robinson Academy Ltd | 80% | 98 | Ag Challenge Limited | | 74% | 95 | Te Roopu A Iwi o Te Arawa | | 14% | 98 | Electec National College of Tech Ltd | | 69% |
| 99 | Waikato School of Hairdressing Limited | 80% | 99 | Natcoll Design Technology | | 74% | 99 | National College of Security Personnel | | 14% | 99 | Airways Training Centre | | 69% |
| 100 | Maata Waka Enterprises | 80% | 100 | ATC New Zealand | | 74% | 100 | Netcor Campus (NZ Education & Tourism) | | 14% | 99 | NZ School of Food and Wine Ltd | | 69% |
| 101 | New Zealand School of Education Limited | 79% | 101 | Adventure Education | | 74% | 101 | Crown Institute of Studies | | 14% | 101 | Ag Challenge Limited | | 69% |
| 102 | Excel Ministries - Performing Arts | 79% | 102 | The Sir Edmund Hillary Outdoor Pursuits | | 74% | 102 | Ag Challenge Limited | | 14% | 102 | New Zealand Institute of Sport | | 69% |
| 103 | International Pacific College NZ | 79% | 103 | Netcor Campus (NZ Education & Tourism) | | 74% | 103 | Elite Int School Of Beauty Therapy | | 13% | 103 | Ministry Training College Of Nz | | 68% |
| 104 | Catholic Institute of Aotearoa NZ | 79% | 104 | Advance Training Centres | | 74% | 103 | Waikato Institute of Education | | 13% | 104 | New Zealand Welding School | | 67% |
| 105 | Turanga Ararau | 79% | 105 | Going Places Education Ltd | | 74% | 105 | Samala Robinson Academy Ltd | | 13% | 105 | Gestalt Institute of NZ | | 67% |

Disclaimer: The results in this report are generated from data submitted by Tertiary Education Organisations. While efforts have been made to verify the information, the Tertiary Education Commission does not attest to the accuracy or completeness of the results.





New Zealand Inst of Fashion Tech Ltd

Organisation Type: Private Training Establishment

Year: 2010



This measure shows the proportion of courses in a given year that are successfully completed.



Completion of **Qualifications**

This measure shows the proportion of students in a given year who complete a qualification.



Student Progresssion to Higher Level Study

This measure shows the proportion of students in a given year who progress to study at a higher level after completing a qualification at levels 1 - 4.



This measure shows the proportion of students in a given year that complete a qualification or re-enrol at the same tertiary education organisation in the following year.

| | | | | | | | quali | ification at levels 1 - 4. | | | edu | cation organisation in the following year. | | , |
|-----|---|-----|-----|--|---------|-----|-------|--|---------|-----|-----|--|---------|-----|
| | Median: | 81% | | | Median: | 75% | | I | Median: | 22% | | | Median: | 69% |
| 106 | Hungry Creek Art and Crafts School | 78% | 106 | International Travel College of NZ | | 74% | 106 | New Zealand Radio Training School | | 13% | 105 | Sue's Computer Training Company | | 67% |
| 107 | Whitireia Performing Arts Company Ltd | 78% | 107 | Design and Arts College of NZ Ltd | | 73% | 107 | Training For You Limited | | 12% | 107 | New Zealand Management Academies | | 66% |
| 108 | MSL Training Ltd | 78% | 108 | Royal Business College Limited | | 73% | 108 | Travel Careers & Training Limited | | 12% | 108 | Information Technology Training Inst. | | 66% |
| 109 | Ecumenical Board of Theological Studies | 78% | 109 | The Professional Bar & Restaurant School | | 73% | 109 | EDENZ Colleges Ltd | | 12% | 109 | International College of Camille | | 66% |
| 110 | Bay of Plenty College of Homeopathy Ltd | 78% | 110 | Ellipse Institute | | 73% | 109 | School of Business Ltd | | 12% | 110 | Winters School of Hairdressing 2008 | | 65% |
| 111 | Quantum Education Group QT Limited | 77% | 111 | Turanga Ararau | | 73% | 111 | The Professional Bar & Restaurant School | | 11% | 111 | Te Whare Wananga O Te Pihopatanga | | 65% |
| 112 | New Zealand Institute of Sport | 77% | 112 | Vineyard College | | 72% | 112 | The College of Future Learning NZ Ltd | | 11% | 112 | English Teaching College | | 65% |
| 113 | Royal Business College Limited | 77% | 113 | Waikato School of Hairdressing Limited | | 72% | 113 | Ruben Blades Hairdressing Academy | | 11% | 113 | G & H Training | | 65% |
| 114 | AMS Group Training | 77% | 114 | New Zealand Institute of Sport | | 71% | 114 | DAS International Academy | | 10% | 114 | MSL Training Ltd | | 65% |
| 115 | The Learning Connexion Limited | 77% | 115 | NZ Graduate School of Education Limited | | 71% | 115 | Blueprint for Learning | | 10% | 115 | ATC New Zealand | | 64% |
| 116 | Sue's Computer Training Company | 77% | 116 | Excel Ministries - Performing Arts | | 71% | 116 | Kyrewood Equestrian Centre Limited | | 10% | 116 | Advanced Training Academy Limited | | 64% |
| 117 | Kyrewood Equestrian Centre Limited | 77% | 117 | DAS International Academy | | 71% | 116 | Te Ata Hou Trust | | 10% | 117 | Hungry Creek Art and Crafts School | | 64% |
| 118 | Gestalt Institute of NZ | 77% | 118 | G & H Training | | 71% | 116 | The National School of Aesthetics | | 10% | 118 | Aromaflex Academy | | 64% |
| 119 | Raffles College of Design and Commerce | 76% | 119 | School of Business Ltd | | 70% | 119 | Waikato Institute for Leisure and Sport | | 10% | 119 | North Shore International Academy (NSIA) | | 63% |
| 120 | New Zealand Welding School | 76% | 120 | North Shore International Academy (NSIA) | | 70% | 120 | Porse ECE Training (NZ) Limited | | 9% | 120 | National College of Security Personnel | | 63% |
| 121 | Phlair International College | 76% | 121 | Praxis | | 69% | 121 | AMS Group Training | | 9% | 121 | New Zealand Career College Ltd | | 63% |
| 122 | Te Kura Motuhake o Te Ataarangi Inc | 76% | 122 | Sue's Computer Training Company | | 69% | 122 | Taruna College | | 8% | 122 | CPS Training | | 63% |
| 123 | Avonmore Tertiary Institute | 76% | 123 | Maata Waka Enterprises | | 69% | 123 | Air New Zealand Aviation Institute | | 8% | 123 | Target Education | | 62% |
| 124 | Wellpark College | 76% | 124 | SAE Institute | | 68% | 124 | Premier Hairdressing College Limited | | 7% | 124 | Fashion and Faces International | | 62% |
| 125 | Agribusiness Training Limited | 76% | 125 | Community Colleges New Zealand Ltd | | 68% | 125 | Horowhenua Learning Centre | | 7% | 125 | Action Adventure | | 62% |
| 126 | Quantum Education Group ES Ltd | 75% | 126 | New Zealand Welding School | | 68% | 125 | NZ Inst of Electrolysis & Beauty Therapy | | 7% | 126 | SAE Institute | | 62% |

Disclaimer: The results in this report are generated from data submitted by Tertiary Education Organisations. While efforts have been made to verify the information, the Tertiary Education Commission does not attest to the accuracy or completeness of the results.





New Zealand Inst of Fashion Tech Ltd

Organisation Type: Private Training Establishment

Year: 2010



This measure shows the proportion of courses in a given year that are successfully completed.



Completion of **Qualifications**

This measure shows the proportion of students in a given year who complete a qualification.



This measure shows the proportion of students in a given year who progress to study at a higher level after completing a qualification at levels 1 - 4.



This measure shows the proportion of students in a given year that complete a qualification or re-enrol at the same tertiary education organisation in the following year.

| | | Median: | 81% | | | Median: | 75% |
|-----|--|---------|-----|-----|--|---------|-----|
| 127 | Design and Arts College of NZ Ltd | | 75% | 127 | New Zealand Tertiary College Limited | | 68% |
| 128 | DAS International Academy | | 75% | 128 | Gestalt Institute of NZ | | 68% |
| 129 | Advance Training Centres | | 75% | 129 | Queenstown Resort College | | 68% |
| 130 | Natcoll Design Technology | | 75% | 130 | Mara Marketing Limited | | 67% |
| 131 | Academy Group (NZ) Limited | | 75% | 131 | Success Maker Education Centre | | 67% |
| 132 | SAE Institute | | 75% | 132 | Patricks School of Hairdressing Limited | | 65% |
| 133 | Going Places Education Ltd | | 74% | 133 | The Hairdressing Academy & Col of Beauty | | 65% |
| 134 | Aronui Technical Training Centre | | 74% | 134 | BEST Pacific Institute of Education Ltd | | 65% |
| 135 | Te Roopu A Iwi o Te Arawa | | 74% | 135 | Academy Group (NZ) Limited | | 64% |
| 136 | Auckland Hotel & Chefs Training School | | 74% | 136 | New Zealand Skydiving School Ltd | | 64% |
| 137 | ATC New Zealand | | 74% | 137 | Trade Education Limited | | 64% |
| 138 | Quantum Education Group Limited | | 74% | 138 | Learning Post Ltd | | 64% |
| 139 | G & H Training | | 74% | 139 | Quantum Education Group QT Limited | | 63% |
| 140 | Pacific Training Institute (PTI) | | 74% | 140 | CPS Training | | 63% |
| 141 | Horowhenua Learning Centre | | 73% | 141 | Fairview Educational Services Limited | | 63% |
| 142 | Metro Training Services (MTS) | | 73% | 142 | Te Kura Motuhake o Te Ataarangi Inc | | 62% |
| 143 | Advanced Training Academy Limited | | 73% | 143 | Te Ata Hou Trust | | 62% |
| 144 | Elite Int School Of Beauty Therapy | | 73% | 144 | Fashion and Faces International | | 61% |
| 145 | Elliott Hairdressing Training Centre Ltd | | 71% | 145 | Quantum Education Group Limited | | 61% |
| 146 | Alphacrucis Limited | | 71% | 146 | NZ School of Food and Wine Ltd | | 60% |
| 147 | Lotus Holistic Centre | | 71% | 147 | Raffles College of Design and Commerce | | 60% |

| | | Median: | 22% |
|-----|---|---------|-----|
| 127 | Mr Barber Training Centre | | 6% |
| 128 | Chubb Training Solutions | | 6% |
| 129 | Wellcare Education Limited | | 6% |
| 130 | Auckland Hotel & Chefs Training School | | 5% |
| 131 | Ashton Warner Nanny Academy | | 5% |
| 132 | The Nanny Centre NZ | | 4% |
| 133 | Community Colleges New Zealand Ltd | | 4% |
| 134 | NZ School of Outdoor Studies Limited | | 4% |
| 135 | Mahurangi Technical Institute | | 4% |
| 136 | Ellipse Institute | | 3% |
| 137 | Alpha Training Centre | | 0% |
| 137 | Carey Baptist College | | 0% |
| 137 | Construction Trade Training Unit | | 0% |
| 137 | G & H Training | | 0% |
| 137 | International College of Camille | | 0% |
| 137 | KAAT Trust | | 0% |
| 137 | New Zealand School of Radio Limited | | 0% |
| 137 | The Sir Edmund Hillary Outdoor Pursuits | | 0% |
| 137 | Trade Education Limited | | 0% |

| ec | lucation organisation in the following year. | | |
|-----|--|---------|-----|
| | | Median: | 69% |
| 12 | New Zealand Skydiving School Ltd | | 62% |
| 128 | 3 Vineyard College | | 61% |
| 129 | 7 Trinity Methodist Theological College | | 61% |
| 130 | Auckland City Training School | | 61% |
| 13 | Maata Waka Enterprises | | 60% |
| 132 | Waikato Institute for Leisure and Sport | | 60% |
| 133 | 3 Training For You Limited | | 60% |
| 134 | The Learning Connexion Limited | | 60% |
| 13 | Raffles College of Design and Commerce | | 60% |
| 136 | Palmerston North School of Design Ltd | | 59% |
| 137 | 7 Adventure Education | | 59% |
| 138 | NZ College of Massage | | 58% |
| 139 | Waikato School of Hairdressing Limited | | 58% |
| 140 | Mara Marketing Limited | | 58% |
| 14 | Tectra Limited | | 57% |
| 142 | 2 Avonmore Tertiary Institute | | 57% |
| 143 | B Construction Trade Training Unit | | 57% |
| 14 | Quantum Education Group QT Limited | | 56% |
| 14 | Fairview Educational Services Limited | | 56% |
| 146 | Polyethnic Institute of Studies | | 56% |
| 147 | 7 School of Business Ltd | | 54% |
| | | | |

Disclaimer: The results in this report are generated from data submitted by Tertiary Education Organisations. While efforts have been made to verify the information, the Tertiary Education Commission does not attest to the accuracy or completeness of the results.

Cutoff Type: Closed Date Effective: 16 July, 2011 Date/Time Created: 24/08/2011 - 04:24

Report Name: TEC-009979-2010-G001-Educational_Performance_Indicators-20110716_closed.pdf
Report Version: 2
Asset ID: M0004v02





New Zealand Inst of Fashion Tech Ltd

Median:

Organisation Type: Private Training Establishment

Year: 2010



This measure shows the proportion of courses in a given year that are successfully completed.

148 Hair to Train149 Te Ata Hou Trust150 Ag Challenge Limited

152 KAAT Trust

151 Patricks School of Hairdressing Limited

153 BEST Pacific Institute of Education Ltd
154 NZ School of Food and Wine Ltd
155 Rapu Ki Rua Institute
156 Learning Post Ltd

157 Naturopathic College of New Zealand
 158 Workforce Development Limited
 159 Community Colleges New Zealand Ltd
 160 South Pacific College of Nat Therapies
 161 Headquarters Hairdressing Academy Ltd

162 Construction Trade Training Unit163 International College of Camille

168 Fairview Educational Services Limited

164 School of Business Ltd
165 Adventure Education
166 Polyethnic Institute of Studies
167 Crown Institute of Studies



Completion of **Qualifications**

This measure shows the proportion of students in a given year who complete a qualification.

| 81% | | Median: | 75% |
|-----|-----|---------------------------------------|-----|
| 70% | 148 | Quantum Education Group ES Ltd | 59% |
| 70% | 149 | Bethlehem Institute Limited | 59% |
| 70% | 150 | Elite Int School Of Beauty Therapy | 59% |
| 69% | 151 | Workforce Development Limited | 59% |
| 69% | 152 | Te Roopu A Iwi o Te Arawa | 59% |
| 69% | 153 | Metro Training Services (MTS) | 58% |
| 69% | 154 | Pacific Training Institute (PTI) | 58% |
| 69% | 155 | Target Education | 58% |
| 69% | 156 | ACE Development | 56% |
| 69% | 157 | Institute of Applied Learning Limited | 56% |
| 68% | 158 | Laidlaw College Incorporated | 56% |
| 68% | 159 | Training For You Limited | 55% |
| 67% | 160 | Polyethnic Institute of Studies | 55% |
| 67% | 161 | Rapu Ki Rua Institute | 54% |
| 66% | 162 | Catholic Institute of Aotearoa NZ | 54% |
| 65% | 163 | Naturopathic College of New Zealand | 54% |
| 65% | 164 | Martin-Hautus | 53% |
| 65% | 165 | International Pacific College NZ | 50% |
| 65% | 166 | Te Wananga Takiura | 50% |
| 65% | 167 | Palmerston North School of Design Ltd | 50% |
| 64% | 168 | Phlair International College | 49% |



This measure shows the proportion of students in a given year who progress to study at a higher level after completing a qualification at levels 1 - 4.



This measure shows the proportion of students in a given year that complete a qualification or re-enrol at the same tertiary education organisation in the following year.

| | odion organication in the renoming years | | |
|-----|--|---------|-----|
| | | Median: | 69% |
| 148 | Pacific Training Institute (PTI) | | 54% |
| 148 | Taranaki Educare | | 54% |
| 150 | Martin-Hautus | | 53% |
| 151 | Workforce Development Limited | | 53% |
| 152 | Bay of Plenty College of Homeopathy Ltd | | 53% |
| 153 | Quantum Education Group Limited | | 52% |
| 154 | Royal Business College Limited | | 52% |
| 155 | Alphacrucis Limited | | 51% |
| 156 | Going Places Education Ltd | | 51% |
| 157 | Te Roopu A Iwi o Te Arawa | | 50% |
| 157 | Whitireia Performing Arts Company Ltd | | 50% |
| 159 | The Professional Bar & Restaurant School | | 49% |
| 160 | Aperfield Montessori Trust | | 49% |
| 161 | South Pacific College of Nat Therapies | | 49% |
| 162 | Patricks School of Hairdressing Limited | | 48% |
| 163 | Ecumenical Board of Theological Studies | | 48% |
| 164 | Quantum Education Group ES Ltd | | 47% |
| 165 | Good Shepherd College - Te Hepara Pai | | 47% |
| 166 | Metro Training Services (MTS) | | 45% |
| 167 | Agribusiness Training Limited | | 45% |
| 168 | AMS Group Training | | 45% |

Disclaimer: The results in this report are generated from data submitted by Tertiary Education Organisations. While efforts have been made to verify the information, the Tertiary Education Commission does not attest to the accuracy or completeness of the results.

Report Name: TEC-009979-2010-G001-Educational_Performance_Indicators-20110716_closed.pdf
Report Version: 2
Asset ID: M0004v02

Page Title: Educational Performance & Contextual Information





New Zealand Inst of Fashion Tech Ltd

Organisation Type: **Private Training Establishment** Year: **2010**



This measure shows the proportion of courses in a given year that are successfully completed.

169 International Travel College of NZ

179 Computer Power (NZ) Ltd (Spherion)

181 The NZ School of Travel & Tourism
182 Ruben Blades Hairdressing Academy
183 Waikato Institute of Education
184 Onsite Education

Institute of Applied Learning Limited

Waikato Centre for Herbal Medicine Ltd

186 Stott's Cengage Education

188 Framework Solutions Limited

173 The Hairdressing Academy & Col of Beauty
174 Te Whare Wananga O Te Pihopatanga
175 Fashion and Faces International
176 Aromaflex Academy
177 Mara Marketing Limited
178 CPS Training

170 Taranaki Educare171 NZ College of Massage172 Training For You Limited

180 PEI

189 ICA



Completion of **Qualifications**

This measure shows the proportion of students in a given year who complete a qualification.

| Median: | 81% | | Median | 75% |
|---------|-----|-----|--|-----|
| | 64% | 169 | Computer Power (NZ) Ltd (Spherion) | 49% |
| | 63% | 170 | Agribusiness Training Limited | 48% |
| | 63% | 171 | Lotus Holistic Centre | 48% |
| | 61% | 172 | Crown Institute of Studies | 47% |
| | 60% | 173 | Alphacrucis Limited | 46% |
| | 60% | 174 | South Pacific College of Nat Therapies | 46% |
| | 59% | 175 | New Zealand College of Chiropractic | 43% |
| | 58% | 176 | Onsite Education | 42% |
| | 57% | 177 | PEI | 42% |
| | 55% | 178 | Electec National College of Tech Ltd | 41% |
| | 53% | 179 | Nelson Technical Institute Ltd | 40% |
| | 52% | 180 | Framework Solutions Limited | 36% |
| | 50% | 181 | Aperfield Montessori Trust | 35% |
| | 50% | 182 | AMS Group Training | 26% |
| | 47% | 183 | Ecumenical Board of Theological Studies | 23% |
| | 47% | 184 | Ruben Blades Hairdressing Academy | 22% |
| | 46% | 185 | Waikato Centre for Herbal Medicine Ltd | 17% |
| | 46% | 186 | Te Whare Wananga O Te Pihopatanga | 16% |
| | 45% | 187 | The NZ School of Travel & Tourism | 16% |
| | 44% | 188 | Chubb Training Solutions | 15% |
| | 43% | 189 | Auckland College of Classical Homeopathy | 0% |



This measure shows the proportion of students in a given year who progress to study at a higher level after completing a qualification at levels 1 - 4.



This measure shows the proportion of students in a given year that complete a qualification or re-enrol at the same tertiary education organisation in the following year.

| 169 | The Hairdressing Academy & Col of Beauty | 43% |
|-----|--|-----|
| 170 | Waikato Centre for Herbal Medicine Ltd | 43% |
| 171 | NZIH | 43% |
| 172 | Catholic Institute of Aotearoa NZ | 41% |
| 173 | Waikato Institute of Education | 40% |
| 174 | Ruben Blades Hairdressing Academy | 40% |
| 175 | Crown Institute of Studies | 40% |
| 176 | Success Maker Education Centre | 40% |
| 177 | Onsite Education | 38% |
| 178 | Naturopathic College of New Zealand | 35% |
| 179 | Stott's Cengage Education | 33% |
| 180 | Nelson Technical Institute Ltd | 33% |
| 181 | Institute of Applied Learning Limited | 31% |
| 182 | Learning Post Ltd | 30% |
| 183 | The Sir Edmund Hillary Outdoor Pursuits | 30% |
| 184 | Framework Solutions Limited | 29% |
| 185 | Chubb Training Solutions | 29% |
| 186 | Ellipse Institute | 28% |

187 PEI

189 The NZ School of Travel & Tourism

Disclaimer: The results in this report are generated from data submitted by Tertiary Education Organisations. While efforts have been made to verify the information, the Tertiary Education Commission does not attest to the accuracy or completeness of the results

Report Name: TEC-009979-2010-G001-Educational_Performance_Indicators-20110716_closed.pdf
Report Version: 2
Asset ID: M0004v02

Page Title: Educational Performance & Contextual Information

Cutoff Type: Closed Date Effective: 16 July, 2011 Date/Time Created: 24/08/2011 - 04:24

27%

24%





New Zealand Inst of Fashion Tech Ltd

Organisation Type: Private Training Establishment

Year: 2010



This measure shows the proportion of courses in a given year that are successfully completed.

| | Median | : 81% |
|-----|--|-------|
| 190 | Trade Education Limited | 38% |
| 191 | Auckland College of Classical Homeopathy | 33% |
| 192 | NZ Career College (2010) Limited | 32% |
| 193 | Chubb Training Solutions | 15% |



This measure shows the proportion of students in a given year who complete a qualification.

| 6 | | | Median: | 75% |
|---|-----|---|---------|-----|
| 6 | 189 | ICA | | 0% |
| 6 | 189 | NZ Career College (2010) Limited | | 0% |
| 6 | 189 | Occupational Safety Management (NZ) Ltd | | 0% |
| 6 | 189 | Trinity Methodist Theological College | | 0% |



This measure shows the proportion of students in a given year who progress to study at a higher level after completing a qualification at levels 1 - 4.



This measure shows the proportion of students in a given year that complete a qualification or re-enrol at the same tertiary education organisation in the following year.

| | | Median: | 69% |
|-----|--|---------|-----|
| 190 | ICA | | 4% |
| 191 | Auckland College of Classical Homeopathy | | 1% |
| 192 | Directions Appearance Technology Trainin | | 0% |
| 192 | MASTERS Institute | | 0% |
| 192 | NZ Career College (2010) Limited | | 0% |
| 192 | Occupational Safety Management (NZ) Ltd | | 0% |
| 192 | Wellington Performing Arts Centre Limite | | 0% |

Disclaimer: The results in this report are generated from data submitted by Tertiary Education Organisations. While efforts have been made to verify the information, the Tertiary Education Commission does not attest to the accuracy or completeness of the results.

Page Title: Educational Performance & Contextual Information

Date Effective: 16 July, 2011 Date/Time Created: 24/08/2011 - 04:24

Cutoff Type: Closed