The Performance of Tertiary Education Organisations



The Private Training Establishment sector




Level 1-2 72% Level 3-4 81% Level 5-6 82% Level 7-8 86%

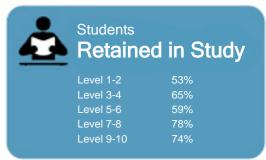
This measure shows the proportion of courses in a given year that are successfully completed.



This measure shows the proportion of students in a given year who complete a qualification.



This measure shows the proportion of students in a given year who progress to study at a higher level after completing a qualification at levels 1 - 4.



This measure shows the proportion of students in a given year that complete a qualification or re-enrol at the same tertiary education organisation in the following year.

About the Private Training Establishment sector Government expectations of the Private Training Establishment sector

In 2011, the TEC funded 200 individual Private Training Establishments (PTEs) through its Student Achievement Component fund, for fewer than 20 to over 1,500 equivalent full-time student places.

Comparing PTEs may be difficult due to additional funding for some PTEs, and also the different sizes of PTEs.

The nature of enrolments at a specific PTE will influence its performance as well as the quality of the provision. For example, part-time and extra-mural students often have work or family commitments and cannot devote as much time and energy to their studies. They may also have different study goals.

An increase in enrolments in lengthy qualifications in 2011 may lower some TEOs' gualification completion rate.

The government expects PTEs to:

- Enable students to complete high-quality qualifications that lead to employment or higher-level education
- Deliver tailored learning opportunities, such as marae and iwi-based provision and Pasifika learning enviornments and training
- Provide speicalised qualifications and training

Tertiary Education Strategy

The Tertiary Education Strategy calls for better performance from the tertiary education sector as well as raising achievment for all learners under 25, and for Māori and Pacific learners.

Context

Year: 2011

Number of students in total: 53,363 Number of equivalent full- time student places: 28,473

Student ethnicity*		Level of study	
European	52%	Level 1-2	1%
Maori	28%	Level 3-4	52%
Pacific	16%	Level 5-6	29%
Asian	11%	Level 7-8	17%
Other	3%	Level 9-10	0%

*Total may exceed 100% as some students identify with more than one ethnicity.

Disclaimer: The results in this report are generated from data submitted by Tertiary Education Organisations. While efforts have been made to verify the information, the Tertiary Education Commission does not attest to the accuracy or completeness of the results.

Report Version: 1
Asset ID: M0001v01

The Performance of Tertiary Education Organisations





Pacific Training Institute (PTI)

Organisation Type: **Private Training Establishment**Year: **2011**




This measure shows the proportion of courses in a given year that are successfully completed.



This measure shows the proportion of students in a given year who complete a qualification.



This measure shows the proportion of students in a given year who progress to study at a higher level after completing a qualification at levels 1 - 4.



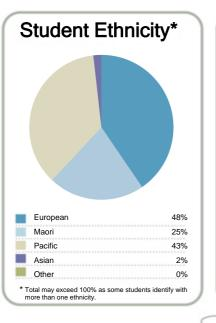
This measure shows the proportion of students in a given year that complete a qualification or re-enrol at the same tertiary education organisation in the following year.

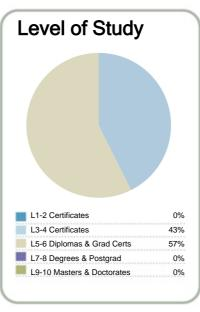
Context

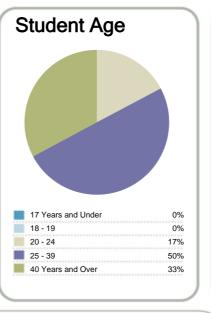
EFTS*: 16
Students: 20

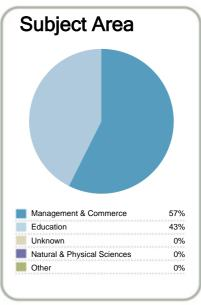
Further information about student characteristics may be available on the organisation's website.

* Number of equivalent full time students.











http://www.pti.co.nz/

Disclaimer: The results in this report are generated from data submitted by Tertiary Education Organisations. While efforts have been made to verify the information, the Tertiary Education Commission does not attest to the accuracy or completeness of the results.





Pacific Training Institute (PTI)

Organisation Type: Private Training Establishment Year: 2011



This measure shows the proportion of courses in a given year that are successfully completed.



Completion of Qualifications

This measure shows the proportion of students in a given year who complete a qualification.



This measure shows the proportion of students in a given year who progress to study at a higher level after completing a qualification at levels 1 - 4.



This measure shows the proportion of students in a given year that complete a qualification or re-enrol at the same tertiary education organisation in the following year.

							quan	illoation at levels 1 4.		Cut	ication organisation in the following year.		
	Media	n: 86%			Median:	80%			Median: 23%			Median:	75%
1	EDENZ Colleges Ltd	100%	1	Action Adventure		100%	1	Te Kura Motuhake o Te Ataarangi Inc	100%	1	Air New Zealand Aviation Institute		100%
1	Manaakitanga Aotearoa Charitable Trust	100%	1	Advance Training Centres		100%	2	Manaakitanga Aotearoa Charitable Trust	94%	1	EDENZ Colleges Ltd		100%
1	North Shore Language School	100%	1	Agribusiness Training Limited		100%	3	Yoobee School of Design.	80%	1	Manaakitanga Aotearoa Charitable Trust		100%
1	NZ School of Outdoor Studies Limited	100%	1	Agriculture New Zealand		100%	4	NZ School of Outdoor Studies Limited	78%	1	New Zealand School of Radio Limited		100%
1	Occupational Safety Management (NZ) Ltd	100%	1	AIS St Helens		100%	5	New Zealand Career College Ltd	68%	5	NZ School of Outdoor Studies Limited		98%
1	Peter Minturn (NZ) Goldsmith School	100%	1	AMES Training and Resource Centre Ltd		100%	6	Whitecliffe College of Arts and Design	68%	6	College of Law NZ		98%
1	Solomon Group	100%	1	AMS Group Training		100%	7	Hungry Creek Art and Crafts School	67%	7	Corporate Academy Group		97%
1	Taranaki Educare	100%	1	Ardmore Flying School		100%	7	The Sir Edmund Hillary Outdoor Pursuits	67%	8	The Film School		97%
1	Trinity Methodist Theological College	100%	1	College of Law NZ		100%	9	Peter Minturn (NZ) Goldsmith School	64%	9	Institute of Professional Legal Studies		97%
10	Eastwest Coll of Intercultural Studies	99%	1	Eastwest Coll of Intercultural Studies		100%	10	Raffles College of Design and Commerce	64%	10	Elliott Hairdressing Training Centre Ltd		96%
11	Mr Barber Training Centre	99%	1	EDENZ Colleges Ltd		100%	11	Martin-Hautus	63%	11	Mr Barber Training Centre		96%
12	Literacy Aotearoa	98%	1	Hungry Creek Art and Crafts School		100%	12	Pacific Training Institute (PTI)	60%	12	Peter Minturn (NZ) Goldsmith School		95%
13	College of Law NZ	98%	1	International College of Camille		100%	12	The NZ School of Travel & Tourism	60%	13	New Zealand Training Centre		95%
14	New Zealand College of Chiropractic	98%	1	New Zealand College of Chinese Medicine		100%	14	Te Wananga Takiura	59%	14	NZ Inst of Electrolysis & Beauty Therapy		95%
15	Tipu Ora	97%	1	New Zealand Tertiary College Limited		100%	15	Patricks School of Hairdressing Limited	57%	15	New Zealand College of Chiropractic		95%
16	The College of Future Learning NZ Ltd	97%	1	New Zealand Training Centre		100%	16	The Learning Connexion Limited	52%	16	Pathways Bible and Mission College		93%
17	Ardmore Flying School	97%	1	North Shore Language School		100%	17	Faith Bible College	50%	17	Ashton Warner Nanny Academy		93%
18	Pathways Bible and Mission College	95%	1	NZ College of Massage		100%	17	Taranaki Educare	50%	18	Toi Whakaari: NZ Drama School		93%
19	Polyethnic Institute of Studies	95%	1	NZ School of Outdoor Studies Limited		100%	19	Excel Ministries - Performing Arts	49%	19	Travel Careers & Training Limited		92%
20	Pacific Int Hotel Management School Ltd	95%	1	Pacific Int Hotel Management School Ltd		100%	20	Design and Arts College of NZ Ltd	48%	20	Faith Bible College		92%
21	The Sir Edmund Hillary Outdoor Pursuits	95%	1	Peter Minturn (NZ) Goldsmith School		100%	21	Hair to Train	45%	21	Te Wananga Whare Tapere O Takitimu		91%

Please note that the associated effects of the earthquakes may have had an impact on 2011 student performance for TEOs with provision in Canterbury. The following organisations have notified the TEC of an impact or have main campuses in Canterbury: Air New Zealand Aviation Institute, Airways Training Centre, Aperfield Montessori Trust, ATC New Zealand, Avonmore Tertiary Institute, Community Colleges New Zealand Ltd, Design and Arts College of NZ Ltd, Ecumenical Board of Theological Studies, Gestalt Institute of NZ, Maata Waka Enterprises, Yoobee (Natcoll Design School), NZ College of Early Childhood Education, NZ Graduate School of Education Limited, NZ School of Food and Wine Ltd, New Zealand College of Chinese Medicine, New Zealand Skydiving School Ltd, Occupational Safety Management (NZ) Ltd, Plant & Food Research, Rangi Ruru Early Childhood College, Royal Business College Limited, Tectra Limited, The NZ School of Travel & Tourism, The National School of Aesthetics, Travel Careers & Training Limited.

Disclaimer: The results in this report are generated from data submitted by Tertiary Education Organisations. While efforts have been made to verify the information, the Tertiary Education Commission does not attest to the accuracy or completeness of the results.

Cutoff Type: Closed Date Effective: 27 July, 2012 Date/Time Created: 10/09/2012 - 18:49

Report Name: TEC-009399-2011-G001-Educational_Performance_Indicators-20120727_closed.pdf Report Version: 2 Asset ID: M0004v02





Pacific Training Institute (PTI)

Organisation Type: Private Training Establishment

Year: 2011



This measure shows the proportion of courses in a given year that are successfully completed.



Completion of Qualifications

This measure shows the proportion of students in a given year who complete a qualification.



This measure shows the proportion of students in a given year who progress to study at a higher level after completing a qualification at levels 1 - 4



This measure shows the proportion of students in a given year that complete a qualification or re-enrol at the same tertiary education organisation in the following year

							quaii	fication at levels 1 - 4.			eau	ication organisation in the following year.		
	Media	n: 86%			Median: 80	%			Median:	23%			Median:	75%
22	Queenstown Resort College	94%	1	Royal Business College Limited	100	%	22	International Travel College of NZ		45%	22	NZ Institute of Education 2007 Limited		91%
23	Institute of Professional Legal Studies	94%	1	Solomon Group	100	%	23	Ministry Training College Of Nz		44%	23	Land Based Training Limited		90%
24	Royal Business College Limited	94%	1	Taranaki Educare	100	%	23	New Zealand Tertiary College Limited		44%	24	Alpha Training Centre		90%
25	Travel Careers & Training Limited	93%	1	Te Wananga Whare Tapere O Takitimu	100	%	25	Action Adventure		43%	25	Te Tari Puna Ora O Aotearoa/NZ Childcare		90%
26	English Teaching College	93%	1	The College of Future Learning NZ Ltd	100	%	26	Corporate Academy Group		42%	26	Blueprint for Learning		89%
27	Whitireia Performing Arts Company Ltd	93%	1	The Learning Connexion Limited	100	%	27	Rapu Ki Rua Institute		41%	27	South Seas Film & Television School Ltd		89%
28	New Zealand Training Centre	93%	1	The Sir Edmund Hillary Outdoor Pursuits	100	%	28	New Zealand Management Academies		40%	28	Construction Trade Training Unit		89%
29	Alpha Training Centre	93%	1	Trinity Methodist Theological College	100	%	29	Palmerston North School of Design Ltd		40%	29	Sir George Seymour College		89%
30	Waikato Institute for Leisure and Sport	92%	1	Whitecliffe College of Arts and Design	100	%	30	The Cut Above Academy Limited		40%	30	The Hairdressing College		88%
31	Techtorium NZ Institute of IT Ltd	92%	31	Good Shepherd College - Te Hepara Pai	99	%	31	Ellipse Institute		40%	31	Queenstown Resort College		87%
32	NZ Inst of Electrolysis & Beauty Therapy	92%	32	New Zealand Skydiving School Ltd	99	%	32	Academy Group (NZ) Limited		39%	32	Rangi Ruru Early Childhood College		87%
33	National College of Security Personnel	92%	33	Pacific Training Institute (PTI)	98	%	33	Advance Training Centres		39%	33	Information Technology Training Inst.		86%
34	Nelson Technical Institute Ltd	92%	34	Elliott Hairdressing Training Centre Ltd	98	%	34	Alphacrucis Limited		38%	34	New Zealand College of Chinese Medicine		86%
35	North Shore International Academy (NSIA)	92%	35	Manaakitanga Aotearoa Charitable Trust	97	%	35	New Zealand Welding School		38%	35	Good Shepherd College - Te Hepara Pai		86%
36	Te Wananga Whare Tapere O Takitimu	92%	36	Aromaflex Academy	96	%	36	Sir George Seymour College		37%	36	AIS St Helens		86%
37	New Zealand School of Radio Limited	92%	37	Te Tari Puna Ora O Aotearoa/NZ Childcare	95	%	37	Tipu Ora		37%	37	Ardmore Flying School		85%
38	Sir George Seymour College	92%	38	Sir George Seymour College	95	%	38	ATC New Zealand		37%	38	Porse ECE Training (NZ) Limited		85%
39	Quantum Education Group QT Limited	92%	39	NZ Inst of Electrolysis & Beauty Therapy	95	%	39	New Zealand College of Chinese Medicine		37%	39	Waikato Institute for Leisure and Sport		85%
40	Rangi Ruru Early Childhood College	92%	40	South Pacific College of Natural Medicin	95	%	40	Metro Training Services (MTS)		36%	40	Bethlehem Institute Limited		84%
41	The Hairdressing College	92%	41	Institute of Professional Legal Studies	95	%	41	Advanced Training Academy Limited		35%	41	Whitireia New Zealand Limited		84%
42	Evolution School of Holistic Therapies	92%	42	Mr Barber Training Centre	94	%	41	Computer Power (NZ) Ltd (Spherion)		35%	42	Electec National College of Tech Ltd		84%

Please note that the associated effects of the earthquakes may have had an impact on 2011 student performance for TEOs with provision in Canterbury. The following organisations have notified the TEC of an impact or have main campuses in Canterbury: Air New Zealand Aviation Institute, Airways Training Centre, Aperfield Montessori Trust, ATC New Zealand, Avonmore Tertiary Institute, Community Colleges New Zealand Ltd, Design and Arts College of NZ Ltd, Ecumenical Board of Theological Studies, Gestalt Institute of NZ, Maata Waka Enterprises, Yoobee (Natcoll Design School), NZ College of Early Childhood Education, NZ Graduate School of Education Limited, NZ School of Food and Wine Ltd, New Zealand College of Chinese Medicine, New Zealand Skydiving School Ltd, Occupational Safety Management (NZ) Ltd, Plant & Food Research, Rangi Ruru Early Childhood College, Royal Business College Limited, Tectra Limited, The NZ School of Travel & Tourism, The National School of Aesthetics, Travel Careers & Training Limited.

Disclaimer: The results in this report are generated from data submitted by Tertiary Education Organisations. While efforts have been made to verify the information, the Tertiary Education Commission does not attest to the accuracy or completeness of the results.

Cutoff Type: Closed Date Effective: 27 July, 2012 Date/Time Created: 10/09/2012 - 18:49

Report Name: TEC-009399-2011-G001-Educational_Performance_Indicators-20120727_closed.pdf Report Version: 2





Pacific Training Institute (PTI)

Organisation Type: Private Training Establishment Year: 2011



This measure shows the proportion of courses in a given year that are successfully completed.



Completion of Qualifications

This measure shows the proportion of students in a given year who complete a qualification.



This measure shows the proportion of students in a given year who progress to study at a higher level after completing a qualification at levels 1 4



This measure shows the proportion of students in a given year that complete a qualification or re-enrol at the same tertiary education organisation in the following year

Median: 75%

83% 83% 83% 83%

83%

						qua	lification at levels 1 - 4.		edu	ucation organisation in the following year.
	Median	86%		Media	n: 80%		Media	n: 23%		
43	Vineyard College	91%	43	Pathways Bible and Mission College	94%	43	Turanga Ararau	34%	43	Anamata PTE - Whakatane
44	Hungry Creek Art and Crafts School	91%	44	Evolution School of Holistic Therapies	94%	44	NZ College of Massage	34%	44	Headquarters Hairdressing Academy Ltd
45	Te Wananga Takiura	91%	45	Alpha Training Centre	93%	45	Naturopathic College of New Zealand	34%	44	People Potential Limited
46	Porse ECE Training (NZ) Limited	91%	45	The Film School	93%	46	The National School of Aesthetics	33%	44	Solomon Group
47	Animation College New Zealand Limited	91%	47	Carey Baptist College	93%	47	Te Kohanga Reo National Trust Board	33%	44	Wellington Nannies College Limited
48	Lifeway College	91%	48	Lifeway College	92%	48	Quantum Education Group ES Ltd	33%	48	The National School of Aesthetics
49	New Zealand College of Chinese Medicine	91%	49	Wellpark College	92%	48	Workforce Development Limited	33%	49	National College of Security Personnel
50	Bethlehem Institute Limited	91%	50	The Hairdressing College	91%	50	Servilles Academy Limited	33%	50	Hungry Creek Art and Crafts School
51	New Zealand Tertiary College Limited	91%	51	Porse ECE Training (NZ) Limited	91%	51	Headquarters Hairdressing Academy Ltd	32%	51	NZ School of Acupuncture & TCM
52	New Zealand Inst of Fashion Tech Ltd	91%	52	Design and Arts College of NZ Ltd	91%	52	Information Technology Training Inst.	32%	52	Hair to Train
53	The Film School	90%	53	The Cut Above Academy Limited	91%	53	Academy of Diving Trust	31%	53	Mahurangi Technical Institute
54	Taratahi Agricultural Training Centre	90%	54	Whitireia New Zealand Limited	91%	54	MSL Training Ltd	31%	54	Premier Hairdressing Academy
55	Carey Baptist College	90%	55	Praxis	90%	55	Whitireia Performing Arts Company Ltd	31%	55	Taruna College
56	Ag Challenge Limited	90%	56	Ashton Warner Nanny Academy	90%	56	Alphacrucis International College	29%	56	Pacific Int Hotel Management School Ltd
57	Good Shepherd College - Te Hepara Pai	89%	57	Mahurangi Technical Institute	90%	57	Waikato Institute of Education	29%	57	New Zealand Tertiary College Limited
58	Faith Bible College	89%	58	NZ School of Acupuncture & TCM	89%	58	NZ Institute of Education 2007 Limited	28%	58	Gestalt Institute of NZ
59	People Potential Limited	89%	59	Academy of Diving Trust	89%	59	PEI	28%	59	Ministry Training College Of Nz
60	Praxis	89%	60	Faith Bible College	89%	60	Quantum Education Group Limited	27%	60	EastBay Rural Education Activities Inc.
61	Te Ata Hou Trust	89%	61	Information Technology Training Inst.	88%	61	BEST Pacific Institute of Education Ltd	27%	60	Tipu Ora
62	Air New Zealand Aviation Institute	89%	62	MSL Training Ltd	88%	62	Fairview Educational Services Limited	27%	60	Vineyard College
63	Whitecliffe College of Arts and Design	89%	63	Ag Challenge Limited	88%	63	Adventure Education	27%	63	Wellcare Education Limited

Please note that the associated effects of the earthquakes may have had an impact on 2011 student performance for TEOs with provision in Canterbury. The following organisations have notified the TEC of an impact or have main campuses in Canterbury: Air New Zealand Aviation Institute, Airways Training Centre, Aperfield Montessori Trust, ATC New Zealand, Avonmore Tertiary Institute, Community Colleges New Zealand Ltd, Design and Arts College of NZ Ltd, Ecumenical Board of Theological Studies, Gestalt Institute of NZ, Maata Waka Enterprises, Yoobee (Natcoll Design School), NZ College of Early Childhood Education, NZ Graduate School of Education Limited, NZ School of Food and Wine Ltd, New Zealand College of Chinese Medicine, New Zealand Skydiving School Ltd, Occupational Safety Management (NZ) Ltd, Plant & Food Research, Rangi Ruru Early Childhood College, Royal Business College Limited, Tectra Limited, The NZ School of Travel & Tourism, The National School of Aesthetics, Travel Careers & Training Limited.

Disclaimer: The results in this report are generated from data submitted by Tertiary Education Organisations. While efforts have been made to verify the information, the Tertiary Education Commission does not attest to the accuracy or completeness of the results.

Cutoff Type: Closed Date Effective: 27 July, 2012 Date/Time Created: 10/09/2012 - 18:49

Report Name: TEC-009399-2011-G001-Educational_Performance_Indicators-20120727_closed.pdf Report Version: 2





Pacific Training Institute (PTI)

Organisation Type: Private Training Establishment Year: 2011



This measure shows the proportion of courses in a given year that are successfully completed.



Completion of Qualifications

This measure shows the proportion of students in a given year who complete a qualification.



This measure shows the proportion of students in a given year who progress to study at a higher level after completing a



This measure shows the proportion of students in a given year that complete a qualification or re-enrol at the same tertiary

triat	are successfully completed.						qual	fication at levels 1 - 4.	_		edu	cation organisation in the following year.	-	
	Median	: 86%			Median:	80%		1	Median:	23%			Median:	75%
64	Quantum Education Group ES Ltd	89%	64	Ministry Training College Of Nz		88%	64	New Zealand Institute of Sport		25%	64	Samala Robinson Academy Ltd		80%
65	AIS St Helens	89%	65	Travel Careers & Training Limited		88%	65	Carey Baptist College		25%	65	Excel Ministries - Performing Arts		80%
66	Waikato School of Hairdressing Limited	88%	66	New Zealand Career College Ltd		87%	66	New Zealand Inst of Fashion Tech Ltd		25%	66	AMES Training and Resource Centre Ltd		80%
67	Whitireia New Zealand Limited	88%	67	New Zealand Management Academies		87%	67	Onsite Education		25%	67	The Cut Above Academy Limited		79%
68	Agriculture New Zealand	88%	68	Hair to Train		87%	68	Auckland City Training School		25%	68	Servilles Academy Limited		79%
69	Servilles Academy Limited	88%	69	English Teaching College		87%	69	The Hairdressing College		23%	69	Elite Int School Of Beauty Therapy		79%
70	MSL Training Ltd	88%	70	Blueprint for Learning		86%	70	EastBay Rural Education Activities Inc.		23%	70	Yoobee School of Design.		79%
71	Media Design School Limited	88%	71	Quantum Education Group QT Limited		86%	71	English Teaching College		23%	71	International Pacific College NZ		79%
72	Toi Whakaari: NZ Drama School	88%	72	Vineyard College		86%	72	Quantum Education Group QT Limited		23%	72	Animation College New Zealand Limited		79%
73	Te Tari Puna Ora O Aotearoa/NZ Childcare	88%	73	Techtorium NZ Institute of IT Ltd		86%	73	Te Roopu A Iwi o Te Arawa		22%	73	Media Design School Limited		78%
74	Academy of Diving Trust	88%	74	Excel Ministries - Performing Arts		86%	74	Solomon Group		20%	74	New Zealand Career College Ltd		78%
75	HLC	88%	75	Taratahi Agricultural Training Centre		85%	75	DAS International Academy		19%	75	Lifeway College		78%
76	EastBay Rural Education Activities Inc.	88%	76	People Potential Limited		85%	76	EDENZ Colleges Ltd		19%	76	Action Adventure		78%
77	Ashton Warner Nanny Academy	88%	77	Training For You Limited		84%	76	Mara Marketing Limited		19%	77	Royal Business College Limited		77%
78	Auckland City Training School	88%	78	Media Design School Limited		84%	78	Taratahi Agricultural Training Centre		18%	78	Te Wananga Takiura		77%
79	The Cut Above Academy Limited	87%	79	New Zealand School of Education Limited		84%	79	The Hairdressing Academy & Col of Beauty		18%	79	Whitecliffe College of Arts and Design		77%
80	South Seas Film & Television School Ltd	87%	80	Patricks School of Hairdressing Limited		84%	80	Crown Institute of Studies		18%	80	BEST Pacific Institute of Education Ltd		77%
81	Martin-Hautus	87%	81	Raffles College of Design and Commerce		83%	81	Waikato School of Hairdressing Limited		18%	81	Alphacrucis International College		76%
82	Corporate Academy Group	87%	82	Te Ata Hou Trust		83%	82	North Shore International Academy (NSIA)		18%	82	The Sir Edmund Hillary Outdoor Pursuits		76%
83	NZ School of Acupuncture & TCM	87%	83	EastBay Rural Education Activities Inc.		83%	83	Agriculture New Zealand		18%	83	Academy of Diving Trust		76%
84	Mahurangi Technical Institute	87%	84	Bethlehem Institute Limited		83%	84	Tectra Limited		17%	84	Techtorium NZ Institute of IT Ltd		76%

Please note that the associated effects of the earthquakes may have had an impact on 2011 student performance for TEOs with provision in Canterbury. The following organisations have notified the TEC of an impact or have main campuses in Canterbury: Air New Zealand Aviation Institute, Airways Training Centre, Aperfield Montessori Trust, ATC New Zealand, Avonmore Tertiary Institute, Community Colleges New Zealand Ltd, Design and Arts College of NZ Ltd, Ecumenical Board of Theological Studies, Gestalt Institute of NZ, Maata Waka Enterprises, Yoobee (Natcoll Design School), NZ College of Early Childhood Education, NZ Graduate School of Education Limited, NZ School of Food and Wine Ltd, New Zealand College of Chinese Medicine, New Zealand Skydiving School Ltd, Occupational Safety Management (NZ) Ltd, Plant & Food Research, Rangi Ruru Early Childhood College, Royal Business College Limited, Tectra Limited, The NZ School of Travel & Tourism, The National School of Aesthetics, Travel Careers & Training Limited.

Disclaimer: The results in this report are generated from data submitted by Tertiary Education Organisations. While efforts have been made to verify the information, the Tertiary Education Commission does not attest to the accuracy or completeness of the results.





Pacific Training Institute (PTI)

Organisation Type: Private Training Establishment Year: 2011



This measure shows the proportion of courses in a given year that are successfully completed.



Completion of Qualifications

This measure shows the proportion of students in a given year who complete a qualification.



This measure shows the proportion of students in a given year who progress to study at a higher level after completing a qualification at levels 1 - 4



This measure shows the proportion of students in a given year that complete a qualification or re-enrol at the same tertiary education organisation in the following year

						quaii	fication at levels 1 - 4.			eau	cation organisation in the following year.			
	Median:	86%		Me	edian:	80%		M	edian:	23%			Median:	75%
85	International College of Camille	87%	85	Academy Group (NZ) Limited		83%	85	Avonmore Tertiary Institute		17%	85	Advanced Training Academy Limited		76%
86	Land Based Training Limited	86%	86	Premier Hairdressing Academy		83%	86	Electec National College of Tech Ltd		17%	85	The College of Future Learning NZ Ltd		76%
87	Blueprint for Learning	86%	87	DAS International Academy		83%	87	Whitireia New Zealand Limited		16%	87	International College of Camille		76%
88	Ministry Training College Of Nz	86%	88	Quantum Education Group Limited		82%	88	The Professional Bar & Restaurant School		15%	88	Agriculture New Zealand		75%
89	Pacific Training Institute (PTI)	86%	89	Wellcare Education Limited		82%	89	Land Based Training Limited		14%	89	Carey Baptist College		75%
90	AMS Group Training	86%	90	Corporate Academy Group		81%	90	School of Business Ltd		14%	90	New Zealand Inst of Fashion Tech Ltd		75%
91	Anamata PTE - Whakatane	86%	91	Wellington Nannies College Limited		81%	91	Ashton Warner Nanny Academy		13%	91	Auckland Hotel & Chefs Training School		75%
92	Airways Training Centre	86%	92	Palmerston North School of Design Ltd		81%	92	Aronui Technical Training Centre		12%	92	MSL Training Ltd		75%
93	Waikato Institute of Education	86%	93	The National School of Aesthetics		81%	93	Travel Careers & Training Limited		12%	93	Pacific Training Institute (PTI)		75%
94	Laidlaw College Incorporated	86%	94	Yoobee School of Design.		80%	94	Polyethnic Institute of Studies		12%	93	Turanga Ararau		75%
95	Advance Training Centres	85%	95	Servilles Academy Limited		80%	95	Porse ECE Training (NZ) Limited		12%	95	Aronui Technical Training Centre		75%
96	International Travel College of NZ	85%	96	South Seas Film & Television School Ltd		80%	96	Aromaflex Academy		11%	96	Te Ata Hou Trust		74%
97	Excel Ministries - Performing Arts	85%	97	NZ College of Early Childhood Education		80%	97	Agribusiness Training Limited		11%	97	HLC		74%
98	Wellington Nannies College Limited	85%	98	Community Colleges New Zealand Ltd		79%	98	Blueprint for Learning		10%	98	NZ Graduate School of Education Limited		74%
99	Action Adventure	85%	99	Samala Robinson Academy Ltd		79%	99	Samala Robinson Academy Ltd		10%	99	Training For You Limited		74%
100	New Zealand Institute of Sport	84%	100	Waikato Institute of Education		79%	100	Vineyard College		10%	100	DAS International Academy		74%
101	Information Technology Training Inst.	84%	101	Land Based Training Limited		79%	101	AIS St Helens		10%	101	Waikato School of Hairdressing Limited		73%
102	New Zealand Career College Ltd	84%	102	Auckland City Training School		79%	101	HLC		10%	102	New Zealand Management Academies		73%
103	Premier Hairdressing Academy	83%	103	National College of Security Personnel		79%	101	Lotus Holistic Centre		10%	103	Academy Group (NZ) Limited		73%
104	Wellpark College	82%	104	Waikato Institute for Leisure and Sport		79%	101	Taruna College		10%	104	Ellipse Institute		73%
105	CPS Training	82%	105	NZ Institute of Education 2007 Limited		79%	101	Training For You Limited		10%	105	Praxis		72%

Please note that the associated effects of the earthquakes may have had an impact on 2011 student performance for TEOs with provision in Canterbury. The following organisations have notified the TEC of an impact or have main campuses in Canterbury: Air New Zealand Aviation Institute, Airways Training Centre, Aperfield Montessori Trust, ATC New Zealand, Avonmore Tertiary Institute, Community Colleges New Zealand Ltd, Design and Arts College of NZ Ltd, Ecumenical Board of Theological Studies, Gestalt Institute of NZ, Maata Waka Enterprises, Yoobee (Natcoll Design School), NZ College of Early Childhood Education, NZ Graduate School of Education Limited, NZ School of Food and Wine Ltd, New Zealand College of Chinese Medicine, New Zealand Skydiving School Ltd, Occupational Safety Management (NZ) Ltd, Plant & Food Research, Rangi Ruru Early Childhood College, Royal Business College Limited, Tectra Limited, The NZ School of Travel & Tourism, The National School of Aesthetics, Travel Careers & Training Limited.

Disclaimer: The results in this report are generated from data submitted by Tertiary Education Organisations. While efforts have been made to verify the information, the Tertiary Education Commission does not attest to the accuracy or completeness of the results.





Pacific Training Institute (PTI)

Organisation Type: Private Training Establishment Year: 2011



This measure shows the proportion of courses in a given year that are successfully completed.



Completion of Qualifications

This measure shows the proportion of students in a given year who complete a qualification.



This measure shows the proportion of students in a given year who progress to study at a higher level after completing a



This measure shows the proportion of students in a given year that complete a qualification or re-enrol at the same tertiary

	, , , , , , , , , , , , , , , , , , , ,						quali	fication at levels 1 - 4.			edu	cation organisation in the following year.		
	Median:	86%			Median:	80%			Median:	23%			Median:	75%
106	NZ College of Early Childhood Education	82%	106	Toi Whakaari: NZ Drama School		79%	106	Auckland Hotel & Chefs Training School		10%	106	Eastwest Coll of Intercultural Studies		72%
107	Aperfield Montessori Trust	82%	107	Tipu Ora		78%	107	Stotts Correspondence Education Ltd		10%	107	Wellpark College		72%
108	Quantum Education Group Limited	82%	108	Waikato School of Hairdressing Limited		78%	108	Nelson Technical Institute Ltd		9%	108	New Zealand Institute of Sport		72%
109	International Pacific College NZ	82%	109	HLC		78%	109	Wellington Nannies College Limited		9%	109	Avonmore Tertiary Institute		72%
110	The Learning Connexion Limited	81%	110	SAE Institute		78%	110	National College of Security Personnel		8%	110	Auckland City Training School		70%
111	Yoobee School of Design.	81%	111	Headquarters Hairdressing Academy Ltd		77%	110	Target Education		8%	111	Quantum Education Group QT Limited		70%
112	New Zealand Skydiving School Ltd	81%	112	New Zealand Institute of Sport		77%	112	Elite Int School Of Beauty Therapy		8%	112	Airways Training Centre		70%
113	New Zealand Management Academies	81%	113	CPS Training		77%	112	Elliott Hairdressing Training Centre Ltd		8%	113	Martin-Hautus		70%
114	Metro Training Services (MTS)	81%	114	The Professional Bar & Restaurant School		77%	114	Air New Zealand Aviation Institute		8%	114	Palmerston North School of Design Ltd		70%
115	BEST Pacific Institute of Education Ltd	80%	115	Gestalt Institute of NZ		77%	115	AMS Group Training		8%	115	Trade Education Limited		69%
116	Samala Robinson Academy Ltd	80%	116	Auckland Hotel & Chefs Training School		77%	115	Community Colleges New Zealand Ltd		8%	116	Netcor Campus (NZ Education & Tourism)		69%
117	Catholic Institute of Aotearoa NZ	80%	117	NZ Graduate School of Education Limited		77%	117	Waikato Institute for Leisure and Sport		7%	117	Design and Arts College of NZ Ltd		68%
118	AMES Training and Resource Centre Ltd	80%	118	Laidlaw College Incorporated		76%	118	Ag Challenge Limited		7%	118	G & H Training		68%
119	Elite Int School Of Beauty Therapy	80%	119	Taruna College		76%	118	NZ School of Food and Wine Ltd		7%	119	Laidlaw College Incorporated		68%
120	NZ Graduate School of Education Limited	80%	120	New Zealand Inst of Fashion Tech Ltd		76%	120	Praxis		6%	120	New Zealand Welding School		67%
121	Palmerston North School of Design Ltd	80%	121	Rangi Ruru Early Childhood College		76%	121	International College of Camille		6%	121	International Travel College of NZ		67%
122	Gestalt Institute of NZ	79%	122	Queenstown Resort College		75%	122	Premier Hairdressing Academy		6%	122	Waikato Institute of Education		67%
123	The National School of Aesthetics	79%	123	Adventure Education		75%	123	Trade Education Limited		6%	123	Advance Training Centres		67%
124	Academy Group (NZ) Limited	79%	124	Rapu Ki Rua Institute		74%	124	People Potential Limited		5%	123	East Auckland Performing Arts Limited		67%
125	South Pacific College of Natural Medicin	79%	125	International Travel College of NZ		74%	125	New Zealand School of Radio Limited		4%	125	Raffles College of Design and Commerce		66%
126	Auckland Hotel & Chefs Training School	79%	126	Elite Int School Of Beauty Therapy		74%	126	Netcor Campus (NZ Education & Tourism)		3%	126	NZ College of Early Childhood Education		66%

Please note that the associated effects of the earthquakes may have had an impact on 2011 student performance for TEOs with provision in Canterbury. The following organisations have notified the TEC of an impact or have main campuses in Canterbury: Air New Zealand Aviation Institute, Airways Training Centre, Aperfield Montessori Trust, ATC New Zealand, Avonmore Tertiary Institute, Community Colleges New Zealand Ltd, Design and Arts College of NZ Ltd, Ecumenical Board of Theological Studies, Gestalt Institute of NZ, Maata Waka Enterprises, Yoobee (Natcoll Design School), NZ College of Early Childhood Education, NZ Graduate School of Education Limited, NZ School of Food and Wine Ltd, New Zealand College of Chinese Medicine, New Zealand Skydiving School Ltd, Occupational Safety Management (NZ) Ltd, Plant & Food Research, Rangi Ruru Early Childhood College, Royal Business College Limited, Tectra Limited, The NZ School of Travel & Tourism, The National School of Aesthetics, Travel Careers & Training Limited.

Disclaimer: The results in this report are generated from data submitted by Tertiary Education Organisations. While efforts have been made to verify the information, the Tertiary Education Commission does not attest to the accuracy or completeness of the results.





Pacific Training Institute (PTI)

Organisation Type: Private Training Establishment Year: 2011



This measure shows the proportion of courses in a given year that are successfully completed.



Completion of Qualifications

This measure shows the proportion of students in a given year who complete a qualification.

		Median:	86%		N	Лedian:	80%
127	Lotus Holistic Centre		78%	127	Nelson Technical Institute Ltd		73%
128	Rapu Ki Rua Institute		78%	128	Anamata PTE - Whakatane		72%
129	Construction Trade Training Unit		78%	129	Onsite Education		72%
130	Agribusiness Training Limited		78%	130	Whitireia Performing Arts Company Ltd		71%
131	SAE Institute		78%	131	Quantum Education Group ES Ltd		71%
132	Maata Waka Enterprises		78%	132	Te Wananga Takiura		71%
133	Bay of Plenty College of Homeopathy Ltd		78%	133	Avonmore Tertiary Institute		70%
134	Trade Education Limited		77%	134	The Hairdressing Academy & Col of Beauty		70%
135	Success Maker Education Centre		77%	135	Trade Education Limited		70%
136	New Zealand Playcentre Federation Inc		77%	136	G & H Training		69%
137	Raffles College of Design and Commerce		77%	137	BEST Pacific Institute of Education Ltd		69%
138	New Zealand Welding School		77%	138	Electec National College of Tech Ltd		69%
139	The Professional Bar & Restaurant School		76%	139	ATC New Zealand		68%
140	NZ College of Massage		76%	140	New Zealand Welding School		68%
141	Community Colleges New Zealand Ltd		76%	141	Turanga Ararau		68%
142	Hair to Train		75%	142	Tectra Limited		68%
143	DAS International Academy		75%	143	Metro Training Services (MTS)		67%
144	New Zealand School of Education Limited		75%	144	Ellipse Institute		66%
145	Patricks School of Hairdressing Limited		75%	145	School of Business Ltd		66%
146	Crown Institute of Studies		74%	146	Advanced Training Academy Limited		66%
147	Design and Arts College of NZ Ltd		74%	147	Martin-Hautus		65%



Student Progresssion to Higher Level Study

This measure shows the proportion of students in a given year who progress to study at a higher level after completing a qualification at levels 1 - 4.

•			Median:	23%
Ď	127	G & H Training		3%
ó	128	Wellcare Education Limited		2%
Ď	129	Mahurangi Technical Institute		2%
Ď	130	Alpha Training Centre		0%
Ď	130	Anamata PTE - Whakatane		0%
Ď	130	Construction Trade Training Unit		0%
Ď	130	Laidlaw College Incorporated		0%
ó	130	Lifeway College		0%
Ď	130	Mr Barber Training Centre		0%
Ď	130	NZ Inst of Electrolysis & Beauty Therapy		0%
Ď	130	Occupational Safety Management (NZ) Ltd		0%
Ď	130	Success Maker Education Centre		0%
Ď	130	TAFE		0%
Ď	130	Te Ata Hou Trust		0%
Ď	130	The College of Future Learning NZ Ltd		0%



This measure shows the proportion of students in a given year that complete a qualification or re-enrol at the same tertiary education organisation in the following year.

		Median:	75%
127	ATC New Zealand		66%
128	Rapu Ki Rua Institute		65%
129	Community Colleges New Zealand Ltd		65%
130	Quantum Education Group Limited		65%
131	The Learning Connexion Limited		65%
132	SAE Institute		65%
133	CPS Training		64%
134	Ag Challenge Limited		64%
135	Lotus Holistic Centre		64%
136	Maata Waka Enterprises		64%
136	Patricks School of Hairdressing Limited		64%
138	NZ College of Massage		63%
139	New Zealand School of Education Limited		63%
140	Quantum Education Group ES Ltd		63%
141	Workforce Development Limited		62%
142	Te Kohanga Reo National Trust Board		62%
143	North Shore International Academy (NSIA)		61%
144	Whitireia Performing Arts Company Ltd		61%
145	The Hairdressing Academy & Col of Beauty		60%
146	Fairview Educational Services Limited		60%
146	School of Business Ltd		60%

Please note that the associated effects of the earthquakes may have had an impact on 2011 student performance for TEOs with provision in Canterbury. The following organisations have notified the TEC of an impact or have main campuses in Canterbury: Air New Zealand Aviation Institute, Airways Training Centre, Aperfield Montessori Trust, ATC New Zealand, Avonmore Tertiary Institute, Community Colleges New Zealand Ltd, Design and Arts College of NZ Ltd, Ecumenical Board of Theological Studies, Gestalt Institute of NZ, Maata Waka Enterprises, Yoobee (Natcoll Design School), NZ College of Early Childhood Education, NZ Graduate School of Education Limited, NZ School of Food and Wine Ltd, New Zealand College of Chinese Medicine, New Zealand Skydiving School Ltd, Occupational Safety Management (NZ) Ltd, Plant & Food Research, Rangi Ruru Early Childhood College, Royal Business College Limited, Tectra Limited, The NZ School of Travel & Tourism, The National School of Aesthetics, Travel Careers & Training Limited.

Disclaimer: The results in this report are generated from data submitted by Tertiary Education Organisations. While efforts have been made to verify the information, the Tertiary Education Commission does not attest to the accuracy or completeness of the results.

Cutoff Type: Closed Date Effective: 27 July, 2012 Date/Time Created: 10/09/2012 - 18:49

Report Name: TEC-009399-2011-G001-Educational_Performance_Indicators-20120727_closed.pdf Report Version: 2

The Performance of Tertiary Education Organisations





Pacific Training Institute (PTI)

Organisation Type: **Private Training Establishment** Year: **2011**



This measure shows the proportion of courses in a given year that are successfully completed.



Completion of **Qualifications**

This measure shows the proportion of students in a given year who complete a qualification.

		Median:	86%			Median:	80%
148	Aromaflex Academy		74%	148	Occupational Safety Management (NZ) Ltd		65%
149	ATC New Zealand		74%	149	Fairview Educational Services Limited		64%
150	NZ Institute of Education 2007 Limited		74%	150	Sue's Computer Training Company		64%
151	Turanga Ararau		74%	151	Stotts Correspondence Education Ltd		63%
152	G & H Training		73%	152	North Shore International Academy (NSIA)		63%
153	Taruna College		73%	153	Crown Institute of Studies		62%
154	Target Education		73%	154	Alphacrucis International College		60%
155	Workforce Development Limited		73%	155	Netcor Campus (NZ Education & Tourism)		60%
156	Fairview Educational Services Limited		73%	156	Air New Zealand Aviation Institute		59%
157	Stotts Correspondence Education Ltd		73%	157	Te Kura Motuhake o Te Ataarangi Inc		59%
158	Alphacrucis International College		73%	158	Bay of Plenty College of Homeopathy Ltd		59%
159	Te Roopu A Iwi o Te Arawa		72%	159	Te Roopu A Iwi o Te Arawa		58%
160	Ecumenical Board of Theological Studies		72%	160	Airways Training Centre		57%
161	East Auckland Performing Arts Limited		72%	161	International Pacific College NZ		57%
162	Wellcare Education Limited		72%	162	Workforce Development Limited		56%
163	Tectra Limited		71%	163	Lotus Holistic Centre		53%
164	Advanced Training Academy Limited		71%	164	Computer Power (NZ) Ltd (Spherion)		53%
165	School of Business Ltd		71%	165	Naturopathic College of New Zealand		52%
166	Ellipse Institute		71%	166	Catholic Institute of Aotearoa NZ		51%
167	Netcor Campus (NZ Education & Tourism)		70%	167	Te Kohanga Reo National Trust Board		50%
168	Elliott Hairdressing Training Centre Ltd		70%	168	Construction Trade Training Unit		50%



This measure shows the proportion of students in a given year who progress to study at a higher level after completing a qualification at levels 1 - 4.



This measure shows the proportion of students in a given year that complete a qualification or re-enrol at the same tertiary education organisation in the following year.

		Median:	75%
148	Stotts Correspondence Education Ltd		59%
149	NZ School of Food and Wine Ltd		59%
150	Polyethnic Institute of Studies		59%
151	Bay of Plenty College of Homeopathy Ltd		58%
152	Success Maker Education Centre		57%
152	Trinity Methodist Theological College		57%
154	Adventure Education		57%
155	English Teaching College		57%
156	Sue's Computer Training Company		56%
157	Te Roopu A Iwi o Te Arawa		56%
158	Taratahi Agricultural Training Centre		56%
159	Te Kura Motuhake o Te Ataarangi Inc		56%
160	New Zealand Skydiving School Ltd		55%
161	Mara Marketing Limited		55%
162	The Professional Bar & Restaurant School		55%
163	Metro Training Services (MTS)		54%
164	Ecumenical Board of Theological Studies		52%
165	Computer Power (NZ) Ltd (Spherion)		52%
166	Crown Institute of Studies		51%
167	Te Whare Wananga O Te Pihopatanga		51%
168	Agribusiness Training Limited		50%

Please note that the associated effects of the earthquakes may have had an impact on 2011 student performance for TEOs with provision in Canterbury. The following organisations have notified the TEC of an impact or have main campuses in Canterbury: Air New Zealand Aviation Institute, Airways Training Centre, Aperfield Montessori Trust, ATC New Zealand, Avonmore Tertiary Institute, Community Colleges New Zealand Ltd, Design and Arts College of NZ Ltd, Ecumenical Board of Theological Studies, Gestalt Institute of NZ, Maata Waka Enterprises, Yoobee (Natcoll Design School), NZ College of Early Childhood Education, NZ Graduate School of Food and Wine Ltd, New Zealand College of Chinese Medicine, New Zealand Skydiving School Ltd, Occupational Safety Management (NZ) Ltd, Plant & Food Research, Rangi Ruru Early Childhood College, Royal Business College Limited, The NZ School of Travel & Tourism, The National School of Aesthetics, Travel Careers & Training Limited.

Disclaimer: The results in this report are generated from data submitted by Tertiary Education Organisations. While efforts have been made to verify the information, the Tertiary Education Commission does not attest to the accuracy or completeness of the results.

Cutoff Type: Closed Date Effective: 27 July, 2012 Date/Time Created: 10/09/2012 - 18:49

Report Version: 2 Asset ID: M0004v02





Pacific Training Institute (PTI)

Median:

Organisation Type: Private Training Establishment Year: 2011



This measure shows the proportion of courses in a given year that are successfully completed.

169 Onsite Education

174 Adventure Education

177 Mara Marketing Limited

180 Training For You Limited

Alphacrucis Limited

182

170 Avonmore Tertiary Institute

171 Naturopathic College of New Zealand

173 Te Kohanga Reo National Trust Board

175 Headquarters Hairdressing Academy Ltd

178 Computer Power (NZ) Ltd (Spherion)

179 Sue's Computer Training Company

Te Kura Motuhake o Te Ataarangi Inc

Te Whare Wananga O Te Pihopatanga

The NZ School of Travel & Tourism

Aronui Technical Training Centre

NZ School of Food and Wine Ltd Electec National College of Tech Ltd

172 The Hairdressing Academy & Col of Beauty



Completion of Qualifications

This measure shows the proportion of students in a given year who complete a qualification.

86%			Median:	80%
70%	169	Aperfield Montessori Trust		49%
69%	170	Polyethnic Institute of Studies		49%
69%	171	Success Maker Education Centre		47%
69%	172	The NZ School of Travel & Tourism		47%
69%	173	Aronui Technical Training Centre		46%
68%	174	Mara Marketing Limited		44%
68%	175	NZ School of Food and Wine Ltd		42%
68%	176	Maata Waka Enterprises		40%
67%	177	PEI		37%
66%	178	New Zealand College of Chiropractic		36%
66%	179	Alphacrucis Limited		34%
66%	180	Target Education		32%
60%	181	Literacy Aotearoa		32%
60%	182	Ecumenical Board of Theological Studies		29%
59%	183	Animation College New Zealand Limited		21%
58%	184	East Auckland Performing Arts Limited		17%
53%	185	Te Whare Wananga O Te Pihopatanga		12%
48%	186	New Zealand Playcentre Federation Inc		1%



This measure shows the proportion of students in a given year who progress to study at a higher level after completing a qualification at levels 1 - 4.



This measure shows the proportion of students in a given year that complete a qualification or re-enrol at the same tertiary education organisation in the following year.

Median: 75% Aromaflex Academy 49% Target Education 49% 48% 171 Tectra Limited Onsite Education 48% 46% South Pacific College of Natural Medicin Catholic Institute of Aotearoa NZ Alphacrucis Limited 45% Aperfield Montessori Trust 44% Taranaki Educare 42% Nelson Technical Institute Ltd 39% Naturopathic College of New Zealand 39% AMS Group Training 38% The NZ School of Travel & Tourism 32% 182 31% Occupational Safety Management (NZ) Ltd 24% Literacy Aotearoa 22% 185 New Zealand Playcentre Federation Inc

Please note that the associated effects of the earthquakes may have had an impact on 2011 student performance for TEOs with provision in Canterbury. The following organisations have notified the TEC of an impact or have main campuses in Canterbury: Air New Zealand Aviation Institute, Airways Training Centre, Aperfield Montessori Trust, ATC New Zealand, Avonmore Tertiary Institute, Community Colleges New Zealand Ltd, Design and Arts College of NZ Ltd, Ecumenical Board of Theological Studies, Gestalt Institute of NZ, Maata Waka Enterprises, Yoobee (Natcoll Design School), NZ College of Early Childhood Education, NZ Graduate School of Education Limited, NZ School of Food and Wine Ltd, New Zealand College of Chinese Medicine, New Zealand Skydiving School Ltd, Occupational Safety Management (NZ) Ltd, Plant & Food Research, Rangi Ruru Early Childhood College, Royal Business College Limited, Tectra Limited, The NZ School of Travel & Tourism, The National School of Aesthetics, Travel Careers & Training Limited.

Disclaimer: The results in this report are generated from data submitted by Tertiary Education Organisations. While efforts have been made to verify the information, the Tertiary Education Commission does not attest to the accuracy or completeness of the results.