

Student ethnicity*

European

Tertiary Education Commission Te Amorangi Mātauranga Matua

The Private Training Establishment sector

Year: 2011

Courses	completion of	Completion of Qualifications	Student Progresssion to Higher Level Study	Students Retained in Stud
Level 1-2 Level 3-4 Level 5-6 Level 7-8	72% 81% 82% 86%	Level 1-2 61% Level 3-4 76% Level 5-6 80% Level 7-8 94% Level 9-10 76%	Level 1 * % Level 2 39% Level 3 33% Level 4 20%	Level 1-2 53% Level 3-4 65% Level 5-6 59% Level 7-8 78% Level 9-10 74%
measure shows the proportion that are successfully complete		This measure shows the proportion of students in a given year who complete a qualification.	This measure shows the proportion of students in a given year who progress to study at a higher level after completing a qualification at levels 1 - 4.	This measure shows the proportion of students in a giv g year that complete a qualification or re-enrol at the san tertiary education organisation in the following year.
About the Private Tr	aining Establish	nent sector Government expectations of t Training Establishment secto		t

Comparing PTEs may be difficult due to additional funding for some PTEs, and also the different sizes of PTEs.

The nature of enrolments at a specific PTE will influence its performance as well as the quality of the provision. For example, part-time and extra-mural students often have work or family commitments and cannot devote as much time and energy to their studies. They may also have different study goals.

An increase in enrolments in lengthy gualifications in 2011 may lower some TEOs' gualification completion rate

- employment or higher-level education
- Deliver tailored learning opportunities, such as marae and iwi-based • provision and Pasifika learning enviornments and training
- Provide speicalised gualifications and training ٠

Tertiary Education Strategy

The Tertiary Education Strategy calls for better performance from the tertiary education sector as well as raising achievment for all learners under 25, and for Māori and Pacific learners.

Maori 28% Level 3-4 52% Pacific 16% Level 5-6 29%

52%

Asian	11%	Level 7-8	17%
Other	3%	Level 9-10	0%

Level of study

Level 1-2

*Total may exceed 100% as some students identify with more than one ethnicity.

Disclaimer: The results in this report are generated from data submitted by Tertiary Education Organisations. While efforts have been made to verify the information, the Tertiary Education Commission does not attest to the accuracy or completeness of the results

1%




The National School of Aesthetics



This measure shows the proportion of courses in a given year that are successfully completed.

Completion of Qualifications All Levels of Study 810% Level 3-4 Level 3-4 Level 3-4 Level 5-6 Level 7-8 Level 9-10

This measure shows the proportion of students in a given year who complete a qualification.



Organisation Type: Private Training Establishment

www.tec.govt.nz

33%

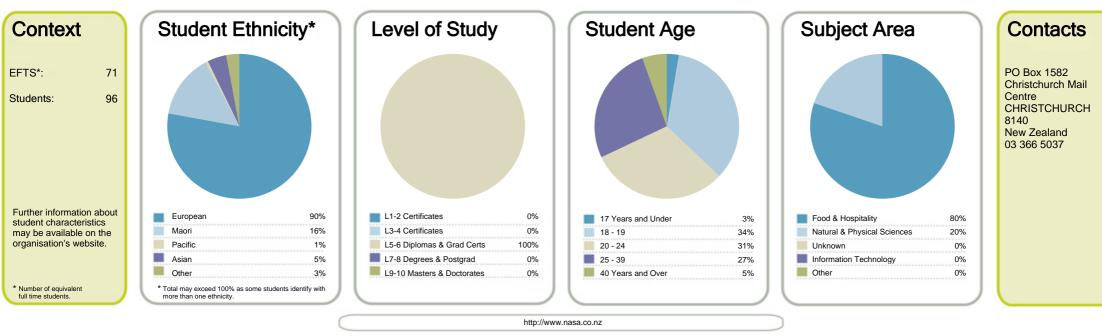
qualification at levels 1 - 4.

This measure shows the proportion of students in a given year

who progress to study at a higher level after completing a

	ined in St	
All Levels of Study	Level 1-2	
	Level 3-4	
020/	Level 5-6	83%
83%	Level 7-8	
	Level 9-10	

This measure shows the proportion of students in a given year that complete a qualification or re-enrol at the same tertiary education organisation in the following year.





The National School of Aesthetics

Median: 86%

Successful Completion of **Courses**



who complete a qualification.

Completion of **Qualifications**

This measure shows the proportion of students in a given year

This measure shows the proportion of courses in a given year that are successfully completed.

	modia	11. 0070		
1	EDENZ Colleges Ltd	100%	1	Action Adv
1	Manaakitanga Aotearoa Charitable Trust	100%	1	Advance 7
1	North Shore Language School	100%	1	Agribusine
1	NZ School of Outdoor Studies Limited	100%	1	Agriculture
1	Occupational Safety Management (NZ) Ltd	100%	1	AIS St He
1	Peter Minturn (NZ) Goldsmith School	100%	1	AMES Tra
1	Solomon Group	100%	1	AMS Grou
1	Taranaki Educare	100%	1	Ardmore F
1	Trinity Methodist Theological College	100%	1	College of
10	Eastwest Coll of Intercultural Studies	99%	1	Eastwest
11	Mr Barber Training Centre	99%	1	EDENZ C
12	Literacy Aotearoa	98%	1	Hungry Ci
13	College of Law NZ	98%	1	Internation
14	New Zealand College of Chiropractic	98%	1	New Zeala
15	Tipu Ora	97%	1	New Zeala
16	The College of Future Learning NZ Ltd	97%	1	New Zeala
17	Ardmore Flying School	97%	1	North Sho
18	Pathways Bible and Mission College	95%	1	NZ Colleg
19	Polyethnic Institute of Studies	95%	1	NZ Schoo
20	Pacific Int Hotel Management School Ltd	95%	1	Pacific Int
21	The Sir Edmund Hillary Outdoor Pursuits	95%	1	Peter Mint

		Median:	80%	
1	Action Adventure		100%	
1	Advance Training Centres		100%	
1	Agribusiness Training Limited		100%	
1	Agriculture New Zealand		100%	
1	AIS St Helens		100%	
1	AMES Training and Resource Centre Ltd		100%	
1	AMS Group Training		100%	
1	Ardmore Flying School		100%	
1	College of Law NZ		100%	
1	Eastwest Coll of Intercultural Studies		100%	
1	EDENZ Colleges Ltd		100%	
1	Hungry Creek Art and Crafts School		100%	
1	International College of Camille		100%	
1	New Zealand College of Chinese Medicine		100%	
1	New Zealand Tertiary College Limited		100%	
1	New Zealand Training Centre		100%	
1	North Shore Language School		100%	
1	NZ College of Massage		100%	
1	NZ School of Outdoor Studies Limited		100%	
1	Pacific Int Hotel Management School Ltd		100%	
1	Peter Minturn (NZ) Goldsmith School		100%	

Organisation Type: **Private Training Establishment** Year: **2011**

Median: 23%



www.tec.govt.nz

This measure shows the proportion of students in a given year who progress to study at a higher level after completing a qualification at levels 1 - 4.

1	Te Kura Motuhake o Te Ataarangi Inc	100%	1	Air N
2	Manaakitanga Aotearoa Charitable Trust	94%	1	EDE
3	Yoobee School of Design.	80%	1	Man
4	NZ School of Outdoor Studies Limited	78%	1	New
5	New Zealand Career College Ltd	68%	5	NZ S
6	Whitecliffe College of Arts and Design	68%	6	Colle
7	Hungry Creek Art and Crafts School	67%	7	Corp
7	The Sir Edmund Hillary Outdoor Pursuits	67%	8	The
9	Peter Minturn (NZ) Goldsmith School	64%	9	Insti
10	Raffles College of Design and Commerce	64%	10	Ellio
11	Martin-Hautus	63%	11	Mr E
12	Pacific Training Institute (PTI)	60%	12	Pete
12	The NZ School of Travel & Tourism	60%	13	New
14	Te Wananga Takiura	59%	14	NZ I
15	Patricks School of Hairdressing Limited	57%	15	New
16	The Learning Connexion Limited	52%	16	Path
17	Faith Bible College	50%	17	Asht
17	Taranaki Educare	50%	18	Toi ۱
19	Excel Ministries - Performing Arts	49%	19	Trav
20	Design and Arts College of NZ Ltd	48%	20	Faith
21	Hair to Train	45%	21	Te V



This measure shows the proportion of students in a given year that complete a qualification or re-enrol at the same tertiary education organisation in the following year.

Median: 75%

100%	1	Air New Zealand Aviation Institute	100%
94%	1	EDENZ Colleges Ltd	100%
80%	1	Manaakitanga Aotearoa Charitable Trust	100%
78%	1	New Zealand School of Radio Limited	100%
68%	5	NZ School of Outdoor Studies Limited	98%
68%	6	College of Law NZ	98%
67%	7	Corporate Academy Group	97%
67%	8	The Film School	97%
64%	9	Institute of Professional Legal Studies	97%
64%	10	Elliott Hairdressing Training Centre Ltd	96%
63%	11	Mr Barber Training Centre	96%
60%	12	Peter Minturn (NZ) Goldsmith School	95%
60%	13	New Zealand Training Centre	95%
59%	14	NZ Inst of Electrolysis & Beauty Therapy	95%
57%	15	New Zealand College of Chiropractic	95%
52%	16	Pathways Bible and Mission College	93%
50%	17	Ashton Warner Nanny Academy	93%
50%	18	Toi Whakaari: NZ Drama School	93%
49%	19	Travel Careers & Training Limited	92%
48%	20	Faith Bible College	92%
45%	21	Te Wananga Whare Tapere O Takitimu	91%

Please note that the associated effects of the earthquakes may have had an impact on 2011 student performance for TEOs with provision in Canterbury. The following organisations have notified the TEC of an impact or have main campuses in Canterbury: Air New Zealand Aviation Institute, Airways Training Centre, Aperfield Montessori Trust, ATC New Zealand, Avonmore Tertiary Institute, Community Colleges New Zealand Ltd, Design and Arts College of NZ Ltd, Ecumenical Board of Theological Studies, Gestalt Institute of NZ, Maata Waka Enterprises, Yoobee (Natcoll Design School), NZ College of Early Childhood Education, NZ Graduate School of Education Limited, NZ School of Food and Wine Ltd, New Zealand College of Chinese Medicine, New Zealand Skydiving School Ltd, Occupational Safety Management (NZ) Ltd, Plant & Food Research, Rangi Ruru Early Childhood College, Royal Business College Limited, The NZ School of Travel & Tourism, The National School of Aesthetics, Travel Careers & Training Limited.



The National School of Aesthetics

Median: 86%

Successful Completion of Courses

This measure shows the proportion of courses in a given year that are successfully completed.

	Media	n: 86%		
22	Queenstown Resort College	94%	1	Roya
23	Institute of Professional Legal Studies	94%	1	Solo
24	Royal Business College Limited	94%	1	Tara
25	Travel Careers & Training Limited	93%	1	Te V
26	English Teaching College	93%	1	The
27	Whitireia Performing Arts Company Ltd	93%	1	The
28	New Zealand Training Centre	93%	1	The
29	Alpha Training Centre	93%	1	Trini
30	Waikato Institute for Leisure and Sport	92%	1	Whit
31	Techtorium NZ Institute of IT Ltd	92%	31	Goo
32	NZ Inst of Electrolysis & Beauty Therapy	92%	32	New
33	National College of Security Personnel	92%	33	Paci
34	Nelson Technical Institute Ltd	92%	34	Ellio
35	North Shore International Academy (NSIA)	92%	35	Man
36	Te Wananga Whare Tapere O Takitimu	92%	36	Aron
37	New Zealand School of Radio Limited	92%	37	Te T
38	Sir George Seymour College	92%	38	Sir C
39	Quantum Education Group QT Limited	92%	39	NZ I
40	Rangi Ruru Early Childhood College	92%	40	Sout
41	The Hairdressing College	92%	41	Insti
42	Evolution School of Holistic Therapies	92%	42	Mr E



Completion of Qualifications

This measure shows the proportion of students in a given year who complete a qualification.

Modian: 80%

		wedian:	80%	
1	Royal Business College Limited		100%	
1	Solomon Group		100%	
1	Taranaki Educare		100%	
1	Te Wananga Whare Tapere O Takitimu		100%	
1	The College of Future Learning NZ Ltd		100%	
1	The Learning Connexion Limited		100%	
1	The Sir Edmund Hillary Outdoor Pursuits		100%	
1	Trinity Methodist Theological College		100%	
1	Whitecliffe College of Arts and Design		100%	
31	Good Shepherd College - Te Hepara Pai		99%	
32	New Zealand Skydiving School Ltd		99%	
33	Pacific Training Institute (PTI)		98%	
34	Elliott Hairdressing Training Centre Ltd		98%	
35	Manaakitanga Aotearoa Charitable Trust		97%	
36	Aromaflex Academy		96%	
37	Te Tari Puna Ora O Aotearoa/NZ Childcare		95%	
38	Sir George Seymour College		95%	
39	NZ Inst of Electrolysis & Beauty Therapy		95%	
40	South Pacific College of Natural Medicin		95%	
41	Institute of Professional Legal Studies		95%	
42	Mr Barber Training Centre		94%	

Organisation Type: Private Training Establishment Year: 2011

Median: 23%



This measure shows the proportion of students in a given year who progress to study at a higher level after completing a qualification at levels 1 - 4.

	Med	an.	2370		
22	International Travel College of NZ		45%	22	NZ Institut
23	Ministry Training College Of Nz		44%	23	Land Base
23	New Zealand Tertiary College Limited		44%	24	Alpha Trai
25	Action Adventure		43%	25	Te Tari Pu
26	Corporate Academy Group		42%	26	Blueprint for
27	Rapu Ki Rua Institute		41%	27	South Sea
28	New Zealand Management Academies		40%	28	Construction
29	Palmerston North School of Design Ltd		40%	29	Sir George
30	The Cut Above Academy Limited		40%	30	The Hairdr
31	Ellipse Institute		40%	31	Queenstov
32	Academy Group (NZ) Limited		39%	32	Rangi Rur
33	Advance Training Centres		39%	33	Information
34	Alphacrucis Limited		38%	34	New Zeala
35	New Zealand Welding School		38%	35	Good She
36	Sir George Seymour College		37%	36	AIS St Hel
37	Tipu Ora		37%	37	Ardmore F
38	ATC New Zealand		37%	38	Porse ECE
39	New Zealand College of Chinese Medicine		37%	39	Waikato In
40	Metro Training Services (MTS)		36%	40	Bethlehem
41	Advanced Training Academy Limited		35%	41	Whitireia N
41	Computer Power (NZ) Ltd (Spherion)		35%	42	Electec Na



This measure shows the proportion of students in a given year that complete a qualification or re-enrol at the same tertiary education organisation in the following year.

Madian, 750

	Media	n:	75%
22	NZ Institute of Education 2007 Limited		91%
23	Land Based Training Limited		90%
24	Alpha Training Centre		90%
25	Te Tari Puna Ora O Aotearoa/NZ Childcare		90%
26	Blueprint for Learning		89%
27	South Seas Film & Television School Ltd		89%
28	Construction Trade Training Unit		89%
29	Sir George Seymour College		89%
30	The Hairdressing College		88%
31	Queenstown Resort College		87%
32	Rangi Ruru Early Childhood College		87%
33	Information Technology Training Inst.		86%
34	New Zealand College of Chinese Medicine		86%
35	Good Shepherd College - Te Hepara Pai		86%
36	AIS St Helens		86%
37	Ardmore Flying School		85%
38	Porse ECE Training (NZ) Limited		85%
39	Waikato Institute for Leisure and Sport		85%
40	Bethlehem Institute Limited		84%
41	Whitireia New Zealand Limited		84%
42	Electec National College of Tech Ltd		84%

Please note that the associated effects of the earthquakes may have had an impact on 2011 student performance for TEOs with provision in Canterbury. The following organisations have notified the TEC of an impact or have main campuses in Canterbury: Air New Zealand Aviation Institute, Airways Training Centre, Aperfield Montessori Trust, ATC New Zealand, Avonmore Tertiary Institute, Community Colleges New Zealand Ltd, Design and Arts College of NZ Ltd, Ecumenical Board of Theological Studies, Gestalt Institute of NZ, Maata Waka Enterprises, Yoobee (Natcoll Design School), NZ College of Early Childhood Education, NZ Graduate School of Education Limited, NZ School of Food and Wine Ltd, New Zealand College of Chinese Medicine, New Zealand Skydiving School Ltd, Occupational Safety Management (NZ) Ltd, Plant & Food Research, Rangi Ruru Early Childhood College, Royal Business College Limited, Tectra Limited, The NZ School of Travel & Tourism, The National School of Aesthetics, Travel Careers & Training Limited.



The National School of Aesthetics

Modian: 86%

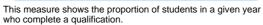
Successful Completion of Courses



Qualifications

This measure shows the proportion of courses in a given year that are successfully completed.

		Median:	86%		
43	Vineyard College		91%	43	Pathways Bible and M
44	Hungry Creek Art and Crafts School		91%	44	Evolution School of Ho
45	Te Wananga Takiura		91%	45	Alpha Training Centre
46	Porse ECE Training (NZ) Limited		91%	45	The Film School
47	Animation College New Zealand Limited		91%	47	Carey Baptist College
48	Lifeway College		91%	48	Lifeway College
49	New Zealand College of Chinese Medicine		91%	49	Wellpark College
50	Bethlehem Institute Limited		91%	50	The Hairdressing Colle
51	New Zealand Tertiary College Limited		91%	51	Porse ECE Training (N
52	New Zealand Inst of Fashion Tech Ltd		91%	52	Design and Arts Colleg
53	The Film School		90%	53	The Cut Above Acade
54	Taratahi Agricultural Training Centre		90%	54	Whitireia New Zealand
55	Carey Baptist College		90%	55	Praxis
56	Ag Challenge Limited		90%	56	Ashton Warner Nanny
57	Good Shepherd College - Te Hepara Pai		89%	57	Mahurangi Technical I
58	Faith Bible College		89%	58	NZ School of Acupund
59	People Potential Limited		89%	59	Academy of Diving Tru
60	Praxis		89%	60	Faith Bible College
61	Te Ata Hou Trust		89%	61	Information Technolog
62	Air New Zealand Aviation Institute		89%	62	MSL Training Ltd
63	Whitecliffe College of Arts and Design		89%	63	Ag Challenge Limited



Completion of

		Median:	80%	
43	Pathways Bible and Mission College		94%	4
44	Evolution School of Holistic Therapies		94%	4
45	Alpha Training Centre		93%	4
45	The Film School		93%	4
47	Carey Baptist College		93%	4
48	Lifeway College		92%	4
49	Wellpark College		92%	4
50	The Hairdressing College		91%	5
51	Porse ECE Training (NZ) Limited		91%	5
52	Design and Arts College of NZ Ltd		91%	5
53	The Cut Above Academy Limited		91%	5
54	Whitireia New Zealand Limited		91%	5
55	Praxis		90%	5
56	Ashton Warner Nanny Academy		90%	5
57	Mahurangi Technical Institute		90%	5
58	NZ School of Acupuncture & TCM		89%	5
59	Academy of Diving Trust		89%	5
60	Faith Bible College		89%	6
61	Information Technology Training Inst.		88%	6
62	MSL Training Ltd		88%	6

Organisation Type: Private Training Establishment Year: 2011



www.tec.govt.nz

This measure shows the proportion of students in a given year who progress to study at a higher level after completing a qualification at levels 1 - 4.

43 44 45 46 47	Turanga Ararau NZ College of Massage Naturopathic College of New Zealand The National School of Aesthetics Te Kohanga Reo National Trust Board	349 349 349 339	% 44 % 44	Hea Peo
45 46 47	Naturopathic College of New Zealand The National School of Aesthetics	349	% 44	Peo
46 47	The National School of Aesthetics	339		
47			<mark>%</mark> 44	Solo
	Te Kohanga Reo National Trust Board			0010
40		339	% 44	Wel
48	Quantum Education Group ES Ltd	339	% 48	The
48	Workforce Development Limited	339	% 49	Nati
50	Servilles Academy Limited	339	% 50	Hun
51	Headquarters Hairdressing Academy Ltd	329	% 51	NZS
52	Information Technology Training Inst.	329	% 52	Hair
53	Academy of Diving Trust	319	% 53	Mah
54	MSL Training Ltd	319	% 54	Prer
55	Whitireia Performing Arts Company Ltd	319	% 55	Taru
56	Alphacrucis International College	299	% 56	Pac
57	Waikato Institute of Education	299	% 57	New
58	NZ Institute of Education 2007 Limited	289	% 58	Ges
59	PEI	289	% 59	Mini
60	Quantum Education Group Limited	279	% 60	Eas
61	BEST Pacific Institute of Education Ltd	279	% 60	Tipu
62	Fairview Educational Services Limited	279	% 60	Vine
63	Adventure Education	279	% 63	Wel
	50 51 52 53 54 55 56 57 58 59 60 61 62	48 Quantum Education Group ES Ltd 48 Workforce Development Limited 50 Servilles Academy Limited 51 Headquarters Hairdressing Academy Ltd 52 Information Technology Training Inst. 53 Academy of Diving Trust 54 MSL Training Ltd 55 Whitireia Performing Arts Company Ltd 56 Alphacrucis International College 57 Waikato Institute of Education 58 NZ Institute of Education 2007 Limited 59 PEI 60 Quantum Education Group Limited 61 BEST Pacific Institute of Education Ltd 62 Fairview Educational Services Limited	48 Quantum Education Group ES Ltd 33 48 Workforce Development Limited 33 50 Servilles Academy Limited 33 51 Headquarters Hairdressing Academy Ltd 32 52 Information Technology Training Inst. 32 53 Academy of Diving Trust 31 54 MSL Training Ltd 31 55 Whitireia Performing Arts Company Ltd 31 56 Alphacrucis International College 29 57 Waikato Institute of Education 29 58 NZ Institute of Education 2007 Limited 28 59 PEI 28 60 Quantum Education Group Limited 27 61 BEST Pacific Institute of Education Ltd 27 62 Fairview Educational Services Limited 27	47Te Kohanga Reo National Trust Board33%4448Quantum Education Group ES Ltd33%4848Workforce Development Limited33%4950Servilles Academy Limited33%5051Headquarters Hairdressing Academy Ltd32%5152Information Technology Training Inst.32%5253Academy of Diving Trust31%5354MSL Training Ltd31%5455Whitireia Performing Arts Company Ltd31%5556Alphacrucis International College29%5657Waikato Institute of Education29%5958NZ Institute of Education 2007 Limited28%5960Quantum Education Group Limited27%6061BEST Pacific Institute of Education Ltd27%6062Fairview Educational Services Limited27%60



This measure shows the proportion of students in a given year that complete a qualification or re-enrol at the same tertiary education organisation in the following year.

		Median:	75%
43	Anamata PTE - Whakatane		84%
44	Headquarters Hairdressing Academy Ltd		83%
44	People Potential Limited		83%
44	Solomon Group		83%
44	Wellington Nannies College Limited		83%
48	The National School of Aesthetics		83%
49	National College of Security Personnel		83%
50	Hungry Creek Art and Crafts School		83%
51	NZ School of Acupuncture & TCM		83%
52	Hair to Train		82%
53	Mahurangi Technical Institute		82%
54	Premier Hairdressing Academy		82%
55	Taruna College		81%
56	Pacific Int Hotel Management School Ltd		81%
57	New Zealand Tertiary College Limited		81%
58	Gestalt Institute of NZ		81%
59	Ministry Training College Of Nz		81%
60	EastBay Rural Education Activities Inc.		80%
60	Tipu Ora		80%
60	Vineyard College		80%
63	Wellcare Education Limited		80%

Please note that the associated effects of the earthquakes may have had an impact on 2011 student performance for TEOs with provision in Canterbury. The following organisations have notified the TEC of an impact or have main campuses in Canterbury: Air New Zealand Aviation Institute, Airways Training Centre, Aperfield Montessori Trust, ATC New Zealand, Avonmore Tertiary Institute, Community Colleges New Zealand Ltd, Design and Arts College of NZ Ltd, Ecumenical Board of Theological Studies, Gestalt Institute of NZ, Maata Waka Enterprises, Yoobee (Natcoll Design School), NZ College of Early Childhood Education, NZ Graduate School of Education Limited, NZ School of Food and Wine Ltd, New Zealand College of Chinese Medicine, New Zealand Skydiving School Ltd, Occupational Safety Management (NZ) Ltd, Plant & Food Research, Rangi Ruru Early Childhood College, Royal Business College Limited, Tectra Limited, The NZ School of Travel & Tourism, The National School of Aesthetics, Travel Careers & Training Limited.

88%



The National School of Aesthetics

Successful Completion of Courses

This measure shows the proportion of courses in a given year that are successfully completed.

	N	ledian:	86%		
64	Quantum Education Group ES Ltd		89%	64	Min
65	AIS St Helens		89%	65	Tra
66	Waikato School of Hairdressing Limited		88%	66	Nev
67	Whitireia New Zealand Limited		88%	67	Nev
68	Agriculture New Zealand		88%	68	Hai
69	Servilles Academy Limited		88%	69	Eng
70	MSL Training Ltd		88%	70	Blu
71	Media Design School Limited		88%	71	Qua
72	Toi Whakaari: NZ Drama School		88%	72	Vin
73	Te Tari Puna Ora O Aotearoa/NZ Childcare		88%	73	Тес
74	Academy of Diving Trust		88%	74	Exc
75	HLC		88%	75	Tar
76	EastBay Rural Education Activities Inc.		88%	76	Peo
77	Ashton Warner Nanny Academy		88%	77	Tra
78	Auckland City Training School		88%	78	Me
79	The Cut Above Academy Limited		87%	79	Nev
80	South Seas Film & Television School Ltd		87%	80	Pat
81	Martin-Hautus		87%	81	Raf
82	Corporate Academy Group		87%	82	Те
83	NZ School of Acupuncture & TCM		87%	83	Eas
84	Mahurangi Technical Institute		87%	84	Bet



This measure shows the proportion of students in a given year who complete a qualification.

Modian: 80%

	wedian:	80%	
Ministry Training College Of Nz		88%	
Travel Careers & Training Limited		88%	
New Zealand Career College Ltd		87%	
New Zealand Management Academies		87%	
Hair to Train		87%	
English Teaching College		87%	
Blueprint for Learning		86%	
Quantum Education Group QT Limited		86%	
Vineyard College		86%	
Techtorium NZ Institute of IT Ltd		86%	
Excel Ministries - Performing Arts		86%	
Taratahi Agricultural Training Centre		85%	
People Potential Limited		85%	
Training For You Limited		84%	
Media Design School Limited		84%	
New Zealand School of Education Limited		84%	
Patricks School of Hairdressing Limited		84%	
Raffles College of Design and Commerce		83%	
Te Ata Hou Trust		83%	
EastBay Rural Education Activities Inc.		83%	
Bethlehem Institute Limited		83%	
	Travel Careers & Training Limited New Zealand Career College Ltd New Zealand Management Academies Hair to Train English Teaching College Blueprint for Learning Quantum Education Group QT Limited Vineyard College Techtorium NZ Institute of IT Ltd Excel Ministries - Performing Arts Taratahi Agricultural Training Centre People Potential Limited Training For You Limited Media Design School Limited New Zealand School of Education Limited Patricks School of Hairdressing Limited Raffles College of Design and Commerce Te Ata Hou Trust EastBay Rural Education Activities Inc.	Ministry Training College Of NzTravel Careers & Training LimitedNew Zealand Career College LtdNew Zealand Management AcademiesHair to TrainEnglish Teaching CollegeBlueprint for LearningQuantum Education Group QT LimitedVineyard CollegeTechtorium NZ Institute of IT LtdExcel Ministries - Performing ArtsTaratahi Agricultural Training CentrePeople Potential LimitedMedia Design School LimitedNew Zealand School of Education LimitedPatricks School of Hairdressing LimitedRaffles College of Design and CommerceTe Ata Hou TrustEastBay Rural Education Activities Inc.	Ministry Training College Of Nz88%Travel Careers & Training Limited88%New Zealand Career College Ltd87%New Zealand Management Academies87%Hair to Train87%English Teaching College87%Blueprint for Learning86%Quantum Education Group QT Limited86%Vineyard College86%Techtorium NZ Institute of IT Ltd86%Excel Ministries - Performing Arts86%Taratahi Agricultural Training Centre85%People Potential Limited84%Media Design School Limited84%New Zealand School of Education Limited84%Patricks School of Hairdressing Limited84%Raffles College of Design and Commerce83%EastBay Rural Education Activities Inc.83%

Organisation Type: Private Training Establishment Year: 2011

Median: 23%



This measure shows the proportion of students in a given year who progress to study at a higher level after completing a qualification at levels 1 - 4.

64	New Zealand Institute of Sport	2	25%	64	Sam
65	Carey Baptist College	2	25%	65	Exc
66	New Zealand Inst of Fashion Tech Ltd	2	25%	66	AME
67	Onsite Education	2	25%	67	The
68	Auckland City Training School	2	25%	68	Ser
69	The Hairdressing College	2	23%	69	Elite
70	EastBay Rural Education Activities Inc.	2	23%	70	Yoo
71	English Teaching College	2	23%	71	Inter
72	Quantum Education Group QT Limited	2	23%	72	Anin
73	Te Roopu A Iwi o Te Arawa	2	22%	73	Med
74	Solomon Group	2	20%	74	New
75	DAS International Academy		19%	75	Life
76	EDENZ Colleges Ltd		19%	76	Actio
76	Mara Marketing Limited	1	19%	77	Roy
78	Taratahi Agricultural Training Centre		18%	78	Te V
79	The Hairdressing Academy & Col of Beauty	1	18%	79	Whi
80	Crown Institute of Studies		18%	80	BES
81	Waikato School of Hairdressing Limited	1	18%	81	Alph
82	North Shore International Academy (NSIA)		18%	82	The
83	Agriculture New Zealand		18%	83	Aca
84	Tectra Limited		17%	84	Tecl



This measure shows the proportion of students in a given year that complete a qualification or re-enrol at the same tertiary education organisation in the following year.

		Median:	75%
64	Samala Robinson Academy Ltd		80%
65	Excel Ministries - Performing Arts		80%
66	AMES Training and Resource Centre Ltd		80%
67	The Cut Above Academy Limited		79%
68	Servilles Academy Limited		79%
69	Elite Int School Of Beauty Therapy		79%
70	Yoobee School of Design.		79%
71	International Pacific College NZ		79%
72	Animation College New Zealand Limited		79%
73	Media Design School Limited		78%
74	New Zealand Career College Ltd		78%
75	Lifeway College		78%
76	Action Adventure		78%
77	Royal Business College Limited		77%
78	Te Wananga Takiura		77%
79	Whitecliffe College of Arts and Design		77%
80	BEST Pacific Institute of Education Ltd		77%
81	Alphacrucis International College		76%
82	The Sir Edmund Hillary Outdoor Pursuits		76%
83	Academy of Diving Trust		76%
84	Techtorium NZ Institute of IT Ltd		76%

Please note that the associated effects of the earthquakes may have had an impact on 2011 student performance for TEOs with provision in Canterbury. The following organisations have notified the TEC of an impact or have main campuses in Canterbury: Air New Zealand Aviation Institute, Airways Training Centre, Aperfield Montessori Trust, ATC New Zealand, Avonmore Tertiary Institute, Community Colleges New Zealand Ltd, Design and Arts College of NZ Ltd, Ecumenical Board of Theological Studies, Gestalt Institute of NZ, Maata Waka Enterprises, Yoobee (Natcoll Design School), NZ College of Early Childhood Education, NZ Graduate School of Education Limited, NZ School of Food and Wine Ltd, New Zealand College of Chinese Medicine, New Zealand Skydiving School Ltd, Occupational Safety Management (NZ) Ltd, Plant & Food Research, Rangi Ruru Early Childhood College, Royal Business College Limited, Tectra Limited, The NZ School of Travel & Tourism, The National School of Aesthetics, Travel Careers & Training Limited.



The National School of Aesthetics

Successful Completion of Courses



This measure shows the proportion of courses in a given year that are successfully completed.

		Median:	86%		
85	International College of Camille		87%	85	Academy Group (N
86	Land Based Training Limited		86%	86	Premier Hairdressi
87	Blueprint for Learning		86%	87	DAS International
88	Ministry Training College Of Nz		86%	88	Quantum Educatio
89	Pacific Training Institute (PTI)		86%	89	Wellcare Education
90	AMS Group Training		86%	90	Corporate Academ
91	Anamata PTE - Whakatane		86%	91	Wellington Nannies
92	Airways Training Centre		86%	92	Palmerston North S
93	Waikato Institute of Education		86%	93	The National Scho
94	Laidlaw College Incorporated		86%	94	Yoobee School of
95	Advance Training Centres		85%	95	Servilles Academy
96	International Travel College of NZ		85%	96	South Seas Film &
97	Excel Ministries - Performing Arts		85%	97	NZ College of Early
98	Wellington Nannies College Limited		85%	98	Community College
99	Action Adventure		85%	99	Samala Robinson
100	New Zealand Institute of Sport		84%	100	Waikato Institute of
101	Information Technology Training Inst.		84%	101	Land Based Trainin
102	New Zealand Career College Ltd		84%	102	Auckland City Train
103	Premier Hairdressing Academy		83%	103	National College of
104	Wellpark College		82%	104	Waikato Institute for
105	CPS Training		82%	105	NZ Institute of Edu



This measure shows the proportion of students in a given year who complete a qualification.

		Median:	80%	
85	Academy Group (NZ) Limited		83%	8
86	Premier Hairdressing Academy		83%	8
87	DAS International Academy		83%	8
88	Quantum Education Group Limited		82%	8
89	Wellcare Education Limited		82%	8
90	Corporate Academy Group		81%	S
91	Wellington Nannies College Limited		81%	g
92	Palmerston North School of Design Ltd		81%	g
93	The National School of Aesthetics		81%	g
94	Yoobee School of Design.		80%	S
95	Servilles Academy Limited		80%	g
96	South Seas Film & Television School Ltd		80%	S
97	NZ College of Early Childhood Education		80%	g
98	Community Colleges New Zealand Ltd		79%	g
99	Samala Robinson Academy Ltd		79%	g
100	Waikato Institute of Education		79%	10
101	Land Based Training Limited		79%	10
102	Auckland City Training School		79%	10
103	National College of Security Personnel		79%	10
104	Waikato Institute for Leisure and Sport		79%	10
105	NZ Institute of Education 2007 Limited		79%	10

Organisation Type: Private Training Establishment Year: 2011



www.tec.govt.nz

This measure shows the proportion of students in a given year who progress to study at a higher level after completing a qualification at levels 1 - 4.

		Median:	23%	
85	Avonmore Tertiary Institute		17%	85
86	Electec National College of Tech Ltd		17%	85
87	Whitireia New Zealand Limited		16%	87
88	The Professional Bar & Restaurant School		15%	88
89	Land Based Training Limited		14%	89
90	School of Business Ltd		14%	90
91	Ashton Warner Nanny Academy		13%	91
92	Aronui Technical Training Centre		12%	92
93	Travel Careers & Training Limited		12%	93
94	Polyethnic Institute of Studies		12%	93
95	Porse ECE Training (NZ) Limited		12%	95
96	Aromaflex Academy		11%	96
97	Agribusiness Training Limited		11%	97
98	Blueprint for Learning		10%	98
99	Samala Robinson Academy Ltd		10%	99
100	Vineyard College		10%	100
101	AIS St Helens		10%	101
101	HLC		10%	102
101	Lotus Holistic Centre		10%	103
101	Taruna College		10%	104
101	Training For You Limited		10%	105



This measure shows the proportion of students in a given year that complete a gualification or re-enrol at the same tertiary education organisation in the following year.

Madian, 750

		Median:	75%
85	Advanced Training Academy Limited		76%
85	The College of Future Learning NZ Ltd		76%
87	International College of Camille		76%
88	Agriculture New Zealand		75%
89	Carey Baptist College		75%
90	New Zealand Inst of Fashion Tech Ltd		75%
91	Auckland Hotel & Chefs Training School		75%
92	MSL Training Ltd		75%
93	Pacific Training Institute (PTI)		75%
93	Turanga Ararau		75%
95	Aronui Technical Training Centre		75%
96	Te Ata Hou Trust		74%
97	HLC		74%
98	NZ Graduate School of Education Limited		74%
99	Training For You Limited		74%
100	DAS International Academy		74%
101	Waikato School of Hairdressing Limited		73%
102	New Zealand Management Academies		73%
103	Academy Group (NZ) Limited		73%
104	Ellipse Institute		73%
105	Praxis		72%

Please note that the associated effects of the earthquakes may have had an impact on 2011 student performance for TEOs with provision in Canterbury. The following organisations have notified the TEC of an impact or have main campuses in Canterbury: Air New Zealand Aviation Institute, Airways Training Centre, Aperfield Montessori Trust, ATC New Zealand, Avonmore Tertiary Institute, Community Colleges New Zealand Ltd, Design and Arts College of NZ Ltd, Ecumenical Board of Theological Studies, Gestalt Institute of NZ, Maata Waka Enterprises, Yoobee (Natcoll Design School), NZ College of Early Childhood Education, NZ Graduate School of Education Limited, NZ School of Food and Wine Ltd, New Zealand College of Chinese Medicine, New Zealand Skydiving School Ltd, Occupational Safety Management (NZ) Ltd, Plant & Food Research, Rangi Ruru Early Childhood College, Royal Business College Limited, Tectra Limited, The NZ School of Travel & Tourism, The National School of Aesthetics, Travel Careers & Training Limited.

Completion of

Qualifications



The National School of Aesthetics

Successful Completion of Courses



This measure shows the proportion of students in a given year

who complete a qualification.

This measure shows the proportion of courses in a given year that are successfully completed.

	Med	lian:	86%		
106	NZ College of Early Childhood Education		82%	106	Toi Whakaari: NZ Drama School
107	Aperfield Montessori Trust		82%	107	Tipu Ora
108	Quantum Education Group Limited		82%	108	Waikato School of Hairdressing L
109	International Pacific College NZ		82%	109	HLC
110	The Learning Connexion Limited		81%	110	SAE Institute
111	Yoobee School of Design.		81%	111	Headquarters Hairdressing Acade
112	New Zealand Skydiving School Ltd		81%	112	New Zealand Institute of Sport
113	New Zealand Management Academies		81%	113	CPS Training
114	Metro Training Services (MTS)		81%	114	The Professional Bar & Restaurar
115	BEST Pacific Institute of Education Ltd		80%	115	Gestalt Institute of NZ
116	Samala Robinson Academy Ltd		80%	116	Auckland Hotel & Chefs Training
117	Catholic Institute of Aotearoa NZ		80%	117	NZ Graduate School of Education
118	AMES Training and Resource Centre Ltd		80%	118	Laidlaw College Incorporated
119	Elite Int School Of Beauty Therapy		80%	119	Taruna College
120	NZ Graduate School of Education Limited		80%	120	New Zealand Inst of Fashion Tech
121	Palmerston North School of Design Ltd		80%	121	Rangi Ruru Early Childhood Colle
122	Gestalt Institute of NZ		79%	122	Queenstown Resort College
123	The National School of Aesthetics		79%	123	Adventure Education
124	Academy Group (NZ) Limited		79%	124	Rapu Ki Rua Institute
125	South Pacific College of Natural Medicin		79%	125	International Travel College of NZ
126	Auckland Hotel & Chefs Training School		79%	126	Elite Int School Of Beauty Therap



Organisation Type: Private Training Establishment Year: 2011

Median: 23%



This measure shows the proportion of students in a given year who progress to study at a higher level after completing a qualification at levels 1 - 4.

	Weak	11. 2070	
106	Auckland Hotel & Chefs Training School	10%	106
107	Stotts Correspondence Education Ltd	10%	107
108	Nelson Technical Institute Ltd	9%	108
109	Wellington Nannies College Limited	9%	109
110	National College of Security Personnel	8%	110
110	Target Education	8%	111
112	Elite Int School Of Beauty Therapy	8%	112
112	Elliott Hairdressing Training Centre Ltd	8%	113
114	Air New Zealand Aviation Institute	8%	114
115	AMS Group Training	8%	115
115	Community Colleges New Zealand Ltd	8%	116
117	Waikato Institute for Leisure and Sport	7%	117
118	Ag Challenge Limited	7%	118
118	NZ School of Food and Wine Ltd	7%	119
120	Praxis	6%	120
121	International College of Camille	6%	121
122	Premier Hairdressing Academy	6%	122
123	Trade Education Limited	6%	123
124	People Potential Limited	5%	123
125	New Zealand School of Radio Limited	4%	125
126	Netcor Campus (NZ Education & Tourism)	3%	126



This measure shows the proportion of students in a given year that complete a gualification or re-enrol at the same tertiary education organisation in the following year.

6			Median:	75%
ó	106	Eastwest Coll of Intercultural Studies		72%
ó	107	Wellpark College		72%
ó	108	New Zealand Institute of Sport		72%
ó	109	Avonmore Tertiary Institute		72%
ó	110	Auckland City Training School		70%
ó	111	Quantum Education Group QT Limited		70%
ó	112	Airways Training Centre		70%
ó	113	Martin-Hautus		70%
ó	114	Palmerston North School of Design Ltd		70%
ó	115	Trade Education Limited		69%
ó	116	Netcor Campus (NZ Education & Tourism)		69%
ó	117	Design and Arts College of NZ Ltd		68%
ó	118	G & H Training		68%
ó	119	Laidlaw College Incorporated		68%
ó	120	New Zealand Welding School		67%
ó	121	International Travel College of NZ		67%
ó	122	Waikato Institute of Education		67%
ó	123	Advance Training Centres		67%
ó	123	East Auckland Performing Arts Limited		67%
ó	125	Raffles College of Design and Commerce		66%
ó	126	NZ College of Early Childhood Education		66%

Please note that the associated effects of the earthquakes may have had an impact on 2011 student performance for TEOs with provision in Canterbury. The following organisations have notified the TEC of an impact or have main campuses in Canterbury: Air New Zealand Aviation Institute, Airways Training Centre, Aperfield Montessori Trust, ATC New Zealand, Avonmore Tertiary Institute, Community Colleges New Zealand Ltd, Design and Arts College of NZ Ltd, Ecumenical Board of Theological Studies, Gestalt Institute of NZ, Maata Waka Enterprises, Yoobee (Natcoll Design School), NZ College of Early Childhood Education, NZ Graduate School of Education Limited, NZ School of Food and Wine Ltd, New Zealand College of Chinese Medicine, New Zealand Skydiving School Ltd, Occupational Safety Management (NZ) Ltd, Plant & Food Research, Rangi Ruru Early Childhood College, Royal Business College Limited, Tectra Limited, The NZ School of Travel & Tourism, The National School of Aesthetics, Travel Careers & Training Limited.

Median: 80%

79%



The National School of Aesthetics

Successful Completion of Courses



who complete a qualification.

Qualifications

This measure shows the proportion of students in a given year

Completion of

This measure shows the proportion of courses in a given year that are successfully completed.

		Median:	86%			Median:	80%
127	Lotus Holistic Centre		78%	127	Nelson Technical Institute Ltd		73%
128	Rapu Ki Rua Institute		78%	128	Anamata PTE - Whakatane		72%
129	Construction Trade Training Unit		78%	129	Onsite Education		72%
130	Agribusiness Training Limited		78%	130	Whitireia Performing Arts Company Ltd		71%
131	SAE Institute		78%	131	Quantum Education Group ES Ltd		71%
132	Maata Waka Enterprises		78%	132	Te Wananga Takiura		71%
133	Bay of Plenty College of Homeopathy Ltd		78%	133	Avonmore Tertiary Institute		70%
134	Trade Education Limited		77%	134	The Hairdressing Academy & Col of Beauty		70%
135	Success Maker Education Centre		77%	135	Trade Education Limited		70%
136	New Zealand Playcentre Federation Inc		77%	136	G & H Training		69%
137	Raffles College of Design and Commerce		77%	137	BEST Pacific Institute of Education Ltd		69%
138	New Zealand Welding School		77%	138	Electec National College of Tech Ltd		69%
139	The Professional Bar & Restaurant School		76%	139	ATC New Zealand		68%
140	NZ College of Massage		76%	140	New Zealand Welding School		68%
141	Community Colleges New Zealand Ltd		76%	141	Turanga Ararau		68%
142	Hair to Train		75%	142	Tectra Limited		68%
143	DAS International Academy		75%	143	Metro Training Services (MTS)		67%
144	New Zealand School of Education Limited		75%	144	Ellipse Institute		66%
145	Patricks School of Hairdressing Limited		75%	145	School of Business Ltd		66%
146	Crown Institute of Studies		74%	146	Advanced Training Academy Limited		66%
147	Design and Arts College of NZ Ltd		74%	147	Martin-Hautus		65%

Organisation Type: Private Training Establishment Year: 2011



This measure shows the proportion of students in a given year who progress to study at a higher level after completing a qualification at levels 1 - 4.

		Median:	23%
127	G & H Training		3%
128	Wellcare Education Limited		2%
129	Mahurangi Technical Institute		2%
130	Alpha Training Centre		0%
130	Anamata PTE - Whakatane		0%
130	Construction Trade Training Unit		0%
130	Laidlaw College Incorporated		0%
130	Lifeway College		0%
130	Mr Barber Training Centre		0%
130	NZ Inst of Electrolysis & Beauty Therapy		0%
130	Occupational Safety Management (NZ) Ltd		0%
130	Success Maker Education Centre		0%
130	TAFE		0%
130	Te Ata Hou Trust		0%
130	The College of Future Learning NZ Ltd		0%



This measure shows the proportion of students in a given year that complete a gualification or re-enrol at the same tertiary education organisation in the following year.

%			Median:	75%
6	127	ATC New Zealand		66%
6	128	Rapu Ki Rua Institute		65%
6	129	Community Colleges New Zealand Ltd		65%
6	130	Quantum Education Group Limited		65%
6	131	The Learning Connexion Limited		65%
6	132	SAE Institute		65%
6	133	CPS Training		64%
6	134	Ag Challenge Limited		64%
6	135	Lotus Holistic Centre		64%
6	136	Maata Waka Enterprises		64%
6	136	Patricks School of Hairdressing Limited		64%
6	138	NZ College of Massage		63%
6	139	New Zealand School of Education Limited		63%
6	140	Quantum Education Group ES Ltd		63%
6	141	Workforce Development Limited		62%
	142	Te Kohanga Reo National Trust Board		62%
	143	North Shore International Academy (NSIA)		61%
	144	Whitireia Performing Arts Company Ltd		61%
	145	The Hairdressing Academy & Col of Beauty		60%
	146	Fairview Educational Services Limited		60%
	146	School of Business Ltd		60%

Please note that the associated effects of the earthquakes may have had an impact on 2011 student performance for TEOs with provision in Canterbury. The following organisations have notified the TEC of an impact or have main campuses in Canterbury: Air New Zealand Aviation Institute, Airways Training Centre, Aperfield Montessori Trust, ATC New Zealand, Avonmore Tertiary Institute, Community Colleges New Zealand Ltd, Design and Arts College of NZ Ltd, Ecumenical Board of Theological Studies, Gestalt Institute of NZ, Maata Waka Enterprises, Yoobee (Natcoll Design School), NZ College of Early Childhood Education, NZ Graduate School of Education Limited, NZ School of Food and Wine Ltd, New Zealand College of Chinese Medicine, New Zealand Skydiving School Ltd, Occupational Safety Management (NZ) Ltd, Plant & Food Research, Rangi Ruru Early Childhood College, Royal Business College Limited, Tectra Limited, The NZ School of Travel & Tourism, The National School of Aesthetics, Travel Careers & Training Limited.



The National School of Aesthetics

Successful Completion of Courses

This measure shows the proportion of courses in a given year that are successfully completed.

		Median:	86%		
148	Aromaflex Academy		74%	148	Occupational Safety Mana
149	ATC New Zealand		74%	149	Fairview Educational Serv
150	NZ Institute of Education 2007 Limited		74%	150	Sue's Computer Training
151	Turanga Ararau		74%	151	Stotts Correspondence Ed
152	G & H Training		73%	152	North Shore International
153	Taruna College		73%	153	Crown Institute of Studies
154	Target Education		73%	154	Alphacrucis International
155	Workforce Development Limited		73%	155	Netcor Campus (NZ Educ
156	Fairview Educational Services Limited		73%	156	Air New Zealand Aviation
157	Stotts Correspondence Education Ltd		73%	157	Te Kura Motuhake o Te A
158	Alphacrucis International College		73%	158	Bay of Plenty College of H
159	Te Roopu A Iwi o Te Arawa		72%	159	Te Roopu A Iwi o Te Arav
160	Ecumenical Board of Theological Studies		72%	160	Airways Training Centre
161	East Auckland Performing Arts Limited		72%	161	International Pacific Colle
162	Wellcare Education Limited		72%	162	Workforce Development L
163	Tectra Limited		71%	163	Lotus Holistic Centre
164	Advanced Training Academy Limited		71%	164	Computer Power (NZ) Ltd
165	School of Business Ltd		71%	165	Naturopathic College of N
166	Ellipse Institute		71%	166	Catholic Institute of Aotea
167	Netcor Campus (NZ Education & Tourism)		70%	167	Te Kohanga Reo Nationa
168	Elliott Hairdressing Training Centre Ltd		70%	168	Construction Trade Traini



Qualifications

This measure shows the proportion of students in a given year who complete a qualification.

6			Median:	80%
6	148	Occupational Safety Management (NZ) Ltd		65%
6	149	Fairview Educational Services Limited		64%
6	150	Sue's Computer Training Company		64%
6	151	Stotts Correspondence Education Ltd		63%
6	152	North Shore International Academy (NSIA)		63%
6	153	Crown Institute of Studies		62%
6	154	Alphacrucis International College		60%
6	155	Netcor Campus (NZ Education & Tourism)		60%
6	156	Air New Zealand Aviation Institute		59%
6	157	Te Kura Motuhake o Te Ataarangi Inc		59%
6	158	Bay of Plenty College of Homeopathy Ltd		59%
6	159	Te Roopu A Iwi o Te Arawa		58%
6	160	Airways Training Centre		57%
6	161	International Pacific College NZ		57%
6	162	Workforce Development Limited		56%
6	163	Lotus Holistic Centre		53%
6	164	Computer Power (NZ) Ltd (Spherion)		53%
6	165	Naturopathic College of New Zealand		52%
6	166	Catholic Institute of Aotearoa NZ		51%
6	167	Te Kohanga Reo National Trust Board		50%
6	168	Construction Trade Training Unit		50%

Organisation Type: Private Training Establishment Year: 2011



www.tec.govt.nz

This measure shows the proportion of students in a given year who progress to study at a higher level after completing a qualification at levels 1 - 4.

Median: 23%



This measure shows the proportion of students in a given year that complete a gualification or re-enrol at the same tertiary education organisation in the following year.

Median: 75%

		weatan.	1370
148	Stotts Correspondence Education Ltd		59%
149	NZ School of Food and Wine Ltd		59%
150	Polyethnic Institute of Studies		59%
151	Bay of Plenty College of Homeopathy Ltd		58%
152	Success Maker Education Centre		57%
152	Trinity Methodist Theological College		57%
154	Adventure Education		57%
155	English Teaching College		57%
156	Sue's Computer Training Company		56%
157	Te Roopu A Iwi o Te Arawa		56%
158	Taratahi Agricultural Training Centre		56%
159	Te Kura Motuhake o Te Ataarangi Inc		56%
160	New Zealand Skydiving School Ltd		55%
161	Mara Marketing Limited		55%
162	The Professional Bar & Restaurant School		55%
163	Metro Training Services (MTS)		54%
164	Ecumenical Board of Theological Studies		52%
165	Computer Power (NZ) Ltd (Spherion)		52%
166	Crown Institute of Studies		51%
167	Te Whare Wananga O Te Pihopatanga		51%
168	Agribusiness Training Limited		50%

Please note that the associated effects of the earthquakes may have had an impact on 2011 student performance for TEOs with provision in Canterbury. The following organisations have notified the TEC of an impact or have main campuses in Canterbury: Air New Zealand Aviation Institute, Airways Training Centre, Aperfield Montessori Trust, ATC New Zealand, Avonmore Tertiary Institute, Community Colleges New Zealand Ltd, Design and Arts College of NZ Ltd, Ecumenical Board of Theological Studies, Gestalt Institute of NZ, Maata Waka Enterprises, Yoobee (Natcoll Design School), NZ College of Early Childhood Education, NZ Graduate School of Education Limited, NZ School of Food and Wine Ltd, New Zealand College of Chinese Medicine, New Zealand Skydiving School Ltd, Occupational Safety Management (NZ) Ltd, Plant & Food Research, Rangi Ruru Early Childhood College, Royal Business College Limited, Tectra Limited, The NZ School of Travel & Tourism, The National School of Aesthetics, Travel Careers & Training Limited.



The National School of Aesthetics

Successful Completion of **Courses**



This measure shows the proportion of courses in a given year that are successfully completed.

		Median:	86%		
169	Onsite Education		70%	169	Aperfield Montessori Tru
170	Avonmore Tertiary Institute		69%	170	Polyethnic Institute of St
171	Naturopathic College of New Zealand		69%	171	Success Maker Education
172	The Hairdressing Academy & Col of Beauty		69%	172	The NZ School of Travel
173	Te Kohanga Reo National Trust Board		69%	173	Aronui Technical Training
174	Adventure Education		68%	174	Mara Marketing Limited
175	Headquarters Hairdressing Academy Ltd		68%	175	NZ School of Food and V
176	Te Kura Motuhake o Te Ataarangi Inc		68%	176	Maata Waka Enterprises
177	Mara Marketing Limited		67%	177	PEI
178	Computer Power (NZ) Ltd (Spherion)		66%	178	New Zealand College of
179	Sue's Computer Training Company		66%	179	Alphacrucis Limited
180	Training For You Limited		66%	180	Target Education
181	PEI		60%	181	Literacy Aotearoa
182	Te Whare Wananga O Te Pihopatanga		60%	182	Ecumenical Board of The
183	Alphacrucis Limited		59%	183	Animation College New 2
184	The NZ School of Travel & Tourism		58%	184	East Auckland Performin
185	Aronui Technical Training Centre		53%	185	Te Whare Wananga O T
186	NZ School of Food and Wine Ltd		48%	186	New Zealand Playcentre
187	Electec National College of Tech Ltd		15%		



This measure shows the proportion of students in a given year who complete a qualification.

Madian, 000

86%			Median:	80%	
70%	169	Aperfield Montessori Trust		49%	
69%	170	Polyethnic Institute of Studies		49%	
69%	171	Success Maker Education Centre		47%	
69%	172	The NZ School of Travel & Tourism		47%	
69%	173	Aronui Technical Training Centre		46%	
68%	174	Mara Marketing Limited		44%	
68%	175	NZ School of Food and Wine Ltd		42%	
68%	176	Maata Waka Enterprises		40%	
67%	177	PEI		37%	
66%	178	New Zealand College of Chiropractic		36%	
66%	179	Alphacrucis Limited		34%	
66%	180	Target Education		32%	
60%	181	Literacy Aotearoa		32%	
60%	182	Ecumenical Board of Theological Studies		29%	
59%	183	Animation College New Zealand Limited		21%	
58%	184	East Auckland Performing Arts Limited		17%	
53%	185	Te Whare Wananga O Te Pihopatanga		12%	
48%	186	New Zealand Playcentre Federation Inc		1%	
15%					

Organisation Type: **Private Training Establishment** Year: **2011**



www.tec.govt.nz

This measure shows the proportion of students in a given year who progress to study at a higher level after completing a qualification at levels 1 - 4.

Median: 23%



This measure shows the proportion of students in a given year that complete a qualification or re-enrol at the same tertiary education organisation in the following year.

		Median:	75%
169	Aromaflex Academy		49%
170	Target Education		49%
171	Tectra Limited		48%
172	Onsite Education		48%
173	South Pacific College of Natural Medicin		46%
174	Catholic Institute of Aotearoa NZ		46%
175	Alphacrucis Limited		45%
176	Aperfield Montessori Trust		44%
177	Taranaki Educare		42%
178	Nelson Technical Institute Ltd		39%
179	Naturopathic College of New Zealand		39%
180	AMS Group Training		38%
181	The NZ School of Travel & Tourism		32%
182	PEI		31%
183	Occupational Safety Management (NZ) Ltd		24%
184	Literacy Aotearoa		22%
185	New Zealand Playcentre Federation Inc		21%

Please note that the associated effects of the earthquakes may have had an impact on 2011 student performance for TEOs with provision in Canterbury. The following organisations have notified the TEC of an impact or have main campuses in Canterbury: Air New Zealand Aviation Institute, Airways Training Centre, Aperfield Montessori Trust, ATC New Zealand, Avonmore Tertiary Institute, Community Colleges New Zealand Ltd, Design and Arts College of NZ Ltd, Ecumenical Board of Theological Studies, Gestalt Institute of NZ, Maata Waka Enterprises, Yoobee (Natcoll Design School), NZ College of Early Childhood Education, NZ Graduate School of Education Limited, NZ School of Food and Wine Ltd, New Zealand College of Chinese Medicine, New Zealand Skydiving School Ltd, Occupational Safety Management (NZ) Ltd, Plant & Food Research, Rangi Ruru Early Childhood College, Royal Business College Limited, The NZ School of Travel & Tourism, The National School of Aesthetics, Travel Careers & Training Limited.