

Tertiary Education Commission Te Amorangi Mātauranga Matua

The Private Training Establishment sector


Year: 2012

	Successful Cor	inpletion of		Completion Qualifica			t Progress: er Leve	I Study		itudents Retainec	l in Study
	Level 1-2 Level 3-4 Level 5-6 Level 7-8	68% 80% 81% 86%		Level 1-2 Level 3-4 Level 5-6 Level 7-8 Level 9-10	92% 75% 79% 100% 91%	Level 1 Level 2 Level 3 Level 4 * Information is r	* % 26% 31% 22% not available for this leve	sl group.	Le Le	evel 1-2 evel 3-4 evel 5-6 evel 7-8 evel 9-10	62% 65% 61% 82% 77%
	shows the proportion of successfully completed.	courses in a given		re shows the proportior mplete a qualification.	n of students in a given	This measure shows the year who progress to stud			This measure show	ws the proportion	of students in a give re-enrol at the sam
		ning Establish			expectations of t	a qualification at levels 1			tertiary education of		
		ning Establishi		r Government	expectations of t	a qualification at levels 1 he Private		Context			
bout 1	the Private Train	rivate Training Esta	nent secto	r Government Training Esta		a qualification at levels 1 he Private		Context			
bout 1 2012 th TEs) th	the Private Train he TEC funded 197 Pr nrough its Student Ach	rivate Training Esta iievement Compone	ment secto	r Government Training Esta The government	blishment sector	a qualification at levels 1 he Private r	4.	Context Number of stu	tertiary education of	organisation in the	following year.
2012 th TEs) the TEs may	the Private Train he TEC funded 197 Pri prough its Student Ach and characteristics of ay offer a single qualific	rivate Training Esta nievement Compon PTEs vary. Smalle cation for fewer tha	ment secto blishments ent fund. r specialised n 20	r Government Training Esta The government • Enable employn	Iblishment sector t expects PTEs to: students to complete h ment or higher-level ed	a qualification at levels 1 he Private r high-quality qualifications the ducation	4.	Context Number of stu	tertiary education of udents in total: uivalent full- time s	organisation in the	following year. 48,441 27,441
2012 th 2TEs) thi De size a TEs may quivalen	the Private Train he TEC funded 197 Pri prough its Student Ach and characteristics of ay offer a single qualifie th full-time students (E nge of qualifications to	rivate Training Esta nievement Compone PTEs vary. Smalle cation for fewer tha FTS). The largest F o over a thousand E	ment secto blishments ent fund. r specialised n 20 PTEs may	r Government Training Esta The government • Enable employ • Deliver provisio	blishment sector t expects PTEs to: students to complete h ment or higher-level ed tailored learning oppor in and Pasifika learning	a qualification at levels 1 he Private r high-quality qualifications the function tunities, such as marae an g environments and training	4. hat lead to d iwi-based	Context Number of stu Number of eq	tertiary education of udents in total: uivalent full- time s	organisation in the	48,441 27,441
Dout 1 2012 th TEs) th TEs ite res may quivalen fer a rar	the Private Train he TEC funded 197 Pri prough its Student Ach and characteristics of ay offer a single qualifie ht full-time students (E	rivate Training Esta nievement Compone PTEs vary. Smalle cation for fewer tha FTS). The largest F o over a thousand E	ment secto blishments ent fund. r specialised n 20 PTEs may	r Government Training Esta The government • Enable employ • Deliver provisio	Iblishment sector t expects PTEs to: students to complete h ment or higher-level ed tailored learning oppor	a qualification at levels 1 he Private r high-quality qualifications the function tunities, such as marae an g environments and training	4. hat lead to d iwi-based	Context Number of stu Number of eq Student ethn	tertiary education of udents in total: uivalent full- time s icity*	organisation in the student places: Level of stu	48,441 27,441 dy
2012 th TEs) the TEs aguivalen fer a rar	the Private Train he TEC funded 197 Pri prough its Student Ach and characteristics of ay offer a single qualifie th full-time students (E nge of qualifications to	rivate Training Esta nievement Compone PTEs vary. Smalle cation for fewer tha FTS). The largest F o over a thousand E	ment secto blishments ent fund. r specialised n 20 PTEs may	r Government Training Esta The government • Enable employ • Deliver provisio • Provide	blishment sector t expects PTEs to: students to complete h ment or higher-level ed tailored learning oppor in and Pasifika learning	a qualification at levels 1 he Private r high-quality qualifications the function tunities, such as marae an g environments and training	4. hat lead to d iwi-based	Context Number of stu Number of eq Student ethn European	idents in total: uivalent full- time s icity*	student places: Level of stu	following year. 48,441 27,441
Dout 1 2012 th TEs) th TEs ite res may quivalen fer a rar	the Private Train he TEC funded 197 Pri prough its Student Ach and characteristics of ay offer a single qualifie th full-time students (E nge of qualifications to	rivate Training Esta nievement Compone PTEs vary. Smalle cation for fewer tha FTS). The largest F o over a thousand E	ment secto blishments ent fund. r specialised n 20 PTEs may	r Government Training Esta The government • Enable employ • Deliver provisio • Provide Tertiary Edu	t expects PTEs to: students to complete h ment or higher-level ed tailored learning oppor on and Pasifika learning specialised qualification acation Strategy ucation Strategy calls for	a qualification at levels 1 he Private r high-quality qualifications the function tunities, such as marae an g environments and training	at lead to d iwi-based	Context Number of stu Number of eq Student ethn European Maori	idents in total: uivalent full- time s icity* 55% 28%	student places: Level of stu Level 1-2 Level 3-4	48,441 27,441 dy 1% 48%



Tertiary Education Commission Te Amorangi Mātauranga Matua

NZ College of Early Childhood Education



This measure shows the proportion of courses in a given year that are successfully completed.

This measure shows the proportion of students in a given year who complete a gualification.



Organisation Type: Private Training Establishment

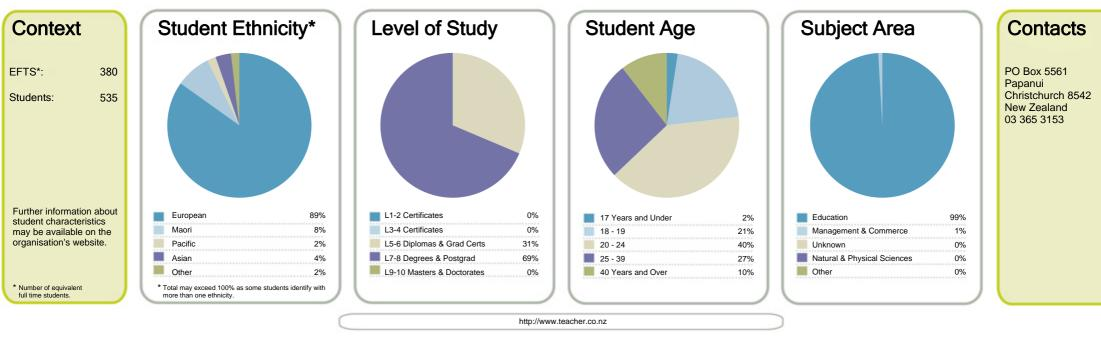
www.tec.govt.nz

Year: 2012

This measure shows the proportion of students in a given year who progress to study at a higher level after completing a qualification at levels 1 - 4.

Reta	ined in St	udy
All Levels of Study	Level 1-2	
	Level 3-4	
660/	Level 5-6	86%
66%	Level 7-8	61%
	Level 9-10	

This measure shows the proportion of students in a given year that complete a qualification or re-enrol at the same tertiary education organisation in the following year.





NZ College of Early Childhood Education

Median: 85%

Successful Completion of Courses



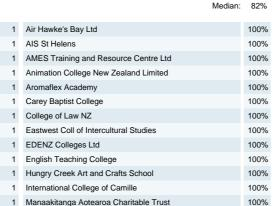
who complete a qualification.

Completion of Qualifications

This measure shows the proportion of students in a given year

This measure shows the proportion of courses in a given year that are successfully completed.

1	ICL Business School	100%	1	Air Hawke's Bay Ltd
1	Manaakitanga Aotearoa Charitable Trust	100%	1	AIS St Helens
1	Occupational Safety Management (NZ) Ltd	100%	1	AMES Training and Resource Centre Ltd
1	Royal Business College Limited	100%	1	Animation College New Zealand Limited
1	Techtorium NZ Institute of IT Ltd	100%	1	Aromaflex Academy
1	The Film School	100%	1	Carey Baptist College
7	Good Shepherd College - Te Hepara Pai	99%	1	College of Law NZ
8	Ardmore Flying School	99%	1	Eastwest Coll of Intercultural Studies
9	Waikato Institute of Education	98%	1	EDENZ Colleges Ltd
10	North Shore Language School	98%	1	English Teaching College
11	Air Hawke's Bay Ltd	98%	1	Hungry Creek Art and Crafts School
12	New Zealand College of Chiropractic	98%	1	International College of Camille
13	NZ School of Outdoor Studies Limited	97%	1	Manaakitanga Aotearoa Charitable Trust
14	Literacy Aotearoa	96%	1	New Zealand College of Chiropractic
15	Peter Minturn (NZ) Goldsmith School	96%	1	New Zealand Management Academies
16	HLC	96%	1	New Zealand Tertiary College Limited
17	Alpha Training Centre	96%	1	NZ College of Massage
18	South Pacific Bible College	96%	1	NZ School of Acupuncture & TCM
19	Pacific Int Hotel Management School Ltd	95%	1	Quantum Education Group ES Ltd
20	The Hairdressing College	95%	1	Quantum Education Group QT Limited
21	Quantum Education Group ES Ltd	95%	1	South Pacific College of Natural Medicin



Organisation Type: Private Training Establishment Year: 2012

Median: 23%



This measure shows the proportion of students in a given year who progress to study at a higher level after completing a qualification at levels 1 - 4.

1	Hungry Creek Art and Crafts School	100%	
2	NZ School of Outdoor Studies Limited	89%	
3	Yoobee School of Design.	81%	
4	Peter Minturn (NZ) Goldsmith School	70%	
5	Manaakitanga Aotearoa Charitable Trust	69%	
6	Kyrewood Equestrian Centre Limited	67%	
6	New Zealand College of Chinese Medicine	67%	
6	Whitecliffe College of Arts and Design	67%	
9	Raffles College of Design and Commerce	64%	
10	Faith Bible College	64%	
10	The Sir Edmund Hillary Outdoor Pursuits	64%	
12	Martin-Hautus	63%	
12	Palmerston North School of Design Ltd	63%	
14	Tipu Ora	60%	
15	The Learning Connexion Limited	59%	
16	Action Adventure	54%	
17	New Zealand Career College Ltd	52%	
18	New Zealand Management Academies	52%	
19	Alphacrucis Limited	50%	
19	Pacific Training Institute (PTI)	50%	:
21	Rapu Ki Rua Institute	47%	-



This measure shows the proportion of students in a given year that complete a qualification or re-enrol at the same tertiary education organisation in the following year.

Median: 77%

00%	1	EDENZ Colleges Ltd	100%
39%	1	Evolution School of Holistic Therapies	100%
31%	1	Manaakitanga Aotearoa Charitable Trust	100%
70%	1	North Shore Language School	100%
69%	1	NZ School of Outdoor Studies Limited	100%
67%	1	Peter Minturn (NZ) Goldsmith School	100%
67%	1	Solomon Group	100%
67%	8	Elliott Hairdressing Training Centre Ltd	99%
64%	9	Mr Barber Training Centre	97%
64%	10	College of Law NZ	97%
64%	11	Institute of Professional Legal Studies	97%
63%	12	Te Wananga Whare Tapere O Takitimu	97%
63%	13	New Zealand College of Chiropractic	96%
60%	14	Pathways Bible and Mission College	95%
59%	14	The Sir Edmund Hillary Outdoor Pursuits	95%
54%	16	NZ Inst of Electrolysis & Beauty Therapy	94%
52%	17	Ardmore Flying School	93%
52%	17	Trinity Methodist Theological College	93%
50%	19	New Zealand School of Radio Limited	92%
50%	20	Academy of Diving Trust	92%
47%	21	The Hairdressing College	91%

Disclaimer: The results in this report are generated from data submitted by Tertiary Education Organisations. While efforts have been made to verify the information, the Tertiary Education Commission does not attest to the accuracy or completeness of the results.

100%

100%

100%

100%

100%

100%

100%

100%



NZ College of Early Childhood Education

Median: 85%

Successful Completion of Courses



Completion of Qualifications

This measure shows the proportion of courses in a given year that are successfully completed.

		wedian:	85%		
22	EDENZ Colleges Ltd		95%	1	Te
23	Travel Careers & Training Limited		94%	1	Te
24	Mr Barber Training Centre		94%	1	T۲
25	South Seas Film & Television School Ltd		94%	1	W
26	Waikato School of Hairdressing Limited		93%	1	W
27	Vineyard College		93%	27	Te
28	Tectra Limited		93%	28	T۲
29	Institute of Professional Legal Studies		93%	29	Ai
30	Quantum Education Group QT Limited		93%	30	Ky
31	Sir George Seymour College		93%	31	Te
32	School of Business Ltd		93%	32	Vi
33	Faith Bible College		93%	33	La
34	Blueprint for Learning		93%	34	N
35	Kyrewood Equestrian Centre Limited		93%	35	W
36	Evolution School of Holistic Therapies		93%	36	Po
37	Construction Trade Training Unit		93%	37	T۲
38	Martin-Hautus		92%	38	HI
39	NZ Inst of Electrolysis & Beauty Therapy		92%	39	Q
40	Servilles Academy Limited		92%	40	Ad
41	Lifeway College		92%	41	Si
42	New Zealand Training Centre		91%	42	Tr



		Median:	82%
1	Te Tari Puna Ora O Aotearoa/NZ Childcare		100%
1	Te Wananga Whare Tapere O Takitimu		100%
1	The Learning Connexion Limited		100%
1	Wellpark College		100%
1	Whitecliffe College of Arts and Design		100%
27	Tectra Limited		98%
28	The Film School		98%
29	Airways Training Centre		98%
30	Kyrewood Equestrian Centre Limited		97%
31	Techtorium NZ Institute of IT Ltd		97%
32	Vineyard College		97%
33	Laidlaw College Incorporated		97%
34	NZ School of Outdoor Studies Limited		97%
35	Waikato Institute for Leisure and Sport		96%
36	Polyethnic Institute of Studies		96%
37	The College of Future Learning NZ Ltd		96%
38	HLC		96%
39	Quantum Education Group Limited		95%
40	Academy of Diving Trust		95%
41	Sir George Seymour College		95%
42	Travel Careers & Training Limited		95%

Organisation Type: **Private Training Establishment** Year: **2012**

Median: 23%



This measure shows the proportion of students in a given year who progress to study at a higher level after completing a qualification at levels 1 - 4.

		moulan.	2070		
22	The College of Future Learning NZ Ltd		47%	22	Ne
23	Ministry Training College of NZ		46%	23	Q
24	Computer Power (NZ) Ltd (Spherion)		44%	24	P
24	Naturopathic College of New Zealand		44%	25	Te
26	Ellipse Institute		44%	26	Tł
27	Design and Arts College of NZ Ltd		44%	27	Ra
28	Waikato School of Hairdressing Limited		43%	28	Fa
29	Excel Ministries - Performing Arts		43%	28	Lit
30	Te Roopu A Iwi o Te Arawa		43%	30	W
31	Sir George Seymour College		42%	31	Si
32	The NZ School of Travel & Tourism		42%	32	Tł
33	The Hairdressing College		41%	33	A
34	Workforce Development Limited		41%	34	Ha
35	International Travel College of NZ		41%	35	A
36	New Zealand Tertiary College Limited		40%	36	Pe
37	The Cut Above Academy Limited		39%	37	Μ
38	New Zealand Welding School		39%	38	Ne
39	Academy Group (NZ) Limited		38%	39	BI
40	Te Wananga Takiura		37%	40	Tr
41	Mara Marketing Limited		35%	41	S
42	Servilles Academy Limited		35%	42	Ne



This measure shows the proportion of students in a given year that complete a qualification or re-enrol at the same tertiary education organisation in the following year.

		Median:	77%
22	New Zealand Training Centre		91%
23	Queenstown Resort College		90%
24	Porse ECE Training (NZ) Limited		90%
25	Te Tari Puna Ora O Aotearoa/NZ Childcare		90%
26	The Film School		90%
27	Rangi Ruru Early Childhood College		89%
28	Faith Bible College		89%
28	Lifeway College		89%
30	Whitireia New Zealand Limited		89%
31	Sir George Seymour College		88%
32	The College of Future Learning NZ Ltd		88%
33	AMES Training and Resource Centre Ltd		87%
34	Hair to Train		87%
35	Animation College New Zealand Limited		87%
36	People Potential Limited		86%
37	MSL Training Ltd		86%
38	New Zealand Tertiary College Limited		86%
39	Blueprint for Learning		86%
40	Travel Careers & Training Limited		86%
41	South Seas Film & Television School Ltd		85%
42	New Zealand College of Chinese Medicine		85%



NZ College of Early Childhood Education

Successful Completion of Courses



Completion of Qualifications

This measure shows the proportion of courses in a given year that are successfully completed.

		Median:	85%	
43	Alphacrucis International College		91%	
44	Target Education		91%	
45	Eastwest Coll of Intercultural Studies		91%	
46	Toi Whakaari: NZ Drama School		91%	
47	South Pacific College of Natural Medicin		91%	
48	Te Wananga Takiura		91%	
49	Trinity Methodist Theological College		90%	
50	Queenstown Resort College		90%	
51	New Zealand College of Chinese Medicine		90%	
52	Taranaki Educare		90%	
53	Polyethnic Institute of Studies		90%	
54	Porse ECE Training (NZ) Limited		90%	
55	MSL Training Ltd		90%	
56	Academy of Diving Trust		90%	
57	Air New Zealand Aviation Institute		89%	
58	New Zealand School of Radio Limited		89%	
59	Bethlehem Institute Limited		89%	
60	NZ College of Early Childhood Education		89%	
61	Rangi Ruru Early Childhood College		89%	
62	New Zealand Management Academies		89%	
63	Whitecliffe College of Arts and Design		89%	



This measure shows the proportion of students in a given year who complete a qualification.

		Median:	82%
43	Occupational Safety Management (NZ) Ltd		95%
44	Ministry Training College of NZ		94%
45	East Auckland Performing Arts Limited		93%
46	Maata Waka Enterprises		93%
47	Taruna College		93%
48	Mr Barber Training Centre		93%
49	South Seas Film & Television School Ltd		93%
50	School of Business Ltd		93%
51	Peter Minturn (NZ) Goldsmith School		93%
52	Blueprint for Learning		93%
53	Target Education		91%
54	Evolution School of Holistic Therapies		91%
55	Institute of Professional Legal Studies		91%
56	NZ Inst of Electrolysis & Beauty Therapy		91%
57	ATC New Zealand		91%
58	Academy Group (NZ) Limited		90%
59	MSL Training Ltd		90%
60	Construction Trade Training Unit		90%
61	Mahurangi Technical Institute		89%
62	New Zealand School of Education Limited		89%
63	New Zealand School of Radio Limited		89%

Organisation Type: Private Training Establishment Year: 2012



This measure shows the proportion of students in a given year who progress to study at a higher level after completing a qualification at levels 1 - 4.

	N	ledian:	23%		
43	Institute of Applied Learning Limited		35%	43	Carey
44	Hair to Train		35%	44	Ashto
45	Travel Careers & Training Limited		34%	45	Excel
46	Praxis		33%	46	Mahu
46	Te Kura Motuhake o Te Ataarangi Inc		33%	47	Bethle
48	Ashton Warner Nanny Academy		31%	48	Intern
48	Fairview Educational Services Limited		31%	49	Servil
50	Adventure Education		31%	50	Techt
51	BEST Pacific Institute of Education Ltd		31%	51	ACE -
52	Tectra Limited		31%	51	EastB
53	NZ Institute of Education 2007 Limited		30%	51	ITTI
54	Academy of Diving Trust		29%	51	Kyrew
55	New Zealand Inst of Fashion Tech Ltd		29%	51	Pacifi
56	ATC New Zealand		29%	51	Praxis
56	Crown Institute of Studies		29%	51	South
56	Success Maker Education Centre		29%	51	Toi W
59	Auckland City Training School		28%	59	Te Wa
60	Quantum Education Group ES Ltd		27%	60	Yoob
61	Advance Training Centres		26%	61	AMS
62	Lifeway College		26%	62	Ag Ch
63	Vineyard College		25%	63	Eastw



This measure shows the proportion of students in a given year that complete a qualification or re-enrol at the same tertiary education organisation in the following year.

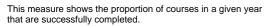
		Median:	77%
43	Carey Baptist College		85%
44	Ashton Warner Nanny Academy		84%
45	Excel Ministries - Performing Arts		84%
46	Mahurangi Technical Institute		84%
47	Bethlehem Institute Limited		84%
48	International College of Camille		84%
49	Servilles Academy Limited		84%
50	Techtorium NZ Institute of IT Ltd		84%
51	ACE Training Limited		83%
51	EastBay Rural Education Activities Inc.		83%
51	ІТТІ		83%
51	Kyrewood Equestrian Centre Limited		83%
51	Pacific Int Hotel Management School Ltd		83%
51	Praxis		83%
51	South Pacific Bible College		83%
51	Toi Whakaari: NZ Drama School		83%
59	Te Wananga Takiura		83%
60	Yoobee School of Design.		83%
61	AMS Group Training		83%
62	Ag Challenge Limited		83%
63	Eastwest Coll of Intercultural Studies		83%



NZ College of Early Childhood Education

Median: 85%

Successful Completion of Courses



		wedian:	85%	
64	Quantum Education Group Limited		89%	64
65	New Zealand Tertiary College Limited		89%	65
66	Tipu Ora		89%	66
67	Praxis		89%	67
68	Taratahi Agricultural Training Centre		89%	68
69	Media Design School Limited		88%	69
70	Carey Baptist College		88%	70
71	North Shore International Academy (NSIA)		88%	71
72	Wellington Nannies College Limited		88%	72
73	English Teaching College		88%	73
74	Academy Group (NZ) Limited		88%	74
75	Te Tari Puna Ora O Aotearoa/NZ Childcare		88%	75
76	Ministry Training College of NZ		88%	76
77	The National School of Aesthetics		87%	77
78	New Zealand Inst of Fashion Tech Ltd		87%	78
79	Ashton Warner Nanny Academy		87%	78
80	New Zealand Career College Ltd		87%	80
81	The Cut Above Academy Limited		87%	81
82	NZ Graduate School of Education Limited		86%	82
83	NZ School of Acupuncture & TCM		86%	83
84	Taruna College		86%	84



Completion of Qualifications

This measure shows the proportion of students in a given year who complete a qualification.

		Median:	82%
64	Servilles Academy Limited		89%
65	Porse ECE Training (NZ) Limited		89%
66	Elliott Hairdressing Training Centre Ltd		89%
67	Faith Bible College		89%
68	The Cut Above Academy Limited		88%
69	Toi Whakaari: NZ Drama School		87%
70	International Pacific College NZ		87%
71	Bethlehem Institute Limited		87%
72	AMS Group Training		87%
73	Palmerston North School of Design Ltd		86%
74	Waikato School of Hairdressing Limited		86%
75	Training For You Limited		85%
76	Hair to Train		85%
77	NZ Graduate School of Education Limited		85%
78	Alpha Training Centre		85%
78	Solomon Group		85%
80	Wellcare Education Limited		84%
81	NZ School of Food and Wine Ltd		84%
82	Taratahi Agricultural Training Centre		84%
83	Tipu Ora		84%
84	Avonmore Tertiary Institute		84%

Organisation Type: **Private Training Establishment** Year: **2012**

Median: 23%



This measure shows the proportion of students in a given year who progress to study at a higher level after completing a qualification at levels 1 - 4.

		weatan.	2070		
64	Harrington\Vaughan Academy of Hairdress		25%	64	Palmers
65	New Zealand Institute of Sport		25%	65	The Nati
66	The Hairdressing Academy & Col of Beauty		25%	66	Polyethn
67	Quantum Education Group Limited		25%	67	Waikato
68	MSL Training Ltd		24%	68	Ministry
69	Corporate Academy Group		24%	69	Gestalt I
69	ІТТІ		24%	70	Anamata
71	DAS International Academy		23%	71	Waikato
72	Advanced Training Academy Limited		23%	72	Alpha Tr
72	Land Based Training Limited		23%	73	NZ Scho
74	Training For You Limited		23%	74	AIS St H
75	Elliott Hairdressing Training Centre Ltd		23%	75	Advance
76	PEI		22%	76	Whiteclif
77	Taranaki Educare		22%	77	Internatio
77	Waikato Institute of Education		22%	78	Media D
79	Metro Training Services (MTS)		21%	79	Corporat
80	Anamata PTE - Whakatane		20%	80	The Cut
80	Aronui Technical Training Centre		20%	81	Wellpark
80	Te Ata Hou Trust		20%	82	NZ Instit
83	The Professional Bar & Restaurant School		19%	83	Tipu Ora
84	Evolution School of Holistic Therapies		19%	84	North Sh



This measure shows the proportion of students in a given year that complete a qualification or re-enrol at the same tertiary education organisation in the following year.

		Median:	77%
64	Palmerston North School of Design Ltd		83%
65	The National School of Aesthetics		82%
66	Polyethnic Institute of Studies		82%
67	Waikato School of Hairdressing Limited		82%
68	Ministry Training College of NZ		82%
69	Gestalt Institute of NZ		82%
70	Anamata PTE - Whakatane		82%
71	Waikato Institute of Education		82%
72	Alpha Training Centre		81%
73	NZ School of Acupuncture & TCM		81%
74	AIS St Helens		81%
75	Advance Training Centres		81%
76	Whitecliffe College of Arts and Design		81%
77	International Pacific College NZ		81%
78	Media Design School Limited		81%
79	Corporate Academy Group		80%
80	The Cut Above Academy Limited		80%
81	Wellpark College		80%
82	NZ Institute of Education 2007 Limited		80%
83	Tipu Ora		80%
84	North Shore International Academy (NSIA)		80%



NZ College of Early Childhood Education

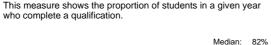
Successful Completion of Courses



Completion of Qualifications

This measure shows the proportion of courses in a given year that are successfully completed.

	Median:	85%		
85	Auckland City Training School	86%	85	The Sir
86	Laidlaw College Incorporated	86%	86	Ashton V
87	Pathways Bible and Mission College	86%	87	Yoobee
88	Turanga Ararau	86%	88	Internati
89	International College of Camille	86%	89	Land Ba
90	Te Roopu A lwi o Te Arawa	86%	90	Air New
91	International Travel College of NZ	85%	91	SAE Ins
92	Ag Challenge Limited	85%	92	The Hai
93	Aperfield Montessori Trust	85%	93	Rangi R
94	National College of Security Personnel	85%	94	People I
95	Onsite Education	85%	95	Te Roop
96	AIS St Helens	85%	96	Excel M
97	Land Based Training Limited	85%	97	Corpora
98	Waikato Institute for Leisure and Sport	85%	98	The Nat
99	Animation College New Zealand Limited	85%	99	New Zea
100	New Zealand Institute of Sport	85%	100	Lifeway
101	The Learning Connexion Limited	85%	101	South P
102	Catholic Institute of Aotearoa NZ	85%	102	Wellingt
103	Solomon Group	85%	103	ITTI
104	Wellpark College	85%	104	New Zea
105	Yoobee School of Design.	85%	105	Queens



85	The Sir Edmund Hillary Outdoor Pursuits	83%
86	Ashton Warner Nanny Academy	83%
87	Yoobee School of Design.	83%
88	International Travel College of NZ	83%
89	Land Based Training Limited	83%
90	Air New Zealand Aviation Institute	82%
91	SAE Institute	82%
92	The Hairdressing College	82%
93	Rangi Ruru Early Childhood College	82%
94	People Potential Limited	82%
95	Te Roopu A Iwi o Te Arawa	82%
96	Excel Ministries - Performing Arts	82%
97	Corporate Academy Group	82%
98	The National School of Aesthetics	82%
99	New Zealand Inst of Fashion Tech Ltd	82%
100	Lifeway College	81%
101	South Pacific Bible College	81%
102	Wellington Nannies College Limited	81%
103	ІТТІ	80%
104	New Zealand Institute of Sport	80%
105	Queenstown Resort College	80%

Organisation Type: **Private Training Establishment** Year: **2012**

Median: 23%



This measure shows the proportion of students in a given year who progress to study at a higher level after completing a qualification at levels 1 - 4.

		Median:	23%	
85	Onsite Education		18%	85
86	Learning Post Ltd		18%	85
87	Taratahi Agricultural Training Centre		18%	85
88	New Zealand School of Radio Limited		17%	88
89	Quantum Education Group QT Limited		17%	89
90	AIS St Helens		17%	90
90	Nelson Technical Institute Ltd		17%	91
90	School of Business Ltd		17%	92
90	Solomon Group		17%	93
94	Stotts Correspondence Education Ltd		16%	94
95	Alphacrucis International College		15%	95
95	Turanga Ararau		15%	96
97	Agriculture New Zealand		15%	96
98	EDENZ Colleges Ltd		15%	98
99	Samala Robinson Academy Ltd		15%	99
100	Netcor Campus (NZ Education & Tourism)		14%	100
100	Te Kohanga Reo National Trust Board		14%	101
102	International College of Camille		14%	102
103	NZ School of Food and Wine Ltd		13%	103
103	Trade Education Limited		13%	104
105	Air New Zealand Aviation Institute		13%	105



This measure shows the proportion of students in a given year that complete a qualification or re-enrol at the same tertiary education organisation in the following year.

		Median:	77%
85	Harrington\Vaughan Academy of Hairdress		80%
85	Pacific Training Institute (PTI)		80%
85	Patricks School of Hairdressing Limited		80%
88	Premier Hairdressing Academy		80%
89	BEST Pacific Institute of Education Ltd		80%
90	Land Based Training Limited		79%
91	Vineyard College		79%
92	Wellington Nannies College Limited		79%
93	NZ Graduate School of Education Limited		79%
94	Quantum Education Group QT Limited		78%
95	New Zealand Institute of Sport		78%
96	Good Shepherd College - Te Hepara Pai		78%
96	Rapu Ki Rua Institute		78%
98	Taruna College		77%
99	Alphacrucis International College		77%
100	HLC		77%
101	Air New Zealand Aviation Institute		77%
102	New Zealand Career College Ltd		76%
103	Samala Robinson Academy Ltd		76%
104	Auckland Hotel & Chefs Training School		76%
105	Academy Group (NZ) Limited		76%



NZ College of Early Childhood Education

Modian: 85%

Successful Completion of Courses

This measure shows the proportion of courses in a given year that are successfully completed.

	ſ	Median:	85%		
106	CPS Training		84%	106	Pathwa
107	Hungry Creek Art and Crafts School		84%	107	Harring
108	International Pacific College NZ		84%	108	NZ Coll
109	Excel Ministries - Performing Arts		84%	109	New Ze
110	Rapu Ki Rua Institute		84%	110	Netcor
111	Te Kura Motuhake o Te Ataarangi Inc		83%	111	Turang
112	Corporate Academy Group		83%	112	Patricks
113	Agriculture New Zealand		83%	113	Design
114	NZ College of Massage		83%	114	Onsite
115	People Potential Limited		83%	115	Waikate
116	Mahurangi Technical Institute		83%	116	Trinity I
117	AMES Training and Resource Centre Ltd		83%	117	Good S
118	Anamata PTE - Whakatane		82%	118	Workfo
119	New Zealand Skydiving School Ltd		82%	119	New Ze
120	ІТТІ		82%	120	Agricult
121	Palmerston North School of Design Ltd		82%	121	Te War
122	SAE Institute		82%	122	Bay of
123	Aromaflex Academy		82%	123	Premie
124	New Zealand Playcentre Federation Inc		82%	124	New Ze
125	Trade Education Limited		81%	125	Media I
126	Samala Robinson Academy Ltd		81%	126	Sue's C



Completion of Qualifications

This measure shows the proportion of students in a given year who complete a qualification.

Median: 82%

	Woda	11. 0270
106	Pathways Bible and Mission College	80%
107	Harrington\Vaughan Academy of Hairdress	80%
108	NZ College of Early Childhood Education	79%
109	New Zealand Career College Ltd	79%
110	Netcor Campus (NZ Education & Tourism)	79%
111	Turanga Ararau	79%
112	Patricks School of Hairdressing Limited	78%
113	Design and Arts College of NZ Ltd	78%
114	Onsite Education	78%
115	Waikato Institute of Education	77%
116	Trinity Methodist Theological College	77%
117	Good Shepherd College - Te Hepara Pai	76%
118	Workforce Development Limited	76%
119	New Zealand Welding School	76%
120	Agriculture New Zealand	76%
121	Te Wananga Takiura	75%
122	Bay of Plenty College of Homeopathy Ltd	75%
123	Premier Hairdressing Academy	75%
124	New Zealand Training Centre	74%
125	Media Design School Limited	74%
126	Sue's Computer Training Company	74%

Organisation Type: Private Training Establishment Year: 2012



This measure shows the proportion of students in a given year who progress to study at a higher level after completing a qualification at levels 1 - 4.

		Weatan.	2070	
106	Waikato Institute for Leisure and Sport		13%	106
107	Avonmore Tertiary Institute		12%	107
108	Auckland Hotel & Chefs Training School		11%	108
108	North Shore Language School		11%	109
110	English Teaching College		11%	110
110	NZ Inst of Electrolysis & Beauty Therapy		11%	111
112	Whitireia New Zealand Limited		11%	111
113	North Shore International Academy (NSIA)		11%	111
114	Mr Barber Training Centre		10%	114
115	Community Colleges New Zealand Ltd		10%	115
116	Framework Solutions Limited		9%	116
117	Occupational Safety Management (NZ) Ltd		8%	117
118	Chubb Training Solutions		8%	118
119	Blueprint for Learning		7%	119
120	Porse ECE Training (NZ) Limited		7%	120
121	Elite Int School Of Beauty Therapy		7%	121
122	EastBay Rural Education Activities Inc.		7%	122
123	Wellington Nannies College Limited		7%	123
124	Ag Challenge Limited		6%	124
125	Aromaflex Academy		6%	125
125	Mahurangi Technical Institute		6%	126



This measure shows the proportion of students in a given year that complete a qualification or re-enrol at the same tertiary education organisation in the following year.

Median:	23%			Median:	77%
	13%	106	Waikato Institute for Leisure and Sport		76%
	12%	107	Hungry Creek Art and Crafts School		76%
	11%	108	New Zealand Management Academies		75%
	11%	109	New Zealand Inst of Fashion Tech Ltd		75%
	11%	110	Wellcare Education Limited		75%
	11%	111	Auckland City Training School		75%
	11%	111	Target Education		75%
	11%	111	Trade Education Limited		75%
	10%	114	International Travel College of NZ		75%
	10%	115	Laidlaw College Incorporated		75%
	9%	116	Design and Arts College of NZ Ltd		74%
	8%	117	National College of Security Personnel		73%
	8%	118	Institute of Applied Learning Limited		73%
	7%	119	Agriculture New Zealand		72%
	7%	120	Construction Trade Training Unit		72%
	7%	121	Turanga Ararau		72%
	7%	122	DAS International Academy		72%
	7%	123	Quantum Education Group ES Ltd		71%
	6%	124	Raffles College of Design and Commerce		71%
	6%	125	Te Ata Hou Trust		70%
	6%	126	New Zealand School of Education Limited		70%



NZ College of Early Childhood Education

Successful Completion of Courses



Completion of Qualifications

This measure shows the proportion of courses in a given year that are successfully completed.

		Median:	85%		
127	AMS Group Training		81%	127	Royal Business Colle
128	Wellcare Education Limited		81%	128	Auckland Hotel & Ch
129	Crown Institute of Studies		81%	129	Raffles College of De
130	Patricks School of Hairdressing Limited		80%	130	Aronui Technical Tra
131	Hair to Train		80%	131	Praxis
132	Metro Training Services (MTS)		80%	132	Samala Robinson Ad
133	East Auckland Performing Arts Limited		79%	133	Trade Education Lim
134	Netcor Campus (NZ Education & Tourism)		79%	134	Auckland City Trainin
135	ATC New Zealand		79%	135	Te Kohanga Reo Na
136	Airways Training Centre		79%	136	G & H Training
137	New Zealand Welding School		79%	137	Pacific Int Hotel Man
138	DAS International Academy		79%	138	Martin-Hautus
139	NZ Institute of Education 2007 Limited		79%	139	NZ Institute of Educa
140	Design and Arts College of NZ Ltd		79%	140	EastBay Rural Educa
141	Avonmore Tertiary Institute		79%	141	New Zealand Colleg
142	Fairview Educational Services Limited		78%	142	New Zealand Skydiv
143	College of Law NZ		78%	143	Ag Challenge Limite
144	Framework Solutions Limited		78%	144	DAS International Ac
145	NZ School of Food and Wine Ltd		78%	145	Literacy Aotearoa
146	Nelson Technical Institute Ltd		77%	146	Vet Nurse plus Limit
147	Queens Academic Group Limited		77%	147	Alphacrucis Internati



This measure shows the proportion of students in a given year who complete a qualification.

		Median:	82%
127	Royal Business College Limited		74%
128	Auckland Hotel & Chefs Training School		74%
129	Raffles College of Design and Commerce		74%
130	Aronui Technical Training Centre		74%
131	Praxis		73%
132	Samala Robinson Academy Ltd		73%
133	Trade Education Limited		72%
134	Auckland City Training School		72%
135	Te Kohanga Reo National Trust Board		71%
136	G & H Training		71%
137	Pacific Int Hotel Management School Ltd		71%
138	Martin-Hautus		71%
139	NZ Institute of Education 2007 Limited		70%
140	EastBay Rural Education Activities Inc.		70%
141	New Zealand College of Chinese Medicine		70%
142	New Zealand Skydiving School Ltd		69%
143	Ag Challenge Limited		69%
144	DAS International Academy		69%
145	Literacy Aotearoa		69%
146	Vet Nurse plus Limited		69%
147	Alphacrucis International College		68%

Organisation Type: Private Training Establishment Year: 2012

Modian: 23%



This measure shows the proportion of students in a given year who progress to study at a higher level after completing a qualification at levels 1 - 4.

127 128	Taruna College	6%
128		
	Agribusiness Training Limited	6%
129	National College of Security Personnel	6%
130	AMS Group Training	5%
131	NZ College of Massage	5%
132	HLC	5%
133	Premier Hairdressing Academy	4%
134	G & H Training	4%
135	People Potential Limited	4%
136	Wellcare Education Limited	2%
137	Alpha Training Centre	0%
137	Avatar Institute of Learning	0%
137	Carey Baptist College	0%
137	Construction Trade Training Unit	0%
137	Fashion and Faces International	0%
137	Lotus Holistic Centre	0%
137	Patricks School of Hairdressing Limited	0%
137	Plant & Food Research	0%
137	Polyethnic Institute of Studies	0%



This measure shows the proportion of students in a given year that complete a qualification or re-enrol at the same tertiary education organisation in the following year.

	Medi	an:	77%
127	Action Adventure		70%
128	New Zealand Skydiving School Ltd		70%
129	Martin-Hautus		70%
130	Elite Int School Of Beauty Therapy		70%
131	New Zealand Welding School		69%
132	Training For You Limited		69%
133	ATC New Zealand		68%
134	Te Kura Motuhake o Te Ataarangi Inc		68%
135	Onsite Education		68%
136	School of Business Ltd		68%
137	Lotus Holistic Centre		68%
138	Netcor Campus (NZ Education & Tourism)		68%
139	G & H Training		67%
140	SAE Institute		67%
141	Taratahi Agricultural Training Centre		67%
142	Community Colleges New Zealand Ltd		67%
142	Queens Academic Group Limited		67%
144	Maata Waka Enterprises		66%
145	NZ College of Early Childhood Education		66%
146	Te Kohanga Reo National Trust Board		66%
147	Avonmore Tertiary Institute		65%



NZ College of Early Childhood Education

Successful Completion of Courses



Completion of Qualifications

This measure shows the proportion of courses in a given year that are successfully completed.

		Median:	85%		
148	Sue's Computer Training Company		77%	148	Rapu Ki Rua Institute
149	Te Wananga Whare Tapere O Takitimu		77%	149	Elite Int School Of Beauty The
150	Success Maker Education Centre		76%	150	Action Adventure
151	The College of Future Learning NZ Ltd		76%	151	National College of Security Pe
152	Bay of Plenty College of Homeopathy Ltd		76%	152	Anamata PTE - Whakatane
153	Vet Nurse plus Limited		76%	153	Crown Institute of Studies
154	Auckland Hotel & Chefs Training School		76%	154	Fairview Educational Services
155	Action Adventure		75%	155	Metro Training Services (MTS)
156	Aronui Technical Training Centre		75%	156	Gestalt Institute of NZ
157	The Hairdressing Academy & Col of Beauty		75%	157	The Professional Bar & Restau
158	Whitireia New Zealand Limited		74%	158	CPS Training
159	Pacific Training Institute (PTI)		74%	159	Catholic Institute of Aotearoa
160	Workforce Development Limited		73%	160	Whitireia New Zealand Limited
161	Alphacrucis Limited		73%	161	Mara Marketing Limited
162	Premier Hairdressing Academy		73%	162	The Hairdressing Academy &
163	Elite Int School Of Beauty Therapy		73%	163	Advanced Training Academy L
164	Harrington\Vaughan Academy of Hairdress		72%	164	Advance Training Centres
165	Elliott Hairdressing Training Centre Ltd		72%	165	Aperfield Montessori Trust
166	G & H Training		72%	166	The NZ School of Travel & Tou
167	New Zealand School of Education Limited		71%	167	North Shore International Acad
168	The Professional Bar & Restaurant School		71%	168	BEST Pacific Institute of Education



This measure shows the proportion of students in a given year who complete a qualification.

Modian: 82%

5%			Median:	82%
7%	148	Rapu Ki Rua Institute		68%
7%	149	Elite Int School Of Beauty Therapy		66%
6%	150	Action Adventure		66%
6%	151	National College of Security Personnel		66%
6%	152	Anamata PTE - Whakatane		65%
6%	153	Crown Institute of Studies		65%
6%	154	Fairview Educational Services Limited		65%
5%	155	Metro Training Services (MTS)		65%
5%	156	Gestalt Institute of NZ		63%
5%	157	The Professional Bar & Restaurant School		62%
4%	158	CPS Training		62%
4%	159	Catholic Institute of Aotearoa NZ		62%
3%	160	Whitireia New Zealand Limited		61%
3%	161	Mara Marketing Limited		61%
3%	162	The Hairdressing Academy & Col of Beauty		58%
3%	163	Advanced Training Academy Limited		58%
2%	164	Advance Training Centres		57%
2%	165	Aperfield Montessori Trust		54%
2%	166	The NZ School of Travel & Tourism		54%
1%	167	North Shore International Academy (NSIA)		53%
1%	168	BEST Pacific Institute of Education Ltd		52%

Organisation Type: Private Training Establishment Year: 2012



This measure shows the proportion of students in a given year who progress to study at a higher level after completing a qualification at levels 1 - 4.

Median: 23%



This measure shows the proportion of students in a given year that complete a qualification or re-enrol at the same tertiary education organisation in the following year.

Modian: 77%

		Median:	11%
148	Quantum Education Group Limited		65%
149	English Teaching College		65%
150	The Learning Connexion Limited		65%
151	Aronui Technical Training Centre		64%
152	Fairview Educational Services Limited		64%
153	Taranaki Educare		64%
154	Advanced Training Academy Limited		63%
155	The Hairdressing Academy & Col of Beauty		63%
156	Sue's Computer Training Company		63%
157	Tectra Limited		63%
158	Workforce Development Limited		61%
159	Metro Training Services (MTS)		61%
160	South Pacific College of Natural Medicin		61%
161	The Professional Bar & Restaurant School		60%
162	Bay of Plenty College of Homeopathy Ltd		59%
163	Mara Marketing Limited		59%
164	Stotts Correspondence Education Ltd		58%
165	Te Roopu A Iwi o Te Arawa		58%
166	Crown Institute of Studies		58%
167	NZ College of Massage		57%
168	CPS Training		57%



NZ College of Early Childhood Education

Successful Completion of Courses



Completion of Qualifications

This measure shows the proportion of courses in a given year that are successfully completed.

		Median:	85%		
169	International Aviation Academy of NZ Ltd		71%	169	Lotus Holistic Centre
170	BEST Pacific Institute of Education Ltd		71%	170	Plant & Food Research
171	Training For You Limited		70%	170	Te Kura Motuhake o Te Ataarangi Inc
172	Raffles College of Design and Commerce		69%	172	Pacific Training Institute (PTI)
173	Agribusiness Training Limited		68%	173	Adventure Education
174	Lotus Holistic Centre		67%	174	Te Ata Hou Trust
175	Adventure Education		67%	175	Nelson Technical Institute Ltd
176	Ecumenical Board of Theological Studies		67%	176	PEI
177	The Sir Edmund Hillary Outdoor Pursuits		66%	177	Success Maker Education Centre
178	The NZ School of Travel & Tourism		66%	178	ICL Business School
179	Advanced Training Academy Limited		65%	179	Queens Academic Group Limited
180	Naturopathic College of New Zealand		64%	180	Naturopathic College of New Zealand
181	Maata Waka Enterprises		64%	181	North Shore Language School
182	Te Kohanga Reo National Trust Board		63%	182	Agribusiness Training Limited
183	Workbase		62%	183	Computer Power (NZ) Ltd (Spherion)
184	EastBay Rural Education Activities Inc.		62%	184	Alphacrucis Limited
185	Mara Marketing Limited		61%	185	Te Whare Wananga O Te Pihopatanga
186	Gestalt Institute of NZ		61%	186	Community Colleges New Zealand Ltd
187	Advance Training Centres		59%	187	Ardmore Flying School
188	Stotts Correspondence Education Ltd		50%	188	Ellipse Institute
189	KAAT Trust		50%	189	Stotts Correspondence Education Ltd



This measure shows the proportion of students in a given year who complete a qualification.

%			Median:	82%
%	169	Lotus Holistic Centre		50%
%	170	Plant & Food Research		50%
%	170	Te Kura Motuhake o Te Ataarangi Inc		50%
%	172	Pacific Training Institute (PTI)		50%
%	173	Adventure Education		49%
%	174	Te Ata Hou Trust		44%
%	175	Nelson Technical Institute Ltd		44%
%	176	PEI		42%
%	177	Success Maker Education Centre		41%
i%	178	ICL Business School		40%
%	179	Queens Academic Group Limited		39%
%	180	Naturopathic College of New Zealand		37%
%	181	North Shore Language School		37%
%	182	Agribusiness Training Limited		34%
!%	183	Computer Power (NZ) Ltd (Spherion)		34%
!%	184	Alphacrucis Limited		33%
%	185	Te Whare Wananga O Te Pihopatanga		29%
%	186	Community Colleges New Zealand Ltd		27%
1%	187	Ardmore Flying School		26%
%	188	Ellipse Institute		21%

Organisation Type: Private Training Establishment Year: 2012



This measure shows the proportion of students in a given year who progress to study at a higher level after completing a qualification at levels 1 - 4.

Median: 23%



This measure shows the proportion of students in a given year that complete a qualification or re-enrol at the same tertiary education organisation in the following year.

		Median:	77%
169	Royal Business College Limited		56%
170	Airways Training Centre		56%
171	Aromaflex Academy		55%
172	Alphacrucis Limited		54%
172	Te Whare Wananga O Te Pihopatanga		54%
174	East Auckland Performing Arts Limited		54%
175	Nelson Technical Institute Ltd		53%
176	Catholic Institute of Aotearoa NZ		53%
177	Adventure Education		52%
178	The NZ School of Travel & Tourism		52%
179	Computer Power (NZ) Ltd (Spherion)		51%
180	ICL Business School		50%
180	Success Maker Education Centre		50%
182	Ellipse Institute		49%
183	Aperfield Montessori Trust		48%
184	NZ School of Food and Wine Ltd		47%
185	Agribusiness Training Limited		47%
186	Occupational Safety Management (NZ) Ltd		45%
187	Naturopathic College of New Zealand		42%
188	Learning Post Ltd		41%
189	Ecumenical Board of Theological Studies		39%

Disclaimer: The results in this report are generated from data submitted by Tertiary Education Organisations. While efforts have been made to verify the information, the Tertiary Education Commission does not attest to the accuracy or completeness of the results.

17%



NZ College of Early Childhood Education

Madian, 050/

Successful Completion of Courses



Completion of Qualifications

This measure shows the proportion of courses in a given year that are successfully completed.

		wedian:	85%	
190	Computer Power (NZ) Ltd (Spherion)		46%	1
191	PEI		46%	1
192	Te Ata Hou Trust		44%	1
193	Te Whare Wananga O Te Pihopatanga		44%	1
194	Community Colleges New Zealand Ltd		30%	1
195	Ellipse Institute		24%	1
196	Chubb Training Solutions		7%	1
197	Plant & Food Research		0%	1

This measure shows the proportion of students in a given year who complete a qualification.

0		Media	ın:	82%	
6	190	Framework Solutions Limited		17%	
6	191	Taranaki Educare		10%	
6	192	New Zealand Playcentre Federation Inc		2%	
6	193	Chubb Training Solutions		0%	
6	193	Ecumenical Board of Theological Studies		0%	
6	193	International Aviation Academy of NZ Ltd		0%	
6	193	KAAT Trust		0%	
6	193	Learning Post Ltd			
	193	Workbase		0%	

Organisation Type: **Private Training Establishment** Year: **2012**



This measure shows the proportion of students in a given year who progress to study at a higher level after completing a qualification at levels 1 - 4.

Median: 23%



This measure shows the proportion of students in a given year that complete a qualification or re-enrol at the same tertiary education organisation in the following year.

	N	ledian:	77%
190	PEI		32%
191	Framework Solutions Limited		31%
192	Plant & Food Research		30%
193	Literacy Aotearoa		28%
194	Chubb Training Solutions		23%
195	New Zealand Playcentre Federation Inc		19%
196	Avatar Institute of Learning		11%
197	Fashion and Faces International		11%
198	Workbase		9%
199	KAAT Trust		0%