

The Private Training Establishment sector




Level 1-2 68% Level 3-4 80% Level 5-6 81% Level 7-8 86%

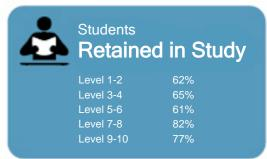
This measure shows the proportion of courses in a given year that are successfully completed.



This measure shows the proportion of students in a given year who complete a qualification.



This measure shows the proportion of students in a given year who progress to study at a higher level after completing a qualification at levels 1 - 4.



This measure shows the proportion of students in a given year that complete a qualification or re-enrol at the same tertiary education organisation in the following year.

About the Private Training Establishment sector Government expectations of the Private Training Establishment sector

In 2012 the TEC funded 197 Private Training Establishments (PTEs) through its Student Achievement Component fund.

The size and characteristics of PTEs vary. Smaller specialised PTEs may offer a single qualification for fewer than 20 equivalent full-time students (EFTS). The largest PTEs may offer a range of qualifications to over a thousand EFTS. For these reasons comparing PTEs may be difficult.

The government expects PTEs to:

- Enable students to complete high-quality qualifications that lead to employment or higher-level education
- Deliver tailored learning opportunities, such as marae and iwi-based provision and Pasifika learning environments and training
- Provide specialised qualifications and training

Tertiary Education Strategy

The Tertiary Education Strategy calls for better performance from the tertiary education sector as well as raising achievement for all learners under 25, and for Māori and Pasifika learners.

Context

Year: 2012

Number of students in total: 48,441

Number of equivalent full- time student places: 27,441

Student ethnicity* Level of study Level 1-2 European 55% 1% Maori 28% Level 3-4 48% Pacific 17% Level 5-6 32% Asian Level 7-8 18% Other Level 9-10 0%

*Total may exceed 100% as some students identify with more than one ethnicity.

Disclaimer: The results in this report are generated from data submitted by Tertiary Education Organisations. While efforts have been made to verify the information, the Tertiary Education Commission does not attest to the accuracy or completeness of the results.

Report Version: 1
Asset ID: M0001v01





Premier Hairdressing Academy


Organisation Type: Private Training Establishment Year: 2012




This measure shows the proportion of courses in a given year that are successfully completed.



This measure shows the proportion of students in a given year who complete a qualification.



This measure shows the proportion of students in a given year who progress to study at a higher level after completing a qualification at levels 1 - 4.



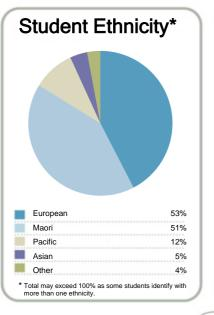
This measure shows the proportion of students in a given year that complete a qualification or re-enrol at the same tertiary education organisation in the following year.

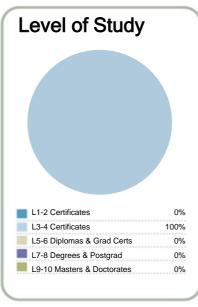
Context

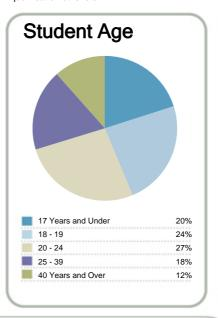
EFTS*: 164 Students: 266

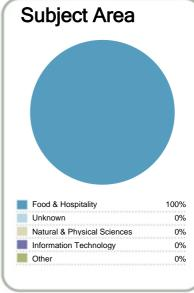
Further information about student characteristics may be available on the organisation's website.

* Number of equivalent full time students











Contacts

Drive Pukete **HAMILTON 3200** New Zealand 07 849 9986

http://www.hairdressing.org.nz

Disclaimer: The results in this report are generated from data submitted by Tertiary Education Organisations. While efforts have been made to verify the information, the Tertiary Education Commission does not attest to the accuracy or completeness of the results





Premier Hairdressing Academy

Organisation Type: **Private Training Establishment** Year: **2012**



This measure shows the proportion of courses in a given year that are successfully completed.



Completion of **Qualifications**

This measure shows the proportion of students in a given year who complete a qualification.



Student Progresssion to Higher Level Study

This measure shows the proportion of students in a given year who progress to study at a higher level after completing a qualification at levels 1 - 4.



This measure shows the proportion of students in a given year that complete a qualification or re-enrol at the same tertiary education organisation in the following year.

								quai	inoation at lovoid 1 1.			out	loation organication in the fellowing year.		
	Medi	lian:	85%			Median:	82%		M	/ledian:	23%			Median:	77%
1	ICL Business School		100%	1	Air Hawke's Bay Ltd		100%	1	Hungry Creek Art and Crafts School		100%	1	EDENZ Colleges Ltd		100%
1	Manaakitanga Aotearoa Charitable Trust		100%	1	AIS St Helens		100%	2	NZ School of Outdoor Studies Limited		89%	1	Evolution School of Holistic Therapies		100%
1	Occupational Safety Management (NZ) Ltd		100%	1	AMES Training and Resource Centre Ltd		100%	3	Yoobee School of Design.		81%	1	Manaakitanga Aotearoa Charitable Trust		100%
1	Royal Business College Limited		100%	1	Animation College New Zealand Limited		100%	4	Peter Minturn (NZ) Goldsmith School		70%	1	North Shore Language School		100%
1	Techtorium NZ Institute of IT Ltd		100%	1	Aromaflex Academy		100%	5	Manaakitanga Aotearoa Charitable Trust		69%	1	NZ School of Outdoor Studies Limited		100%
1	The Film School		100%	1	Carey Baptist College		100%	6	Kyrewood Equestrian Centre Limited		67%	1	Peter Minturn (NZ) Goldsmith School		100%
7	Good Shepherd College - Te Hepara Pai		99%	1	College of Law NZ		100%	6	New Zealand College of Chinese Medicine		67%	1	Solomon Group		100%
8	Ardmore Flying School		99%	1	Eastwest Coll of Intercultural Studies		100%	6	Whitecliffe College of Arts and Design		67%	8	Elliott Hairdressing Training Centre Ltd		99%
9	Waikato Institute of Education		98%	1	EDENZ Colleges Ltd		100%	9	Raffles College of Design and Commerce		64%	9	Mr Barber Training Centre		97%
10	North Shore Language School		98%	1	English Teaching College		100%	10	Faith Bible College		64%	10	College of Law NZ		97%
11	Air Hawke's Bay Ltd		98%	1	Hungry Creek Art and Crafts School		100%	10	The Sir Edmund Hillary Outdoor Pursuits		64%	11	Institute of Professional Legal Studies		97%
12	New Zealand College of Chiropractic		98%	1	International College of Camille		100%	12	Martin-Hautus		63%	12	Te Wananga Whare Tapere O Takitimu		97%
13	NZ School of Outdoor Studies Limited		97%	1	Manaakitanga Aotearoa Charitable Trust		100%	12	Palmerston North School of Design Ltd		63%	13	New Zealand College of Chiropractic		96%
14	Literacy Aotearoa		96%	1	New Zealand College of Chiropractic		100%	14	Tipu Ora		60%	14	Pathways Bible and Mission College		95%
15	Peter Minturn (NZ) Goldsmith School		96%	1	New Zealand Management Academies		100%	15	The Learning Connexion Limited		59%	14	The Sir Edmund Hillary Outdoor Pursuits		95%
16	HLC		96%	1	New Zealand Tertiary College Limited		100%	16	Action Adventure		54%	16	NZ Inst of Electrolysis & Beauty Therapy		94%
17	Alpha Training Centre		96%	1	NZ College of Massage		100%	17	New Zealand Career College Ltd		52%	17	Ardmore Flying School		93%
18	South Pacific Bible College		96%	1	NZ School of Acupuncture & TCM		100%	18	New Zealand Management Academies		52%	17	Trinity Methodist Theological College		93%
19	Pacific Int Hotel Management School Ltd		95%	1	Quantum Education Group ES Ltd		100%	19	Alphacrucis Limited		50%	19	New Zealand School of Radio Limited		92%
20	The Hairdressing College		95%	1	Quantum Education Group QT Limited		100%	19	Pacific Training Institute (PTI)		50%	20	Academy of Diving Trust		92%
21	Quantum Education Group ES Ltd		95%	1	South Pacific College of Natural Medicin		100%	21	Rapu Ki Rua Institute		47%	21	The Hairdressing College		91%

Disclaimer: The results in this report are generated from data submitted by Tertiary Education Organisations. While efforts have been made to verify the information, the Tertiary Education Commission does not attest to the accuracy or completeness of the results.

Cutoff Type: Closed Date Effective: 22 June, 2013 Date/Time Created: 09/07/2013 - 16:16

Report Name: TEC-008473-2012-G001-Educational_Performance_Indicators-20130622_closed.pdf
Report Version: 2
Asset ID: M0004v02





Premier Hairdressing Academy

Organisation Type: Private Training Establishment Year: 2012



This measure shows the proportion of courses in a given year that are successfully completed.



Completion of Qualifications

This measure shows the proportion of students in a given year who complete a qualification.



This measure shows the proportion of students in a given year who progress to study at a higher level after completing a



This measure shows the proportion of students in a given year that complete a qualification or re-enrol at the same tertiary

lilal	are successfully completed.			, and the second			qualif	ication at levels 1 - 4.	, 5		edu	ication organisation in the following year.	,	
	Medi	ian: 85	%		Median:	82%			Median:	23%			Median:	77%
22	EDENZ Colleges Ltd	95	%	1 Te Tari Puna Ora O Aotearoa/NZ Childcare	1	00%	22	The College of Future Learning NZ Ltd		47%	22	New Zealand Training Centre		91%
23	Travel Careers & Training Limited	94	%	1 Te Wananga Whare Tapere O Takitimu	1	00%	23	Ministry Training College of NZ		46%	23	Queenstown Resort College		90%
24	Mr Barber Training Centre	94	%	1 The Learning Connexion Limited	1	00%	24	Computer Power (NZ) Ltd (Spherion)		44%	24	Porse ECE Training (NZ) Limited		90%
25	South Seas Film & Television School Ltd	94	%	1 Wellpark College	1	00%	24	Naturopathic College of New Zealand		44%	25	Te Tari Puna Ora O Aotearoa/NZ Childcare		90%
26	Waikato School of Hairdressing Limited	93	%	1 Whitecliffe College of Arts and Design	1	00%	26	Ellipse Institute		44%	26	The Film School		90%
27	Vineyard College	93	% :	7 Tectra Limited		98%	27	Design and Arts College of NZ Ltd		44%	27	Rangi Ruru Early Childhood College		89%
28	Tectra Limited	93	% :	28 The Film School		98%	28	Waikato School of Hairdressing Limited		43%	28	Faith Bible College		89%
29	Institute of Professional Legal Studies	93	% :	29 Airways Training Centre		98%	29	Excel Ministries - Performing Arts		43%	28	Lifeway College		89%
30	Quantum Education Group QT Limited	93	% :	80 Kyrewood Equestrian Centre Limited		97%	30	Te Roopu A Iwi o Te Arawa		43%	30	Whitireia New Zealand Limited		89%
31	Sir George Seymour College	93	% :	Techtorium NZ Institute of IT Ltd		97%	31	Sir George Seymour College		42%	31	Sir George Seymour College		88%
32	School of Business Ltd	93	% :	32 Vineyard College		97%	32	The NZ School of Travel & Tourism		42%	32	The College of Future Learning NZ Ltd		88%
33	Faith Bible College	93	% :	33 Laidlaw College Incorporated		97%	33	The Hairdressing College		41%	33	AMES Training and Resource Centre Ltd		87%
34	Blueprint for Learning	93	% :	NZ School of Outdoor Studies Limited		97%	34	Workforce Development Limited		41%	34	Hair to Train		87%
35	Kyrewood Equestrian Centre Limited	93	% :	Waikato Institute for Leisure and Sport		96%	35	International Travel College of NZ		41%	35	Animation College New Zealand Limited		87%
36	Evolution School of Holistic Therapies	93	% :	Polyethnic Institute of Studies		96%	36	New Zealand Tertiary College Limited		40%	36	People Potential Limited		86%
37	Construction Trade Training Unit	93	% :	The College of Future Learning NZ Ltd		96%	37	The Cut Above Academy Limited		39%	37	MSL Training Ltd		86%
38	Martin-Hautus	92	% :	88 HLC		96%	38	New Zealand Welding School		39%	38	New Zealand Tertiary College Limited		86%
39	NZ Inst of Electrolysis & Beauty Therapy	92	% :	9 Quantum Education Group Limited		95%	39	Academy Group (NZ) Limited		38%	39	Blueprint for Learning		86%
40	Servilles Academy Limited	92	% 4	Academy of Diving Trust		95%	40	Te Wananga Takiura		37%	40	Travel Careers & Training Limited		86%
41	Lifeway College	92	% 4	11 Sir George Seymour College		95%	41	Mara Marketing Limited		35%	41	South Seas Film & Television School Ltd		85%
42	New Zealand Training Centre	91	%	12 Travel Careers & Training Limited		95%	42	Servilles Academy Limited		35%	42	New Zealand College of Chinese Medicine		85%

Disclaimer: The results in this report are generated from data submitted by Tertiary Education Organisations. While efforts have been made to verify the information, the Tertiary Education Commission does not attest to the accuracy or completeness of the results.





Premier Hairdressing Academy

Organisation Type: Private Training Establishment Year: 2012



This measure shows the proportion of courses in a given year that are successfully completed.



Completion of Qualifications

This measure shows the proportion of students in a given year who complete a qualification.



This measure shows the proportion of students in a given year who progress to study at a higher level after completing a



This measure shows the proportion of students in a given year that complete a qualification or re-enrol at the same tertiary

	•						qualif	fication at levels 1 - 4.			edu	ication organisation in the following ye
	Media	n: 85%		r	Median:	82%			Median:	23%		
43	Alphacrucis International College	91%	43	Occupational Safety Management (NZ) Ltd		95%	43	Institute of Applied Learning Limited		35%	43	Carey Baptist College
44	Target Education	91%	44	Ministry Training College of NZ		94%	44	Hair to Train		35%	44	Ashton Warner Nanny Academy
45	Eastwest Coll of Intercultural Studies	91%	45	East Auckland Performing Arts Limited		93%	45	Travel Careers & Training Limited		34%	45	Excel Ministries - Performing Arts
46	Toi Whakaari: NZ Drama School	91%	46	Maata Waka Enterprises		93%	46	Praxis		33%	46	Mahurangi Technical Institute
47	South Pacific College of Natural Medicin	91%	47	Taruna College		93%	46	Te Kura Motuhake o Te Ataarangi Inc		33%	47	Bethlehem Institute Limited
48	Te Wananga Takiura	91%	48	Mr Barber Training Centre		93%	48	Ashton Warner Nanny Academy		31%	48	International College of Camille
49	Trinity Methodist Theological College	90%	49	South Seas Film & Television School Ltd		93%	48	Fairview Educational Services Limited		31%	49	Servilles Academy Limited
50	Queenstown Resort College	90%	50	School of Business Ltd		93%	50	Adventure Education		31%	50	Techtorium NZ Institute of IT Ltd
51	New Zealand College of Chinese Medicine	90%	51	Peter Minturn (NZ) Goldsmith School		93%	51	BEST Pacific Institute of Education Ltd		31%	51	ACE Training Limited
52	Taranaki Educare	90%	52	Blueprint for Learning		93%	52	Tectra Limited		31%	51	EastBay Rural Education Activities Inc.
53	Polyethnic Institute of Studies	90%	53	Target Education		91%	53	NZ Institute of Education 2007 Limited		30%	51	ІТТІ
54	Porse ECE Training (NZ) Limited	90%	54	Evolution School of Holistic Therapies		91%	54	Academy of Diving Trust		29%	51	Kyrewood Equestrian Centre Limited
55	MSL Training Ltd	90%	55	Institute of Professional Legal Studies		91%	55	New Zealand Inst of Fashion Tech Ltd		29%	51	Pacific Int Hotel Management School Ltd
56	Academy of Diving Trust	90%	56	NZ Inst of Electrolysis & Beauty Therapy		91%	56	ATC New Zealand		29%	51	Praxis
57	Air New Zealand Aviation Institute	89%	57	ATC New Zealand		91%	56	Crown Institute of Studies		29%	51	South Pacific Bible College
58	New Zealand School of Radio Limited	89%	58	Academy Group (NZ) Limited		90%	56	Success Maker Education Centre		29%	51	Toi Whakaari: NZ Drama School
59	Bethlehem Institute Limited	89%	59	MSL Training Ltd		90%	59	Auckland City Training School		28%	59	Te Wananga Takiura
60	NZ College of Early Childhood Education	89%	60	Construction Trade Training Unit		90%	60	Quantum Education Group ES Ltd		27%	60	Yoobee School of Design.
61	Rangi Ruru Early Childhood College	89%	61	Mahurangi Technical Institute		89%	61	Advance Training Centres		26%	61	AMS Group Training
62	New Zealand Management Academies	89%	62	New Zealand School of Education Limited		89%	62	Lifeway College		26%	62	Ag Challenge Limited
63	Whitecliffe College of Arts and Design	89%	63	New Zealand School of Radio Limited		89%	63	Vineyard College		25%	63	Eastwest Coll of Intercultural Studies

Median: 77% 84% 84% 84% 84% 83% 83% 83% 83% 83% 83% 83%

Disclaimer: The results in this report are generated from data submitted by Tertiary Education Organisations. While efforts have been made to verify the information, the Tertiary Education Commission does not attest to the accuracy or completeness of the results.

Cutoff Type: Closed Date Effective: 22 June, 2013 Date/Time Created: 09/07/2013 - 16:16

Report Version: 2 Asset ID: M0004v02





Premier Hairdressing Academy

Organisation Type: **Private Training Establishment** Year: **2012**



This measure shows the proportion of courses in a given year that are successfully completed.



Completion of **Qualifications**

This measure shows the proportion of students in a given year who complete a qualification.



This measure shows the proportion of students in a given year who progress to study at a higher level after completing a qualification at levels 1 - 4.



This measure shows the proportion of students in a given year that complete a qualification or re-enrol at the same tertiary education organisation in the following year.

tilat	are successfully completed.			·			quali	ification at levels 1 - 4.	Ü		edu	cation organisation in the following year.	,	
	Media	n: 85%			Median:	82%			Median:	23%			Median:	77%
64	Quantum Education Group Limited	89%	64	Servilles Academy Limited		89%	64	Harrington\Vaughan Academy of Hairdress		25%	64	Palmerston North School of Design Ltd		83%
65	New Zealand Tertiary College Limited	89%	65	Porse ECE Training (NZ) Limited		89%	65	New Zealand Institute of Sport		25%	65	The National School of Aesthetics		82%
66	Tipu Ora	89%	66	Elliott Hairdressing Training Centre Ltd		89%	66	The Hairdressing Academy & Col of Beauty		25%	66	Polyethnic Institute of Studies		82%
67	Praxis	89%	67	Faith Bible College		89%	67	Quantum Education Group Limited		25%	67	Waikato School of Hairdressing Limited		82%
68	Taratahi Agricultural Training Centre	89%	68	The Cut Above Academy Limited		88%	68	MSL Training Ltd		24%	68	Ministry Training College of NZ		82%
69	Media Design School Limited	88%	69	Toi Whakaari: NZ Drama School		87%	69	Corporate Academy Group		24%	69	Gestalt Institute of NZ		82%
70	Carey Baptist College	88%	70	International Pacific College NZ		87%	69	ITTI		24%	70	Anamata PTE - Whakatane		82%
71	North Shore International Academy (NSIA)	88%	71	Bethlehem Institute Limited		87%	71	DAS International Academy		23%	71	Waikato Institute of Education		82%
72	Wellington Nannies College Limited	88%	72	AMS Group Training		87%	72	Advanced Training Academy Limited		23%	72	Alpha Training Centre		81%
73	English Teaching College	88%	73	Palmerston North School of Design Ltd		86%	72	Land Based Training Limited		23%	73	NZ School of Acupuncture & TCM		81%
74	Academy Group (NZ) Limited	88%	74	Waikato School of Hairdressing Limited		86%	74	Training For You Limited		23%	74	AIS St Helens		81%
75	Te Tari Puna Ora O Aotearoa/NZ Childcare	88%	75	Training For You Limited		85%	75	Elliott Hairdressing Training Centre Ltd		23%	75	Advance Training Centres		81%
76	Ministry Training College of NZ	88%	76	Hair to Train		85%	76	PEI		22%	76	Whitecliffe College of Arts and Design		81%
77	The National School of Aesthetics	87%	77	NZ Graduate School of Education Limited		85%	77	Taranaki Educare		22%	77	International Pacific College NZ		81%
78	New Zealand Inst of Fashion Tech Ltd	87%	78	Alpha Training Centre		85%	77	Waikato Institute of Education		22%	78	Media Design School Limited		81%
79	Ashton Warner Nanny Academy	87%	78	Solomon Group		85%	79	Metro Training Services (MTS)		21%	79	Corporate Academy Group		80%
80	New Zealand Career College Ltd	87%	80	Wellcare Education Limited		84%	80	Anamata PTE - Whakatane		20%	80	The Cut Above Academy Limited		80%
81	The Cut Above Academy Limited	87%	81	NZ School of Food and Wine Ltd		84%	80	Aronui Technical Training Centre		20%	81	Wellpark College		80%
82	NZ Graduate School of Education Limited	86%	82	Taratahi Agricultural Training Centre		84%	80	Te Ata Hou Trust		20%	82	NZ Institute of Education 2007 Limited		80%
83	NZ School of Acupuncture & TCM	86%	83	Tipu Ora		84%	83	The Professional Bar & Restaurant School		19%	83	Tipu Ora		80%
84	Taruna College	86%	84	Avonmore Tertiary Institute		84%	84	Evolution School of Holistic Therapies		19%	84	North Shore International Academy (NSIA)		80%

Disclaimer: The results in this report are generated from data submitted by Tertiary Education Organisations. While efforts have been made to verify the information, the Tertiary Education Commission does not attest to the accuracy or completeness of the results.

Cutoff Type: Closed Date Effective: 22 June, 2013 Date/Time Created: 09/07/2013 - 16:16

Report Version: 2
Asset ID: M0004v02





Premier Hairdressing Academy

85%

105 Queenstown Resort College

Organisation Type: Private Training Establishment Year: 2012



Completion of Qualifications

This measure shows the proportion of students in a given year who complete a qualification.



This measure shows the proportion of students in a given year who progress to study at a higher level after completing a qualification at levels 1 - 4.



This measure shows the proportion of students in a given year that complete a qualification or re-enrol at the same tertiary education organisation in the following year.

that	are successfully completed.	-
	Median	: 85%
85	Auckland City Training School	86%
86	Laidlaw College Incorporated	86%
87	Pathways Bible and Mission College	86%
88	Turanga Ararau	86%
89	International College of Camille	86%
90	Te Roopu A Iwi o Te Arawa	86%
91	International Travel College of NZ	85%
92	Ag Challenge Limited	85%
93	Aperfield Montessori Trust	85%
94	National College of Security Personnel	85%
95	Onsite Education	85%
96	AIS St Helens	85%
97	Land Based Training Limited	85%
98	Waikato Institute for Leisure and Sport	85%
99	Animation College New Zealand Limited	85%
100	New Zealand Institute of Sport	85%
101	The Learning Connexion Limited	85%

102 Catholic Institute of Aotearoa NZ

Solomon Group 104 Wellpark College 105 Yoobee School of Design

This measure shows the proportion of courses in a given year

ò			Median:	82%
	85	The Sir Edmund Hillary Outdoor Pursuits		83%
5	86	Ashton Warner Nanny Academy		83%
	87	Yoobee School of Design.		83%
5	88	International Travel College of NZ		83%
5	89	Land Based Training Limited		83%
5	90	Air New Zealand Aviation Institute		82%
5	91	SAE Institute		82%
·	92	The Hairdressing College		82%
·	93	Rangi Ruru Early Childhood College		82%
·	94	People Potential Limited		82%
	95	Te Roopu A Iwi o Te Arawa		82%
•	96	Excel Ministries - Performing Arts		82%
•	97	Corporate Academy Group		82%
•	98	The National School of Aesthetics		82%
•	99	New Zealand Inst of Fashion Tech Ltd		82%
•	100	Lifeway College		81%
5	101	South Pacific Bible College		81%
5	102	Wellington Nannies College Limited		81%
	103	ІТТІ		80%
5	104	New Zealand Institute of Sport		80%

		Median:	23%
85	Onsite Education		18%
86	Learning Post Ltd		18%
87	Taratahi Agricultural Training Centre		18%
88	New Zealand School of Radio Limited		17%
89	Quantum Education Group QT Limited		17%
90	AIS St Helens		17%
90	Nelson Technical Institute Ltd		17%
90	School of Business Ltd		17%
90	Solomon Group		17%
94	Stotts Correspondence Education Ltd		16%
95	Alphacrucis International College		15%
95	Turanga Ararau		15%
97	Agriculture New Zealand		15%
98	EDENZ Colleges Ltd		15%
99	Samala Robinson Academy Ltd		15%
100	Netcor Campus (NZ Education & Tourism)		14%
100	Te Kohanga Reo National Trust Board		14%
102	International College of Camille		14%
103	NZ School of Food and Wine Ltd		13%
103	Trade Education Limited		13%
105	Air New Zealand Aviation Institute		13%

	Medi	an:	77%
85	Harrington\Vaughan Academy of Hairdress		80%
85	Pacific Training Institute (PTI)		80%
85	Patricks School of Hairdressing Limited		80%
88	Premier Hairdressing Academy		80%
89	BEST Pacific Institute of Education Ltd		80%
90	Land Based Training Limited		79%
91	Vineyard College		79%
92	Wellington Nannies College Limited		79%
93	NZ Graduate School of Education Limited		79%
94	Quantum Education Group QT Limited		78%
95	New Zealand Institute of Sport		78%
96	Good Shepherd College - Te Hepara Pai		78%
96	Rapu Ki Rua Institute		78%
98	Taruna College		77%
99	Alphacrucis International College		77%
100	HLC		77%
101	Air New Zealand Aviation Institute		77%
102	New Zealand Career College Ltd		76%
103	Samala Robinson Academy Ltd		76%
104	Auckland Hotel & Chefs Training School		76%
105	Academy Group (NZ) Limited		76%

Disclaimer: The results in this report are generated from data submitted by Tertiary Education Organisations. While efforts have been made to verify the information, the Tertiary Education Commission does not attest to the accuracy or completeness of the results

Report Name: TEC-008473-2012-G001-Educational Performance Indicators-20130622 closed.pdf Page Title: Educational Performance & Contextual Information Report Version: 2 Asset ID: M0004v02 Date/Time Created: 09/07/2013 - 16:16





Premier Hairdressing Academy

Organisation Type: Private Training Establishment Year: 2012



This measure shows the proportion of courses in a given year that are successfully completed.



Completion of Qualifications

This measure shows the proportion of students in a given year who complete a qualification.



This measure shows the proportion of students in a given year who progress to study at a higher level after completing a



This measure shows the proportion of students in a given year that complete a qualification or re-enrol at the same tertiary

เทลเ	are successfully completed.			complete a quamication				fication at levels 1 - 4.			ication organisation in the following year.	,
	Median:	85%		M	/ledian:	82%		Median:	23%		Mediar	n: 77%
106	CPS Training	84%	106	Pathways Bible and Mission College		80%	106	Waikato Institute for Leisure and Sport	13%	106	Waikato Institute for Leisure and Sport	76%
107	Hungry Creek Art and Crafts School	84%	107	Harrington\Vaughan Academy of Hairdress		80%	107	Avonmore Tertiary Institute	12%	107	Hungry Creek Art and Crafts School	76%
108	International Pacific College NZ	84%	108	NZ College of Early Childhood Education		79%	108	Auckland Hotel & Chefs Training School	11%	108	New Zealand Management Academies	75%
109	Excel Ministries - Performing Arts	84%	109	New Zealand Career College Ltd		79%	108	North Shore Language School	11%	109	New Zealand Inst of Fashion Tech Ltd	75%
110	Rapu Ki Rua Institute	84%	110	Netcor Campus (NZ Education & Tourism)		79%	110	English Teaching College	11%	110	Wellcare Education Limited	75%
111	Te Kura Motuhake o Te Ataarangi Inc	83%	111	Turanga Ararau		79%	110	NZ Inst of Electrolysis & Beauty Therapy	11%	111	Auckland City Training School	75%
112	Corporate Academy Group	83%	112	Patricks School of Hairdressing Limited		78%	112	Whitireia New Zealand Limited	11%	111	Target Education	75%
113	Agriculture New Zealand	83%	113	Design and Arts College of NZ Ltd		78%	113	North Shore International Academy (NSIA)	11%	111	Trade Education Limited	75%
114	NZ College of Massage	83%	114	Onsite Education		78%	114	Mr Barber Training Centre	10%	114	International Travel College of NZ	75%
115	People Potential Limited	83%	115	Waikato Institute of Education		77%	115	Community Colleges New Zealand Ltd	10%	115	Laidlaw College Incorporated	75%
116	Mahurangi Technical Institute	83%	116	Trinity Methodist Theological College		77%	116	Framework Solutions Limited	9%	116	Design and Arts College of NZ Ltd	74%
117	AMES Training and Resource Centre Ltd	83%	117	Good Shepherd College - Te Hepara Pai		76%	117	Occupational Safety Management (NZ) Ltd	8%	117	National College of Security Personnel	73%
118	Anamata PTE - Whakatane	82%	118	Workforce Development Limited		76%	118	Chubb Training Solutions	8%	118	Institute of Applied Learning Limited	73%
119	New Zealand Skydiving School Ltd	82%	119	New Zealand Welding School		76%	119	Blueprint for Learning	7%	119	Agriculture New Zealand	72%
120	ITTI	82%	120	Agriculture New Zealand		76%	120	Porse ECE Training (NZ) Limited	7%	120	Construction Trade Training Unit	72%
121	Palmerston North School of Design Ltd	82%	121	Te Wananga Takiura		75%	121	Elite Int School Of Beauty Therapy	7%	121	Turanga Ararau	72%
122	SAE Institute	82%	122	Bay of Plenty College of Homeopathy Ltd		75%	122	EastBay Rural Education Activities Inc.	7%	122	DAS International Academy	72%
123	Aromaflex Academy	82%	123	Premier Hairdressing Academy		75%	123	Wellington Nannies College Limited	7%	123	Quantum Education Group ES Ltd	71%
124	New Zealand Playcentre Federation Inc	82%	124	New Zealand Training Centre		74%	124	Ag Challenge Limited	6%	124	Raffles College of Design and Commerce	71%
125	Trade Education Limited	81%	125	Media Design School Limited		74%	125	Aromaflex Academy	6%	125	Te Ata Hou Trust	70%
126	Samala Robinson Academy Ltd	81%	126	Sue's Computer Training Company		74%	125	Mahurangi Technical Institute	6%	126	New Zealand School of Education Limited	70%

Disclaimer: The results in this report are generated from data submitted by Tertiary Education Organisations. While efforts have been made to verify the information, the Tertiary Education Commission does not attest to the accuracy or completeness of the results

Cutoff Type: Closed Date Effective: 22 June, 2013 Date/Time Created: 09/07/2013 - 16:16

Report Name: TEC-008473-2012-G001-Educational Performance Indicators-20130622 closed.pdf Report Version: 2





Premier Hairdressing Academy

Organisation Type: Private Training Establishment Year: 2012

vel Study



This measure shows the proportion of courses in a given year that are successfully completed.



Completion of Qualifications

This measure shows the proportion of students in a given year who complete a qualification.

	Student Progresssion to
~~	Student Progresssion to Higher Level Student

This measure shows the proportion of students in a given year who progress to study at a higher level after completing a qualification at levels 1 - 4.



This measure shows the proportion of students in a given year that complete a qualification or re-enrol at the same tertiary education organisation in the following year.

		Median:	85%			Median:	82%
127	AMS Group Training		81%	127	Royal Business College Limited		74%
128	Wellcare Education Limited		81%	128	Auckland Hotel & Chefs Training School		74%
129	Crown Institute of Studies		81%	129	Raffles College of Design and Commerce		74%
130	Patricks School of Hairdressing Limited		80%	130	Aronui Technical Training Centre		74%
131	Hair to Train		80%	131	Praxis		73%
132	Metro Training Services (MTS)		80%	132	Samala Robinson Academy Ltd		73%
133	East Auckland Performing Arts Limited		79%	133	Trade Education Limited		72%
134	Netcor Campus (NZ Education & Tourism)		79%	134	Auckland City Training School		72%
135	ATC New Zealand		79%	135	Te Kohanga Reo National Trust Board		71%
136	Airways Training Centre		79%	136	G & H Training		71%
137	New Zealand Welding School		79%	137	Pacific Int Hotel Management School Ltd		71%
138	DAS International Academy		79%	138	Martin-Hautus		71%
139	NZ Institute of Education 2007 Limited		79%	139	NZ Institute of Education 2007 Limited		70%
140	Design and Arts College of NZ Ltd		79%	140	EastBay Rural Education Activities Inc.		70%
141	Avonmore Tertiary Institute		79%	141	New Zealand College of Chinese Medicine		70%
142	Fairview Educational Services Limited		78%	142	New Zealand Skydiving School Ltd		69%
143	College of Law NZ		78%	143	Ag Challenge Limited		69%
144	Framework Solutions Limited		78%	144	DAS International Academy		69%
145	NZ School of Food and Wine Ltd		78%	145	Literacy Aotearoa		69%
146	Nelson Technical Institute Ltd		77%	146	Vet Nurse plus Limited		69%
147	Queens Academic Group Limited		77%	147	Alphacrucis International College		68%

)		Med	dian:	23%
Ď	127	Taruna College		6%
Ď	128	Agribusiness Training Limited		6%
Ď	129	National College of Security Personnel		6%
Ď	130	AMS Group Training		5%
b	131	NZ College of Massage		5%
Ď	132	HLC		5%
b	133	Premier Hairdressing Academy		4%
Ď	134	G & H Training		4%
Ď	135	People Potential Limited		4%
Ď	136	Wellcare Education Limited		2%
b	137	Alpha Training Centre		0%
Ď	137	Avatar Institute of Learning		0%
Ď	137	Carey Baptist College		0%
Ď	137	Construction Trade Training Unit		0%
Ď	137	Fashion and Faces International		0%
Ď	137	Lotus Holistic Centre		0%
b	137	Patricks School of Hairdressing Limited		0%
Ď	137	Plant & Food Research		0%
Ď	137	Polyethnic Institute of Studies		0%
Ď				

eau	cation organisation in the following year.		
		Median:	77%
127	Action Adventure		70%
128	New Zealand Skydiving School Ltd		70%
129	Martin-Hautus		70%
130	Elite Int School Of Beauty Therapy		70%
131	New Zealand Welding School		69%
132	Training For You Limited		69%
133	ATC New Zealand		68%
134	Te Kura Motuhake o Te Ataarangi Inc		68%
135	Onsite Education		68%
136	School of Business Ltd		68%
137	Lotus Holistic Centre		68%
138	Netcor Campus (NZ Education & Tourism)		68%
139	G & H Training		67%
140	SAE Institute		67%
141	Taratahi Agricultural Training Centre		67%
142	Community Colleges New Zealand Ltd		67%
142	Queens Academic Group Limited		67%
144	Maata Waka Enterprises		66%
145	NZ College of Early Childhood Education		66%
146	Te Kohanga Reo National Trust Board		66%
147	Avonmore Tertiary Institute		65%

Disclaimer: The results in this report are generated from data submitted by Tertiary Education Organisations. While efforts have been made to verify the information, the Tertiary Education Commission does not attest to the accuracy or completeness of the results.





Premier Hairdressing Academy

Organisation Type: Private Training Establishment Year: 2012



This measure shows the proportion of courses in a given year that are successfully completed.

148 Sue's Computer Training Company 149 Te Wananga Whare Tapere O Takitimu Success Maker Education Centre The College of Future Learning NZ Ltd Bay of Plenty College of Homeopathy Ltd

Vet Nurse plus Limited 154 Auckland Hotel & Chefs Training School

> The Hairdressing Academy & Col of Beauty Whitireia New Zealand Limited

Pacific Training Institute (PTI) Workforce Development Limited

Premier Hairdressing Academy Elite Int School Of Beauty Therapy Harrington\Vaughan Academy of Hairdress 165 Elliott Hairdressing Training Centre Ltd

167 New Zealand School of Education Limited 168 The Professional Bar & Restaurant School

Action Adventure 156 Aronui Technical Training Centre

161 Alphacrucis Limited

G & H Training

158



Completion of Qualifications

This measure shows the proportion of students in a given year who complete a qualification.

35%			Median:	82%
77%	148	Rapu Ki Rua Institute		68%
77%	149	Elite Int School Of Beauty Therapy		66%
76%	150	Action Adventure		66%
76%	151	National College of Security Personnel		66%
76%	152	Anamata PTE - Whakatane		65%
76%	153	Crown Institute of Studies		65%
76%	154	Fairview Educational Services Limited		65%
75%	155	Metro Training Services (MTS)		65%
75%	156	Gestalt Institute of NZ		63%
75%	157	The Professional Bar & Restaurant School		62%
74%	158	CPS Training		62%
74%	159	Catholic Institute of Aotearoa NZ		62%
73%	160	Whitireia New Zealand Limited		61%
73%	161	Mara Marketing Limited		61%
73%	162	The Hairdressing Academy & Col of Beauty		58%
73%	163	Advanced Training Academy Limited		58%
72%	164	Advance Training Centres		57%
72%	165	Aperfield Montessori Trust		54%
72%	166	The NZ School of Travel & Tourism		54%
71%	167	North Shore International Academy (NSIA)		53%
71%	168	BEST Pacific Institute of Education Ltd		52%



This measure shows the proportion of students in a given year who progress to study at a higher level after completing a qualification at levels 1 - 4.



This measure shows the proportion of students in a given year that complete a qualification or re-enrol at the same tertiary education organisation in the following year.

		Median:	77%
148	Quantum Education Group Limited		65%
149	English Teaching College		65%
150	The Learning Connexion Limited		65%
151	Aronui Technical Training Centre		64%
152	Fairview Educational Services Limited		64%
153	Taranaki Educare		64%
154	Advanced Training Academy Limited		63%
155	The Hairdressing Academy & Col of Beauty		63%
156	Sue's Computer Training Company		63%
157	Tectra Limited		63%
158	Workforce Development Limited		61%
159	Metro Training Services (MTS)		61%
160	South Pacific College of Natural Medicin		61%
161	The Professional Bar & Restaurant School		60%
162	Bay of Plenty College of Homeopathy Ltd		59%
163	Mara Marketing Limited		59%
164	Stotts Correspondence Education Ltd		58%
165	Te Roopu A Iwi o Te Arawa		58%
166	Crown Institute of Studies		58%
167	NZ College of Massage		57%
168	CPS Training		57%

Disclaimer: The results in this report are generated from data submitted by Tertiary Education Organisations. While efforts have been made to verify the information, the Tertiary Education Commission does not attest to the accuracy or completeness of the results

Cutoff Type: Closed Page Title: Educational Performance & Contextual Information Date Effective: 22 June, 2013 Date/Time Created: 09/07/2013 - 16:16

Report Name: TEC-008473-2012-G001-Educational Performance Indicators-20130622 closed.pdf Report Version: 2 Asset ID: M0004v02





Premier Hairdressing Academy

Organisation Type: **Private Training Establishment**Year: 2012



This measure shows the proportion of courses in a given year that are successfully completed.

169 International Aviation Academy of NZ

170 BEST Pacific Institute of Education Ltd

172 Raffles College of Design and Comme

Ecumenical Board of Theological Stud

Advanced Training Academy Limited

Naturopathic College of New Zealand

EastBay Rural Education Activities Inc

Stotts Correspondence Education Ltd

182 Te Kohanga Reo National Trust Board

177 The Sir Edmund Hillary Outdoor Pursu

178 The NZ School of Travel & Tourism

171 Training For You Limited

174 Lotus Holistic Centre

175 Adventure Education

181 Maata Waka Enterprises

Mara Marketing Limited

Advance Training Centres

186 Gestalt Institute of NZ

Workbase

189 KAAT Trust

183

173 Agribusiness Training Limited



Completion of **Qualifications**

This measure shows the proportion of students in a given year who complete a qualification.

	Median:	85%			Median:	82%
Ltd		71%	169	Lotus Holistic Centre		50%
t		71%	170	Plant & Food Research		50%
		70%	170	Te Kura Motuhake o Te Ataarangi Inc		50%
erce		69%	172	Pacific Training Institute (PTI)		50%
		68%	173	Adventure Education		49%
		67%	174	Te Ata Hou Trust		44%
		67%	175	Nelson Technical Institute Ltd		44%
lies		67%	176	PEI		42%
uits		66%	177	Success Maker Education Centre		41%
		66%	178	ICL Business School		40%
		65%	179	Queens Academic Group Limited		39%
		64%	180	Naturopathic College of New Zealand		37%
		64%	181	North Shore Language School		37%
i		63%	182	Agribusiness Training Limited		34%
		62%	183	Computer Power (NZ) Ltd (Spherion)		34%
).		62%	184	Alphacrucis Limited		33%
		61%	185	Te Whare Wananga O Te Pihopatanga		29%
		61%	186	Community Colleges New Zealand Ltd		27%
		59%	187	Ardmore Flying School		26%
		50%	188	Ellipse Institute		21%
		50%	189	Stotts Correspondence Education Ltd		17%



This measure shows the proportion of students in a given year who progress to study at a higher level after completing a qualification at levels 1 - 4.



This measure shows the proportion of students in a given year that complete a qualification or re-enrol at the same tertiary education organisation in the following year.

Median: 77% Royal Business College Limited 56% Airways Training Centre 56% 55% 171 Aromaflex Academy Alphacrucis Limited 54% Te Whare Wananga O Te Pihopatanga 54% East Auckland Performing Arts Limited 54% Nelson Technical Institute Ltd 53% Catholic Institute of Aotearoa NZ 53% Adventure Education 52% The NZ School of Travel & Tourism 52% Computer Power (NZ) Ltd (Spherion) 51% ICL Business School 50% Success Maker Education Centre 50% Ellipse Institute 49% Aperfield Montessori Trust 48% NZ School of Food and Wine Ltd 47% 47% Agribusiness Training Limited Occupational Safety Management (NZ) Ltd 45% Naturopathic College of New Zealand 42% Learning Post Ltd

Ecumenical Board of Theological Studies

Disclaimer: The results in this report are generated from data submitted by Tertiary Education Organisations. While efforts have been made to verify the information, the Tertiary Education Commission does not attest to the accuracy or completeness of the results.

Report Name: TEC-008473-2012-G001-Educational_Performance_Indicators-20130622_closed.pdf
Report Version: 2
Asset ID: M0004v02

Page Title: Educational Performance & Contextual Information



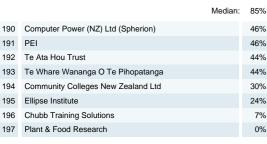


Premier Hairdressing Academy

Organisation Type: Private Training Establishment Year: 2012



This measure shows the proportion of courses in a given year that are successfully completed.





This measure shows the proportion of students in a given year who complete a qualification.

ó		Median:	82%
ó	190	Framework Solutions Limited	17%
ó	191	Taranaki Educare	10%
ó	192	New Zealand Playcentre Federation Inc	2%
ó	193	Chubb Training Solutions	0%
ó	193	Ecumenical Board of Theological Studies	0%
ó	193	International Aviation Academy of NZ Ltd	0%
ó	193	KAAT Trust	0%
ó	193	Learning Post Ltd	
	193	Workbase	0%



This measure shows the proportion of students in a given year who progress to study at a higher level after completing a qualification at levels 1 - 4.



This measure shows the proportion of students in a given year that complete a qualification or re-enrol at the same tertiary education organisation in the following year.

	Media	n: 77%
190	PEI	32%
191	Framework Solutions Limited	31%
192	Plant & Food Research	30%
193	Literacy Aotearoa	28%
194	Chubb Training Solutions	23%
195	New Zealand Playcentre Federation Inc	19%
196	Avatar Institute of Learning	11%
197	Fashion and Faces International	11%
198	Workbase	9%
199	KAAT Trust	0%

Disclaimer: The results in this report are generated from data submitted by Tertiary Education Organisations. While efforts have been made to verify the information, the Tertiary Education Commission does not attest to the accuracy or completeness of the results.