

The Private Training Establishment sector




Level 1-2 Level 3-4 Level 5-6 81% Level 7-8

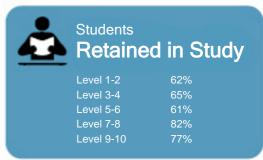
This measure shows the proportion of courses in a given year that are successfully completed.



This measure shows the proportion of students in a given year who complete a qualification.



This measure shows the proportion of students in a given year who progress to study at a higher level after completing a qualification at levels 1 - 4.



This measure shows the proportion of students in a given year that complete a qualification or re-enrol at the same tertiary education organisation in the following year.

About the Private Training Establishment sector Government expectations of the Private **Training Establishment sector**

In 2012 the TEC funded 197 Private Training Establishments (PTEs) through its Student Achievement Component fund.

The size and characteristics of PTEs vary. Smaller specialised PTEs may offer a single qualification for fewer than 20 equivalent full-time students (EFTS). The largest PTEs may offer a range of qualifications to over a thousand EFTS. For these reasons comparing PTEs may be difficult.

The government expects PTEs to:

- Enable students to complete high-quality qualifications that lead to employment or higher-level education
- Deliver tailored learning opportunities, such as marae and iwi-based provision and Pasifika learning environments and training
- Provide specialised qualifications and training

Tertiary Education Strategy

The Tertiary Education Strategy calls for better performance from the tertiary education sector as well as raising achievement for all learners under 25, and for Māori and Pasifika learners.

Context

Year: 2012

Number of students in total: 48.441 27.441 Number of equivalent full-time student places:

Student ethnicity* Level of study Level 1-2 European 55% 1% Maori 28% Level 3-4 48% Pacific 17% Level 5-6 32% Asian Level 7-8 18% Other Level 9-10 0%

*Total may exceed 100% as some students identify with more than one ethnicity.

Disclaimer: The results in this report are generated from data submitted by Tertiary Education Organisations. While efforts have been made to verify the information, the Tertiary Education Commission does not attest to the accuracy or completeness of the results

Report Version: 1 Asset ID: M0001v01





New Zealand Management Academies Organisation Type: Private Training Establishment Year: 2012



This measure shows the proportion of courses in a given year that are successfully completed.



This measure shows the proportion of students in a given year who complete a qualification.



This measure shows the proportion of students in a given year who progress to study at a higher level after completing a qualification at levels 1 - 4.



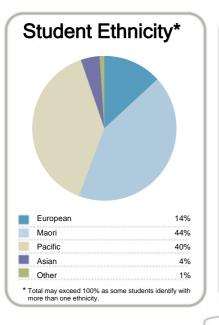
This measure shows the proportion of students in a given year that complete a qualification or re-enrol at the same tertiary education organisation in the following year.

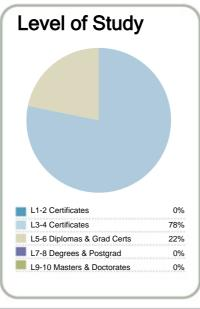
Context

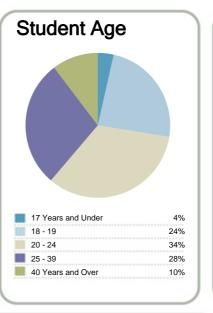
EFTS*: 868 Students: 1,426

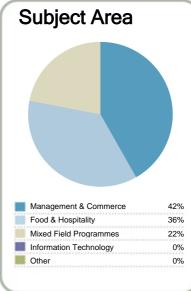
Further information about student characteristics may be available on the organisation's website.

* Number of equivalent full time students











http://www.nzma.co.nz

Disclaimer: The results in this report are generated from data submitted by Tertiary Education Organisations. While efforts have been made to verify the information, the Tertiary Education Commission does not attest to the accuracy or completeness of the results





New Zealand Management Academies Organisation Type: Private Training Establishment Year: 2012



This measure shows the proportion of courses in a given year that are successfully completed.



Completion of **Qualifications**

This measure shows the proportion of students in a given year who complete a qualification.



Student Progresssion to Higher Level Study

This measure shows the proportion of students in a given year who progress to study at a higher level after completing a qualification at levels 1 - 4.



This measure shows the proportion of students in a given year that complete a qualification or re-enrol at the same tertiary education organisation in the following year.

| | | | | | | | | quaii | fication at levels 1 - 4. | | | eau | ication organisation in the following year. | | |
|----|---|--------|-----|---|--|---------|-----|-------|---|---------|------|-----|---|---------|------|
| | Me | edian: | 85% | | | Median: | 82% | | | Median: | 23% | | | Median: | 77% |
| 1 | ICL Business School | 1 | 00% | 1 | Air Hawke's Bay Ltd | 1 | 00% | 1 | Hungry Creek Art and Crafts School | | 100% | 1 | EDENZ Colleges Ltd | | 100% |
| 1 | Manaakitanga Aotearoa Charitable Trust | 1 | 00% | 1 | AIS St Helens | 1 | 00% | 2 | NZ School of Outdoor Studies Limited | | 89% | 1 | Evolution School of Holistic Therapies | | 100% |
| 1 | Occupational Safety Management (NZ) Ltd | 1 | 00% | 1 | AMES Training and Resource Centre Ltd | 1 | 00% | 3 | Yoobee School of Design. | | 81% | 1 | Manaakitanga Aotearoa Charitable Trust | | 100% |
| 1 | Royal Business College Limited | 1 | 00% | 1 | Animation College New Zealand Limited | 1 | 00% | 4 | Peter Minturn (NZ) Goldsmith School | | 70% | 1 | North Shore Language School | | 100% |
| 1 | Techtorium NZ Institute of IT Ltd | 1 | 00% | 1 | Aromaflex Academy | 1 | 00% | 5 | Manaakitanga Aotearoa Charitable Trust | | 69% | 1 | NZ School of Outdoor Studies Limited | | 100% |
| 1 | The Film School | 1 | 00% | 1 | Carey Baptist College | 1 | 00% | 6 | Kyrewood Equestrian Centre Limited | | 67% | 1 | Peter Minturn (NZ) Goldsmith School | | 100% |
| 7 | Good Shepherd College - Te Hepara Pai | | 99% | 1 | College of Law NZ | 1 | 00% | 6 | New Zealand College of Chinese Medicine | | 67% | 1 | Solomon Group | | 100% |
| 8 | Ardmore Flying School | | 99% | 1 | Eastwest Coll of Intercultural Studies | 1 | 00% | 6 | Whitecliffe College of Arts and Design | | 67% | 8 | Elliott Hairdressing Training Centre Ltd | | 99% |
| 9 | Waikato Institute of Education | | 98% | 1 | EDENZ Colleges Ltd | 1 | 00% | 9 | Raffles College of Design and Commerce | | 64% | 9 | Mr Barber Training Centre | | 97% |
| 10 | North Shore Language School | | 98% | 1 | English Teaching College | 1 | 00% | 10 | Faith Bible College | | 64% | 10 | College of Law NZ | | 97% |
| 11 | Air Hawke's Bay Ltd | | 98% | 1 | Hungry Creek Art and Crafts School | 1 | 00% | 10 | The Sir Edmund Hillary Outdoor Pursuits | | 64% | 11 | Institute of Professional Legal Studies | | 97% |
| 12 | New Zealand College of Chiropractic | | 98% | 1 | International College of Camille | 1 | 00% | 12 | Martin-Hautus | | 63% | 12 | Te Wananga Whare Tapere O Takitimu | | 97% |
| 13 | NZ School of Outdoor Studies Limited | | 97% | 1 | Manaakitanga Aotearoa Charitable Trust | 1 | 00% | 12 | Palmerston North School of Design Ltd | | 63% | 13 | New Zealand College of Chiropractic | | 96% |
| 14 | Literacy Aotearoa | | 96% | 1 | New Zealand College of Chiropractic | 1 | 00% | 14 | Tipu Ora | | 60% | 14 | Pathways Bible and Mission College | | 95% |
| 15 | Peter Minturn (NZ) Goldsmith School | | 96% | 1 | New Zealand Management Academies | 1 | 00% | 15 | The Learning Connexion Limited | | 59% | 14 | The Sir Edmund Hillary Outdoor Pursuits | | 95% |
| 16 | HLC | | 96% | 1 | New Zealand Tertiary College Limited | 1 | 00% | 16 | Action Adventure | | 54% | 16 | NZ Inst of Electrolysis & Beauty Therapy | | 94% |
| 17 | Alpha Training Centre | | 96% | 1 | NZ College of Massage | 1 | 00% | 17 | New Zealand Career College Ltd | | 52% | 17 | Ardmore Flying School | | 93% |
| 18 | South Pacific Bible College | | 96% | 1 | NZ School of Acupuncture & TCM | 1 | 00% | 18 | New Zealand Management Academies | | 52% | 17 | Trinity Methodist Theological College | | 93% |
| 19 | Pacific Int Hotel Management School Ltd | | 95% | 1 | Quantum Education Group ES Ltd | 1 | 00% | 19 | Alphacrucis Limited | | 50% | 19 | New Zealand School of Radio Limited | | 92% |
| 20 | The Hairdressing College | | 95% | 1 | Quantum Education Group QT Limited | 1 | 00% | 19 | Pacific Training Institute (PTI) | | 50% | 20 | Academy of Diving Trust | | 92% |
| 21 | Quantum Education Group ES Ltd | | 95% | 1 | South Pacific College of Natural Medicin | 1 | 00% | 21 | Rapu Ki Rua Institute | | 47% | 21 | The Hairdressing College | | 91% |

Disclaimer: The results in this report are generated from data submitted by Tertiary Education Organisations. While efforts have been made to verify the information, the Tertiary Education Commission does not attest to the accuracy or completeness of the results.





New Zealand Management Academies Organisation Type: Private Training Establishment Year: 2012



This measure shows the proportion of courses in a given year that are successfully completed.



Completion of **Qualifications**

This measure shows the proportion of students in a given year who complete a qualification.



Student Progresssion to Higher Level Study

This measure shows the proportion of students in a given year who progress to study at a higher level after completing a qualification at levels 1 - 4.



This measure shows the proportion of students in a given year that complete a qualification or re-enrol at the same tertiary education organisation in the following year.

| • | | | | | | quali | ification at levels 1 - 4. | | | edu | cation organisation in the following year. | | |
|--|---|---|--|--|--|--|--|--|---|--|---|---|--|
| Median | : 85% | | | Median: | 82% | | | Median: | 23% | | | Median: | 77% |
| EDENZ Colleges Ltd | 95% | 1 | Te Tari Puna Ora O Aotearoa/NZ Childcare | | 100% | 22 | The College of Future Learning NZ Ltd | | 47% | 22 | New Zealand Training Centre | | 91% |
| Travel Careers & Training Limited | 94% | 1 | Te Wananga Whare Tapere O Takitimu | | 100% | 23 | Ministry Training College of NZ | | 46% | 23 | Queenstown Resort College | | 90% |
| Mr Barber Training Centre | 94% | 1 | The Learning Connexion Limited | | 100% | 24 | Computer Power (NZ) Ltd (Spherion) | | 44% | 24 | Porse ECE Training (NZ) Limited | | 90% |
| South Seas Film & Television School Ltd | 94% | 1 | Wellpark College | | 100% | 24 | Naturopathic College of New Zealand | | 44% | 25 | Te Tari Puna Ora O Aotearoa/NZ Childcare | | 90% |
| Waikato School of Hairdressing Limited | 93% | 1 | Whitecliffe College of Arts and Design | | 100% | 26 | Ellipse Institute | | 44% | 26 | The Film School | | 90% |
| Vineyard College | 93% | 27 | Tectra Limited | | 98% | 27 | Design and Arts College of NZ Ltd | | 44% | 27 | Rangi Ruru Early Childhood College | | 89% |
| Tectra Limited | 93% | 28 | The Film School | | 98% | 28 | Waikato School of Hairdressing Limited | | 43% | 28 | Faith Bible College | | 89% |
| Institute of Professional Legal Studies | 93% | 29 | Airways Training Centre | | 98% | 29 | Excel Ministries - Performing Arts | | 43% | 28 | Lifeway College | | 89% |
| Quantum Education Group QT Limited | 93% | 30 | Kyrewood Equestrian Centre Limited | | 97% | 30 | Te Roopu A Iwi o Te Arawa | | 43% | 30 | Whitireia New Zealand Limited | | 89% |
| Sir George Seymour College | 93% | 31 | Techtorium NZ Institute of IT Ltd | | 97% | 31 | Sir George Seymour College | | 42% | 31 | Sir George Seymour College | | 88% |
| School of Business Ltd | 93% | 32 | Vineyard College | | 97% | 32 | The NZ School of Travel & Tourism | | 42% | 32 | The College of Future Learning NZ Ltd | | 88% |
| Faith Bible College | 93% | 33 | Laidlaw College Incorporated | | 97% | 33 | The Hairdressing College | | 41% | 33 | AMES Training and Resource Centre Ltd | | 87% |
| Blueprint for Learning | 93% | 34 | NZ School of Outdoor Studies Limited | | 97% | 34 | Workforce Development Limited | | 41% | 34 | Hair to Train | | 87% |
| Kyrewood Equestrian Centre Limited | 93% | 35 | Waikato Institute for Leisure and Sport | | 96% | 35 | International Travel College of NZ | | 41% | 35 | Animation College New Zealand Limited | | 87% |
| Evolution School of Holistic Therapies | 93% | 36 | Polyethnic Institute of Studies | | 96% | 36 | New Zealand Tertiary College Limited | | 40% | 36 | People Potential Limited | | 86% |
| Construction Trade Training Unit | 93% | 37 | The College of Future Learning NZ Ltd | | 96% | 37 | The Cut Above Academy Limited | | 39% | 37 | MSL Training Ltd | | 86% |
| Martin-Hautus | 92% | 38 | HLC | | 96% | 38 | New Zealand Welding School | | 39% | 38 | New Zealand Tertiary College Limited | | 86% |
| NZ Inst of Electrolysis & Beauty Therapy | 92% | 39 | Quantum Education Group Limited | | 95% | 39 | Academy Group (NZ) Limited | | 38% | 39 | Blueprint for Learning | | 86% |
| Servilles Academy Limited | 92% | 40 | Academy of Diving Trust | | 95% | 40 | Te Wananga Takiura | | 37% | 40 | Travel Careers & Training Limited | | 86% |
| Lifeway College | 92% | 41 | Sir George Seymour College | | 95% | 41 | Mara Marketing Limited | | 35% | 41 | South Seas Film & Television School Ltd | | 85% |
| New Zealand Training Centre | 91% | 42 | Travel Careers & Training Limited | | 95% | 42 | Servilles Academy Limited | | 35% | 42 | New Zealand College of Chinese Medicine | | 85% |
| | Institute of Professional Legal Studies Quantum Education Group QT Limited Sir George Seymour College School of Business Ltd Faith Bible College Blueprint for Learning Kyrewood Equestrian Centre Limited Evolution School of Holistic Therapies Construction Trade Training Unit Martin-Hautus NZ Inst of Electrolysis & Beauty Therapy Servilles Academy Limited Lifeway College | Institute of Professional Legal Studies 93% Quantum Education Group QT Limited 93% Sir George Seymour College 93% School of Business Ltd 93% Faith Bible College 93% Blueprint for Learning 93% Kyrewood Equestrian Centre Limited 93% Evolution School of Holistic Therapies 93% Construction Trade Training Unit 93% Martin-Hautus 92% NZ Inst of Electrolysis & Beauty Therapy 92% Servilles Academy Limited 92% Lifeway College 92% | Institute of Professional Legal Studies 93% 29 Quantum Education Group QT Limited 93% 30 Sir George Seymour College 93% 31 School of Business Ltd 93% 32 Faith Bible College 93% 33 Blueprint for Learning 93% 34 Kyrewood Equestrian Centre Limited 93% 35 Evolution School of Holistic Therapies 93% 36 Construction Trade Training Unit 93% 37 Martin-Hautus 92% 38 NZ Inst of Electrolysis & Beauty Therapy 92% 39 Servilles Academy Limited 92% 40 Lifeway College 92% 41 | Institute of Professional Legal Studies Quantum Education Group QT Limited 93% 30 Kyrewood Equestrian Centre Limited Sir George Seymour College 93% 31 Techtorium NZ Institute of IT Ltd School of Business Ltd 93% 32 Vineyard College Faith Bible College 93% 33 Laidlaw College Incorporated Blueprint for Learning 93% 34 NZ School of Outdoor Studies Limited Kyrewood Equestrian Centre Limited 93% 35 Waikato Institute for Leisure and Sport Evolution School of Holistic Therapies 93% 36 Polyethnic Institute of Studies Construction Trade Training Unit 93% 37 The College of Future Learning NZ Ltd Martin-Hautus 92% 38 HLC NZ Inst of Electrolysis & Beauty Therapy 92% 39 Quantum Education Group Limited Servilles Academy Limited 92% 40 Academy of Diving Trust Lifeway College 92% 41 Sir George Seymour College | Institute of Professional Legal Studies Quantum Education Group QT Limited 93% 30 Kyrewood Equestrian Centre Limited Sir George Seymour College 93% 31 Techtorium NZ Institute of IT Ltd School of Business Ltd 93% 32 Vineyard College Faith Bible College 93% 33 Laidlaw College Incorporated Blueprint for Learning 93% 34 NZ School of Outdoor Studies Limited Kyrewood Equestrian Centre Limited 93% 35 Waikato Institute for Leisure and Sport Evolution School of Holistic Therapies 93% 36 Polyethnic Institute of Studies Construction Trade Training Unit 93% 37 The College of Future Learning NZ Ltd Martin-Hautus 92% 38 HLC NZ Inst of Electrolysis & Beauty Therapy 92% 39 Quantum Education Group Limited Servilles Academy Limited 92% 40 Academy of Diving Trust Lifeway College 92% 41 Sir George Seymour College | Institute of Professional Legal Studies 93% 29 Airways Training Centre 98% Quantum Education Group QT Limited 93% 30 Kyrewood Equestrian Centre Limited 97% Sir George Seymour College 93% 31 Techtorium NZ Institute of IT Ltd 97% School of Business Ltd 93% 32 Vineyard College 97% 12 Laidlaw College 97% 13 Laidlaw College 14 Laidlaw College 15 Limited 16 Learning 16 Learning 17 Learning 17 Learning 17 Learning 18 Laidlaw College Incorporated 18 Limited 18 Limited 19 Learning 18 Laidlaw College Incorporated 19 Learning 18 Lid 19 Lid | Institute of Professional Legal Studies 93% 29 Airways Training Centre 98% 29 Quantum Education Group QT Limited 93% 30 Kyrewood Equestrian Centre Limited 97% 30 Sir George Seymour College 93% 31 Techtorium NZ Institute of IT Ltd 97% 31 School of Business Ltd 93% 32 Vineyard College 97% 32 Faith Bible College 93% 33 Laidlaw College Incorporated 97% 33 Blueprint for Learning 93% 34 NZ School of Outdoor Studies Limited 97% 34 Kyrewood Equestrian Centre Limited 93% 35 Waikato Institute for Leisure and Sport 96% 35 Evolution School of Holistic Therapies 93% 36 Polyethnic Institute of Studies 96% 36 Construction Trade Training Unit 93% 37 The College of Future Learning NZ Ltd 96% 37 Martin-Hautus 92% 38 HLC 96% 38 NZ Inst of Electrolysis & Beauty Therapy 92% 39 | Institute of Professional Legal Studies 93% 29 Airways Training Centre 98% 29 Excel Ministries - Performing Arts Quantum Education Group QT Limited 93% 30 Kyrewood Equestrian Centre Limited 97% 30 Te Roopu A Iwi o Te Arawa Sir George Seymour College 93% 31 Techtorium NZ Institute of IT Ltd 97% 31 Sir George Seymour College School of Business Ltd 93% 32 Vineyard College 97% 32 The NZ School of Travel & Tourism Faith Bible College 93% 33 Laidlaw College Incorporated 97% 33 The Hairdressing College Blueprint for Learning 93% 34 NZ School of Outdoor Studies Limited 97% 34 Workforce Development Limited Kyrewood Equestrian Centre Limited 93% 35 Waikato Institute for Leisure and Sport 96% 35 International Travel College of NZ Evolution School of Hollistic Therapies 93% 36 Polyethnic Institute of Studies 96% 36 New Zealand Tertiary College Limited Construction Trade Training Unit 93% 37 The College of Future Learning NZ Ltd 96% 37 The Cut Above Academy Limited Martin-Hautus 92% 38 HLC 96% 38 New Zealand Welding School NZ Inst of Electrolysis & Beauty Therapy 92% 39 Quantum Education Group Limited 95% 39 Academy Group (NZ) Limited Servilles Academy Limited 92% 40 Academy of Diving Trust 95% 40 Mara Marketing Limited Lifeway College 95% 41 Mara Marketing Limited | Institute of Professional Legal Studies 93% 29 Airways Training Centre 98% 29 Excel Ministries - Performing Arts Quantum Education Group QT Limited 93% 30 Kyrewood Equestrian Centre Limited 97% 30 Te Roopu A Iwi o Te Arawa Sir George Seymour College 93% 31 Techtorium NZ Institute of IT Ltd 97% 31 Sir George Seymour College School of Business Ltd 93% 32 Vineyard College 97% 32 The NZ School of Travel & Tourism Faith Bible College 93% 33 Laidlaw College Incorporated 97% 33 The Hairdressing College Blueprint for Learning 93% 34 NZ School of Outdoor Studies Limited 97% 34 Workforce Development Limited Kyrewood Equestrian Centre Limited 93% 35 Waikato Institute for Leisure and Sport 96% 35 International Travel College of NZ Evolution School of Holistic Therapies 93% 36 Polyethnic Institute of Studies 96% 36 New Zealand Tertiary College Limited Construction Trade Training Unit 93% 37 The College of Future Learning NZ Ltd 96% 37 The Cut Above Academy Limited Martin-Hautus 92% 38 HLC 96% 38 New Zealand Welding School NZ Inst of Electrolysis & Beauty Therapy 92% 39 Quantum Education Group Limited 95% 39 Academy Group (NZ) Limited Servilles Academy Limited 92% 40 Academy of Diving Trust 95% 40 Te Wananga Takiura Lifeway College 95% 41 Mara Marketing Limited | Institute of Professional Legal Studies 93% 29 Airways Training Centre 98% 29 Excel Ministries - Performing Arts 43% Quantum Education Group QT Limited 93% 30 Kyrewood Equestrian Centre Limited 97% 30 Te Roopu A Iwi o Te Arawa 43% Sir George Seymour College 93% 31 Techtorium NZ Institute of IT Ltd 97% 31 Sir George Seymour College 42% School of Business Ltd 93% 32 Vineyard College 97% 32 The NZ School of Travel & Tourism 42% Faith Bible College 93% 33 Laidlaw College Incorporated 97% 33 The Hairdressing College 41% Ryrewood Equestrian Centre Limited 93% 34 NZ School of Outdoor Studies Limited 97% 34 Workforce Development Limited 41% Ryrewood Equestrian Centre Limited 93% 35 Waikato Institute for Leisure and Sport 96% 35 International Travel College of NZ 41% Evolution School of Holistic Therapies 93% 36 Polyethnic Institute of Studies 96% 36 New Zealand Tertiary College Limited 40% Construction Trade Training Unit 93% 37 The College of Future Learning NZ Ltd 96% 37 The Cut Above Academy Limited 39% NZ Inst of Electrolysis & Beauty Therapy 92% 39 Quantum Education Group Limited 95% 39 Academy Group (NZ) Limited 38% Servilles Academy Limited 92% 40 Academy of Diving Trust 95% 40 Te Wananga Takiura 37% Lifeway College 92% 41 Sir George Seymour College 95% 41 Mara Marketing Limited 35% | Institute of Professional Legal Studies 93% 29 Airways Training Centre 98% 29 Excel Ministries - Performing Arts 43% 28 Quantum Education Group QT Limited 93% 30 Kyrewood Equestrian Centre Limited 97% 30 Te Roopu A Iwi o Te Arawa 43% 30 Sir George Seymour College 93% 31 Techtorium NZ Institute of IT Ltd 97% 31 Sir George Seymour College 42% 31 School of Business Ltd 93% 32 Vineyard College 97% 32 The NZ School of Travel & Tourism 42% 32 Faith Bible College 93% 33 Laidlaw College Incorporated 97% 33 The Hairdressing College 41% 33 Blueprint for Learning 93% 34 NZ School of Outdoor Studies Limited 97% 34 Workforce Development Limited 41% 34 Kyrewood Equestrian Centre Limited 93% 35 Waikato Institute for Leisure and Sport 96% 35 International Travel College of NZ 41% 35 Evolution School of Holistic Therapies 93% 36 Polyethnic Institute of Studies 96% 36 New Zealand Tertiary College Limited 40% 36 Construction Trade Training Unit 93% 37 The College of Future Learning NZ Ltd 96% 37 The Cut Above Academy Limited 39% 37 Martin-Hautus 92% 38 HLC 96% 38 New Zealand Welding School 39% 38 NZ Inst of Electrolysis & Beauty Therapy 92% 39 Quantum Education Group Limited 95% 39 Academy Group (NZ) Limited 38% 39 Servilles Academy Limited 92% 40 Academy of Diving Trust 95% 40 Te Wananga Takiura 37% 40 Lifeway College 092% 41 Sir George Seymour College 95% 41 Mara Marketing Limited 35% 41 | Institute of Professional Legal Studies 93% 29 Airways Training Centre 98% 29 Excel Ministries - Performing Arts 43% 28 Lifeway College Quantum Education Group QT Limited 93% 30 Kyrewood Equestrian Centre Limited 97% 30 Te Roopu A Iwi o Te Arawa 43% 30 Whitireia New Zealand Limited Sir George Seymour College 93% 31 Techtorium NZ Institute of IT Ltd 97% 31 Sir George Seymour College 42% 31 Sir George Seymour College School of Business Ltd 93% 32 Vineyard College 97% 32 The NZ School of Travel & Tourism 42% 32 The College of Future Learning NZ Ltd Faith Bible College 93% 33 Laidlaw College Incorporated 97% 33 The Hairdressing College 41% 33 AMES Training and Resource Centre Ltd Blueprint for Learning 93% 34 NZ School of Outdoor Studies Limited 97% 34 Workforce Development Limited 41% 34 Hair to Train Kyrewood Equestrian Centre Limited 93% 35 Waikato Institute for Leisure and Sport 96% 35 International Travel College of NZ 41% 36 Airmation College New Zealand Limited Construction Trade Training Unit 93% 37 The College of Future Learning NZ Ltd 96% 37 The College Limited 40% 36 People Potential Limited Martin-Hautus 92% 38 HLC 96% 38 New Zealand Welding School 39% 38 New Zealand Tertiary College Limited NZ Inst of Electrolysis & Beauty Therapy 92% 39 Quantum Education Group Limited 95% 39 Academy Group (NZ) Limited 38% 39 Blueprint for Learning Servilles Academy Limited 92% 41 Sir George Seymour College 95% 41 Mara Marketing Limited 35% 41 South Seas Film & Television School Ltd | Institute of Professional Legal Studies 93% 29 Airways Training Centre 98% 29 Excel Ministries - Performing Arts 43% 28 Lifeway College Quantum Education Group QT Limited 93% 30 Kyrewood Equestrian Centre Limited 97% 30 Te Roopu A Iwi o Te Arawa 43% 30 Whitireia New Zealand Limited Sir George Seymour College 93% 31 Techtorium NZ Institute of IT Ltd 97% 31 Sir George Seymour College 42% 31 Sir George Seymour College School of Business Ltd 93% 32 Vineyard College 97% 32 The NZ School of Travel & Tourism 42% 32 The College of Future Learning NZ Ltd Faith Bible College 93% 33 Laidlaw College Incorporated 97% 34 Workforce Development Limited 44% 34 Hair to Train Kyrewood Equestrian Centre Limited 93% 35 Waikato Institute for Learning After 96% 35 International Travel College of NZ 41% 35 Animation College New Zealand Limited Evolution School of Holistic Therapies 93% 37 The College of Future Learning NZ Ltd 96% 37 The Cut Above Academy Limited 49% 36 People Potential Limited Construction Trade Training Unit 93% 37 The College of Future Learning NZ Ltd 96% 37 The Cut Above Academy Limited 39% 39 Max Zealand Terriary College Limited 39% 30 Max Zealand Terriary College Limited 39% 30 Max Zealand Ter |

Disclaimer: The results in this report are generated from data submitted by Tertiary Education Organisations. While efforts have been made to verify the information, the Tertiary Education Commission does not attest to the accuracy or completeness of the results.





New Zealand Management Academies Organisation Type: Private Training Establishment Year: 2012



This measure shows the proportion of courses in a given year that are successfully completed.



Completion of **Qualifications**

This measure shows the proportion of students in a given year who complete a qualification.



This measure shows the proportion of students in a given year who progress to study at a higher level after completing a qualification at levels 1 - 4.



This measure shows the proportion of students in a given year that complete a qualification or re-enrol at the same tertiary education organisation in the following year.

| triat | are successfully completed. | | | | | | quali | fication at levels 1 - 4. | J | | edu | cation organisation in the following year. | , | |
|-------|--|--------|----|--|---------|-----|-------|---|---------|-----|-----|--|---------|-----|
| | Median | n: 85% | | | Median: | 82% | | | Median: | 23% | | | Median: | 77% |
| 43 | Alphacrucis International College | 91% | 43 | Occupational Safety Management (NZ) Ltd | | 95% | 43 | Institute of Applied Learning Limited | | 35% | 43 | Carey Baptist College | | 85% |
| 44 | Target Education | 91% | 44 | Ministry Training College of NZ | | 94% | 44 | Hair to Train | | 35% | 44 | Ashton Warner Nanny Academy | | 84% |
| 45 | Eastwest Coll of Intercultural Studies | 91% | 45 | East Auckland Performing Arts Limited | | 93% | 45 | Travel Careers & Training Limited | | 34% | 45 | Excel Ministries - Performing Arts | | 84% |
| 46 | Toi Whakaari: NZ Drama School | 91% | 46 | Maata Waka Enterprises | | 93% | 46 | Praxis | | 33% | 46 | Mahurangi Technical Institute | | 84% |
| 47 | South Pacific College of Natural Medicin | 91% | 47 | Taruna College | | 93% | 46 | Te Kura Motuhake o Te Ataarangi Inc | | 33% | 47 | Bethlehem Institute Limited | | 84% |
| 48 | Te Wananga Takiura | 91% | 48 | Mr Barber Training Centre | | 93% | 48 | Ashton Warner Nanny Academy | | 31% | 48 | International College of Camille | | 84% |
| 49 | Trinity Methodist Theological College | 90% | 49 | South Seas Film & Television School Ltd | | 93% | 48 | Fairview Educational Services Limited | | 31% | 49 | Servilles Academy Limited | | 84% |
| 50 | Queenstown Resort College | 90% | 50 | School of Business Ltd | | 93% | 50 | Adventure Education | | 31% | 50 | Techtorium NZ Institute of IT Ltd | | 84% |
| 51 | New Zealand College of Chinese Medicine | 90% | 51 | Peter Minturn (NZ) Goldsmith School | | 93% | 51 | BEST Pacific Institute of Education Ltd | | 31% | 51 | ACE Training Limited | | 83% |
| 52 | Taranaki Educare | 90% | 52 | Blueprint for Learning | | 93% | 52 | Tectra Limited | | 31% | 51 | EastBay Rural Education Activities Inc. | | 83% |
| 53 | Polyethnic Institute of Studies | 90% | 53 | Target Education | | 91% | 53 | NZ Institute of Education 2007 Limited | | 30% | 51 | ІТТІ | | 83% |
| 54 | Porse ECE Training (NZ) Limited | 90% | 54 | Evolution School of Holistic Therapies | | 91% | 54 | Academy of Diving Trust | | 29% | 51 | Kyrewood Equestrian Centre Limited | | 83% |
| 55 | MSL Training Ltd | 90% | 55 | Institute of Professional Legal Studies | | 91% | 55 | New Zealand Inst of Fashion Tech Ltd | | 29% | 51 | Pacific Int Hotel Management School Ltd | | 83% |
| 56 | Academy of Diving Trust | 90% | 56 | NZ Inst of Electrolysis & Beauty Therapy | | 91% | 56 | ATC New Zealand | | 29% | 51 | Praxis | | 83% |
| 57 | Air New Zealand Aviation Institute | 89% | 57 | ATC New Zealand | | 91% | 56 | Crown Institute of Studies | | 29% | 51 | South Pacific Bible College | | 83% |
| 58 | New Zealand School of Radio Limited | 89% | 58 | Academy Group (NZ) Limited | | 90% | 56 | Success Maker Education Centre | | 29% | 51 | Toi Whakaari: NZ Drama School | | 83% |
| 59 | Bethlehem Institute Limited | 89% | 59 | MSL Training Ltd | | 90% | 59 | Auckland City Training School | | 28% | 59 | Te Wananga Takiura | | 83% |
| 60 | NZ College of Early Childhood Education | 89% | 60 | Construction Trade Training Unit | | 90% | 60 | Quantum Education Group ES Ltd | | 27% | 60 | Yoobee School of Design. | | 83% |
| 61 | Rangi Ruru Early Childhood College | 89% | 61 | Mahurangi Technical Institute | | 89% | 61 | Advance Training Centres | | 26% | 61 | AMS Group Training | | 83% |
| 62 | New Zealand Management Academies | 89% | 62 | New Zealand School of Education Limited | | 89% | 62 | Lifeway College | | 26% | 62 | Ag Challenge Limited | | 83% |
| 63 | Whitecliffe College of Arts and Design | 89% | 63 | New Zealand School of Radio Limited | | 89% | 63 | Vineyard College | | 25% | 63 | Eastwest Coll of Intercultural Studies | | 83% |
| | | | | | | | | | | | | | | |

Disclaimer: The results in this report are generated from data submitted by Tertiary Education Organisations. While efforts have been made to verify the information, the Tertiary Education Commission does not attest to the accuracy or completeness of the results.





New Zealand Management Academies Organisation Type: Private Training Establishment Year: 2012



This measure shows the proportion of courses in a given year that are successfully completed.



Completion of **Qualifications**

This measure shows the proportion of students in a given year who complete a qualification.



Student Progresssion to Higher Level Study

This measure shows the proportion of students in a given year who progress to study at a higher level after completing a qualification at levels 1 - 4.



This measure shows the proportion of students in a given year that complete a qualification or re-enrol at the same tertiary education organisation in the following year.

| | | | | | | | quali | ification at levels 1 - 4. | | | education organisation in the following year. | | |
|----|--|-------|----|--|---------|-----|-------|--|---------|-----|---|---------|-----|
| | Median | : 85% | | | Median: | 82% | | | Median: | 23% | | Median: | 77% |
| 64 | Quantum Education Group Limited | 89% | 64 | Servilles Academy Limited | | 89% | 64 | Harrington\Vaughan Academy of Hairdress | | 25% | 64 Palmerston North School of Design Ltd | | 83% |
| 65 | New Zealand Tertiary College Limited | 89% | 65 | Porse ECE Training (NZ) Limited | | 89% | 65 | New Zealand Institute of Sport | | 25% | 65 The National School of Aesthetics | | 82% |
| 66 | Tipu Ora | 89% | 66 | Elliott Hairdressing Training Centre Ltd | | 89% | 66 | The Hairdressing Academy & Col of Beauty | | 25% | 66 Polyethnic Institute of Studies | | 82% |
| 67 | Praxis | 89% | 67 | Faith Bible College | | 89% | 67 | Quantum Education Group Limited | | 25% | 67 Waikato School of Hairdressing Limited | | 82% |
| 68 | Taratahi Agricultural Training Centre | 89% | 68 | The Cut Above Academy Limited | | 88% | 68 | MSL Training Ltd | | 24% | 68 Ministry Training College of NZ | | 82% |
| 69 | Media Design School Limited | 88% | 69 | Toi Whakaari: NZ Drama School | | 87% | 69 | Corporate Academy Group | | 24% | 69 Gestalt Institute of NZ | | 82% |
| 70 | Carey Baptist College | 88% | 70 | International Pacific College NZ | | 87% | 69 | ІТТІ | | 24% | 70 Anamata PTE - Whakatane | | 82% |
| 71 | North Shore International Academy (NSIA) | 88% | 71 | Bethlehem Institute Limited | | 87% | 71 | DAS International Academy | | 23% | 71 Waikato Institute of Education | | 82% |
| 72 | Wellington Nannies College Limited | 88% | 72 | AMS Group Training | | 87% | 72 | Advanced Training Academy Limited | | 23% | 72 Alpha Training Centre | | 81% |
| 73 | English Teaching College | 88% | 73 | Palmerston North School of Design Ltd | | 86% | 72 | Land Based Training Limited | | 23% | 73 NZ School of Acupuncture & TCM | | 81% |
| 74 | Academy Group (NZ) Limited | 88% | 74 | Waikato School of Hairdressing Limited | | 86% | 74 | Training For You Limited | | 23% | 74 AIS St Helens | | 81% |
| 75 | Te Tari Puna Ora O Aotearoa/NZ Childcare | 88% | 75 | Training For You Limited | | 85% | 75 | Elliott Hairdressing Training Centre Ltd | | 23% | 75 Advance Training Centres | | 81% |
| 76 | Ministry Training College of NZ | 88% | 76 | Hair to Train | | 85% | 76 | PEI | | 22% | 76 Whitecliffe College of Arts and Design | | 81% |
| 77 | The National School of Aesthetics | 87% | 77 | NZ Graduate School of Education Limited | | 85% | 77 | Taranaki Educare | | 22% | 77 International Pacific College NZ | | 81% |
| 78 | New Zealand Inst of Fashion Tech Ltd | 87% | 78 | Alpha Training Centre | | 85% | 77 | Waikato Institute of Education | | 22% | 78 Media Design School Limited | | 81% |
| 79 | Ashton Warner Nanny Academy | 87% | 78 | Solomon Group | | 85% | 79 | Metro Training Services (MTS) | | 21% | 79 Corporate Academy Group | | 80% |
| 80 | New Zealand Career College Ltd | 87% | 80 | Wellcare Education Limited | | 84% | 80 | Anamata PTE - Whakatane | | 20% | 80 The Cut Above Academy Limited | | 80% |
| 81 | The Cut Above Academy Limited | 87% | 81 | NZ School of Food and Wine Ltd | | 84% | 80 | Aronui Technical Training Centre | | 20% | 81 Wellpark College | | 80% |
| 82 | NZ Graduate School of Education Limited | 86% | 82 | Taratahi Agricultural Training Centre | | 84% | 80 | Te Ata Hou Trust | | 20% | 82 NZ Institute of Education 2007 Limited | | 80% |
| 83 | NZ School of Acupuncture & TCM | 86% | 83 | Tipu Ora | | 84% | 83 | The Professional Bar & Restaurant School | | 19% | 83 Tipu Ora | | 80% |
| 84 | Taruna College | 86% | 84 | Avonmore Tertiary Institute | | 84% | 84 | Evolution School of Holistic Therapies | | 19% | 84 North Shore International Academy (NSIA) | | 80% |

Disclaimer: The results in this report are generated from data submitted by Tertiary Education Organisations. While efforts have been made to verify the information, the Tertiary Education Commission does not attest to the accuracy or completeness of the results.

Cutoff Type: Closed Date Effective: 22 June, 2013 Date/Time Created: 09/07/2013 - 16:27

Report Version: 2
Asset ID: M0004v02

The Performance of Tertiary Education Organisations www.tec.govt.nz





New Zealand Management Academies Organisation Type: Private Training Establishment Year: 2012



This measure shows the proportion of courses in a given year that are successfully completed.



Completion of Qualifications

This measure shows the proportion of students in a given year who complete a qualification.



Student Progresssion to Higher Level Study

This measure shows the proportion of students in a given year who progress to study at a higher level after completing a qualification at levels 1 4



This measure shows the proportion of students in a given year that complete a qualification or re-enrol at the same tertiary adjugation organisation in the following year

| | | | | | | | quali | fication at levels 1 - 4. | | | edu | cation organisation in the following year. | | |
|-----|---|-----|-----|---|---------|-----|-------|--|--------|-----|-----|--|---------|-----|
| | Median: | 85% | | 1 | Median: | 82% | | Me | edian: | 23% | | | Median: | 77% |
| 85 | Auckland City Training School | 86% | 85 | The Sir Edmund Hillary Outdoor Pursuits | | 83% | 85 | Onsite Education | | 18% | 85 | Harrington\Vaughan Academy of Hairdress | | 80% |
| 86 | Laidlaw College Incorporated | 86% | 86 | Ashton Warner Nanny Academy | | 83% | 86 | Learning Post Ltd | | 18% | 85 | Pacific Training Institute (PTI) | | 80% |
| 87 | Pathways Bible and Mission College | 86% | 87 | Yoobee School of Design. | | 83% | 87 | Taratahi Agricultural Training Centre | | 18% | 85 | Patricks School of Hairdressing Limited | | 80% |
| 88 | Turanga Ararau | 86% | 88 | International Travel College of NZ | | 83% | 88 | New Zealand School of Radio Limited | | 17% | 88 | Premier Hairdressing Academy | | 80% |
| 89 | International College of Camille | 86% | 89 | Land Based Training Limited | | 83% | 89 | Quantum Education Group QT Limited | | 17% | 89 | BEST Pacific Institute of Education Ltd | | 80% |
| 90 | Te Roopu A Iwi o Te Arawa | 86% | 90 | Air New Zealand Aviation Institute | | 82% | 90 | AIS St Helens | | 17% | 90 | Land Based Training Limited | | 79% |
| 91 | International Travel College of NZ | 85% | 91 | SAE Institute | | 82% | 90 | Nelson Technical Institute Ltd | | 17% | 91 | Vineyard College | | 79% |
| 92 | Ag Challenge Limited | 85% | 92 | The Hairdressing College | | 82% | 90 | School of Business Ltd | | 17% | 92 | Wellington Nannies College Limited | | 79% |
| 93 | Aperfield Montessori Trust | 85% | 93 | Rangi Ruru Early Childhood College | | 82% | 90 | Solomon Group | | 17% | 93 | NZ Graduate School of Education Limited | | 79% |
| 94 | National College of Security Personnel | 85% | 94 | People Potential Limited | | 82% | 94 | Stotts Correspondence Education Ltd | | 16% | 94 | Quantum Education Group QT Limited | | 78% |
| 95 | Onsite Education | 85% | 95 | Te Roopu A Iwi o Te Arawa | | 82% | 95 | Alphacrucis International College | | 15% | 95 | New Zealand Institute of Sport | | 78% |
| 96 | AIS St Helens | 85% | 96 | Excel Ministries - Performing Arts | | 82% | 95 | Turanga Ararau | | 15% | 96 | Good Shepherd College - Te Hepara Pai | | 78% |
| 97 | Land Based Training Limited | 85% | 97 | Corporate Academy Group | | 82% | 97 | Agriculture New Zealand | | 15% | 96 | Rapu Ki Rua Institute | | 78% |
| 98 | Waikato Institute for Leisure and Sport | 85% | 98 | The National School of Aesthetics | | 82% | 98 | EDENZ Colleges Ltd | | 15% | 98 | Taruna College | | 77% |
| 99 | Animation College New Zealand Limited | 85% | 99 | New Zealand Inst of Fashion Tech Ltd | | 82% | 99 | Samala Robinson Academy Ltd | | 15% | 99 | Alphacrucis International College | | 77% |
| 100 | New Zealand Institute of Sport | 85% | 100 | Lifeway College | | 81% | 100 | Netcor Campus (NZ Education & Tourism) | | 14% | 100 | HLC | | 77% |
| 101 | The Learning Connexion Limited | 85% | 101 | South Pacific Bible College | | 81% | 100 | Te Kohanga Reo National Trust Board | | 14% | 101 | Air New Zealand Aviation Institute | | 77% |
| 102 | Catholic Institute of Aotearoa NZ | 85% | 102 | Wellington Nannies College Limited | | 81% | 102 | International College of Camille | | 14% | 102 | New Zealand Career College Ltd | | 76% |
| 103 | Solomon Group | 85% | 103 | ІТТІ | | 80% | 103 | NZ School of Food and Wine Ltd | | 13% | 103 | Samala Robinson Academy Ltd | | 76% |
| 104 | Wellpark College | 85% | 104 | New Zealand Institute of Sport | | 80% | 103 | Trade Education Limited | | 13% | 104 | Auckland Hotel & Chefs Training School | | 76% |
| 105 | Yoobee School of Design. | 85% | 105 | Queenstown Resort College | | 80% | 105 | Air New Zealand Aviation Institute | | 13% | 105 | Academy Group (NZ) Limited | | 76% |

Disclaimer: The results in this report are generated from data submitted by Tertiary Education Organisations. While efforts have been made to verify the information, the Tertiary Education Commission does not attest to the accuracy or completeness of the results.





New Zealand Management Academies Organisation Type: Private Training Establishment Year: 2012



This measure shows the proportion of courses in a given year that are successfully completed.



Completion of **Qualifications**

This measure shows the proportion of students in a given year who complete a qualification.



Student Progresssion to Higher Level Study

This measure shows the proportion of students in a given year who progress to study at a higher level after completing a qualification at levels 1 - 4.



This measure shows the proportion of students in a given year that complete a qualification or re-enrol at the same tertiary education organisation in the following year.

| | • | | | | | | quali | fication at levels 1 - 4. | | | edu | cation organisation in the following year. | | I |
|-----|---------------------------------------|-----|-----|---|---------|-----|-------|--|--------|-----|-----|--|---------|-----|
| | Median: | 85% | | | Median: | 82% | | Me | edian: | 23% | | | Median: | 77% |
| 106 | CPS Training | 84% | 106 | Pathways Bible and Mission College | | 80% | 106 | Waikato Institute for Leisure and Sport | | 13% | 106 | Waikato Institute for Leisure and Sport | | 76% |
| 107 | Hungry Creek Art and Crafts School | 84% | 107 | Harrington\Vaughan Academy of Hairdress | | 80% | 107 | Avonmore Tertiary Institute | | 12% | 107 | Hungry Creek Art and Crafts School | | 76% |
| 108 | International Pacific College NZ | 84% | 108 | NZ College of Early Childhood Education | | 79% | 108 | Auckland Hotel & Chefs Training School | | 11% | 108 | New Zealand Management Academies | | 75% |
| 109 | Excel Ministries - Performing Arts | 84% | 109 | New Zealand Career College Ltd | | 79% | 108 | North Shore Language School | | 11% | 109 | New Zealand Inst of Fashion Tech Ltd | | 75% |
| 110 | Rapu Ki Rua Institute | 84% | 110 | Netcor Campus (NZ Education & Tourism) | | 79% | 110 | English Teaching College | | 11% | 110 | Wellcare Education Limited | | 75% |
| 111 | Te Kura Motuhake o Te Ataarangi Inc | 83% | 111 | Turanga Ararau | | 79% | 110 | NZ Inst of Electrolysis & Beauty Therapy | | 11% | 111 | Auckland City Training School | | 75% |
| 112 | Corporate Academy Group | 83% | 112 | Patricks School of Hairdressing Limited | | 78% | 112 | Whitireia New Zealand Limited | | 11% | 111 | Target Education | | 75% |
| 113 | Agriculture New Zealand | 83% | 113 | Design and Arts College of NZ Ltd | | 78% | 113 | North Shore International Academy (NSIA) | | 11% | 111 | Trade Education Limited | | 75% |
| 114 | NZ College of Massage | 83% | 114 | Onsite Education | | 78% | 114 | Mr Barber Training Centre | | 10% | 114 | International Travel College of NZ | | 75% |
| 115 | People Potential Limited | 83% | 115 | Waikato Institute of Education | | 77% | 115 | Community Colleges New Zealand Ltd | | 10% | 115 | Laidlaw College Incorporated | | 75% |
| 116 | Mahurangi Technical Institute | 83% | 116 | Trinity Methodist Theological College | | 77% | 116 | Framework Solutions Limited | | 9% | 116 | Design and Arts College of NZ Ltd | | 74% |
| 117 | AMES Training and Resource Centre Ltd | 83% | 117 | Good Shepherd College - Te Hepara Pai | | 76% | 117 | Occupational Safety Management (NZ) Ltd | | 8% | 117 | National College of Security Personnel | | 73% |
| 118 | Anamata PTE - Whakatane | 82% | 118 | Workforce Development Limited | | 76% | 118 | Chubb Training Solutions | | 8% | 118 | Institute of Applied Learning Limited | | 73% |
| 119 | New Zealand Skydiving School Ltd | 82% | 119 | New Zealand Welding School | | 76% | 119 | Blueprint for Learning | | 7% | 119 | Agriculture New Zealand | | 72% |
| 120 | ΙΤΤΙ | 82% | 120 | Agriculture New Zealand | | 76% | 120 | Porse ECE Training (NZ) Limited | | 7% | 120 | Construction Trade Training Unit | | 72% |
| 121 | Palmerston North School of Design Ltd | 82% | 121 | Te Wananga Takiura | | 75% | 121 | Elite Int School Of Beauty Therapy | | 7% | 121 | Turanga Ararau | | 72% |
| 122 | SAE Institute | 82% | 122 | Bay of Plenty College of Homeopathy Ltd | | 75% | 122 | EastBay Rural Education Activities Inc. | | 7% | 122 | DAS International Academy | | 72% |
| 123 | Aromaflex Academy | 82% | 123 | Premier Hairdressing Academy | | 75% | 123 | Wellington Nannies College Limited | | 7% | 123 | Quantum Education Group ES Ltd | | 71% |
| 124 | New Zealand Playcentre Federation Inc | 82% | 124 | New Zealand Training Centre | | 74% | 124 | Ag Challenge Limited | | 6% | 124 | Raffles College of Design and Commerce | | 71% |
| 125 | Trade Education Limited | 81% | 125 | Media Design School Limited | | 74% | 125 | Aromaflex Academy | | 6% | 125 | Te Ata Hou Trust | | 70% |
| 126 | Samala Robinson Academy Ltd | 81% | 126 | Sue's Computer Training Company | | 74% | 125 | Mahurangi Technical Institute | | 6% | 126 | New Zealand School of Education Limited | | 70% |

Disclaimer: The results in this report are generated from data submitted by Tertiary Education Organisations. While efforts have been made to verify the information, the Tertiary Education Commission does not attest to the accuracy or completeness of the results.





New Zealand Management Academies Organisation Type: Private Training Establishment Year: 2012



This measure shows the proportion of courses in a given year that are successfully completed.



Completion of **Qualifications**

This measure shows the proportion of students in a given year who complete a qualification.



This measure shows the proportion of students in a given year who progress to study at a higher level after completing a qualification at levels 1 - 4.



This measure shows the proportion of students in a given year that complete a qualification or re-enrol at the same tertiary education organisation in the following year.

| | | Median: | 85% | | | Median: | 82% |
|-----|---|---------|-----|-----|---|---------|-----|
| 127 | AMS Group Training | | 81% | 127 | Royal Business College Limited | | 74% |
| 128 | Wellcare Education Limited | | 81% | 128 | Auckland Hotel & Chefs Training School | | 74% |
| 129 | Crown Institute of Studies | | 81% | 129 | Raffles College of Design and Commerce | | 74% |
| 130 | Patricks School of Hairdressing Limited | | 80% | 130 | Aronui Technical Training Centre | | 74% |
| 131 | Hair to Train | | 80% | 131 | Praxis | | 73% |
| 132 | Metro Training Services (MTS) | | 80% | 132 | Samala Robinson Academy Ltd | | 73% |
| 133 | East Auckland Performing Arts Limited | | 79% | 133 | Trade Education Limited | | 72% |
| 134 | Netcor Campus (NZ Education & Tourism) | | 79% | 134 | Auckland City Training School | | 72% |
| 135 | ATC New Zealand | | 79% | 135 | Te Kohanga Reo National Trust Board | | 71% |
| 136 | Airways Training Centre | | 79% | 136 | G & H Training | | 71% |
| 137 | New Zealand Welding School | | 79% | 137 | Pacific Int Hotel Management School Ltd | | 71% |
| 138 | DAS International Academy | | 79% | 138 | Martin-Hautus | | 71% |
| 139 | NZ Institute of Education 2007 Limited | | 79% | 139 | NZ Institute of Education 2007 Limited | | 70% |
| 140 | Design and Arts College of NZ Ltd | | 79% | 140 | EastBay Rural Education Activities Inc. | | 70% |
| 141 | Avonmore Tertiary Institute | | 79% | 141 | New Zealand College of Chinese Medicine | | 70% |
| 142 | Fairview Educational Services Limited | | 78% | 142 | New Zealand Skydiving School Ltd | | 69% |
| 143 | College of Law NZ | | 78% | 143 | Ag Challenge Limited | | 69% |
| 144 | Framework Solutions Limited | | 78% | 144 | DAS International Academy | | 69% |
| 145 | NZ School of Food and Wine Ltd | | 78% | 145 | Literacy Aotearoa | | 69% |
| 146 | Nelson Technical Institute Ltd | | 77% | 146 | Vet Nurse plus Limited | | 69% |
| 147 | Queens Academic Group Limited | | 77% | 147 | Alphacrucis International College | | 68% |

|) | | | Median: | 23% |
|---|-----|---|---------|-----|
| Ď | 127 | Taruna College | | 6% |
| Ď | 128 | Agribusiness Training Limited | | 6% |
| b | 129 | National College of Security Personnel | | 6% |
| Ď | 130 | AMS Group Training | | 5% |
| b | 131 | NZ College of Massage | | 5% |
| Ď | 132 | HLC | | 5% |
| Ď | 133 | Premier Hairdressing Academy | | 4% |
| Ď | 134 | G & H Training | | 4% |
| b | 135 | People Potential Limited | | 4% |
| Ď | 136 | Wellcare Education Limited | | 2% |
| b | 137 | Alpha Training Centre | | 0% |
| Ď | 137 | Avatar Institute of Learning | | 0% |
| Ď | 137 | Carey Baptist College | | 0% |
| Ď | 137 | Construction Trade Training Unit | | 0% |
| b | 137 | Fashion and Faces International | | 0% |
| Ď | 137 | Lotus Holistic Centre | | 0% |
| b | 137 | Patricks School of Hairdressing Limited | | 0% |
| Ď | 137 | Plant & Food Research | | 0% |
| Ď | 137 | Polyethnic Institute of Studies | | 0% |
| ń | | | | |

| | 0 0, | | |
|-----|---|---------|-----|
| | | Median: | 77% |
| 127 | Action Adventure | | 70% |
| 128 | New Zealand Skydiving School Ltd | | 70% |
| 129 | Martin-Hautus | | 70% |
| 130 | Elite Int School Of Beauty Therapy | | 70% |
| 131 | New Zealand Welding School | | 69% |
| 132 | Training For You Limited | | 69% |
| 133 | ATC New Zealand | | 68% |
| 134 | Te Kura Motuhake o Te Ataarangi Inc | | 68% |
| 135 | Onsite Education | | 68% |
| 136 | School of Business Ltd | | 68% |
| 137 | Lotus Holistic Centre | | 68% |
| 138 | Netcor Campus (NZ Education & Tourism) | | 68% |
| 139 | G & H Training | | 67% |
| 140 | SAE Institute | | 67% |
| 141 | Taratahi Agricultural Training Centre | | 67% |
| 142 | Community Colleges New Zealand Ltd | | 67% |
| 142 | Queens Academic Group Limited | | 67% |
| 144 | Maata Waka Enterprises | | 66% |
| 145 | NZ College of Early Childhood Education | | 66% |
| 146 | Te Kohanga Reo National Trust Board | | 66% |
| 147 | Avonmore Tertiary Institute | | 65% |
| | | | |

Disclaimer: The results in this report are generated from data submitted by Tertiary Education Organisations. While efforts have been made to verify the information, the Tertiary Education Commission does not attest to the accuracy or completeness of the results.

The Performance of Tertiary Education Organisations www.tec.govt.nz





New Zealand Management Academies Organisation Type: Private Training Establishment Year: 2012



This measure shows the proportion of courses in a given year that are successfully completed.

148 Sue's Computer Training Company 149 Te Wananga Whare Tapere O Takitimu Success Maker Education Centre The College of Future Learning NZ Ltd Bay of Plenty College of Homeopathy Ltd

Vet Nurse plus Limited 154 Auckland Hotel & Chefs Training School

> The Hairdressing Academy & Col of Beauty Whitireia New Zealand Limited

Pacific Training Institute (PTI) Workforce Development Limited

167 New Zealand School of Education Limited 168 The Professional Bar & Restaurant School

Action Adventure 156 Aronui Technical Training Centre

Alphacrucis Limited 162 Premier Hairdressing Academy Elite Int School Of Beauty Therapy Harrington\Vaughan Academy of Hairdress 165 Elliott Hairdressing Training Centre Ltd

G & H Training

158



Completion of Qualifications

This measure shows the proportion of students in a given year who complete a qualification.

| 85% | | N | ledian: | 82% | |
|-----|-----|--|---------|-----|--|
| 77% | 148 | Rapu Ki Rua Institute | | 68% | |
| 77% | 149 | Elite Int School Of Beauty Therapy | | 66% | |
| 76% | 150 | Action Adventure | | 66% | |
| 76% | 151 | National College of Security Personnel | | 66% | |
| 76% | 152 | Anamata PTE - Whakatane | | 65% | |
| 76% | 153 | Crown Institute of Studies | | 65% | |
| 76% | 154 | Fairview Educational Services Limited | | 65% | |
| 75% | 155 | Metro Training Services (MTS) | | 65% | |
| 75% | 156 | Gestalt Institute of NZ | | 63% | |
| 75% | 157 | The Professional Bar & Restaurant School | | 62% | |
| 74% | 158 | CPS Training | | 62% | |
| 74% | 159 | Catholic Institute of Aotearoa NZ | | 62% | |
| 73% | 160 | Whitireia New Zealand Limited | | 61% | |
| 73% | 161 | Mara Marketing Limited | | 61% | |
| 73% | 162 | The Hairdressing Academy & Col of Beauty | | 58% | |
| 73% | 163 | Advanced Training Academy Limited | | 58% | |
| 72% | 164 | Advance Training Centres | | 57% | |
| 72% | 165 | Aperfield Montessori Trust | | 54% | |
| 72% | 166 | The NZ School of Travel & Tourism | | 54% | |
| 71% | 167 | North Shore International Academy (NSIA) | | 53% | |
| 71% | 168 | BEST Pacific Institute of Education Ltd | | 52% | |



This measure shows the proportion of students in a given year who progress to study at a higher level after completing a qualification at levels 1 - 4.



This measure shows the proportion of students in a given year that complete a qualification or re-enrol at the same tertiary education organisation in the following year.

| | | Median: | 77% |
|-----|--|---------|-----|
| 148 | Quantum Education Group Limited | | 65% |
| 149 | English Teaching College | | 65% |
| 150 | The Learning Connexion Limited | | 65% |
| 151 | Aronui Technical Training Centre | | 64% |
| 152 | Fairview Educational Services Limited | | 64% |
| 153 | Taranaki Educare | | 64% |
| 154 | Advanced Training Academy Limited | | 63% |
| 155 | The Hairdressing Academy & Col of Beauty | | 63% |
| 156 | Sue's Computer Training Company | | 63% |
| 157 | Tectra Limited | | 63% |
| 158 | Workforce Development Limited | | 61% |
| 159 | Metro Training Services (MTS) | | 61% |
| 160 | South Pacific College of Natural Medicin | | 61% |
| 161 | The Professional Bar & Restaurant School | | 60% |
| 162 | Bay of Plenty College of Homeopathy Ltd | | 59% |
| 163 | Mara Marketing Limited | | 59% |
| 164 | Stotts Correspondence Education Ltd | | 58% |
| 165 | Te Roopu A Iwi o Te Arawa | | 58% |
| 166 | Crown Institute of Studies | | 58% |
| 167 | NZ College of Massage | | 57% |
| 168 | CPS Training | | 57% |

Disclaimer: The results in this report are generated from data submitted by Tertiary Education Organisations. While efforts have been made to verify the information, the Tertiary Education Commission does not attest to the accuracy or completeness of the results

Cutoff Type: Closed Date Effective: 22 June, 2013 Date/Time Created: 09/07/2013 - 16:27

Report Name: TEC-008661-2012-G001-Educational Performance Indicators-20130622 closed.pdf Report Version: 2





New Zealand Management Academies Organisation Type: Private Training Establishment Year: 2012



This measure shows the proportion of courses in a given year that are successfully completed.

169 International Aviation Academy of NZ Ltd

172 Raffles College of Design and Commerce

Ecumenical Board of Theological Studies

177 The Sir Edmund Hillary Outdoor Pursuits

Advanced Training Academy Limited

Naturopathic College of New Zealand

EastBay Rural Education Activities Inc.

182 Te Kohanga Reo National Trust Board

178 The NZ School of Travel & Tourism

170 BEST Pacific Institute of Education Ltd

171 Training For You Limited

174 Lotus Holistic Centre

175 Adventure Education

181 Maata Waka Enterprises

Mara Marketing Limited

Advance Training Centres

188 Stotts Correspondence Education Ltd

186 Gestalt Institute of NZ

Workbase

189 KAAT Trust

179

183

173 Agribusiness Training Limited

Median:



Completion of **Qualifications**

This measure shows the proportion of students in a given year who complete a qualification.

| 85% | | Median: | 82% |
|-----|-----|-------------------------------------|-----|
| 71% | 169 | Lotus Holistic Centre | 50% |
| 71% | 170 | Plant & Food Research | 50% |
| 70% | 170 | Te Kura Motuhake o Te Ataarangi Inc | 50% |
| 69% | 172 | Pacific Training Institute (PTI) | 50% |
| 68% | 173 | Adventure Education | 49% |
| 67% | 174 | Te Ata Hou Trust | 44% |
| 67% | 175 | Nelson Technical Institute Ltd | 44% |
| 67% | 176 | PEI | 42% |
| 66% | 177 | Success Maker Education Centre | 41% |
| 66% | 178 | ICL Business School | 40% |
| 65% | 179 | Queens Academic Group Limited | 39% |
| 64% | 180 | Naturopathic College of New Zealand | 37% |
| 64% | 181 | North Shore Language School | 37% |
| 63% | 182 | Agribusiness Training Limited | 34% |
| 62% | 183 | Computer Power (NZ) Ltd (Spherion) | 34% |
| 62% | 184 | Alphacrucis Limited | 33% |
| 61% | 185 | Te Whare Wananga O Te Pihopatanga | 29% |
| 61% | 186 | Community Colleges New Zealand Ltd | 27% |
| 59% | 187 | Ardmore Flying School | 26% |
| 50% | 188 | Ellipse Institute | 21% |
| 50% | 189 | Stotts Correspondence Education Ltd | 17% |



This measure shows the proportion of students in a given year who progress to study at a higher level after completing a qualification at levels 1 - 4.



This measure shows the proportion of students in a given year that complete a qualification or re-enrol at the same tertiary education organisation in the following year.

Median: 77% Royal Business College Limited 56% Airways Training Centre 56% 55% 171 Aromaflex Academy Alphacrucis Limited 54% Te Whare Wananga O Te Pihopatanga 54% East Auckland Performing Arts Limited 54% Nelson Technical Institute Ltd 53% Catholic Institute of Aotearoa NZ 53% Adventure Education 52% The NZ School of Travel & Tourism 52% Computer Power (NZ) Ltd (Spherion) 51%

ICL Business School

Ellipse Institute

Learning Post Ltd

Success Maker Education Centre

NZ School of Food and Wine Ltd

Occupational Safety Management (NZ) Ltd

Naturopathic College of New Zealand

Ecumenical Board of Theological Studies

Agribusiness Training Limited

Aperfield Montessori Trust

Disclaimer: The results in this report are generated from data submitted by Tertiary Education Organisations. While efforts have been made to verify the information, the Tertiary Education Commission does not attest to the accuracy or completeness of the results

Cutoff Type: Closed Date Effective: 22 June, 2013 Date/Time Created: 09/07/2013 - 16:27

50%

50%

49%

48%

47%

45%

42%

Report Name: TEC-008661-2012-G001-Educational_Performance_Indicators-20130622_closed.pdf
Report Version: 2
Asset ID: M0004v02

Page Title: Educational Performance & Contextual Information





New Zealand Management Academies Organisation Type: Private Training Establishment Year: 2012



This measure shows the proportion of courses in a given year that are successfully completed.

| | | Median: | 85% |
|----|------------------------------------|---------|-----|
| 90 | Computer Power (NZ) Ltd (Spherion) | | 46% |
| 91 | PEI | | 46% |
| 92 | Te Ata Hou Trust | | 44% |
| 93 | Te Whare Wananga O Te Pihopatanga | | 44% |
| 94 | Community Colleges New Zealand Ltd | | 30% |
| 95 | Ellipse Institute | | 24% |
| 96 | Chubb Training Solutions | | 7% |
| 97 | Plant & Food Research | | 0% |
| | | | |



This measure shows the proportion of students in a given year who complete a qualification.

| • | | Median: | 82% |
|---|-----|--|-----|
| , | 190 | Framework Solutions Limited | 17% |
| , | 191 | Taranaki Educare | 10% |
| , | 192 | New Zealand Playcentre Federation Inc | 2% |
| , | 193 | Chubb Training Solutions | 0% |
| , | 193 | Ecumenical Board of Theological Studies | 0% |
| , | 193 | International Aviation Academy of NZ Ltd | 0% |
| , | 193 | KAAT Trust | 0% |
| , | 193 | Learning Post Ltd | |
| | 193 | Workbase | 0% |
| | | | |



This measure shows the proportion of students in a given year who progress to study at a higher level after completing a qualification at levels 1 - 4.



This measure shows the proportion of students in a given year that complete a qualification or re-enrol at the same tertiary education organisation in the following year.

| | Media | an: | 77% |
|-----|---------------------------------------|-----|-----|
| 190 | PEI | | 32% |
| 191 | Framework Solutions Limited | | 31% |
| 192 | Plant & Food Research | | 30% |
| 193 | Literacy Aotearoa | | 28% |
| 194 | Chubb Training Solutions | | 23% |
| 195 | New Zealand Playcentre Federation Inc | | 19% |
| 196 | Avatar Institute of Learning | | 11% |
| 197 | Fashion and Faces International | | 11% |
| 198 | Workbase | | 9% |
| 199 | KAAT Trust | | 0% |

Disclaimer: The results in this report are generated from data submitted by Tertiary Education Organisations. While efforts have been made to verify the information, the Tertiary Education Commission does not attest to the accuracy or completeness of the results.