

### The Private Training Establishment sector

Year: 2013

Fund: Student Achievement




Level 1-2 76% Level 3-4 82% Level 5-6 82% Level 7-8 87%

This measure shows the proportion of courses in a given year that are successfully completed.

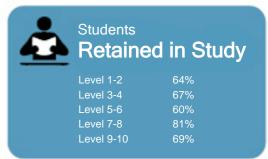


This measure shows the proportion of students in a given year who complete a qualification.

Level 9-10



This measure shows the proportion of students in a given year who progress to study at a higher level after completing a qualification at levels 1 - 4.



This measure shows the proportion of students in a given year that complete a qualification or re-enrol at the same tertiary education organisation in the following year.

### About the Private Training Establishment sector Government expectations of the Private Training Establishment sector

In 2013 the TEC funded 198 Private Training Establishments (PTEs) through its Student Achievement Component fund...

.The size and characteristics of PTEs vary. Smaller specialised PTEs may offer a single qualification for fewer than 20 equivalent full-time students (EFTS). The largest PTEs may offer a range of qualifications to over a thousand EFTS. For these reasons comparing PTEs may be difficult.

The government expects PTEs to:

44%

- Work with employers to ensure provision meets employment and industry needs
- Get at-risk young people into a career or further education
- Enable Maori and Pasifika learners to progress from foundation level education to higher levels of learning
- Improve adult literacy and numeracy

#### **Tertiary Education Strategy**

The Tertiary Education Strategy (TES) sets high expectations for TEO performance and prioritises an outcomes focus especially for industry, Maori and Pasifika learners and at risk young people.

#### Context

Number of students in total: 48,070

Number of equivalent full- time student places: 27,889

Student ethnicity*		Level of study	
European	53%	Level 1-2	6%
Maori	29%	Level 3-4	47%
Pacific	18%	Level 5-6	30%
Asian	9%	Level 7-8	16%
Other	4%	Level 9-10	0%

<sup>\*</sup>Total may exceed 100% as some students identify with more than one ethnicity.

Disclaimer: The results in this report are generated from data submitted by Tertiary Education Organisations. While efforts have been made to verify the information, the Tertiary Education Commission does not attest to the accuracy or completeness of the results

Report Version: 1
Asset ID: M0001v01





### **Alpha Training Centre**

Organisation Type: **Private Training Establishment**Year: **2013** Fund: **Student Achievement Component** 




This measure shows the proportion of courses in a given year that are successfully completed.



This measure shows the proportion of students in a given year who complete a qualification.



This measure shows the proportion of students in a given year who progress to study at a higher level after completing a qualification at levels 1 - 4.

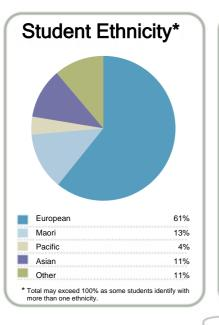


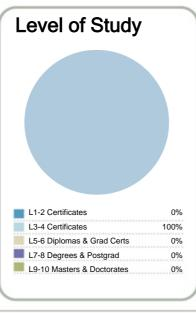
This measure shows the proportion of students in a given year that complete a qualification or re-enrol at the same tertiary education organisation in the following year.

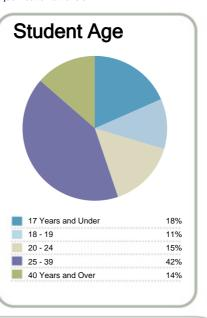
# Context EFTS\*: 10 Students: 23

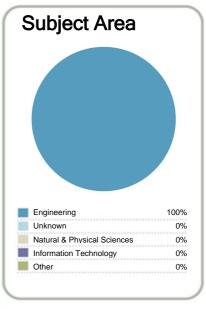
Further information about student characteristics may be available on the organisation's website.

\* Number of equivalent full time students.











Contacts

A Website is not available for this organisation.

Disclaimer: The results in this report are generated from data submitted by Tertiary Education Organisations. While efforts have been made to verify the information, the Tertiary Education Commission does not attest to the accuracy or completeness of the results.

Report Name: TEC-008816-2013-G001-Educational\_Performance\_Indicators-20140623\_closed\_SAC.pdf

Report Version: 2
Asset ID: M0002v02





## **Alpha Training Centre**

Organisation Type: Private Training Establishment Year: 2013 Fund: Student Achievement Component



This measure shows the proportion of courses in a given year that are successfully completed.



#### Completion of Qualifications

This measure shows the proportion of students in a given year who complete a qualification.



This measure shows the proportion of students in a given year who progress to study at a higher level after completing a



This measure shows the proportion of students in a given year that complete a qualification or re-enrol at the same tertiary the following year.

Median: 77%

	·						quali	fication at levels 1 - 4.	Ū		edu	cation organisation in the
	Median	: 85%			Median:	80%			Median:	23%		
1	Helicopter Flight Training Limited	100%	1	Agribusiness Training Limited		100%	1	Laidlaw College Incorporated		95%	1	Evolution School of Holistic
1	Manaakitanga Aotearoa Charitable Trust	100%	1	Air Hawke's Bay Ltd		100%	2	Manaakitanga Aotearoa Charitable Trust		90%	1	KAAT Trust
1	New Zealand School of Radio Limited	100%	1	AIS St Helens		100%	3	Whitecliffe College of Arts and Design		88%	1	Manaakitanga Aotearoa Ch
1	New Zealand Training Centre	100%	1	Alphacrucis Limited		100%	4	Peter Minturn (NZ) Goldsmith School		83%	1	Nelson Aviation College
1	Palmerston North School of Design Ltd	100%	1	AMS Group Training		100%	5	ACG Yoobee School of Design.		81%	1	Skills 4 Work Incorporated
1	Pathways Bible and Mission College	100%	1	College of Law NZ		100%	6	NZ School of Outdoor Studies Limited		80%	1	Southern Wings Limited
1	Rapu Ki Rua Institute	100%	1	Eastwest Coll of Intercultural Studies		100%	7	Hungry Creek Art and Crafts School		67%	1	Trinity Methodist Theologic
1	Royal Business College Limited	100%	1	EDENZ Colleges Ltd		100%	8	Patricks School of Hairdressing Limited		65%	8	College of Law NZ
1	Safety N Action Limited	100%	1	EnterpriseMIT		100%	9	The Sir Edmund Hillary Outdoor Pursuits		64%	9	New Zealand College of Ch
1	Safety 'n Action Limited	100%	1	ICL Business School		100%	10	Alphacrucis Limited		63%	10	NZ School of Outdoor Stud
1	Taranaki Educare	100%	1	Institute of Professional Legal Studies		100%	11	New Zealand Management Academies		58%	11	Techtorium NZ Institute of I
1	Te Ata Hou Trust	100%	1	Kyrewood Equestrian Centre Limited		100%	12	New Zealand Career College Ltd		57%	12	HLC
13	Eastwest Coll of Intercultural Studies	99%	1	Nelson Aviation College		100%	13	The Learning Connexion Limited		55%	13	Institute of Professional Leg
14	Techtorium NZ Institute of IT Ltd	99%	1	New Zealand College of Chiropractic		100%	14	Faith Bible College		50%	14	Air Hawke's Bay Ltd
15	NZ School of Outdoor Studies Limited	99%	1	New Zealand Management Academies		100%	14	Lotus Holistic Centre		50%	15	Toi Whakaari: NZ Drama S
16	Literacy Aotearoa	99%	1	New Zealand School of Radio Limited		100%	14	Te Ata Hou Trust		50%	16	International Aviation Acad
17	New Zealand College of Chiropractic	98%	1	New Zealand Tertiary College Limited		100%	17	Te Wananga Takiura		49%	17	Mr Barber Training Centre
18	College of Law NZ	97%	1	New Zealand Training Centre		100%	18	Martin-Hautus		47%	18	EDENZ Colleges Ltd
19	Alpha Training Centre	97%	1	North Shore International Academy (NSIA)		100%	19	Design and Arts College of NZ Ltd		45%	19	Eastwest Coll of Intercultur
20	NZ Inst of Electrolysis & Beauty Therapy	96%	1	North Shore Language School		100%	20	International Travel College of NZ		44%	20	Sir George Seymour Colleg
21	The College of Future Learning NZ Ltd	96%	1	NZ College of Massage		100%	21	Servilles Academy Limited		43%	21	Travel Careers & Training I
22	South Pacific Bible College	95%	1	NZ School of Acupuncture & TCM		100%	22	Excel Ministries - Performing Arts		42%	22	Kyrewood Equestrian Cent
23	Peter Minturn (NZ) Goldsmith School	95%	1	Pacific Int Hotel Management School Ltd		100%	23	Alphacrucis International College		41%	23	South Seas Film & Televisi
24	Nelson Aviation College	95%	1	Palmerston North School of Design Ltd		100%	24	The Hairdressing College		41%	24	Academy of Diving Trust

stic Therapies 100% 100% Charitable Trust 100% 100% 100% 100% 100% gical College Chiropractic tudies Limited of IT Ltd 96% Legal Studies 96% 96% a School ademy of NZ Ltd 94% 93% Itural Studies 93% llege 93% ng Limited 93% entre Limited 92% vision School Ltd 91%

Disclaimer: The results in this report are generated from data submitted by Tertiary Education Organisations. While efforts have been made to verify the information, the Tertiary Education Commission does not attest to the accuracy or completeness of the results.

Report Name: TEC-008816-2013-G001-Educational Performance Indicators-20140623 closed SAC.pdf Report Version: 2 Page Title: Educational Performance & Contextual Information Asset ID: M0004v02





# **Alpha Training Centre**

Organisation Type: **Private Training Establishment**Year: **2013** Fund: **Student Achievement Component** 



This measure shows the proportion of courses in a given year that are successfully completed.



# Completion of **Qualifications**

This measure shows the proportion of students in a given year who complete a qualification.



This measure shows the proportion of students in a given year who progress to study at a higher level after completing a qualification at levels 1 - 4.



This measure shows the proportion of students in a given year that complete a qualification or re-enrol at the same tertiary education organisation in the following year.

91% 91% 91% 90%

89% 89% 89%

89% 88%

88%

87% 86% 86%

								quali	lication
		Median:	85%			Median:	80%		
25	Institute of Professional Legal Studies		95%	1	Pathways Bible and Mission College		100%	25	Advanc
26	Patricks School of Hairdressing Limited		95%	1	Quantum Education Group QT Limited		100%	25	AIS St
27	Quantum Education Group Limited		95%	1	Raffles College of Design and Commerce		100%	25	Compu
28	Quantum Education Group QT Limited		95%	1	Rangi Ruru Early Childhood College		100%	25	Palmer
29	North Shore International Academy (NSIA)		94%	1	Rapu Ki Rua Institute		100%	25	Te Kura
30	School of Business Ltd		94%	1	Safety 'n Action Limited		100%	30	Acader
31	Toi Whakaari: NZ Drama School		94%	1	South Pacific Bible College		100%	31	ITTI
32	Rangi Ruru Early Childhood College		94%	1	South Pacific College of Natural Medicin		100%	32	New Z
33	North Shore Language School		94%	1	Te Tari Puna Ora O Aotearoa/NZ Childcare		100%	33	Naturo
34	Tectra Limited		94%	1	The College of Future Learning NZ Ltd		100%	34	Sir Geo
35	Ardmore Flying School		94%	1	The Cut Above Academy Limited		100%	35	Advanc
36	Quantum Education Group ES Ltd		94%	1	Tipu Ora		100%	35	Praxis
37	Pacific Int Hotel Management School Ltd		94%	1	Training For You Limited		100%	37	Travel
38	CTC Aviation Training (NZ) Limited		93%	1	Trinity Methodist Theological College		100%	38	The Co
39	EnterpriseMIT		93%	1	Waikato Aero Club (Inc)		100%	39	Lifeway
40	Martin-Hautus		93%	1	Whitecliffe College of Arts and Design		100%	40	Workfo
41	Auckland City Training School		93%	41	NZ School of Outdoor Studies Limited		99%	41	BEST F
42	Mr Barber Training Centre		93%	42	Blueprint for Learning		99%	42	English
43	New Zealand College of Chinese Medicine		93%	43	Skills 4 Work Incorporated		99%	42	Raffles
44	Sir George Seymour College		93%	44	Good Shepherd College - Te Hepara Pai		97%	44	Avonm
45	Harrington\Vaughan Academy of Hairdress		92%	45	Sir George Seymour College		97%	45	Ministry
46	CPS Training		92%	46	Toi Whakaari: NZ Drama School		96%	46	Agricul
47	Whitecliffe College of Arts and Design		92%	47	NZ Inst of Electrolysis & Beauty Therapy		96%	47	Turang
48	South Seas Film & Television School Ltd		92%	48	Patricks School of Hairdressing Limited		96%	48	Evolution

		Median:	23%			Median
25	Advanced Training Academy Limited		40%	25	Blueprint for Learning	
25	AIS St Helens		40%	26	The Hairdressing College	
25	Computer Power (NZ) Ltd (Spherion)		40%	27	NZ Inst of Electrolysis & Beauty Therapy	
25	Palmerston North School of Design Ltd		40%	28	School of Business Ltd	
25	Te Kura Motuhake o Te Ataarangi Inc		40%	29	Ministry Training College Of Nz	
30	Academy Group (NZ) Limited		40%	30	The Sir Edmund Hillary Outdoor Pursuits	
31	ΙΤΤΙ		39%	31	Harrington\Vaughan Academy of Hairdress	
32	New Zealand Welding School		38%	31	New Zealand School of Radio Limited	
33	Naturopathic College of New Zealand		37%	33	Te Tari Puna Ora O Aotearoa/NZ Childcare	
34	Sir George Seymour College		37%	34	Taruna College	
35	Advance Training Centres		36%	35	Queenstown Resort College	
35	Praxis		36%	36	Waikato School of Hairdressing Limited	
37	Travel Careers & Training Limited		36%	37	Animation College New Zealand Limited	
38	The College of Future Learning NZ Ltd		35%	38	AMES Training and Resource Centre Ltd	
39	Lifeway College		34%	39	Alpha Training Centre	
40	Workforce Development Limited		34%	40	ΙΤΤΙ	
41	BEST Pacific Institute of Education Ltd		34%	41	Pathways Bible and Mission College	
42	English Teaching College		33%	42	Peter Minturn (NZ) Goldsmith School	
42	Raffles College of Design and Commerce		33%	43	New Zealand Tertiary College Limited	
44	Avonmore Tertiary Institute		32%	44	Rangi Ruru Early Childhood College	
45	Ministry Training College Of Nz		32%	45	Quantum Education Group QT Limited	
46	Agriculture New Zealand		31%	46	South Pacific Bible College	
47	Turanga Ararau		31%	47	South Pacific College of Natural Medicin	
48	Evolution School of Holistic Therapies		31%	48	Praxis	

Disclaimer: The results in this report are generated from data submitted by Tertiary Education Organisations. While efforts have been made to verify the information, the Tertiary Education Commission does not attest to the accuracy or completeness of the results.





# **Alpha Training Centre**

Organisation Type: **Private Training Establishment**Year: **2013** Fund: **Student Achievement Component** 



This measure shows the proportion of courses in a given year that are successfully completed.



# Completion of **Qualifications**

This measure shows the proportion of students in a given year who complete a qualification.



This measure shows the proportion of students in a given year who progress to study at a higher level after completing a qualification at levels 1 - 4.



This measure shows the proportion of students in a given year that complete a qualification or re-enrol at the same tertiary education organisation in the following year.

lilal	are successiuily completed.		WIIO	complete a qualification.				fication at levels 1 - 4.	j a		education organisation in the following year.	arrie tertiary	,
	Mediar	n: 85%		M	ledian:	80%		Med	ian: 2	3%		Median:	77%
49	New Zealand Inst of Fashion Tech Ltd	92%	49	Anamata PTE - Whakatane		95%	49	Harrington\Vaughan Academy of Hairdress	3	0%	49 Porse ECE Training (NZ) Limited		85%
50	Land Based Training Limited	92%	50	The Learning Connexion Limited		95%	50	Academy of Diving Trust	3	0%	50 Te Wananga Takiura		85%
51	Blueprint for Learning	91%	51	Alpha Training Centre		94%	51	New Zealand School of Education Limited	3	0%	51 Solomon Group		85%
52	Good Shepherd College - Te Hepara Pai	91%	52	Wellpark College		93%	52	Tipu Ora	2	9%	51 Vineyard College		85%
53	People Potential Limited	91%	53	ATC New Zealand		93%	53	The Hairdressing Academy & Col of Beauty	2	9%	53 International Pacific College NZ		85%
54	Kyrewood Equestrian Centre Limited	91%	54	Mr Barber Training Centre		92%	54	Auckland City Training School	2	8%	54 The Cut Above Academy Limited		84%
55	Air Hawke's Bay Ltd	91%	55	Manaakitanga Aotearoa Charitable Trust		91%	54	New Zealand Inst of Fashion Tech Ltd	2	8%	55 Ashton Warner Nanny Academy		84%
56	New Zealand Tertiary College Limited	90%	56	Porse ECE Training (NZ) Limited		91%	56	Action Adventure	2	8%	56 Good Shepherd College - Te Hepara Pai		84%
57	Te Kura Motuhake o Te Ataarangi Inc	90%	57	Land Based Training Limited		91%	57	Mara Marketing Limited	2	8%	57 Mahurangi Technical Institute		84%
58	Academy of Diving Trust	90%	58	Te Ata Hou Trust		91%	58	EastBay Rural Education Activities Inc.	2	7%	58 Tipu Ora		84%
59	Aperfield Montessori Trust	90%	59	Ashton Warner Nanny Academy		91%	59	New Zealand Institute of Sport	2	7%	59 New Zealand Inst of Fashion Tech Ltd		83%
60	Animation College New Zealand Limited	89%	60	Harrington\Vaughan Academy of Hairdress		91%	60	DAS International Academy	2	7%	60 Servilles Academy Limited		83%
61	New Zealand Management Academies	89%	61	Peter Minturn (NZ) Goldsmith School		90%	61	The Cut Above Academy Limited	2	7%	61 Hair to Train		83%
62	Faith Bible College	89%	62	Auckland City Training School		90%	62	Quantum Education Group ES Ltd	2	7%	62 NZ Graduate School of Education Limited		83%
63	South Pacific College of Natural Medicin	89%	63	NZ College of Early Childhood Education		90%	63	Training For You Limited	2	6%	63 ACG Yoobee School of Design.		83%
64	NZ School of Food and Wine Ltd	89%	64	Community Colleges New Zealand Ltd		90%	64	NZ Institute of Education 2007 Limited	2	6%	64 Safety 'n Action Limited		83%
65	Southern Wings Limited	89%	65	Advanced Training Academy Limited		88%	65	Onsite Education	2	5%	65 Palmerston North School of Design Ltd		83%
66	New Zealand Career College Ltd	89%	66	People Potential Limited		88%	66	Anamata PTE - Whakatane	2	5%	66 International College of Camille		82%
67	Academy Group (NZ) Limited	89%	67	International College of Camille		88%	67	Adventure Education	2	4%	67 AIS St Helens		82%
68	EDENZ Colleges Ltd	89%	68	Academy Group (NZ) Limited		88%	68	NZ College of Massage	2	4%	68 Whitecliffe College of Arts and Design		82%
69	Vineyard College	89%	69	School of Business Ltd		87%	69	The Professional Bar & Restaurant School	2	4%	69 Media Design School Limited		82%
70	International Aviation Academy of NZ Ltd	89%	70	Carey Baptist College		87%	70	Corporate Academy Group	2	3%	70 People Potential Limited		82%
71	Evolution School of Holistic Therapies	89%	71	Vineyard College		87%	71	ATC New Zealand	2	3%	71 New Zealand Career College Ltd		82%
72	Action Adventure	89%	72	Waikato Institute for Leisure and Sport		87%	72	People Potential Limited	2	3%	72 AMS Group Training		82%

Disclaimer: The results in this report are generated from data submitted by Tertiary Education Organisations. While efforts have been made to verify the information, the Tertiary Education Commission does not attest to the accuracy or completeness of the results.





## **Alpha Training Centre**

Organisation Type: Private Training Establishment Year: 2013 Fund: Student Achievement Component



This measure shows the proportion of courses in a given year that are successfully completed.



#### Completion of Qualifications

This measure shows the proportion of students in a given year who complete a qualification.



This measure shows the proportion of students in a given year who progress to study at a higher level after completing a



This measure shows the proportion of students in a given year that complete a qualification or re-enrol at the same tertiary education organisation in the following year.

						quali	fication at levels 1 - 4.
	Mediar	: 85%		Median	80%		
73	Crown Institute of Studies	89%	73	Excel Ministries - Performing Arts	86%	73	Auckland Hotel & Chefs Training School
74	Ashton Warner Nanny Academy	89%	74	NZ School of Food and Wine Ltd	86%	73	MSL Training Ltd
75	Bethlehem Institute Limited	88%	75	International Travel College of NZ	86%	73	New Zealand College of Chinese Medicine
76	Tipu Ora	88%	76	Academy of Diving Trust	86%	73	Te Roopu A Iwi o Te Arawa
77	Queens Academic Group Limited	88%	77	Te Wananga Takiura	86%	73	Wellington Nannies College Limited
78	The Cut Above Academy Limited	88%	78	New Zealand Career College Ltd	86%	78	Quantum Education Group Limited
79	Te Wananga Takiura	88%	79	Corporate Academy Group	86%	79	Hair to Train
80	Te Tari Puna Ora O Aotearoa/NZ Childcare	88%	80	Taruna College	86%	80	Ashton Warner Nanny Academy
81	Sue's Computer Training Company	87%	81	Quantum Education Group ES Ltd	85%	81	Learning Post Ltd
82	Praxis	87%	82	Aronui Technical Training Centre	85%	82	Netcor Campus (NZ Education & Tourism)
83	International College of Camille	87%	83	South Seas Film & Television School Ltd	85%	83	PEI
84	Laidlaw College Incorporated	87%	84	Animation College New Zealand Limited	85%	84	Elliott Hairdressing Training Centre Ltd
85	Waikato School of Hairdressing Limited	87%	85	Ministry Training College Of Nz	85%	85	Quantum Education Group QT Limited
86	New Zealand Skydiving School Ltd	86%	86	ACG Yoobee School of Design.	83%	86	Metro Training Services (MTS)
87	New Zealand Institute of Sport	86%	87	Faith Bible College	83%	87	North Shore Language School
88	Raffles College of Design and Commerce	86%	88	Sue's Computer Training Company	83%	88	Waikato School of Hairdressing Limited
89	Waikato Institute for Leisure and Sport	86%	89	The Hairdressing College	83%	89	Rapu Ki Rua Institute
90	Air New Zealand Aviation Institute	86%	90	Waikato School of Hairdressing Limited	83%	90	EDENZ Colleges Ltd
91	Carey Baptist College	86%	91	EastBay Rural Education Activities Inc.	81%	91	Te Kohanga Reo National Trust Board
92	Advanced Training Academy Limited	86%	92	New Zealand Skydiving School Ltd	81%	92	Tectra Limited
93	The Sir Edmund Hillary Outdoor Pursuits	86%	93	NZ Institute of Education 2007 Limited	81%	93	Taratahi Agricultural Training Centre
94	International Pacific College NZ	86%	94	New Zealand Institute of Sport	81%	94	Vineyard College
95	HLC	86%	95	Praxis	80%	95	Waikato Institute for Leisure and Sport
96	Trinity Methodist Theological College	86%	96	G & H Training	80%	96	Aromaflex Academy

	· ·	Median:	23%	
73	Auckland Hotel & Chefs Training School		22%	7
73	MSL Training Ltd		22%	7
73	New Zealand College of Chinese Medicine		22%	7
73	Te Roopu A Iwi o Te Arawa		22%	7
73	Wellington Nannies College Limited		22%	7
78	Quantum Education Group Limited		22%	7
79	Hair to Train		22%	7
80	Ashton Warner Nanny Academy		21%	8
81	Learning Post Ltd		20%	8
82	Netcor Campus (NZ Education & Tourism)		19%	8
83	PEI		19%	8
84	Elliott Hairdressing Training Centre Ltd		18%	8
85	Quantum Education Group QT Limited		18%	8
86	Metro Training Services (MTS)		18%	8
87	North Shore Language School		18%	8
88	Waikato School of Hairdressing Limited		17%	8
89	Rapu Ki Rua Institute		16%	8
90	EDENZ Colleges Ltd		15%	9
91	Te Kohanga Reo National Trust Board		15%	9
92	Tectra Limited		15%	9
93	Taratahi Agricultural Training Centre		15%	9
94	Vineyard College		14%	9
95	Waikato Institute for Leisure and Sport		14%	9
96	Aromaflex Academy		14%	9

Median: 77% 73 MSL Training Ltd 82% NZ School of Food and Wine Ltd 82% 82% Te Roopu A Iwi o Te Arawa NZ School of Acupuncture & TCM 82% 82% Construction Trade Training Unit Gestalt Institute of NZ Excel Ministries - Performing Arts 82% Academy Group (NZ) Limited 82% Land Based Training Limited 81% Pacific Int Hotel Management School Ltd 81% Bethlehem Institute Limited 81% Hungry Creek Art and Crafts School 81% Air New Zealand Aviation Institute 81% Wellcare Education Limited 80% Target Education 80% Ag Challenge Limited 80% Wellington Nannies College Limited 79% New Zealand Training Centre 79% Action Adventure 79% The National School of Aesthetics 79% Wellpark College 78% Lifeway College Faith Bible College 78% 96 Anamata PTE - Whakatane

Disclaimer: The results in this report are generated from data submitted by Tertiary Education Organisations. While efforts have been made to verify the information, the Tertiary Education Commission does not attest to the accuracy or completeness of the results.





## **Alpha Training Centre**

Organisation Type: **Private Training Establishment**Year: **2013** Fund: **Student Achievement Component** 



This measure shows the proportion of courses in a given year that are successfully completed.



# Completion of **Qualifications**

This measure shows the proportion of students in a given year who complete a qualification.



This measure shows the proportion of students in a given year who progress to study at a higher level after completing a qualification at levels 1 - 4.



This measure shows the proportion of students in a given year that complete a qualification or re-enrol at the same tertiary education organisation in the following year.

								fication at levels 1 - 4.	9		edu	ication organisation in the following year.	, ,	
	Mediar	n: 85%			Median:	80%		N	Median:	23%			Median:	77%
97	Catholic Institute of Aotearoa NZ	86%	97	Taranaki Educare		80%	97	Crown Institute of Studies		13%	97	CPS Training		78%
98	AMS Group Training	86%	98	Auckland Hotel & Chefs Training School		79%	98	Whitireia New Zealand Limited		13%	98	North Shore International Academy (NSIA)		78%
99	NZ School of Acupuncture & TCM	86%	99	New Zealand Welding School		79%	99	Agribusiness Training Limited		12%	99	NZ Institute of Education 2007 Limited		78%
100	NZ Institute of Education 2007 Limited	86%	100	Air New Zealand Aviation Institute		79%	100	National College of Security Personnel		11%	100	Rapu Ki Rua Institute		77%
101	Airways Training Centre	85%	101	Advance Training Centres		79%	101	School of Business Ltd		11%	101	Auckland Hotel & Chefs Training School		77%
102	The Learning Connexion Limited	85%	102	Bethlehem Institute Limited		79%	102	Nelson Technical Institute Ltd		11%	102	Quantum Education Group Limited		77%
103	Porse ECE Training (NZ) Limited	85%	103	Waikato Institute of Education		79%	103	Samala Robinson Academy Ltd		10%	103	Laidlaw College Incorporated		77%
104	Servilles Academy Limited	85%	104	MSL Training Ltd		79%	104	Polyethnic Institute of Studies		10%	104	Polyethnic Institute of Studies		76%
105	International Travel College of NZ	85%	105	Quantum Education Group Limited		78%	104	Stotts Correspondence Education Ltd		10%	105	New Zealand Institute of Sport		76%
106	Taruna College	84%	106	Avonmore Tertiary Institute		78%	106	Air New Zealand Aviation Institute		10%	106	ATC New Zealand		76%
107	Bay of Plenty College of Homeopathy Ltd	84%	107	Servilles Academy Limited		78%	107	Waikato Institute of Education		10%	107	International Travel College of NZ		76%
108	Fairview Educational Services Limited	84%	108	NZ Graduate School of Education Limited		77%	108	Kyrewood Equestrian Centre Limited		9%	108	Netcor Campus (NZ Education & Tourism)		76%
109	Ag Challenge Limited	84%	109	Agriculture New Zealand		77%	108	NZ Inst of Electrolysis & Beauty Therapy		9%	109	The College of Future Learning NZ Ltd		76%
110	Maata Waka Enterprises	84%	110	Martin-Hautus		77%	108	Solomon Group		9%	110	Tectra Limited		76%
111	MSL Training Ltd	84%	111	SAE Institute		76%	111	New Zealand School of Radio Limited		8%	111	New Zealand College of Chinese Medicine		75%
112	Wellpark College	83%	112	Adventure Education		75%	112	Ag Challenge Limited		8%	112	New Zealand Management Academies		75%
113	The Hairdressing College	83%	113	Hungry Creek Art and Crafts School		75%	112	Elite Int School Of Beauty Therapy		8%	113	Corporate Academy Group		75%
114	Excel Ministries - Performing Arts	83%	114	Turanga Ararau		75%	114	Mahurangi Technical Institute		8%	113	CTC Aviation Training (NZ) Limited		75%
115	New Zealand Playcentre Federation Inc	83%	115	Catholic Institute of Aotearoa NZ		75%	115	Land Based Training Limited		7%	113	Martin-Hautus		75%
116	Queenstown Resort College	83%	116	The National School of Aesthetics		75%	116	Trade Education Limited		7%	113	Trade Education Limited		75%
117	AIS St Helens	83%	117	KAAT Trust		75%	117	Aronui Technical Training Centre		7%	117	Auckland City Training School		74%
118	Media Design School Limited	82%	118	English Teaching College		75%	118	NZ School of Food and Wine Ltd		7%	118	Royal Business College Limited		74%
119	Hungry Creek Art and Crafts School	82%	119	Polyethnic Institute of Studies		74%	119	Community Colleges New Zealand Ltd		6%	119	Turanga Ararau		74%
120	English Teaching College	82%	120	Ag Challenge Limited		74%	120	Porse ECE Training (NZ) Limited		6%	120	New Zealand Skydiving School Ltd		73%

Disclaimer: The results in this report are generated from data submitted by Tertiary Education Organisations. While efforts have been made to verify the information, the Tertiary Education Commission does not attest to the accuracy or completeness of the results.

Report Name: TEC-008816-2013-G001-Educational\_Performance\_Indicators-20140623\_closed\_SAC.pdf

Report Version: 2

Asset ID: M0004v02

Page Title: Educational Performance & Contextual Information

Date/Tin





# **Alpha Training Centre**

Organisation Type: Private Training Establishment Year: 2013 Fund: Student Achievement Component



This measure shows the proportion of courses in a given year that are successfully completed.



#### Completion of Qualifications

This measure shows the proportion of students in a given year who complete a qualification.



This measure shows the proportion of students in a given year who progress to study at a higher level after completing a qualification at levels 1 - 4.



This measure shows the proportion of students in a given year that complete a qualification or re-enrol at the same tertiary

		Median:	85%			Median:	80%
121	Turanga Ararau		82%	121	Techtorium NZ Institute of IT Ltd		73%
122	NZ College of Massage		82%	122	Literacy Aotearoa		73%
123	Aromaflex Academy		82%	123	Te Roopu A Iwi o Te Arawa		73%
124	ACG Yoobee School of Design.		82%	124	Taratahi Agricultural Training Centre		72%
125	Auckland Hotel & Chefs Training School		82%	125	Construction Trade Training Unit		72%
126	The National School of Aesthetics		81%	126	Workforce Development Limited		71%
127	Target Education		81%	127	Fairview Educational Services Limited		71%
128	Advance Training Centres		81%	128	Premier Hairdressing Academy		71%
129	Skills 4 Work Incorporated		81%	129	Lotus Holistic Centre		71%
130	Corporate Academy Group		81%	130	Solomon Group		71%
131	NZ Graduate School of Education Limited		81%	131	Tectra Limited		70%
132	Taratahi Agricultural Training Centre		81%	132	The Sir Edmund Hillary Outdoor Pursuits		70%
133	Solomon Group		81%	133	Evolution School of Holistic Therapies		70%
134	Ministry Training College Of Nz		81%	134	Netcor Campus (NZ Education & Tourism)		70%
135	Nelson Technical Institute Ltd		81%	135	Onsite Education		70%
136	Agriculture New Zealand		81%	136	The Hairdressing Academy & Col of Beauty		69%
137	Design and Arts College of NZ Ltd		81%	137	Design and Arts College of NZ Ltd		68%
138	NZ College of Early Childhood Education		80%	138	Elite Int School Of Beauty Therapy		68%
139	Waikato Institute of Education		80%	139	New Zealand School of Education Limited		68%
140	Adventure Education		80%	140	Hair to Train		67%
141	Naturopathic College of New Zealand		80%	141	CPS Training		67%
142	New Zealand School of Education Limited		80%	142	Ardmore Flying School		66%
143	Te Roopu A Iwi o Te Arawa		80%	143	Whitireia New Zealand Limited		65%
144	Polyethnic Institute of Studies		80%	144	Safety N Action Limited		65%

	Median:	23%
121	Taruna College	5%
122	Blueprint for Learning	5%
123	Target Education	5%
124	Premier Hairdressing Academy	5%
125	Safety 'n Action Limited	5%
126	Mr Barber Training Centre	5%
127	Wellcare Education Limited	4%
128	AMS Group Training	4%
129	International College of Camille	3%
130	Construction Trade Training Unit	3%
131	G & H Training	2%
132	Alpha Training Centre	0%
132	Ellipse Institute	0%
132	Fairview Educational Services Limited	0%
132	Framework Solutions Limited	0%
132	HLC	0%
132	New Zealand Tertiary College Limited	0%
132	Pacific Training Institute (PTI)	0%
132	Plant & Food Research	0%
132	Success Maker Education Centre	0%

edu	cation organisation in the following year.		
		Median:	77%
121	Premier Hairdressing Academy		73%
122	Quantum Education Group ES Ltd		73%
123	Design and Arts College of NZ Ltd		73%
124	Aronui Technical Training Centre		73%
125	NZ College of Massage		72%
126	Elliott Hairdressing Training Centre Ltd		72%
127	Avonmore Tertiary Institute		72%
128	Agriculture New Zealand		72%
129	Bay of Plenty College of Homeopathy Ltd		71%
129	Onsite Education		71%
129	Sue's Computer Training Company		71%
132	Carey Baptist College		71%
133	Training For You Limited		71%
134	Patricks School of Hairdressing Limited		71%
134	Vet Nurse plus Limited		71%
136	New Zealand Welding School		71%
137	Waikato Institute for Leisure and Sport		71%
138	Samala Robinson Academy Ltd		71%
139	Raffles College of Design and Commerce		71%
140	G & H Training		71%
141	Whitireia New Zealand Limited		70%
142	SAE Institute		69%
143	The Learning Connexion Limited		68%
144	Advanced Training Academy Limited		68%

Disclaimer: The results in this report are generated from data submitted by Tertiary Education Organisations. While efforts have been made to verify the information, the Tertiary Education Commission does not attest to the accuracy or completeness of the results.

Report Name: TEC-008816-2013-G001-Educational Performance Indicators-20140623 closed SAC.pdf Report Version: 2 Page Title: Educational Performance & Contextual Information Asset ID: M0004v02





## **Alpha Training Centre**

Organisation Type: Private Training Establishment Year: 2013 Fund: Student Achievement Component



This measure shows the proportion of courses in a given year that are successfully completed.



#### Completion of Qualifications

This measure shows the proportion of students in a given year who complete a qualification.

	M	edian:	85%		M	Лedian:	80%
145	Elite Int School Of Beauty Therapy		80%	145	DAS International Academy		65%
146	New Zealand Welding School		80%	146	Gestalt Institute of NZ		65%
147	Onsite Education		79%	147	SENZ Training and Employment Centre		65%
148	The Hairdressing Academy & Col of Beauty		79%	148	International Pacific College NZ		65%
149	ATC New Zealand		79%	149	Vet Nurse plus Limited		65%
150	East Auckland Performing Arts Limited		78%	150	Crown Institute of Studies		64%
151	SAE Institute		78%	151	VETEL		64%
152	Aronui Technical Training Centre		78%	152	Action Adventure		62%
153	Lotus Holistic Centre		78%	153	Samala Robinson Academy Ltd		61%
154	Samala Robinson Academy Ltd		78%	154	Wellcare Education Limited		61%
155	Lifeway College		77%	155	Alphacrucis International College		59%
156	G & H Training		77%	156	The Professional Bar & Restaurant School		58%
157	Training For You Limited		77%	157	Nelson Technical Institute Ltd		58%
158	National College of Security Personnel		75%	158	East Auckland Performing Arts Limited		58%
159	Anamata PTE - Whakatane		75%	159	BEST Pacific Institute of Education Ltd		57%
160	ΙΤΤΙ		75%	160	Te Kohanga Reo National Trust Board		57%
161	Netcor Campus (NZ Education & Tourism)		75%	161	Te Kura Motuhake o Te Ataarangi Inc		57%
162	Hair to Train		74%	162	Pacific Training Institute (PTI)		56%
163	Avonmore Tertiary Institute		73%	163	National College of Security Personnel		55%
164	Workforce Development Limited		73%	164	Royal Business College Limited		55%
165	DAS International Academy		73%	165	Target Education		54%
166	Gestalt Institute of NZ		72%	166	Future Skills Academy Limited		54%
167	Alphacrucis International College		72%	167	Elliott Hairdressing Training Centre Ltd		52%
168	Vet Nurse plus Limited		71%	168	Lifeway College		52%



This measure shows the proportion of students in a given year who progress to study at a higher level after completing a qualification at levels 1 - 4.



This measure shows the proportion of students in a given year that complete a qualification or re-enrol at the same tertiary education organisation in the following year.

Median: 77% New Zealand School of Education Limited 66% Crown Institute of Studies 66% Taratahi Agricultural Training Centre 66% Fairview Educational Services Limited 65% The Hairdressing Academy & Col of Beauty 65% DAS International Academy Maata Waka Enterprises 65% Waikato Institute of Education 64% The Film School 64% Workforce Development Limited 63% Adventure Education 62% Te Kohanga Reo National Trust Board 62% NZ College of Early Childhood Education 62% Aromaflex Academy 60% East Auckland Performing Arts Limited 60% Te Ata Hou Trust 60% Elite Int School Of Beauty Therapy 59% Queens Academic Group Limited 59% Te Wananga Whare Tapere O Takitimu 59% Te Kura Motuhake o Te Ataarangi Inc EastBay Rural Education Activities Inc. 58% National College of Security Personnel ICL Business School 57% The Professional Bar & Restaurant School

Disclaimer: The results in this report are generated from data submitted by Tertiary Education Organisations. While efforts have been made to verify the information, the Tertiary Education Commission does not attest to the accuracy or completeness of the results.

Report Name: TEC-008816-2013-G001-Educational Performance Indicators-20140623 closed SAC.pdf Report Version: 2 Page Title: Educational Performance & Contextual Information Asset ID: M0004v02





# **Alpha Training Centre**

Organisation Type: **Private Training Establishment**Year: **2013** Fund: **Student Achievement Component** 



This measure shows the proportion of courses in a given year that are successfully completed.



# Completion of **Qualifications**

This measure shows the proportion of students in a given year who complete a qualification.

		Median:	85%			Median:	80%
169	Community Colleges New Zealand Ltd		71%	169	Naturopathic College of New Zealand		51%
170	Premier Hairdressing Academy		71%	170	Queens Academic Group Limited		49%
171	Agribusiness Training Limited		70%	171	Aperfield Montessori Trust		49%
172	Te Kohanga Reo National Trust Board		70%	172	Trade Education Limited		46%
173	BEST Pacific Institute of Education Ltd		70%	173	Southern Wings Limited		42%
174	Waikato Aero Club (Inc)		69%	174	HLC		40%
175	The Professional Bar & Restaurant School		68%	175	Bay of Plenty College of Homeopathy Ltd		40%
176	EastBay Rural Education Activities Inc.		68%	176	Media Design School Limited		39%
177	Future Skills Academy Limited		67%	177	Maata Waka Enterprises		39%
178	Construction Trade Training Unit		67%	178	Success Maker Education Centre		39%
179	Wellcare Education Limited		67%	179	ITTI		38%
180	Success Maker Education Centre		67%	180	Mara Marketing Limited		37%
181	Whitireia New Zealand Limited		66%	181	Aromaflex Academy		31%
182	SENZ Training and Employment Centre		66%	182	New Zealand College of Chinese Medicine		26%
183	Trade Education Limited		65%	183	International Aviation Academy of NZ Ltd		23%
184	Mara Marketing Limited		65%	184	National Council of YMCAs of New Zealand		23%
185	VETEL		64%	185	Queenstown Resort College		17%
186	ICL Business School		62%	186	Te Wananga Whare Tapere O Takitimu		15%
187	Te Wananga Whare Tapere O Takitimu		61%	187	Travel Careers & Training Limited		4%
188	Elliott Hairdressing Training Centre Ltd		52%	188	Laidlaw College Incorporated		3%
189	Pacific Training Institute (PTI)		51%	189	New Zealand Playcentre Federation Inc		2%
190	KAAT Trust		50%	190	Airways Training Centre		
191	Alphacrucis Limited		43%	190	AMES Training and Resource Centre Ltd		
192	The Film School		42%	190	Computer Power (NZ) Ltd (Spherion)		



This measure shows the proportion of students in a given year who progress to study at a higher level after completing a qualification at levels 1 - 4.



This measure shows the proportion of students in a given year that complete a qualification or re-enrol at the same tertiary education organisation in the following year.

Median: 77% Catholic Institute of Aotearoa NZ 56% Alphacrucis International College 56% Aperfield Montessori Trust 53% Agribusiness Training Limited 52% Ardmore Flying School 52% Lotus Holistic Centre Airways Training Centre 50% Nelson Technical Institute Ltd 49% **BEST Pacific Institute of Education Ltd** 48% Community Colleges New Zealand Ltd 47% **English Teaching College** 47% Alphacrucis Limited 43% Mara Marketing Limited 43% North Shore Language School 43% Pacific Training Institute (PTI) 42% The NZ School of Travel & Tourism 40% Naturopathic College of New Zealand 39% Advance Training Centres 39% Stotts Correspondence Education Ltd 37% 36% Literacy Aotearoa Success Maker Education Centre 35% Metro Training Services (MTS) 29% 192 EnterpriseMIT

Disclaimer: The results in this report are generated from data submitted by Tertiary Education Organisations. While efforts have been made to verify the information, the Tertiary Education Commission does not attest to the accuracy or completeness of the results.

Report Name: TEC-008816-2013-G001-Educational\_Performance\_Indicators-20140623\_closed\_SAC.pdf
Report Version: 2
Asset ID: M0004v02
Page





# **Alpha Training Centre**

Organisation Type: **Private Training Establishment**Year: **2013** Fund: **Student Achievement Component** 



This measure shows the proportion of courses in a given year that are successfully completed.



Completion of **Qualifications** 

This measure shows the proportion of students in a given year who complete a qualification.

	Student Progresssion to					
	Higher Level	Study				

This measure shows the proportion of students in a given year who progress to study at a higher level after completing a qualification at levels 1 - 4.



This measure shows the proportion of students in a given year that complete a qualification or re-enrol at the same tertiary education organisation in the following year.

Median: 77% New Zealand Playcentre Federation Inc 19% Ellipse Institute 19% 17% Framework Solutions Limited Computer Power (NZ) Ltd (Spherion) 9% 5% Te Whare Wananga O Te Pihopatanga Chubb Training Solutions Ecumenical Board of Theological Studies 0% Plant & Food Research 0% Taranaki Educare Waikato Aero Club (Inc) Workbase

	Me	edian:	85%			Median:	80%
193	National Council of YMCAs of New Zealand		35%	190	CTC Aviation Training (NZ) Limited		
194	AMES Training and Resource Centre Ltd		33%	190	Ecumenical Board of Theological Studies		
195	Metro Training Services (MTS)		32%	190	Ellipse Institute		
196	The NZ School of Travel & Tourism		27%	190	Helicopter Flight Training Limited		
197	Ecumenical Board of Theological Studies		25%	190	Mahurangi Technical Institute		
198	Travel Careers & Training Limited		4%	190	Metro Training Services (MTS)		
199	Computer Power (NZ) Ltd (Spherion)		3%	190	New Zealand Inst of Fashion Tech Ltd		
200	Ellipse Institute		0%	190	Plant & Food Research		
200	Mahurangi Technical Institute		0%	190	Te Kotahitanga Training		
200	Plant & Food Research		0%	190	The Film School		
200	Te Kotahitanga Training		0%	190	The NZ School of Travel & Tourism		

Disclaimer: The results in this report are generated from data submitted by Tertiary Education Organisations. While efforts have been made to verify the information, the Tertiary Education Commission does not attest to the accuracy or completeness of the results.

Report Name: TEC-008816-2013-G001-Educational\_Performance\_Indicators-20140623\_closed\_SAC.pdf

Report Version: 2

Asset ID: M0004v02

Report Version: 2

Page Title: Educational Performance & Contextual Information

### The Performance of Tertiary Education Organisations www.tec.govt.nz/tertiary-sector/performance-information



**Alpha Training Centre** 

Organisation Type: Private Training Establishment

Year: 2013 Fund: Youth Guarantee

Information is not available for this organisation.

Disclaimer: The results in this report are generated from data submitted by Tertiary Education Organisations. While efforts have been made to verify the information, the Tertiary Education Commission does not attest to the accuracy or completeness of the results.

Asset ID: M0005v02

Cutoff Type: Closed Date Effective: 23 June, 2014 Date/Time Created: 20/07/2014 - 11:16

Page: 1 of 1