

The Private Training Establishment sector

Year: 2013

Fund: Student Achievement




Level 1-2 Level 3-4 82% Level 5-6 82% Level 7-8 87%

This measure shows the proportion of courses in a given year that are successfully completed.

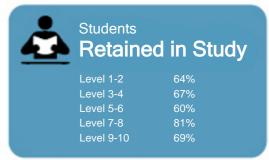


This measure shows the proportion of students in a given year who complete a qualification.

Level 9-10



This measure shows the proportion of students in a given year who progress to study at a higher level after completing a qualification at levels 1 - 4.



This measure shows the proportion of students in a given year that complete a qualification or re-enrol at the same tertiary education organisation in the following year.

About the Private Training Establishment sector Government expectations of the Private **Training Establishment sector**

In 2013 the TEC funded 198 Private Training Establishments (PTEs) through its Student Achievement Component fund...

.The size and characteristics of PTEs vary. Smaller specialised PTEs may offer a single qualification for fewer than 20 equivalent full-time students (EFTS). The largest PTEs may offer a range of qualifications to over a thousand EFTS. For these reasons comparing PTEs may be difficult.

The government expects PTEs to:

44%

- Work with employers to ensure provision meets employment and
- Get at-risk young people into a career or further education
- Enable Maori and Pasifika learners to progress from foundation level education to higher levels of learning
- Improve adult literacy and numeracy

Tertiary Education Strategy

The Tertiary Education Strategy (TES) sets high expectations for TEO performance and prioritises an outcomes focus especially for industry, Maori and Pasifika learners and at risk young people.

•							
	O	n		Λ	v		
_	u		L	G	•	L	

Number of students in total: 48.070 27.889 Number of equivalent full-time student places:

Student ethnicity*		Level of study					
European	53%	Level 1-2	6%				
Maori	29%	Level 3-4	47%				
Pacific	18%	Level 5-6	30%				
Asian	9%	Level 7-8	16%				
Other	4%	Level 9-10	0%				

*Total may exceed 100% as some students identify with more than one ethnicity.

Disclaimer: The results in this report are generated from data submitted by Tertiary Education Organisations. While efforts have been made to verify the information, the Tertiary Education Commission does not attest to the accuracy or completeness of the results

Report Version: 1 Asset ID: M0001v01





Maata Waka Enterprises

Organisation Type: **Private Training Establishment**Year: **2013** Fund: **Student Achievement Component**




This measure shows the proportion of courses in a given year that are successfully completed.



This measure shows the proportion of students in a given year who complete a qualification.



This measure shows the proportion of students in a given year who progress to study at a higher level after completing a qualification at levels 1 - 4.

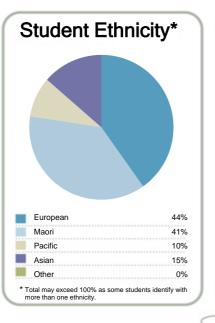


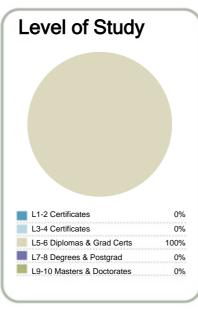
This measure shows the proportion of students in a given year that complete a qualification or re-enrol at the same tertiary education organisation in the following year.

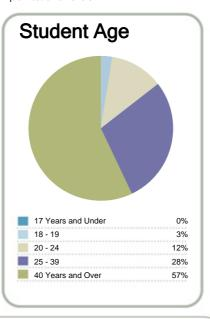
Context EFTS*: 14 Students: 20

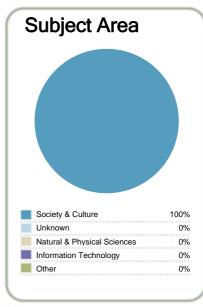
Further information about student characteristics may be available on the organisation's website.

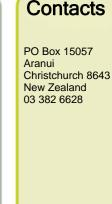
* Number of equivalent full time students.











A Website is not available for this organisation.

Disclaimer: The results in this report are generated from data submitted by Tertiary Education Organisations. While efforts have been made to verify the information, the Tertiary Education Commission does not attest to the accuracy or completeness of the results.

Report Name: TEC-009597-2013-G001-Educational_Performance_Indicators-20140623_closed_SAC.pdf





Maata Waka Enterprises

Organisation Type: **Private Training Establishment**Year: **2013** Fund: **Student Achievement Component**



This measure shows the proportion of courses in a given year that are successfully completed.



Completion of **Qualifications**

This measure shows the proportion of students in a given year who complete a qualification.



This measure shows the proportion of students in a given year who progress to study at a higher level after completing a qualification at levels 1 - 4.



This measure shows the proportion of students in a given year that complete a qualification or re-enrol at the same tertiary education organisation in the following year.

		Median:	85%			Median:	80%
1	Helicopter Flight Training Limited	1	100%	1	Agribusiness Training Limited		100%
1	Manaakitanga Aotearoa Charitable Trust	1	100%	1	Air Hawke's Bay Ltd		100%
1	New Zealand School of Radio Limited	1	100%	1	AIS St Helens		100%
1	New Zealand Training Centre	1	100%	1	Alphacrucis Limited		100%
1	Palmerston North School of Design Ltd	1	100%	1	AMS Group Training		100%
1	Pathways Bible and Mission College	1	100%	1	College of Law NZ		100%
1	Rapu Ki Rua Institute	1	100%	1	Eastwest Coll of Intercultural Studies		100%
1	Royal Business College Limited	1	100%	1	EDENZ Colleges Ltd		100%
1	Safety N Action Limited	1	100%	1	EnterpriseMIT		100%
1	Safety 'n Action Limited	1	100%	1	ICL Business School		100%
1	Taranaki Educare	1	100%	1	Institute of Professional Legal Studies		100%
1	Te Ata Hou Trust	1	100%	1	Kyrewood Equestrian Centre Limited		100%
13	Eastwest Coll of Intercultural Studies		99%	1	Nelson Aviation College		100%
14	Techtorium NZ Institute of IT Ltd		99%	1	New Zealand College of Chiropractic		100%
15	NZ School of Outdoor Studies Limited		99%	1	New Zealand Management Academies		100%
16	Literacy Aotearoa		99%	1	New Zealand School of Radio Limited		100%
17	New Zealand College of Chiropractic		98%	1	New Zealand Tertiary College Limited		100%
18	College of Law NZ		97%	1	New Zealand Training Centre		100%
19	Alpha Training Centre		97%	1	North Shore International Academy (NSIA)		100%
20	NZ Inst of Electrolysis & Beauty Therapy		96%	1	North Shore Language School		100%
21	The College of Future Learning NZ Ltd		96%	1	NZ College of Massage		100%
22	South Pacific Bible College		95%	1	NZ School of Acupuncture & TCM		100%
23	Peter Minturn (NZ) Goldsmith School		95%	1	Pacific Int Hotel Management School Ltd		100%
24	Nelson Aviation College		95%	1	Palmerston North School of Design Ltd		100%

			Median:	23%
,	1	Laidlaw College Incorporated		95%
	2	Manaakitanga Aotearoa Charitable Trust		90%
,	3	Whitecliffe College of Arts and Design		88%
,	4	Peter Minturn (NZ) Goldsmith School		83%
,	5	ACG Yoobee School of Design.		81%
	6	NZ School of Outdoor Studies Limited		80%
	7	Hungry Creek Art and Crafts School		67%
	8	Patricks School of Hairdressing Limited		65%
	9	The Sir Edmund Hillary Outdoor Pursuits		64%
	10	Alphacrucis Limited		63%
	11	New Zealand Management Academies		58%
	12	New Zealand Career College Ltd		57%
	13	The Learning Connexion Limited		55%
,	14	Faith Bible College		50%
	14	Lotus Holistic Centre		50%
,	14	Te Ata Hou Trust		50%
	17	Te Wananga Takiura		49%
,	18	Martin-Hautus		47%
	19	Design and Arts College of NZ Ltd		45%
	20	International Travel College of NZ		44%
	21	Servilles Academy Limited		43%
,	22	Excel Ministries - Performing Arts		42%
	23	Alphacrucis International College		41%
,	24	The Hairdressing College		41%

		0,	
•		Median:	77
,	1	Evolution School of Holistic Therapies	100
,	1	KAAT Trust	100
,	1	Manaakitanga Aotearoa Charitable Trust	100
,	1	Nelson Aviation College	100
,	1	Skills 4 Work Incorporated	100
,	1	Southern Wings Limited	100
,	1	Trinity Methodist Theological College	100
,	8	College of Law NZ	98
,	9	New Zealand College of Chiropractic	98
,	10	NZ School of Outdoor Studies Limited	97
,	11	Techtorium NZ Institute of IT Ltd	96
,	12	HLC	96
,	13	Institute of Professional Legal Studies	96
,	14	Air Hawke's Bay Ltd	96
,	15	Toi Whakaari: NZ Drama School	95
,	16	International Aviation Academy of NZ Ltd	94
,	17	Mr Barber Training Centre	93
,	18	EDENZ Colleges Ltd	93
,	19	Eastwest Coll of Intercultural Studies	93
,	20	Sir George Seymour College	93
,	21	Travel Careers & Training Limited	93
,	22	Kyrewood Equestrian Centre Limited	92
,	23	South Seas Film & Television School Ltd	91
,	24	Academy of Diving Trust	91

Disclaimer: The results in this report are generated from data submitted by Tertiary Education Organisations. While efforts have been made to verify the information, the Tertiary Education Commission does not attest to the accuracy or completeness of the results.





Maata Waka Enterprises

Organisation Type: **Private Training Establishment**Year: **2013** Fund: **Student Achievement Component**



This measure shows the proportion of courses in a given year that are successfully completed.



Completion of **Qualifications**

This measure shows the proportion of students in a given year who complete a qualification.



This measure shows the proportion of students in a given year who progress to study at a higher level after completing a qualification at levels 1 - 4.



This measure shows the proportion of students in a given year that complete a qualification or re-enrol at the same tertiary education organisation in the following year.

	Mediar	: 85%			Median:	80%
25	Institute of Professional Legal Studies	95%	1	Pathways Bible and Mission College		100%
26	Patricks School of Hairdressing Limited	95%	1	Quantum Education Group QT Limited		100%
27	Quantum Education Group Limited	95%	1	Raffles College of Design and Commerce		100%
28	Quantum Education Group QT Limited	95%	1	Rangi Ruru Early Childhood College		100%
29	North Shore International Academy (NSIA)	94%	1	Rapu Ki Rua Institute		100%
30	School of Business Ltd	94%	1	Safety 'n Action Limited		100%
31	Toi Whakaari: NZ Drama School	94%	1	South Pacific Bible College		100%
32	Rangi Ruru Early Childhood College	94%	1	South Pacific College of Natural Medicin		100%
33	North Shore Language School	94%	1	Te Tari Puna Ora O Aotearoa/NZ Childcare		100%
34	Tectra Limited	94%	1	The College of Future Learning NZ Ltd		100%
35	Ardmore Flying School	94%	1	The Cut Above Academy Limited		100%
36	Quantum Education Group ES Ltd	94%	1	Tipu Ora		100%
37	Pacific Int Hotel Management School Ltd	94%	1	Training For You Limited		100%
38	CTC Aviation Training (NZ) Limited	93%	1	Trinity Methodist Theological College		100%
39	EnterpriseMIT	93%	1	Waikato Aero Club (Inc)		100%
40	Martin-Hautus	93%	1	Whitecliffe College of Arts and Design		100%
41	Auckland City Training School	93%	41	NZ School of Outdoor Studies Limited		99%
42	Mr Barber Training Centre	93%	42	Blueprint for Learning		99%
43	New Zealand College of Chinese Medicine	93%	43	Skills 4 Work Incorporated		99%
44	Sir George Seymour College	93%	44	Good Shepherd College - Te Hepara Pai		97%
45	Harrington\Vaughan Academy of Hairdress	92%	45	Sir George Seymour College		97%
46	CPS Training	92%	46	Toi Whakaari: NZ Drama School		96%
47	Whitecliffe College of Arts and Design	92%	47	NZ Inst of Electrolysis & Beauty Therapy		96%
48	South Seas Film & Television School Ltd	92%	48	Patricks School of Hairdressing Limited		96%

		Median:	23%		
25	Advanced Training Academy Limited		40%	25	Bluep
25	AIS St Helens		40%	26	The H
25	Computer Power (NZ) Ltd (Spherion)		40%	27	NZ Ins
25	Palmerston North School of Design Ltd		40%	28	School
25	Te Kura Motuhake o Te Ataarangi Inc		40%	29	Minist
30	Academy Group (NZ) Limited		40%	30	The S
31	ІТТІ		39%	31	Harrin
32	New Zealand Welding School		38%	31	New Z
33	Naturopathic College of New Zealand		37%	33	Те Та
34	Sir George Seymour College		37%	34	Tarun
35	Advance Training Centres		36%	35	Queer
35	Praxis		36%	36	Waika
37	Travel Careers & Training Limited		36%	37	Anima
38	The College of Future Learning NZ Ltd		35%	38	AMES
39	Lifeway College		34%	39	Alpha
40	Workforce Development Limited		34%	40	ITTI
41	BEST Pacific Institute of Education Ltd		34%	41	Pathw
42	English Teaching College		33%	42	Peter
42	Raffles College of Design and Commerce		33%	43	New Z
44	Avonmore Tertiary Institute		32%	44	Rangi
45	Ministry Training College Of Nz		32%	45	Quant
46	Agriculture New Zealand		31%	46	South
47	Turanga Ararau		31%	47	South
48	Evolution School of Holistic Therapies		31%	48	Praxis

print for Learning 91% Hairdressing College 91% 91% nst of Electrolysis & Beauty Therapy ool of Business Ltd 90% 90% stry Training College Of Nz Sir Edmund Hillary Outdoor Pursuits ington\Vaughan Academy of Hairdress 89% Zealand School of Radio Limited 89% ari Puna Ora O Aotearoa/NZ Childcare 89% na College 89% enstown Resort College 89% ato School of Hairdressing Limited 88% nation College New Zealand Limited 88% S Training and Resource Centre Ltd 88% a Training Centre 88% 87% 87% ways Bible and Mission College Minturn (NZ) Goldsmith School 86% Zealand Tertiary College Limited 86% ai Ruru Early Childhood College ntum Education Group QT Limited 86% h Pacific Bible College h Pacific College of Natural Medicin 86%

Disclaimer: The results in this report are generated from data submitted by Tertiary Education Organisations. While efforts have been made to verify the information, the Tertiary Education Commission does not attest to the accuracy or completeness of the results.





Maata Waka Enterprises

Organisation Type: **Private Training Establishment**Year: **2013** Fund: **Student Achievement Component**



This measure shows the proportion of courses in a given year that are successfully completed.



Completion of **Qualifications**

This measure shows the proportion of students in a given year who complete a qualification.



This measure shows the proportion of students in a given year who progress to study at a higher level after completing a qualification at levels 1 - 4.



This measure shows the proportion of students in a given year that complete a qualification or re-enrol at the same tertiary education organisation in the following year.

						qua	alification at levels 1 - 4.	
	Median:	85%		Me	edian:	80%		Median
49	New Zealand Inst of Fashion Tech Ltd	92%	49	Anamata PTE - Whakatane		95% 49	Harrington\Vaughan Academy of Hairdress	
50	Land Based Training Limited	92%	50	The Learning Connexion Limited		95% 50	Academy of Diving Trust	
51	Blueprint for Learning	91%	51	Alpha Training Centre		94% 5′	New Zealand School of Education Limited	
52	Good Shepherd College - Te Hepara Pai	91%	52	Wellpark College		93% 52	2 Tipu Ora	
53	People Potential Limited	91%	53	ATC New Zealand		93% 53	The Hairdressing Academy & Col of Beauty	
54	Kyrewood Equestrian Centre Limited	91%	54	Mr Barber Training Centre		92% 54	4 Auckland City Training School	
55	Air Hawke's Bay Ltd	91%	55	Manaakitanga Aotearoa Charitable Trust		91% 54	New Zealand Inst of Fashion Tech Ltd	
56	New Zealand Tertiary College Limited	90%	56	Porse ECE Training (NZ) Limited		91% 56	Action Adventure	
57	Te Kura Motuhake o Te Ataarangi Inc	90%	57	Land Based Training Limited		91% 57	7 Mara Marketing Limited	
58	Academy of Diving Trust	90%	58	Te Ata Hou Trust		91% 58	B EastBay Rural Education Activities Inc.	
59	Aperfield Montessori Trust	90%	59	Ashton Warner Nanny Academy		91% 59	New Zealand Institute of Sport	
60	Animation College New Zealand Limited	89%	60	Harrington\Vaughan Academy of Hairdress		91% 60	DAS International Academy	
61	New Zealand Management Academies	89%	61	Peter Minturn (NZ) Goldsmith School		90% 6′	The Cut Above Academy Limited	
62	Faith Bible College	89%	62	Auckland City Training School		90% 62	2 Quantum Education Group ES Ltd	
63	South Pacific College of Natural Medicin	89%	63	NZ College of Early Childhood Education		90% 63	3 Training For You Limited	
64	NZ School of Food and Wine Ltd	89%	64	Community Colleges New Zealand Ltd		90% 64	NZ Institute of Education 2007 Limited	
65	Southern Wings Limited	89%	65	Advanced Training Academy Limited		88% 65	5 Onsite Education	
66	New Zealand Career College Ltd	89%	66	People Potential Limited		88% 66	Anamata PTE - Whakatane	
67	Academy Group (NZ) Limited	89%	67	International College of Camille		88% 67	7 Adventure Education	
68	EDENZ Colleges Ltd	89%	68	Academy Group (NZ) Limited		88% 68	NZ College of Massage	
69	Vineyard College	89%	69	School of Business Ltd		87% 69	The Professional Bar & Restaurant School	
70	International Aviation Academy of NZ Ltd	89%	70	Carey Baptist College		87% 70	Corporate Academy Group	
71	Evolution School of Holistic Therapies	89%	71	Vineyard College		87% 7′	ATC New Zealand	
72	Action Adventure	89%	72	Waikato Institute for Leisure and Sport		87% 72	People Potential Limited	

	Median:	23%		-	Median:	77%
on\Vaughan Academy of Hairdress		30%	49	Porse ECE Training (NZ) Limited		85%
y of Diving Trust		30%	50	Te Wananga Takiura		85%
aland School of Education Limited		30%	51	Solomon Group		85%
ı		29%	51	Vineyard College		85%
dressing Academy & Col of Beauty		29%	53	International Pacific College NZ		85%
d City Training School		28%	54	The Cut Above Academy Limited		84%
aland Inst of Fashion Tech Ltd		28%	55	Ashton Warner Nanny Academy		84%
dventure		28%	56	Good Shepherd College - Te Hepara Pai		84%
arketing Limited		28%	57	Mahurangi Technical Institute		84%
Rural Education Activities Inc.		27%	58	Tipu Ora		84%
aland Institute of Sport		27%	59	New Zealand Inst of Fashion Tech Ltd		83%
ernational Academy		27%	60	Servilles Academy Limited		83%
Above Academy Limited		27%	61	Hair to Train		83%
n Education Group ES Ltd		27%	62	NZ Graduate School of Education Limited		83%
For You Limited		26%	63	ACG Yoobee School of Design.		83%
ute of Education 2007 Limited		26%	64	Safety 'n Action Limited		83%
ducation		25%	65	Palmerston North School of Design Ltd		83%
a PTE - Whakatane		25%	66	International College of Camille		82%
re Education		24%	67	AIS St Helens		82%
ge of Massage		24%	68	Whitecliffe College of Arts and Design		82%
essional Bar & Restaurant School		24%	69	Media Design School Limited		82%
e Academy Group		23%	70	People Potential Limited		82%
w Zealand		23%	71	New Zealand Career College Ltd		82%
Potential Limited		23%	72	AMS Group Training		82%

Disclaimer: The results in this report are generated from data submitted by Tertiary Education Organisations. While efforts have been made to verify the information, the Tertiary Education Commission does not attest to the accuracy or completeness of the results.

Date Effective: 23 June, 2014 Date/Time Created: 20/07/2014 - 10:53

Cutoff Type: Closed

The Performance of Tertiary Education Organisations www.tec.govt.nz





Maata Waka Enterprises

Organisation Type: Private Training Establishment Year: 2013 Fund: Student Achievement Component



This measure shows the proportion of courses in a given year that are successfully completed.



Completion of Qualifications

This measure shows the proportion of students in a given year who complete a qualification.



This measure shows the proportion of students in a given year who progress to study at a higher level after completing a



This measure shows the proportion of students in a given year that complete a qualification or re-enrol at the same tertiary education organisation in the following year.

> Median: 77% 82% 82% 82% 82% 82%

> > 82%

81% 81%

80% 80%

79% 79% 79%

78%

						quali	ification at levels 1 - 4.
	Median	85%		Median	80%		
73	Crown Institute of Studies	89%	73	Excel Ministries - Performing Arts	86%	73	Auckland Hotel & Chefs Training School
74	Ashton Warner Nanny Academy	89%	74	NZ School of Food and Wine Ltd	86%	73	MSL Training Ltd
75	Bethlehem Institute Limited	88%	75	International Travel College of NZ	86%	73	New Zealand College of Chinese Medicine
76	Tipu Ora	88%	76	Academy of Diving Trust	86%	73	Te Roopu A Iwi o Te Arawa
77	Queens Academic Group Limited	88%	77	Te Wananga Takiura	86%	73	Wellington Nannies College Limited
78	The Cut Above Academy Limited	88%	78	New Zealand Career College Ltd	86%	78	Quantum Education Group Limited
79	Te Wananga Takiura	88%	79	Corporate Academy Group	86%	79	Hair to Train
80	Te Tari Puna Ora O Aotearoa/NZ Childcare	88%	80	Taruna College	86%	80	Ashton Warner Nanny Academy
81	Sue's Computer Training Company	87%	81	Quantum Education Group ES Ltd	85%	81	Learning Post Ltd
82	Praxis	87%	82	Aronui Technical Training Centre	85%	82	Netcor Campus (NZ Education & Tourism)
83	International College of Camille	87%	83	South Seas Film & Television School Ltd	85%	83	PEI
84	Laidlaw College Incorporated	87%	84	Animation College New Zealand Limited	85%	84	Elliott Hairdressing Training Centre Ltd
85	Waikato School of Hairdressing Limited	87%	85	Ministry Training College Of Nz	85%	85	Quantum Education Group QT Limited
86	New Zealand Skydiving School Ltd	86%	86	ACG Yoobee School of Design.	83%	86	Metro Training Services (MTS)
87	New Zealand Institute of Sport	86%	87	Faith Bible College	83%	87	North Shore Language School
88	Raffles College of Design and Commerce	86%	88	Sue's Computer Training Company	83%	88	Waikato School of Hairdressing Limited
89	Waikato Institute for Leisure and Sport	86%	89	The Hairdressing College	83%	89	Rapu Ki Rua Institute
90	Air New Zealand Aviation Institute	86%	90	Waikato School of Hairdressing Limited	83%	90	EDENZ Colleges Ltd
91	Carey Baptist College	86%	91	EastBay Rural Education Activities Inc.	81%	91	Te Kohanga Reo National Trust Board
92	Advanced Training Academy Limited	86%	92	New Zealand Skydiving School Ltd	81%	92	Tectra Limited
93	The Sir Edmund Hillary Outdoor Pursuits	86%	93	NZ Institute of Education 2007 Limited	81%	93	Taratahi Agricultural Training Centre
94	International Pacific College NZ	86%	94	New Zealand Institute of Sport	81%	94	Vineyard College
95	HLC	86%	95	Praxis	80%	95	Waikato Institute for Leisure and Sport
96	Trinity Methodist Theological College	86%	96	G & H Training	80%	96	Aromaflex Academy

	Medi	ian:	23%		
73	Auckland Hotel & Chefs Training School		22%	73	MSL Training Ltd
73	MSL Training Ltd		22%	73	NZ School of Food and Wine Ltd
73	New Zealand College of Chinese Medicine		22%	73	Te Roopu A Iwi o Te Arawa
73	Te Roopu A Iwi o Te Arawa		22%	76	NZ School of Acupuncture & TCM
73	Wellington Nannies College Limited		22%	77	Construction Trade Training Unit
78	Quantum Education Group Limited		22%	78	Gestalt Institute of NZ
79	Hair to Train		22%	79	Excel Ministries - Performing Arts
80	Ashton Warner Nanny Academy		21%	80	Academy Group (NZ) Limited
81	Learning Post Ltd		20%	81	Land Based Training Limited
82	Netcor Campus (NZ Education & Tourism)		19%	81	Pacific Int Hotel Management School Ltd
83	PEI		19%	83	Bethlehem Institute Limited
84	Elliott Hairdressing Training Centre Ltd		18%	83	Hungry Creek Art and Crafts School
85	Quantum Education Group QT Limited		18%	85	Air New Zealand Aviation Institute
86	Metro Training Services (MTS)		18%	86	Wellcare Education Limited
87	North Shore Language School		18%	87	Target Education
88	Waikato School of Hairdressing Limited		17%	88	Ag Challenge Limited
89	Rapu Ki Rua Institute		16%	89	Wellington Nannies College Limited
90	EDENZ Colleges Ltd		15%	90	New Zealand Training Centre
91	Te Kohanga Reo National Trust Board		15%	91	Action Adventure
92	Tectra Limited		15%	92	The National School of Aesthetics
93	Taratahi Agricultural Training Centre		15%	93	Wellpark College
94	Vineyard College		14%	94	Lifeway College
95	Waikato Institute for Leisure and Sport		14%	95	Faith Bible College
96	Aromaflex Academy		14%	96	Anamata PTE - Whakatane

Disclaimer: The results in this report are generated from data submitted by Tertiary Education Organisations. While efforts have been made to verify the information, the Tertiary Education Commission does not attest to the accuracy or completeness of the results.

Report Name: TEC-009597-2013-G001-Educational Performance Indicators-20140623 closed SAC.pdf Report Version: 2 Page Title: Educational Performance & Contextual Information Asset ID: M0004v02 Date/Time Created: 20/07/2014 - 10:53

The Performance of Tertiary Education Organisations www.tec.govt.nz





Maata Waka Enterprises

Organisation Type: Private Training Establishment Year: 2013 Fund: Student Achievement Component



This measure shows the proportion of courses in a given year that are successfully completed.



Completion of Qualifications

This measure shows the proportion of students in a given year who complete a qualification.



This measure shows the proportion of students in a given year who progress to study at a higher level after completing a



This measure shows the proportion of students in a given year that complete a qualification or re-enrol at the same tertiary

								fication at levels 1 - 4.	9		edu	cation organisation in the following year.	,	
	Median	n: 85%			Median:	80%		n e	Median:	23%			Median:	77%
97	Catholic Institute of Aotearoa NZ	86%	97	Taranaki Educare		80%	97	Crown Institute of Studies		13%	97	CPS Training		78%
98	AMS Group Training	86%	98	Auckland Hotel & Chefs Training School		79%	98	Whitireia New Zealand Limited		13%	98	North Shore International Academy (NSIA)		78%
99	NZ School of Acupuncture & TCM	86%	99	New Zealand Welding School		79%	99	Agribusiness Training Limited		12%	99	NZ Institute of Education 2007 Limited		78%
100	NZ Institute of Education 2007 Limited	86%	100	Air New Zealand Aviation Institute		79%	100	National College of Security Personnel		11%	100	Rapu Ki Rua Institute		77%
101	Airways Training Centre	85%	101	Advance Training Centres		79%	101	School of Business Ltd		11%	101	Auckland Hotel & Chefs Training School		77%
102	The Learning Connexion Limited	85%	102	Bethlehem Institute Limited		79%	102	Nelson Technical Institute Ltd		11%	102	Quantum Education Group Limited		77%
103	Porse ECE Training (NZ) Limited	85%	103	Waikato Institute of Education		79%	103	Samala Robinson Academy Ltd		10%	103	Laidlaw College Incorporated		77%
104	Servilles Academy Limited	85%	104	MSL Training Ltd		79%	104	Polyethnic Institute of Studies		10%	104	Polyethnic Institute of Studies		76%
105	International Travel College of NZ	85%	105	Quantum Education Group Limited		78%	104	Stotts Correspondence Education Ltd		10%	105	New Zealand Institute of Sport		76%
106	Taruna College	84%	106	Avonmore Tertiary Institute		78%	106	Air New Zealand Aviation Institute		10%	106	ATC New Zealand		76%
107	Bay of Plenty College of Homeopathy Ltd	84%	107	Servilles Academy Limited		78%	107	Waikato Institute of Education		10%	107	International Travel College of NZ		76%
108	Fairview Educational Services Limited	84%	108	NZ Graduate School of Education Limited		77%	108	Kyrewood Equestrian Centre Limited		9%	108	Netcor Campus (NZ Education & Tourism)		76%
109	Ag Challenge Limited	84%	109	Agriculture New Zealand		77%	108	NZ Inst of Electrolysis & Beauty Therapy		9%	109	The College of Future Learning NZ Ltd		76%
110	Maata Waka Enterprises	84%	110	Martin-Hautus		77%	108	Solomon Group		9%	110	Tectra Limited		76%
111	MSL Training Ltd	84%	111	SAE Institute		76%	111	New Zealand School of Radio Limited		8%	111	New Zealand College of Chinese Medicine		75%
112	Wellpark College	83%	112	Adventure Education		75%	112	Ag Challenge Limited		8%	112	New Zealand Management Academies		75%
113	The Hairdressing College	83%	113	Hungry Creek Art and Crafts School		75%	112	Elite Int School Of Beauty Therapy		8%	113	Corporate Academy Group		75%
114	Excel Ministries - Performing Arts	83%	114	Turanga Ararau		75%	114	Mahurangi Technical Institute		8%	113	CTC Aviation Training (NZ) Limited		75%
115	New Zealand Playcentre Federation Inc	83%	115	Catholic Institute of Aotearoa NZ		75%	115	Land Based Training Limited		7%	113	Martin-Hautus		75%
116	Queenstown Resort College	83%	116	The National School of Aesthetics		75%	116	Trade Education Limited		7%	113	Trade Education Limited		75%
117	AIS St Helens	83%	117	KAAT Trust		75%	117	Aronui Technical Training Centre		7%	117	Auckland City Training School		74%
118	Media Design School Limited	82%	118	English Teaching College		75%	118	NZ School of Food and Wine Ltd		7%	118	Royal Business College Limited		74%
119	Hungry Creek Art and Crafts School	82%	119	Polyethnic Institute of Studies		74%	119	Community Colleges New Zealand Ltd		6%	119	Turanga Ararau		74%
120	English Teaching College	82%	120	Ag Challenge Limited		74%	120	Porse ECE Training (NZ) Limited		6%	120	New Zealand Skydiving School Ltd		73%

Disclaimer: The results in this report are generated from data submitted by Tertiary Education Organisations. While efforts have been made to verify the information, the Tertiary Education Commission does not attest to the accuracy or completeness of the results.

Report Name: TEC-009597-2013-G001-Educational Performance Indicators-20140623 closed SAC.pdf Report Version: 2 Date Effective: 23 June, 2014 Page Title: Educational Performance & Contextual Information Asset ID: M0004v02 Date/Time Created: 20/07/2014 - 10:53

Cutoff Type: Closed





Maata Waka Enterprises

Organisation Type: **Private Training Establishment**Year: **2013** Fund: **Student Achievement Component**



This measure shows the proportion of courses in a given year that are successfully completed.



Completion of **Qualifications**

This measure shows the proportion of students in a given year who complete a qualification.



This measure shows the proportion of students in a given year who progress to study at a higher level after completing a qualification at levels 1 - 4.



This measure shows the proportion of students in a given year that complete a qualification or re-enrol at the same tertiary education organisation in the following year.

		Median:	85%		Me	edian:	80%
121	Turanga Ararau		82%	121	Techtorium NZ Institute of IT Ltd		73%
122	NZ College of Massage		82%	122	Literacy Aotearoa		73%
123	Aromaflex Academy		82%	123	Te Roopu A Iwi o Te Arawa		73%
124	ACG Yoobee School of Design.		82%	124	Taratahi Agricultural Training Centre		72%
125	Auckland Hotel & Chefs Training School		82%	125	Construction Trade Training Unit		72%
126	The National School of Aesthetics		81%	126	Workforce Development Limited		71%
127	Target Education		81%	127	Fairview Educational Services Limited		71%
128	Advance Training Centres		81%	128	Premier Hairdressing Academy		71%
129	Skills 4 Work Incorporated		81%	129	Lotus Holistic Centre		71%
130	Corporate Academy Group		81%	130	Solomon Group		71%
131	NZ Graduate School of Education Limited		81%	131	Tectra Limited		70%
132	Taratahi Agricultural Training Centre		81%	132	The Sir Edmund Hillary Outdoor Pursuits		70%
133	Solomon Group		81%	133	Evolution School of Holistic Therapies		70%
134	Ministry Training College Of Nz		81%	134	Netcor Campus (NZ Education & Tourism)		70%
135	Nelson Technical Institute Ltd		81%	135	Onsite Education		70%
136	Agriculture New Zealand		81%	136	The Hairdressing Academy & Col of Beauty		69%
137	Design and Arts College of NZ Ltd		81%	137	Design and Arts College of NZ Ltd		68%
138	NZ College of Early Childhood Education		80%	138	Elite Int School Of Beauty Therapy		68%
139	Waikato Institute of Education		80%	139	New Zealand School of Education Limited		68%
140	Adventure Education		80%	140	Hair to Train		67%
141	Naturopathic College of New Zealand		80%	141	CPS Training		67%
142	New Zealand School of Education Limited		80%	142	Ardmore Flying School		66%
143	Te Roopu A Iwi o Te Arawa		80%	143	Whitireia New Zealand Limited		65%
144	Polyethnic Institute of Studies		80%	144	Safety N Action Limited		65%

		iviculari.	23/0
121	Taruna College		5%
122	Blueprint for Learning		5%
123	Target Education		5%
124	Premier Hairdressing Academy		5%
125	Safety 'n Action Limited		5%
126	Mr Barber Training Centre		5%
127	Wellcare Education Limited		4%
128	AMS Group Training		4%
129	International College of Camille		3%
130	Construction Trade Training Unit		3%
131	G & H Training		2%
132	Alpha Training Centre		0%
132	Ellipse Institute		0%
132	Fairview Educational Services Limited		0%
132	Framework Solutions Limited		0%
132	HLC		0%
132	New Zealand Tertiary College Limited		0%
132	Pacific Training Institute (PTI)		0%
132	Plant & Food Research		0%
132	Success Maker Education Centre		0%

eat	ication organisation in the following year.		
		Median:	77%
121	Premier Hairdressing Academy		73%
122	Quantum Education Group ES Ltd		73%
123	Design and Arts College of NZ Ltd		73%
124	Aronui Technical Training Centre		73%
125	NZ College of Massage		72%
126	Elliott Hairdressing Training Centre Ltd		72%
127	Avonmore Tertiary Institute		72%
128	Agriculture New Zealand		72%
129	Bay of Plenty College of Homeopathy Ltd		71%
129	Onsite Education		71%
129	Sue's Computer Training Company		71%
132	Carey Baptist College		71%
133	Training For You Limited		71%
134	Patricks School of Hairdressing Limited		71%
134	Vet Nurse plus Limited		71%
136	New Zealand Welding School		71%
137	Waikato Institute for Leisure and Sport		71%
138	Samala Robinson Academy Ltd		71%
139	Raffles College of Design and Commerce		71%
140	G & H Training		71%
141	Whitireia New Zealand Limited		70%
142	SAE Institute		69%
143	The Learning Connexion Limited		68%
144	Advanced Training Academy Limited		68%

Disclaimer: The results in this report are generated from data submitted by Tertiary Education Organisations. While efforts have been made to verify the information, the Tertiary Education Commission does not attest to the accuracy or completeness of the results.

Report Name: TEC-009597-2013-G001-Educational_Performance_Indicators-20140623_closed_SAC.pdf
Report Version: 2
Asset ID: M0004v02
Page





Maata Waka Enterprises

Organisation Type: **Private Training Establishment**Year: **2013** Fund: **Student Achievement Component**



This measure shows the proportion of courses in a given year that are successfully completed.

145 Elite Int School Of Beauty T

146 New Zealand Welding Scho

ATC New Zealand

The Hairdressing Academy

East Auckland Performing A

152 Aronui Technical Training C

154 Samala Robinson Academy

National College of Security

Netcor Campus (NZ Educati

Avonmore Tertiary Institute

164 Workforce Development Lim165 DAS International Academy

Gestalt Institute of NZ

167 Alphacrucis International Co

168 Vet Nurse plus Limited

159 Anamata PTE - Whakatane

153 Lotus Holistic Centre

155 Lifeway College

156 G & H Training157 Training For You Limited

162 Hair to Train

160

147 Onsite Education

151 SAE Institute



Completion of **Qualifications**

This measure shows the proportion of students in a given year who complete a qualification.

	Median:	85%			Median:	80%
Гhегару		80%	145	DAS International Academy		65%
ool		80%	146	Gestalt Institute of NZ		65%
		79%	147	SENZ Training and Employment Centre		65%
& Col of Beauty		79%	148	International Pacific College NZ		65%
		79%	149	Vet Nurse plus Limited		65%
Arts Limited		78%	150	Crown Institute of Studies		64%
		78%	151	VETEL		64%
Centre		78%	152	Action Adventure		62%
		78%	153	Samala Robinson Academy Ltd		61%
y Ltd		78%	154	Wellcare Education Limited		61%
		77%	155	Alphacrucis International College		59%
		77%	156	The Professional Bar & Restaurant School		58%
		77%	157	Nelson Technical Institute Ltd		58%
y Personnel		75%	158	East Auckland Performing Arts Limited		58%
		75%	159	BEST Pacific Institute of Education Ltd		57%
		75%	160	Te Kohanga Reo National Trust Board		57%
tion & Tourism)		75%	161	Te Kura Motuhake o Te Ataarangi Inc		57%
		74%	162	Pacific Training Institute (PTI)		56%
		73%	163	National College of Security Personnel		55%
mited		73%	164	Royal Business College Limited		55%
/		73%	165	Target Education		54%
		72%	166	Future Skills Academy Limited		54%
ollege		72%	167	Elliott Hairdressing Training Centre Ltd		52%
		71%	168	Lifeway College		52%



This measure shows the proportion of students in a given year who progress to study at a higher level after completing a qualification at levels 1 - 4.



This measure shows the proportion of students in a given year that complete a qualification or re-enrol at the same tertiary education organisation in the following year.

New Zealand School of Education Limited 66% Crown Institute of Studies 66% Taratahi Agricultural Training Centre 66% Fairview Educational Services Limited 65% 65% The Hairdressing Academy & Col of Beauty DAS International Academy Maata Waka Enterprises 65% Waikato Institute of Education 64% The Film School 64% Workforce Development Limited 63% Adventure Education 62% Te Kohanga Reo National Trust Board 62% NZ College of Early Childhood Education 62% Aromaflex Academy 60% East Auckland Performing Arts Limited 60% Te Ata Hou Trust 60% Elite Int School Of Beauty Therapy 59% Queens Academic Group Limited 59% Te Wananga Whare Tapere O Takitimu 59% Te Kura Motuhake o Te Ataarangi Inc EastBay Rural Education Activities Inc. 58% National College of Security Personnel ICL Business School 57% The Professional Bar & Restaurant School

Disclaimer: The results in this report are generated from data submitted by Tertiary Education Organisations. While efforts have been made to verify the information, the Tertiary Education Commission does not attest to the accuracy or completeness of the results.

Report Version: 2
Asset ID: M0004v02

The Performance of Tertiary Education Organisations www.tec.govt.nz





Maata Waka Enterprises

Organisation Type: Private Training Establishment Year: 2013 Fund: Student Achievement Component

Median: 23%



This measure shows the proportion of courses in a given year that are successfully completed.



Completion of Qualifications

This measure shows the proportion of students in a given year who complete a qualification.

		Median:	85%		Me	edian:	80%
169	Community Colleges New Zealand Ltd		71%	169	Naturopathic College of New Zealand		51%
170	Premier Hairdressing Academy		71%	170	Queens Academic Group Limited		49%
171	Agribusiness Training Limited		70%	171	Aperfield Montessori Trust		49%
172	Te Kohanga Reo National Trust Board		70%	172	Trade Education Limited		46%
173	BEST Pacific Institute of Education Ltd		70%	173	Southern Wings Limited		42%
174	Waikato Aero Club (Inc)		69%	174	HLC		40%
175	The Professional Bar & Restaurant School		68%	175	Bay of Plenty College of Homeopathy Ltd		40%
176	EastBay Rural Education Activities Inc.		68%	176	Media Design School Limited		39%
177	Future Skills Academy Limited		67%	177	Maata Waka Enterprises		39%
178	Construction Trade Training Unit		67%	178	Success Maker Education Centre		39%
179	Wellcare Education Limited		67%	179	ITTI		38%
180	Success Maker Education Centre		67%	180	Mara Marketing Limited		37%
181	Whitireia New Zealand Limited		66%	181	Aromaflex Academy		31%
182	SENZ Training and Employment Centre		66%	182	New Zealand College of Chinese Medicine		26%
183	Trade Education Limited		65%	183	International Aviation Academy of NZ Ltd		23%
184	Mara Marketing Limited		65%	184	National Council of YMCAs of New Zealand		23%
185	VETEL		64%	185	Queenstown Resort College		17%
186	ICL Business School		62%	186	Te Wananga Whare Tapere O Takitimu		15%
187	Te Wananga Whare Tapere O Takitimu		61%	187	Travel Careers & Training Limited		4%
188	Elliott Hairdressing Training Centre Ltd		52%	188	Laidlaw College Incorporated		3%
189	Pacific Training Institute (PTI)		51%	189	New Zealand Playcentre Federation Inc		2%
190	KAAT Trust		50%	190	Airways Training Centre		
191	Alphacrucis Limited		43%	190	AMES Training and Resource Centre Ltd		
192	The Film School		42%	190	Computer Power (NZ) Ltd (Spherion)		



This measure shows the proportion of students in a given year who progress to study at a higher level after completing a qualification at levels 1 - 4.



This measure shows the proportion of students in a given year that complete a qualification or re-enrol at the same tertiary education organisation in the following year.

ouu	odilon organiodilon in the following your.		
		Median:	77%
169	Catholic Institute of Aotearoa NZ		56%
170	Alphacrucis International College		56%
171	Aperfield Montessori Trust		53%
172	Agribusiness Training Limited		52%
173	Ardmore Flying School		52%
174	Lotus Holistic Centre		51%
175	Airways Training Centre		50%
176	Nelson Technical Institute Ltd		49%
177	BEST Pacific Institute of Education Ltd		48%
178	Community Colleges New Zealand Ltd		47%
179	English Teaching College		47%
180	Alphacrucis Limited		43%
181	Mara Marketing Limited		43%
182	North Shore Language School		43%
183	Pacific Training Institute (PTI)		42%
184	The NZ School of Travel & Tourism		40%
185	Naturopathic College of New Zealand		39%
186	Advance Training Centres		39%
187	Stotts Correspondence Education Ltd		37%
188	Literacy Aotearoa		36%
189	Success Maker Education Centre		35%
190	Metro Training Services (MTS)		32%
191	PEI		29%
192	EnterpriseMIT		20%

Disclaimer: The results in this report are generated from data submitted by Tertiary Education Organisations. While efforts have been made to verify the information, the Tertiary Education Commission does not attest to the accuracy or completeness of the results.

Report Name: TEC-009597-2013-G001-Educational Performance Indicators-20140623 closed SAC.pdf Report Version: 2 Page Title: Educational Performance & Contextual Information Asset ID: M0004v02



Maata Waka Enterprises

Median:

Organisation Type: **Private Training Establishment**Year: **2013** Fund: **Student Achievement Component**



This measure shows the proportion of courses in a given year that are successfully completed.

National Council of YMCAs of New Zealand
AMES Training and Resource Centre Ltd
Metro Training Services (MTS)
The NZ School of Travel & Tourism
Ecumenical Board of Theological Studies
Travel Careers & Training Limited
Computer Power (NZ) Ltd (Spherion)

Ellipse Institute

200 Mahurangi Technical Institute200 Plant & Food Research200 Te Kotahitanga Training



Completion of **Qualifications**

This measure shows the proportion of students in a given year who complete a qualification.

85%			Median:	80%
35%	190	CTC Aviation Training (NZ) Limited		
33%	190	Ecumenical Board of Theological Studies		
32%	190	Ellipse Institute		
27%	190	Helicopter Flight Training Limited		
25%	190	Mahurangi Technical Institute		
4%	190	Metro Training Services (MTS)		
3%	190	New Zealand Inst of Fashion Tech Ltd		
0%	190	Plant & Food Research		
0%	190	Te Kotahitanga Training		
0%	190	The Film School		
0%	190	The NZ School of Travel & Tourism		



This measure shows the proportion of students in a given year who progress to study at a higher level after completing a qualification at levels 1 - 4.



This measure shows the proportion of students in a given year that complete a qualification or re-enrol at the same tertiary education organisation in the following year.

	Median:	77%
193	New Zealand Playcentre Federation Inc	19%
194	Ellipse Institute	19%
195	Framework Solutions Limited	17%
196	Computer Power (NZ) Ltd (Spherion)	9%
197	Te Whare Wananga O Te Pihopatanga	5%
198	Chubb Training Solutions	0%
198	Ecumenical Board of Theological Studies	0%
198	Plant & Food Research	0%
198	Taranaki Educare	0%
198	Waikato Aero Club (Inc)	0%
198	Workbase	0%

Disclaimer: The results in this report are generated from data submitted by Tertiary Education Organisations. While efforts have been made to verify the information, the Tertiary Education Commission does not attest to the accuracy or completeness of the results.

Report Name: TEC-009597-2013-G001-Educational_Performance_Indicators-20140623_closed_SAC.pdf

Report Version: 2
Asset ID: M0004v02

Report Version: 2
Page Title: Educational Performance & Contextual Information

Page Title: Educational Performance & Contextual Information

Date/Time Created: 20/07/2014 - 10:53

The Performance of Tertiary Education Organisations www.tec.govt.nz/tertiary-sector/performance-information



Maata Waka Enterprises

Organisation Type: Private Training Establishment

Year: 2013 Fund: Youth Guarantee

Information is not available for this organisation.

Disclaimer: The results in this report are generated from data submitted by Tertiary Education Organisations. While efforts have been made to verify the information, the Tertiary Education Commission does not attest to the accuracy or completeness of the results.

Report Version: 2 Asset ID: M0005v02