

### The Private Training Establishment sector

Year: 2013

Fund: Student Achievement




Level 1-2 76% Level 3-4 82% Level 5-6 82% Level 7-8 87%

This measure shows the proportion of courses in a given year that are successfully completed.

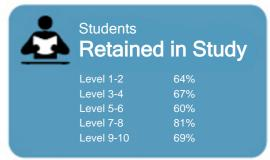


Level 3-4 79% Level 5-6 75% Level 7-8 93% Level 9-10 44%

This measure shows the proportion of students in a given year who complete a qualification.



This measure shows the proportion of students in a given year who progress to study at a higher level after completing a qualification at levels 1 - 4.



This measure shows the proportion of students in a given year that complete a qualification or re-enrol at the same tertiary education organisation in the following year.

### About the Private Training Establishment sector Government expectations of the Private Training Establishment sector

In 2013 the TEC funded 198 Private Training Establishments (PTEs) through its Student Achievement Component fund...

.The size and characteristics of PTEs vary. Smaller specialised PTEs may offer a single qualification for fewer than 20 equivalent full-time students (EFTS). The largest PTEs may offer a range of qualifications to over a thousand EFTS. For these reasons comparing PTEs may be difficult.

The government expects PTEs to:

- Work with employers to ensure provision meets employment and industry needs
- Get at-risk young people into a career or further education
- Enable Maori and Pasifika learners to progress from foundation level education to higher levels of learning
- Improve adult literacy and numeracy

#### **Tertiary Education Strategy**

The Tertiary Education Strategy (TES) sets high expectations for TEO performance and prioritises an outcomes focus especially for industry, Maori and Pasifika learners and at risk young people.

#### Context

Number of students in total: 48,070

Number of equivalent full- time student places: 27,889

Student ethnicity*		Level of study				
European	53%	Level 1-2	6%			
Maori	29%	Level 3-4	47%			
Pacific	18%	Level 5-6	30%			
Asian	9%	Level 7-8	16%			
Other	4%	Level 9-10	0%			

\*Total may exceed 100% as some students identify with more than one ethnicity.

Disclaimer: The results in this report are generated from data submitted by Tertiary Education Organisations. While efforts have been made to verify the information, the Tertiary Education Commission does not attest to the accuracy or completeness of the results

Report Version: 1
Asset ID: M0001v01





#### **NZ Institute of Education 2007 Limited**

Organisation Type: **Private Training Establishment**Year: **2013** Fund: **Student Achievement Component** 




This measure shows the proportion of courses in a given year that are successfully completed.



This measure shows the proportion of students in a given year who complete a qualification.



This measure shows the proportion of students in a given year who progress to study at a higher level after completing a qualification at levels 1 - 4.



This measure shows the proportion of students in a given year that complete a qualification or re-enrol at the same tertiary education organisation in the following year.

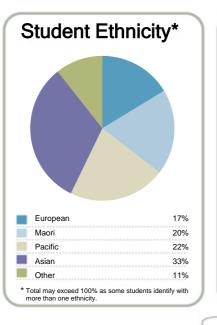
### Context

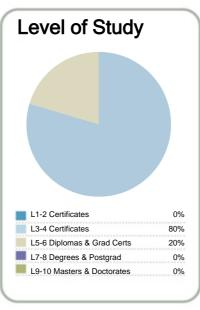
EFTS\*: 115
Students: 226

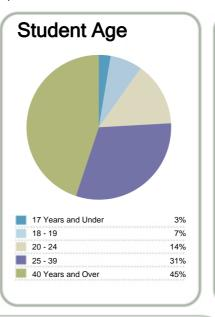
Further information about student characteristics may be available on the organisation's website.

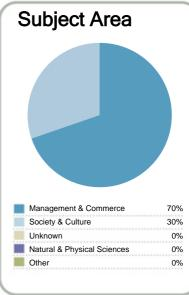
\* Number of equivalent full time students.

Asset ID: M0002v02











Contacts

Takapuna Auckland 0740 New Zealand 09 489 6209

http://www.nzie.ac.nz

Disclaimer: The results in this report are generated from data submitted by Tertiary Education Organisations. While efforts have been made to verify the information, the Tertiary Education Commission does not attest to the accuracy or completeness of the results.

Report Name: TEC-007850-2013-G001-Educational Performance Indicators-20140623 closed SAC.pdf

Report Version: 2





#### **NZ Institute of Education 2007 Limited**

Organisation Type: **Private Training Establishment**Year: **2013** Fund: **Student Achievement Component** 

Median: 23%



This measure shows the proportion of courses in a given year that are successfully completed.



### Completion of **Qualifications**

This measure shows the proportion of students in a given year who complete a qualification.



This measure shows the proportion of students in a given year who progress to study at a higher level after completing a qualification at levels 1 - 4.



This measure shows the proportion of students in a given year that complete a qualification or re-enrol at the same tertiary education organisation in the following year.

							99
		Median: 85%			Median:	80%	
1	Helicopter Flight Training Limited	100%	1	Agribusiness Training Limited		100%	
1	Manaakitanga Aotearoa Charitable Trust	100%	1	Air Hawke's Bay Ltd		100%	
1	New Zealand School of Radio Limited	100%	1	AIS St Helens		100%	
1	New Zealand Training Centre	100%	1	Alphacrucis Limited		100%	
1	Palmerston North School of Design Ltd	100%	1	AMS Group Training		100%	
1	Pathways Bible and Mission College	100%	1	College of Law NZ		100%	
1	Rapu Ki Rua Institute	100%	1	Eastwest Coll of Intercultural Studies		100%	
1	Royal Business College Limited	100%	1	EDENZ Colleges Ltd		100%	
1	Safety N Action Limited	100%	1	EnterpriseMIT		100%	
1	Safety 'n Action Limited	100%	1	ICL Business School		100%	1
1	Taranaki Educare	100%	1	Institute of Professional Legal Studies		100%	1
1	Te Ata Hou Trust	100%	1	Kyrewood Equestrian Centre Limited		100%	1
13	Eastwest Coll of Intercultural Studies	99%	1	Nelson Aviation College		100%	1
14	Techtorium NZ Institute of IT Ltd	99%	1	New Zealand College of Chiropractic		100%	1
15	NZ School of Outdoor Studies Limited	99%	1	New Zealand Management Academies		100%	1
16	Literacy Aotearoa	99%	1	New Zealand School of Radio Limited		100%	1
17	New Zealand College of Chiropractic	98%	1	New Zealand Tertiary College Limited		100%	1
18	College of Law NZ	97%	1	New Zealand Training Centre		100%	1
19	Alpha Training Centre	97%	1	North Shore International Academy (NSIA)		100%	1
20	NZ Inst of Electrolysis & Beauty Therapy	96%	1	North Shore Language School		100%	2
21	The College of Future Learning NZ Ltd	96%	1	NZ College of Massage		100%	2
22	South Pacific Bible College	95%	1	NZ School of Acupuncture & TCM		100%	2
23	Peter Minturn (NZ) Goldsmith School	95%	1	Pacific Int Hotel Management School Ltd		100%	2
24	Nelson Aviation College	95%	1	Palmerston North School of Design Ltd		100%	2

		iviedian:	23%	
1	Laidlaw College Incorporated		95%	
2	Manaakitanga Aotearoa Charitable Trust		90%	
3	Whitecliffe College of Arts and Design		88%	
4	Peter Minturn (NZ) Goldsmith School		83%	
5	ACG Yoobee School of Design.		81%	
6	NZ School of Outdoor Studies Limited		80%	
7	Hungry Creek Art and Crafts School		67%	
8	Patricks School of Hairdressing Limited		65%	
9	The Sir Edmund Hillary Outdoor Pursuits		64%	
10	Alphacrucis Limited		63%	
11	New Zealand Management Academies		58%	
12	New Zealand Career College Ltd		57%	
13	The Learning Connexion Limited		55%	
14	Faith Bible College		50%	
14	Lotus Holistic Centre		50%	
14	Te Ata Hou Trust		50%	
17	Te Wananga Takiura		49%	
18	Martin-Hautus		47%	
19	Design and Arts College of NZ Ltd		45%	
20	International Travel College of NZ		44%	
21	Servilles Academy Limited		43%	
22	Excel Ministries - Performing Arts		42%	
23	Alphacrucis International College		41%	
24	The Hairdressing College		41%	

Median: 77% 1 Evolution School of Holistic Therapies 100% KAAT Trust 100% 1 Manaakitanga Aotearoa Charitable Trust 100% 1 Nelson Aviation College 100% Skills 4 Work Incorporated 100% 1 Southern Wings Limited 100% 1 Trinity Methodist Theological College 100% 8 College of Law NZ 98% New Zealand College of Chiropractic 98% NZ School of Outdoor Studies Limited 97% Techtorium NZ Institute of IT Ltd 12 HLC 96% Institute of Professional Legal Studies 96% 14 Air Hawke's Bay Ltd 96% Toi Whakaari: NZ Drama School 95% International Aviation Academy of NZ Ltd 94% 17 Mr Barber Training Centre 93% EDENZ Colleges Ltd 93% Eastwest Coll of Intercultural Studies 93% Sir George Seymour College 93% Travel Careers & Training Limited 93% Kyrewood Equestrian Centre Limited 92% South Seas Film & Television School Ltd 91% 24 Academy of Diving Trust 91%

Disclaimer: The results in this report are generated from data submitted by Tertiary Education Organisations. While efforts have been made to verify the information, the Tertiary Education Commission does not attest to the accuracy or completeness of the results.





#### **NZ Institute of Education 2007 Limited**

Organisation Type: **Private Training Establishment**Year: **2013** Fund: **Student Achievement Component** 



This measure shows the proportion of courses in a given year that are successfully completed.



### Completion of **Qualifications**

This measure shows the proportion of students in a given year who complete a qualification.



This measure shows the proportion of students in a given year who progress to study at a higher level after completing a qualification at levels 1 - 4.



This measure shows the proportion of students in a given year that complete a qualification or re-enrol at the same tertiary education organisation in the following year.

	Med	dian:	85%		Me	edian:	80%
25	Institute of Professional Legal Studies		95%	1	Pathways Bible and Mission College		100%
26	Patricks School of Hairdressing Limited		95%	1	Quantum Education Group QT Limited		100%
27	Quantum Education Group Limited		95%	1	Raffles College of Design and Commerce		100%
28	Quantum Education Group QT Limited		95%	1	Rangi Ruru Early Childhood College		100%
29	North Shore International Academy (NSIA)		94%	1	Rapu Ki Rua Institute		100%
30	School of Business Ltd		94%	1	Safety 'n Action Limited		100%
31	Toi Whakaari: NZ Drama School		94%	1	South Pacific Bible College		100%
32	Rangi Ruru Early Childhood College		94%	1	South Pacific College of Natural Medicin		100%
33	North Shore Language School		94%	1	Te Tari Puna Ora O Aotearoa/NZ Childcare		100%
34	Tectra Limited		94%	1	The College of Future Learning NZ Ltd		100%
35	Ardmore Flying School		94%	1	The Cut Above Academy Limited		100%
36	Quantum Education Group ES Ltd		94%	1	Tipu Ora		100%
37	Pacific Int Hotel Management School Ltd		94%	1	Training For You Limited		100%
38	CTC Aviation Training (NZ) Limited		93%	1	Trinity Methodist Theological College		100%
39	EnterpriseMIT		93%	1	Waikato Aero Club (Inc)		100%
40	Martin-Hautus		93%	1	Whitecliffe College of Arts and Design		100%
41	Auckland City Training School		93%	41	NZ School of Outdoor Studies Limited		99%
42	Mr Barber Training Centre		93%	42	Blueprint for Learning		99%
43	New Zealand College of Chinese Medicine		93%	43	Skills 4 Work Incorporated		99%
44	Sir George Seymour College		93%	44	Good Shepherd College - Te Hepara Pai		97%
45	Harrington\Vaughan Academy of Hairdress		92%	45	Sir George Seymour College		97%
46	CPS Training		92%	46	Toi Whakaari: NZ Drama School		96%
47	Whitecliffe College of Arts and Design		92%	47	NZ Inst of Electrolysis & Beauty Therapy		96%
48	South Seas Film & Television School Ltd		92%	48	Patricks School of Hairdressing Limited		96%

		iviedian:	23%	
25	Advanced Training Academy Limited		40%	25
25	AIS St Helens		40%	26
25	Computer Power (NZ) Ltd (Spherion)		40%	27
25	Palmerston North School of Design Ltd		40%	28
25	Te Kura Motuhake o Te Ataarangi Inc		40%	29
30	Academy Group (NZ) Limited		40%	30
31	ІТТІ		39%	31
32	New Zealand Welding School		38%	31
33	Naturopathic College of New Zealand		37%	33
34	Sir George Seymour College		37%	34
35	Advance Training Centres		36%	35
35	Praxis		36%	36
37	Travel Careers & Training Limited		36%	37
38	The College of Future Learning NZ Ltd		35%	38
39	Lifeway College		34%	39
40	Workforce Development Limited		34%	40
41	BEST Pacific Institute of Education Ltd		34%	41
42	English Teaching College		33%	42
42	Raffles College of Design and Commerce		33%	43
44	Avonmore Tertiary Institute		32%	44
45	Ministry Training College Of Nz		32%	45
46	Agriculture New Zealand		31%	46
47	Turanga Ararau		31%	47
48	Evolution School of Holistic Therapies		31%	48
	25 25 25 30 31 32 33 34 35 35 37 38 39 40 41 42 42 44 45 46 47	25 AIS St Helens 25 Computer Power (NZ) Ltd (Spherion) 25 Palmerston North School of Design Ltd 26 Te Kura Motuhake o Te Ataarangi Inc 30 Academy Group (NZ) Limited 31 ITTI 32 New Zealand Welding School 33 Naturopathic College of New Zealand 34 Sir George Seymour College 35 Advance Training Centres 36 Praxis 37 Travel Careers & Training Limited 38 The College of Future Learning NZ Ltd 39 Lifeway College 40 Workforce Development Limited 41 BEST Pacific Institute of Education Ltd 42 English Teaching College 44 Avonmore Tertiary Institute 45 Ministry Training College Of Nz 46 Agriculture New Zealand 47 Turanga Ararau	25 AIS St Helens 25 Computer Power (NZ) Ltd (Spherion) 25 Palmerston North School of Design Ltd 25 Te Kura Motuhake o Te Ataarangi Inc 30 Academy Group (NZ) Limited 31 ITTI 32 New Zealand Welding School 33 Naturopathic College of New Zealand 34 Sir George Seymour College 35 Advance Training Centres 36 Praxis 37 Travel Careers & Training Limited 38 The College of Future Learning NZ Ltd 39 Lifeway College 40 Workforce Development Limited 41 BEST Pacific Institute of Education Ltd 42 English Teaching College 44 Avonmore Tertiary Institute 45 Ministry Training College Of Nz 46 Agriculture New Zealand 47 Turanga Ararau	25         Advanced Training Academy Limited         40%           25         AIS St Helens         40%           25         Computer Power (NZ) Ltd (Spherion)         40%           25         Palmerston North School of Design Ltd         40%           25         Te Kura Motuhake o Te Ataarangi Inc         40%           30         Academy Group (NZ) Limited         40%           31         ITTI         39%           32         New Zealand Welding School         38%           33         Naturopathic College of New Zealand         37%           34         Sir George Seymour College         37%           35         Advance Training Centres         36%           35         Praxis         36%           37         Travel Careers & Training Limited         36%           38         The College of Future Learning NZ Ltd         35%           39         Lifeway College         34%           40         Workforce Development Limited         34%           41         BEST Pacific Institute of Education Ltd         34%           42         English Teaching College         33%           42         Raffles College of Design and Commerce         33%           44         Avonmor

	3		
		Median:	77%
25	Blueprint for Learning		91%
26	The Hairdressing College		91%
27	NZ Inst of Electrolysis & Beauty Therapy		91%
28	School of Business Ltd		90%
29	Ministry Training College Of Nz		90%
30	The Sir Edmund Hillary Outdoor Pursuits		89%
31	Harrington\Vaughan Academy of Hairdress		89%
31	New Zealand School of Radio Limited		89%
33	Te Tari Puna Ora O Aotearoa/NZ Childcare		89%
34	Taruna College		89%
35	Queenstown Resort College		89%
36	Waikato School of Hairdressing Limited		88%
37	Animation College New Zealand Limited		88%
38	AMES Training and Resource Centre Ltd		88%
39	Alpha Training Centre		88%
40	ΙΤΤΙ		87%
41	Pathways Bible and Mission College		87%
42	Peter Minturn (NZ) Goldsmith School		86%
43	New Zealand Tertiary College Limited		86%
44	Rangi Ruru Early Childhood College		86%
45	Quantum Education Group QT Limited		86%
46	South Pacific Bible College		86%
47	South Pacific College of Natural Medicin		86%
48	Praxis		85%

Disclaimer: The results in this report are generated from data submitted by Tertiary Education Organisations. While efforts have been made to verify the information, the Tertiary Education Commission does not attest to the accuracy or completeness of the results.

Cutoff Type: Closed Date Effective: 23 June, 2014 Date/Time Created: 20/07/2014 - 10:20

Report Version: 2 Asset ID: M0004v02

#### The Performance of Tertiary Education Organisations www.tec.govt.nz





#### **NZ Institute of Education 2007 Limited**

Organisation Type: Private Training Establishment Year: 2013 Fund: Student Achievement Component



This measure shows the proportion of courses in a given year that are successfully completed.



#### Completion of Qualifications

This measure shows the proportion of students in a given year who complete a qualification.



This measure shows the proportion of students in a given year who progress to study at a higher level after completing a qualification at levels 1 - 4.



This measure shows the proportion of students in a given year that complete a qualification or re-enrol at the same tertiary education organisation in the following year.

> Median: 77% 85% 85% 85% 85% 85%

> > 84%

84% 84% 84%

83% 83% 83% 83%

83% 83% 83% 82% 82%

82%

82%

								quaii	iication
		Median:	85%		N	/ledian:	80%		
49	New Zealand Inst of Fashion Tech Ltd		92%	49	Anamata PTE - Whakatane		95%	49	Harring
50	Land Based Training Limited		92%	50	The Learning Connexion Limited		95%	50	Acader
51	Blueprint for Learning		91%	51	Alpha Training Centre		94%	51	New Ze
52	Good Shepherd College - Te Hepara Pai		91%	52	Wellpark College		93%	52	Tipu O
53	People Potential Limited		91%	53	ATC New Zealand		93%	53	The Ha
54	Kyrewood Equestrian Centre Limited		91%	54	Mr Barber Training Centre		92%	54	Aucklai
55	Air Hawke's Bay Ltd		91%	55	Manaakitanga Aotearoa Charitable Trust		91%	54	New Ze
56	New Zealand Tertiary College Limited		90%	56	Porse ECE Training (NZ) Limited		91%	56	Action
57	Te Kura Motuhake o Te Ataarangi Inc		90%	57	Land Based Training Limited		91%	57	Mara M
58	Academy of Diving Trust		90%	58	Te Ata Hou Trust		91%	58	EastBa
59	Aperfield Montessori Trust		90%	59	Ashton Warner Nanny Academy		91%	59	New Ze
60	Animation College New Zealand Limited		89%	60	Harrington\Vaughan Academy of Hairdress		91%	60	DAS In
61	New Zealand Management Academies		89%	61	Peter Minturn (NZ) Goldsmith School		90%	61	The Cu
62	Faith Bible College		89%	62	Auckland City Training School		90%	62	Quantu
63	South Pacific College of Natural Medicin		89%	63	NZ College of Early Childhood Education		90%	63	Trainin
64	NZ School of Food and Wine Ltd		89%	64	Community Colleges New Zealand Ltd		90%	64	NZ Inst
65	Southern Wings Limited		89%	65	Advanced Training Academy Limited		88%	65	Onsite
66	New Zealand Career College Ltd		89%	66	People Potential Limited		88%	66	Anama
67	Academy Group (NZ) Limited		89%	67	International College of Camille		88%	67	Advent
68	EDENZ Colleges Ltd		89%	68	Academy Group (NZ) Limited		88%	68	NZ Col
69	Vineyard College		89%	69	School of Business Ltd		87%	69	The Pro
70	International Aviation Academy of NZ Ltd		89%	70	Carey Baptist College		87%	70	Corpor
71	Evolution School of Holistic Therapies		89%	71	Vineyard College		87%	71	ATC N
72	Action Adventure		89%	72	Waikato Institute for Leisure and Sport		87%	72	People

	Median:	23%		
49	Harrington\Vaughan Academy of Hairdress	30%	49	Porse ECE Training (NZ) Limited
50	Academy of Diving Trust	30%	50	Te Wananga Takiura
51	New Zealand School of Education Limited	30%	51	Solomon Group
52	Tipu Ora	29%	51	Vineyard College
53	The Hairdressing Academy & Col of Beauty	29%	53	International Pacific College NZ
54	Auckland City Training School	28%	54	The Cut Above Academy Limited
54	New Zealand Inst of Fashion Tech Ltd	28%	55	Ashton Warner Nanny Academy
56	Action Adventure	28%	56	Good Shepherd College - Te Hepara Pai
57	Mara Marketing Limited	28%	57	Mahurangi Technical Institute
58	EastBay Rural Education Activities Inc.	27%	58	Tipu Ora
59	New Zealand Institute of Sport	27%	59	New Zealand Inst of Fashion Tech Ltd
60	DAS International Academy	27%	60	Servilles Academy Limited
61	The Cut Above Academy Limited	27%	61	Hair to Train
62	Quantum Education Group ES Ltd	27%	62	NZ Graduate School of Education Limited
63	Training For You Limited	26%	63	ACG Yoobee School of Design.
64	NZ Institute of Education 2007 Limited	26%	64	Safety 'n Action Limited
65	Onsite Education	25%	65	Palmerston North School of Design Ltd
66	Anamata PTE - Whakatane	25%	66	International College of Camille
67	Adventure Education	24%	67	AIS St Helens
68	NZ College of Massage	24%	68	Whitecliffe College of Arts and Design
69	The Professional Bar & Restaurant School	24%	69	Media Design School Limited
70	Corporate Academy Group	23%	70	People Potential Limited
71	ATC New Zealand	23%	71	New Zealand Career College Ltd
72	People Potential Limited	23%	72	AMS Group Training

Disclaimer: The results in this report are generated from data submitted by Tertiary Education Organisations. While efforts have been made to verify the information, the Tertiary Education Commission does not attest to the accuracy or completeness of the results.

Report Name: TEC-007850-2013-G001-Educational Performance Indicators-20140623 closed SAC.pdf Report Version: 2 Page Title: Educational Performance & Contextual Information Asset ID: M0004v02 Date/Time Created: 20/07/2014 - 10:20

Cutoff Type: Closed Date Effective: 23 June, 2014





#### **NZ Institute of Education 2007 Limited**

Organisation Type: **Private Training Establishment**Year: **2013** Fund: **Student Achievement Component** 



This measure shows the proportion of courses in a given year that are successfully completed.



### Completion of **Qualifications**

This measure shows the proportion of students in a given year who complete a qualification.



This measure shows the proportion of students in a given year who progress to study at a higher level after completing a qualification at levels 1 - 4.



This measure shows the proportion of students in a given year that complete a qualification or re-enrol at the same tertiary education organisation in the following year.

		Median:	85%		Med	an: 8	30%
73	Crown Institute of Studies		89%	73	Excel Ministries - Performing Arts	8	86%
74	Ashton Warner Nanny Academy		89%	74	NZ School of Food and Wine Ltd	8	86%
75	Bethlehem Institute Limited		88%	75	International Travel College of NZ	8	86%
76	Tipu Ora		88%	76	Academy of Diving Trust	8	86%
77	Queens Academic Group Limited		88%	77	Te Wananga Takiura	8	86%
78	The Cut Above Academy Limited		88%	78	New Zealand Career College Ltd	8	86%
79	Te Wananga Takiura		88%	79	Corporate Academy Group	8	86%
80	Te Tari Puna Ora O Aotearoa/NZ Childcare		88%	80	Taruna College	8	86%
81	Sue's Computer Training Company		87%	81	Quantum Education Group ES Ltd	8	85%
82	Praxis		87%	82	Aronui Technical Training Centre	8	85%
83	International College of Camille		87%	83	South Seas Film & Television School Ltd	8	85%
84	Laidlaw College Incorporated		87%	84	Animation College New Zealand Limited	8	85%
85	Waikato School of Hairdressing Limited		87%	85	Ministry Training College Of Nz	8	85%
86	New Zealand Skydiving School Ltd		86%	86	ACG Yoobee School of Design.	8	83%
87	New Zealand Institute of Sport		86%	87	Faith Bible College	8	83%
88	Raffles College of Design and Commerce		86%	88	Sue's Computer Training Company	8	83%
89	Waikato Institute for Leisure and Sport		86%	89	The Hairdressing College	8	83%
90	Air New Zealand Aviation Institute		86%	90	Waikato School of Hairdressing Limited	8	83%
91	Carey Baptist College		86%	91	EastBay Rural Education Activities Inc.	8	81%
92	Advanced Training Academy Limited		86%	92	New Zealand Skydiving School Ltd	8	81%
93	The Sir Edmund Hillary Outdoor Pursuits		86%	93	NZ Institute of Education 2007 Limited	8	81%
94	International Pacific College NZ		86%	94	New Zealand Institute of Sport	8	81%
95	HLC		86%	95	Praxis	8	80%
96	Trinity Methodist Theological College		86%	96	G & H Training	8	80%

	· ·	Median:	23%	
73	Auckland Hotel & Chefs Training School		22%	7
73	MSL Training Ltd		22%	7
73	New Zealand College of Chinese Medicine		22%	7
73	Te Roopu A Iwi o Te Arawa		22%	7
73	Wellington Nannies College Limited		22%	7
78	Quantum Education Group Limited		22%	7
79	Hair to Train		22%	7
80	Ashton Warner Nanny Academy		21%	8
81	Learning Post Ltd		20%	8
82	Netcor Campus (NZ Education & Tourism)		19%	8
83	PEI		19%	8
84	Elliott Hairdressing Training Centre Ltd		18%	8
85	Quantum Education Group QT Limited		18%	8
86	Metro Training Services (MTS)		18%	8
87	North Shore Language School		18%	8
88	Waikato School of Hairdressing Limited		17%	8
89	Rapu Ki Rua Institute		16%	8
90	EDENZ Colleges Ltd		15%	9
91	Te Kohanga Reo National Trust Board		15%	9
92	Tectra Limited		15%	9
93	Taratahi Agricultural Training Centre		15%	9
94	Vineyard College		14%	9
95	Waikato Institute for Leisure and Sport		14%	9
96	Aromaflex Academy		14%	9

		Median:	77%
73	MSL Training Ltd		82%
73	NZ School of Food and Wine Ltd		82%
73	Te Roopu A Iwi o Te Arawa		82%
76	NZ School of Acupuncture & TCM		82%
77	Construction Trade Training Unit		82%
78	Gestalt Institute of NZ		82%
79	Excel Ministries - Performing Arts		82%
80	Academy Group (NZ) Limited		82%
81	Land Based Training Limited		81%
81	Pacific Int Hotel Management School Ltd		81%
83	Bethlehem Institute Limited		81%
83	Hungry Creek Art and Crafts School		81%
85	Air New Zealand Aviation Institute		81%
86	Wellcare Education Limited		80%
87	Target Education		80%
88	Ag Challenge Limited		80%
89	Wellington Nannies College Limited		79%
90	New Zealand Training Centre		79%
91	Action Adventure		79%
92	The National School of Aesthetics		79%
93	Wellpark College		78%
94	Lifeway College		78%
95	Faith Bible College		78%
96	Anamata PTE - Whakatane		78%

Disclaimer: The results in this report are generated from data submitted by Tertiary Education Organisations. While efforts have been made to verify the information, the Tertiary Education Commission does not attest to the accuracy or completeness of the results.

Cutoff Type: Closed Date Effective: 23 June, 2014 Date/Time Created: 20/07/2014 - 10:20

Asset ID: M0004v02





#### **NZ Institute of Education 2007 Limited**

Organisation Type: **Private Training Establishment**Year: **2013** Fund: **Student Achievement Component** 



This measure shows the proportion of courses in a given year that are successfully completed.



## Completion of **Qualifications**

This measure shows the proportion of students in a given year who complete a qualification.



This measure shows the proportion of students in a given year who progress to study at a higher level after completing a qualification at levels 1.4



This measure shows the proportion of students in a given year that complete a qualification or re-enrol at the same tertiary education organisation in the following year.

	, , , , , , , , , , , , , , , , , , , ,			1 1 1 1 1 1 1 1 1 1 1 1 1 1 1 1 1 1 1 1			quali	fication at levels 1 - 4.	3		edu	cation organisation in the following year.	, ,	
	Median:	85%		ı	Median:	80%		r	Median:	23%		i	Median:	77%
97	Catholic Institute of Aotearoa NZ	86%	97	Taranaki Educare		80%	97	Crown Institute of Studies		13%	97	CPS Training		78%
98	AMS Group Training	86%	98	Auckland Hotel & Chefs Training School		79%	98	Whitireia New Zealand Limited		13%	98	North Shore International Academy (NSIA)		78%
99	NZ School of Acupuncture & TCM	86%	99	New Zealand Welding School		79%	99	Agribusiness Training Limited		12%	99	NZ Institute of Education 2007 Limited		78%
100	NZ Institute of Education 2007 Limited	86%	100	Air New Zealand Aviation Institute		79%	100	National College of Security Personnel		11%	100	Rapu Ki Rua Institute		77%
101	Airways Training Centre	85%	101	Advance Training Centres		79%	101	School of Business Ltd		11%	101	Auckland Hotel & Chefs Training School		77%
102	The Learning Connexion Limited	85%	102	Bethlehem Institute Limited		79%	102	Nelson Technical Institute Ltd		11%	102	Quantum Education Group Limited		77%
103	Porse ECE Training (NZ) Limited	85%	103	Waikato Institute of Education		79%	103	Samala Robinson Academy Ltd		10%	103	Laidlaw College Incorporated		77%
104	Servilles Academy Limited	85%	104	MSL Training Ltd		79%	104	Polyethnic Institute of Studies		10%	104	Polyethnic Institute of Studies		76%
105	International Travel College of NZ	85%	105	Quantum Education Group Limited		78%	104	Stotts Correspondence Education Ltd		10%	105	New Zealand Institute of Sport		76%
106	Taruna College	84%	106	Avonmore Tertiary Institute		78%	106	Air New Zealand Aviation Institute		10%	106	ATC New Zealand		76%
107	Bay of Plenty College of Homeopathy Ltd	84%	107	Servilles Academy Limited		78%	107	Waikato Institute of Education		10%	107	International Travel College of NZ		76%
108	Fairview Educational Services Limited	84%	108	NZ Graduate School of Education Limited		77%	108	Kyrewood Equestrian Centre Limited		9%	108	Netcor Campus (NZ Education & Tourism)		76%
109	Ag Challenge Limited	84%	109	Agriculture New Zealand		77%	108	NZ Inst of Electrolysis & Beauty Therapy		9%	109	The College of Future Learning NZ Ltd		76%
110	Maata Waka Enterprises	84%	110	Martin-Hautus		77%	108	Solomon Group		9%	110	Tectra Limited		76%
111	MSL Training Ltd	84%	111	SAE Institute		76%	111	New Zealand School of Radio Limited		8%	111	New Zealand College of Chinese Medicine		75%
112	Wellpark College	83%	112	Adventure Education		75%	112	Ag Challenge Limited		8%	112	New Zealand Management Academies		75%
113	The Hairdressing College	83%	113	Hungry Creek Art and Crafts School		75%	112	Elite Int School Of Beauty Therapy		8%	113	Corporate Academy Group		75%
114	Excel Ministries - Performing Arts	83%	114	Turanga Ararau		75%	114	Mahurangi Technical Institute		8%	113	CTC Aviation Training (NZ) Limited		75%
115	New Zealand Playcentre Federation Inc	83%	115	Catholic Institute of Aotearoa NZ		75%	115	Land Based Training Limited		7%	113	Martin-Hautus		75%
116	Queenstown Resort College	83%	116	The National School of Aesthetics		75%	116	Trade Education Limited		7%	113	Trade Education Limited		75%
117	AIS St Helens	83%	117	KAAT Trust		75%	117	Aronui Technical Training Centre		7%	117	Auckland City Training School		74%
118	Media Design School Limited	82%	118	English Teaching College		75%	118	NZ School of Food and Wine Ltd		7%	118	Royal Business College Limited		74%
119	Hungry Creek Art and Crafts School	82%	119	Polyethnic Institute of Studies		74%	119	Community Colleges New Zealand Ltd		6%	119	Turanga Ararau		74%
120	English Teaching College	82%	120	Ag Challenge Limited		74%	120	Porse ECE Training (NZ) Limited		6%	120	New Zealand Skydiving School Ltd		73%

Disclaimer: The results in this report are generated from data submitted by Tertiary Education Organisations. While efforts have been made to verify the information, the Tertiary Education Commission does not attest to the accuracy or completeness of the results.





#### **NZ Institute of Education 2007 Limited**

Organisation Type: **Private Training Establishment**Year: **2013** Fund: **Student Achievement Component** 



This measure shows the proportion of courses in a given year that are successfully completed.



### Completion of **Qualifications**

This measure shows the proportion of students in a given year who complete a qualification.



This measure shows the proportion of students in a given year who progress to study at a higher level after completing a qualification at levels 1 - 4.



This measure shows the proportion of students in a given year that complete a qualification or re-enrol at the same tertiary education organisation in the following year.

		Median:	85%		ı	Median:	80%
121	Turanga Ararau		82%	121	Techtorium NZ Institute of IT Ltd		73%
122	NZ College of Massage		82%	122	Literacy Aotearoa		73%
123	Aromaflex Academy		82%	123	Te Roopu A Iwi o Te Arawa		73%
124	ACG Yoobee School of Design.		82%	124	Taratahi Agricultural Training Centre		72%
125	Auckland Hotel & Chefs Training School		82%	125	Construction Trade Training Unit		72%
126	The National School of Aesthetics		81%	126	Workforce Development Limited		71%
127	Target Education		81%	127	Fairview Educational Services Limited		71%
128	Advance Training Centres		81%	128	Premier Hairdressing Academy		71%
129	Skills 4 Work Incorporated		81%	129	Lotus Holistic Centre		71%
130	Corporate Academy Group		81%	130	Solomon Group		71%
131	NZ Graduate School of Education Limited		81%	131	Tectra Limited		70%
132	Taratahi Agricultural Training Centre		81%	132	The Sir Edmund Hillary Outdoor Pursuits		70%
133	Solomon Group		81%	133	Evolution School of Holistic Therapies		70%
134	Ministry Training College Of Nz		81%	134	Netcor Campus (NZ Education & Tourism)		70%
135	Nelson Technical Institute Ltd		81%	135	Onsite Education		70%
136	Agriculture New Zealand		81%	136	The Hairdressing Academy & Col of Beauty		69%
137	Design and Arts College of NZ Ltd		81%	137	Design and Arts College of NZ Ltd		68%
138	NZ College of Early Childhood Education		80%	138	Elite Int School Of Beauty Therapy		68%
139	Waikato Institute of Education		80%	139	New Zealand School of Education Limited		68%
140	Adventure Education		80%	140	Hair to Train		67%
141	Naturopathic College of New Zealand		80%	141	CPS Training		67%
142	New Zealand School of Education Limited		80%	142	Ardmore Flying School		66%
143	Te Roopu A Iwi o Te Arawa		80%	143	Whitireia New Zealand Limited		65%
144	Polyethnic Institute of Studies		80%	144	Safety N Action Limited		65%

		Median:	23%
121	Taruna College		5%
122	Blueprint for Learning		5%
123	Target Education		5%
124	Premier Hairdressing Academy		5%
125	Safety 'n Action Limited		5%
126	Mr Barber Training Centre		5%
127	Wellcare Education Limited		4%
128	AMS Group Training		4%
129	International College of Camille		3%
130	Construction Trade Training Unit		3%
131	G & H Training		2%
132	Alpha Training Centre		0%
132	Ellipse Institute		0%
132	Fairview Educational Services Limited		0%
132	Framework Solutions Limited		0%
132	HLC		0%
132	New Zealand Tertiary College Limited		0%
132	Pacific Training Institute (PTI)		0%
132	Plant & Food Research		0%
132	Success Maker Education Centre		0%

education organisation in the following year.					
		Median:	77%		
121	Premier Hairdressing Academy		73%		
122	Quantum Education Group ES Ltd		73%		
123	Design and Arts College of NZ Ltd		73%		
124	Aronui Technical Training Centre		73%		
125	NZ College of Massage		72%		
126	Elliott Hairdressing Training Centre Ltd		72%		
127	Avonmore Tertiary Institute		72%		
128	Agriculture New Zealand		72%		
129	Bay of Plenty College of Homeopathy Ltd		71%		
129	Onsite Education		71%		
129	Sue's Computer Training Company		71%		
132	Carey Baptist College		71%		
133	Training For You Limited		71%		
134	Patricks School of Hairdressing Limited		71%		
134	Vet Nurse plus Limited		71%		
136	New Zealand Welding School		71%		
137	Waikato Institute for Leisure and Sport		71%		
138	Samala Robinson Academy Ltd		71%		
139	Raffles College of Design and Commerce		71%		
140	G & H Training		71%		
141	Whitireia New Zealand Limited		70%		
142	SAE Institute		69%		
143	The Learning Connexion Limited		68%		
144	Advanced Training Academy Limited		68%		

Disclaimer: The results in this report are generated from data submitted by Tertiary Education Organisations. While efforts have been made to verify the information, the Tertiary Education Commission does not attest to the accuracy or completeness of the results.

extual Information

Cutoff Type: Closed

Date Effective: 23 June, 2014

Date/Time Created: 20/07/2014 - 10:20

Asset ID: M0004v02

#### The Performance of Tertiary Education Organisations www.tec.govt.nz





### **NZ Institute of Education 2007 Limited**

Organisation Type: Private Training Establishment Year: 2013 Fund: Student Achievement Component



This measure shows the proportion of courses in a given year that are successfully completed.



#### Completion of Qualifications

This measure shows the proportion of students in a given year who complete a qualification.

	M	/ledian:	85%		M	Median:	80%
145	Elite Int School Of Beauty Therapy		80%	145	DAS International Academy		65%
146	New Zealand Welding School		80%	146	Gestalt Institute of NZ		65%
147	Onsite Education		79%	147	SENZ Training and Employment Centre		65%
148	The Hairdressing Academy & Col of Beauty		79%	148	International Pacific College NZ		65%
149	ATC New Zealand		79%	149	Vet Nurse plus Limited		65%
150	East Auckland Performing Arts Limited		78%	150	Crown Institute of Studies		64%
151	SAE Institute		78%	151	VETEL		64%
152	Aronui Technical Training Centre		78%	152	Action Adventure		62%
153	Lotus Holistic Centre		78%	153	Samala Robinson Academy Ltd		61%
154	Samala Robinson Academy Ltd		78%	154	Wellcare Education Limited		61%
155	Lifeway College		77%	155	Alphacrucis International College		59%
156	G & H Training		77%	156	The Professional Bar & Restaurant School		58%
157	Training For You Limited		77%	157	Nelson Technical Institute Ltd		58%
158	National College of Security Personnel		75%	158	East Auckland Performing Arts Limited		58%
159	Anamata PTE - Whakatane		75%	159	BEST Pacific Institute of Education Ltd		57%
160	ІПП		75%	160	Te Kohanga Reo National Trust Board		57%
161	Netcor Campus (NZ Education & Tourism)		75%	161	Te Kura Motuhake o Te Ataarangi Inc		57%
162	Hair to Train		74%	162	Pacific Training Institute (PTI)		56%
163	Avonmore Tertiary Institute		73%	163	National College of Security Personnel		55%
164	Workforce Development Limited		73%	164	Royal Business College Limited		55%
165	DAS International Academy		73%	165	Target Education		54%
166	Gestalt Institute of NZ		72%	166	Future Skills Academy Limited		54%
167	Alphacrucis International College		72%	167	Elliott Hairdressing Training Centre Ltd		52%
168	Vet Nurse plus Limited		71%	168	Lifeway College		52%



This measure shows the proportion of students in a given year who progress to study at a higher level after completing a qualification at levels 1 - 4.



This measure shows the proportion of students in a given year that complete a qualification or re-enrol at the same tertiary education organisation in the following year.

Median: 77% New Zealand School of Education Limited 66% Crown Institute of Studies 66% Taratahi Agricultural Training Centre 66% Fairview Educational Services Limited 65% 65% The Hairdressing Academy & Col of Beauty DAS International Academy Maata Waka Enterprises 65% Waikato Institute of Education 64% The Film School 64% Workforce Development Limited 63% Adventure Education 62% Te Kohanga Reo National Trust Board 62% NZ College of Early Childhood Education 62% Aromaflex Academy 60% East Auckland Performing Arts Limited 60% Te Ata Hou Trust 60% Elite Int School Of Beauty Therapy 59% Queens Academic Group Limited 59% Te Wananga Whare Tapere O Takitimu 59% Te Kura Motuhake o Te Ataarangi Inc EastBay Rural Education Activities Inc. 58% National College of Security Personnel ICL Business School 57% The Professional Bar & Restaurant School

Disclaimer: The results in this report are generated from data submitted by Tertiary Education Organisations. While efforts have been made to verify the information, the Tertiary Education Commission does not attest to the accuracy or completeness of the results.

Report Name: TEC-007850-2013-G001-Educational Performance Indicators-20140623 closed SAC.pdf Report Version: 2 Page Title: Educational Performance & Contextual Information Asset ID: M0004v02





#### **NZ Institute of Education 2007 Limited**

Organisation Type: **Private Training Establishment**Year: **2013** Fund: **Student Achievement Component** 



This measure shows the proportion of courses in a given year that are successfully completed.



### Completion of **Qualifications**

This measure shows the proportion of students in a given year who complete a qualification.

		Median:	85%			Median:	80%
169	Community Colleges New Zealand Ltd		71%	169	Naturopathic College of New Zealand		51%
170	Premier Hairdressing Academy		71%	170	Queens Academic Group Limited		49%
171	Agribusiness Training Limited		70%	171	Aperfield Montessori Trust		49%
172	Te Kohanga Reo National Trust Board		70%	172	Trade Education Limited		46%
173	BEST Pacific Institute of Education Ltd		70%	173	Southern Wings Limited		42%
174	Waikato Aero Club (Inc)		69%	174	HLC		40%
175	The Professional Bar & Restaurant School		68%	175	Bay of Plenty College of Homeopathy Ltd		40%
176	EastBay Rural Education Activities Inc.		68%	176	Media Design School Limited		39%
177	Future Skills Academy Limited		67%	177	Maata Waka Enterprises		39%
178	Construction Trade Training Unit		67%	178	Success Maker Education Centre		39%
179	Wellcare Education Limited		67%	179	ITTI		38%
180	Success Maker Education Centre		67%	180	Mara Marketing Limited		37%
181	Whitireia New Zealand Limited		66%	181	Aromaflex Academy		31%
182	SENZ Training and Employment Centre		66%	182	New Zealand College of Chinese Medicine		26%
183	Trade Education Limited		65%	183	International Aviation Academy of NZ Ltd		23%
184	Mara Marketing Limited		65%	184	National Council of YMCAs of New Zealand		23%
185	VETEL		64%	185	Queenstown Resort College		17%
186	ICL Business School		62%	186	Te Wananga Whare Tapere O Takitimu		15%
187	Te Wananga Whare Tapere O Takitimu		61%	187	Travel Careers & Training Limited		4%
188	Elliott Hairdressing Training Centre Ltd		52%	188	Laidlaw College Incorporated		3%
189	Pacific Training Institute (PTI)		51%	189	New Zealand Playcentre Federation Inc		2%
190	KAAT Trust		50%	190	Airways Training Centre		
191	Alphacrucis Limited		43%	190	AMES Training and Resource Centre Ltd		
192	The Film School		42%	190	Computer Power (NZ) Ltd (Spherion)		



This measure shows the proportion of students in a given year who progress to study at a higher level after completing a qualification at levels 1 - 4.



This measure shows the proportion of students in a given year that complete a qualification or re-enrol at the same tertiary education organisation in the following year.

cuu	cation organisation in the following year.		
		Median:	77%
169	Catholic Institute of Aotearoa NZ		56%
170	Alphacrucis International College		56%
171	Aperfield Montessori Trust		53%
172	Agribusiness Training Limited		52%
173	Ardmore Flying School		52%
174	Lotus Holistic Centre		51%
175	Airways Training Centre		50%
176	Nelson Technical Institute Ltd		49%
177	BEST Pacific Institute of Education Ltd		48%
178	Community Colleges New Zealand Ltd		47%
179	English Teaching College		47%
180	Alphacrucis Limited		43%
181	Mara Marketing Limited		43%
182	North Shore Language School		43%
183	Pacific Training Institute (PTI)		42%
184	The NZ School of Travel & Tourism		40%
185	Naturopathic College of New Zealand		39%
186	Advance Training Centres		39%
187	Stotts Correspondence Education Ltd		37%
188	Literacy Aotearoa		36%
189	Success Maker Education Centre		35%
190	Metro Training Services (MTS)		32%
191	PEI		29%
192	EnterpriseMIT		20%

Disclaimer: The results in this report are generated from data submitted by Tertiary Education Organisations. While efforts have been made to verify the information, the Tertiary Education Commission does not attest to the accuracy or completeness of the results.

Report Name: TEC-007850-2013-G001-Educational\_Performance\_Indicators-20140623\_closed\_SAC.pdf

Report Version: 2
Asset ID: M0004v02

Page Title: Educational Performance & Contextual Information

Date/Ti





#### **NZ Institute of Education 2007 Limited**

Organisation Type: Private Training Establishment

Year: 2013 Fund: Student Achievement Component



This measure shows the proportion of courses in a given year that are successfully completed.



This measure shows the proportion of students in a given year who complete a qualification.

<b>~</b>	Student Progresssion to Higher Level Study
----------	--

This measure shows the proportion of students in a given year who progress to study at a higher level after completing a qualification at levels 1 - 4.



This measure shows the proportion of students in a given year that complete a qualification or re-enrol at the same tertiary education organisation in the following year.

%			Median:	779
	193	New Zealand Playcentre Federation Inc		19%
	194	Ellipse Institute		19%
	195	Framework Solutions Limited		17%
	196	Computer Power (NZ) Ltd (Spherion)		9%
	197	Te Whare Wananga O Te Pihopatanga		5%
	198	Chubb Training Solutions		0%
	198	Ecumenical Board of Theological Studies		0%
	198	Plant & Food Research		0%
	198	Taranaki Educare		0%
	198	Waikato Aero Club (Inc)		0%
	198	Workbase		0%

Cutoff Type: Closed

	N	Median:	85%			Median:	80%
193	National Council of YMCAs of New Zealand		35%	190	CTC Aviation Training (NZ) Limited		
194	AMES Training and Resource Centre Ltd		33%	190	Ecumenical Board of Theological Studies		
195	Metro Training Services (MTS)		32%	190	Ellipse Institute		
196	The NZ School of Travel & Tourism		27%	190	Helicopter Flight Training Limited		
197	Ecumenical Board of Theological Studies		25%	190	Mahurangi Technical Institute		
198	Travel Careers & Training Limited		4%	190	Metro Training Services (MTS)		
199	Computer Power (NZ) Ltd (Spherion)		3%	190	New Zealand Inst of Fashion Tech Ltd		
200	Ellipse Institute		0%	190	Plant & Food Research		
200	Mahurangi Technical Institute		0%	190	Te Kotahitanga Training		
200	Plant & Food Research		0%	190	The Film School		
200	Te Kotahitanga Training		0%	190	The NZ School of Travel & Tourism		

Disclaimer: The results in this report are generated from data submitted by Tertiary Education Organisations. While efforts have been made to verify the information, the Tertiary Education Commission does not attest to the accuracy or completeness of the results.

ation Date Effective: 23 June, 2014
Date/Time Created: 20/07/2014 - 10:20