The Performance of Tertiary Education Organisations



The Private Training Establishment sector

Year: 2013

Asian

Other

Fund: Youth Guarantee



Level 1 55% Level 2 54% Level 3 70%

* Information is not available for this level group.

This measure shows the proportion of courses in a given year that are successfully completed.



This measure shows the proportion of students in a given year who complete a qualification.



This measure shows the proportion of students in a given year who progress to study at a higher level after completing a qualification at levels 1 - 4.



This measure shows the proportion of students in a given year that complete a qualification or re-enrol at the same tertiary education organisation in the following year.

About the Private Training Establishment sector Government expectations of the Private Training Establishment sector

In 2013 the TEC funded 198 Private Training Establishments (PTEs) through its Student Achievement Component fund...

.The size and characteristics of PTEs vary. Smaller specialised PTEs may offer a single qualification for fewer than 20 equivalent full-time students (EFTS). The largest PTEs may offer a range of qualifications to over a thousand EFTS. For these reasons comparing PTEs may be difficult.

The government expects PTEs to:

- Work with employers to ensure provision meets employment and industry needs
- Get at-risk young people into a career or further education
- Enable Maori and Pasifika learners to progress from foundation level education to higher levels of learning
- Improve adult literacy and numeracy

Tertiary Education Strategy

The Tertiary Education Strategy (TES) sets high expectations for TEO performance and prioritises an outcomes focus especially for industry, Maori and Pasifika learners and at risk young people.

Context						
Number of students in total	7,037					
Number of equivalent full-	tudent places:	5,196				
Student ethnicity*	Level of study					
European	47%	Level 1	33%			
Maori	48%	Level 2	50%			
Pacific	20%	Level 3	18%			

*Total may exceed 100% as some students identify with more than one ethnicity.

2%

2%

Disclaimer: The results in this report are generated from data submitted by Tertiary Education Organisations. While efforts have been made to verify the information, the Tertiary Education Commission does not attest to the accuracy or completeness of the results.

Report Version: 1
Asset ID: M0001v01





Capital Training

Organisation Type: Private Training Establishment

Year: 2013 Fund: Youth Guarantee



ifications	S
Level 1	84%
Level 2	69%
Level 3	
	Level 1 Level 2 Level 3

This measure shows the proportion of students in a given year who complete a qualification.



This measure shows the proportion of students in a given year who progress to study at a higher level after completing a qualification at levels 1 - 4.



This measure shows the proportion of students in a given year that complete a qualification or re-enrol at the same tertiary education organisation in the following year.

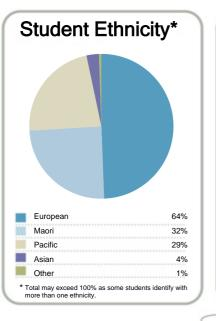
Context

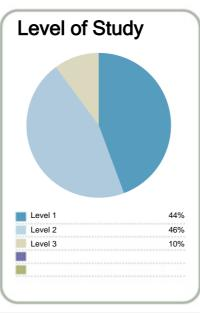
EFTS*: 96 Students: 139

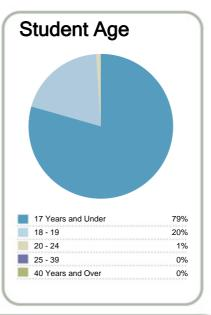
that are successfully completed.

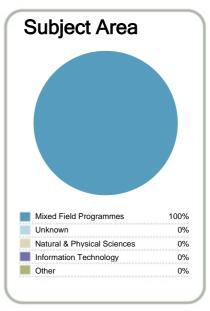
Further information about student characteristics may be available on the organisation's website.

* Number of equivalent full time students











Contacts

Lambton Quav Wellington 6145 New Zealand 04 470 7670

http://www.capitaltraining.co.nz/

Disclaimer: The results in this report are generated from data submitted by Tertiary Education Organisations. While efforts have been made to verify the information, the Tertiary Education Commission does not attest to the accuracy or completeness of the results.

Report Name: TEC-008415-2013-G001-Educational Performance Indicators-20140623 closed YG.pdf

Report Version: 2 Asset ID: M0002v02

The Performance of Tertiary Education Organisations





Capital Training

Organisation Type: **Private Training Establishment**

Year: 2013 Fund: Youth Guarantee



This measure shows the proportion of courses in a given year that are successfully completed.

1 Bay Agricultural Training Limited

1 U Turn Community Training Services

1 Westport Deep Sea Fishing School

6 Responsive Trade Education Limited

8 Fairview Educational Services Limited

11 Palmerston North School of Design Ltd

12 Waikato School of Hairdressing Limited

16 New Zealand Management Academies

7 National Trade Academy Ltd

10 Strive Community Trust Training

The Methodist Mission

14 Servilles Academy Limited

17 Nelson Training Centre

23 Mara Marketing Limited

24 Agriculture New Zealand

15 Nelson Technical Institute Ltd

18 Sir George Seymour College

19 New Zealand Institute of Sport

20 The Cut Above Academy Limited

New Zealand Career College Ltd

22 New Zealand Equine Training Limited

1 The Hairdressing College

5 Martin-Hautus

13 Target Education



100%

100%

100%

100% 98%

91%

89%

88%

86%

86%

84%

82%

82%

82%

81%

81%

81%

81%

80%

78%

77%

77%

76%

76%

Capital Training

Completion of **Qualifications**

This measure shows the proportion of students in a given year who complete a qualification.

	Median:	48%
1	Corporate Academy Group	100%
1	Nelson Technical Institute Ltd	100%
1	Strive Community Trust Training	100%
1	Waikato School of Hairdressing Limited	100%
5	New Zealand Management Academies	98%
6	The College of Future Learning NZ Ltd	97%
7	Bay Agricultural Training Limited	97%
8	Maniapoto Training Agency	94%
9	The Hairdressing College	89%
10	Sir George Seymour College	89%
11	Te Kotahitanga E Mahi Kaha Trust	88%
12	Nelson Training Centre	87%
13	Kapiti Skills Centre	86%
14	Pacific Coast Technical Institute	86%
15	The Methodist Mission	84%
16	FEATS Ltd	82%
17	The Cut Above Academy Limited	82%
18	Fairview Educational Services Limited	79%
19	Palmerston North School of Design Ltd	78%
20	Servilles Academy Limited	77%
21	New Zealand Institute of Sport	74%
22	Education Action Limited	73%
23	Lakeland Learning Company Limited	72%



This measure shows the proportion of students in a given year who progress to study at a higher level after completing a qualification at levels 1 - 4.



This measure shows the proportion of students in a given year that complete a qualification or re-enrol at the same tertiary education organisation in the following year.

n· **

Madian: 3

Disclaimer: The results in this report are generated from data submitted by Tertiary Education Organisations. While efforts have been made to verify the information, the Tertiary Education Commission does not attest to the accuracy or completeness of the results.

Report Name: TEC-008415-2013-G001-Educational_Performance_Indicators-20140623_closed_YG.pdf
Report Version: 2
Asset ID: M0004v02
Part M0004v02

pdf

Page Title: Educational Performance & Contextual Information

Cutoff Type: Closed

Date Effective: 23 June, 2014

Date/Time Created: 20/07/2014 - 11:11

^{**} Not available for Youth Guarantee in 2013.





Capital Training

Organisation Type: Private Training Establishment

Year: 2013 Fund: Youth Guarantee



This measure shows the proportion of courses in a given year that are successfully completed.

25 Land Based Training Limited

27 Ag Challenge Limited

29 Kapiti Skills Centre

28 Enrich+

26 Ngati Awa Tertiary Training Organisation

30 SENZ Training and Employment Centre

31 The College of Future Learning NZ Ltd

37 BEST Pacific Institute of Education Ltd Sobieski Consultants (Training Division)

33 Trade and Commerce Centre

34 School of Business Ltd 35 Training For You Limited

36 Education Action Limited

39 Kokiri Training Centre

43 FEATS Ltd 44 Bounce Back Training

45 MSL Training Ltd 46 Hawera Training Centre Trust

47 People Potential Limited

40 Te Rapunga o Poutama

41 Corporate Academy Group 42 Avon City Ford Training Services



Completion of Qualifications

This measure shows the proportion of students in a given year who complete a qualification.

61%			Median:	48%
75%	25	Taranaki Educare		72%
75%	26	Responsive Trade Education Limited		71%
75%	27	Agriculture New Zealand		70%
74%	28	SENZ Training and Employment Centre		68%
73%	29	Land Based Training Limited		67%
73%	30	People Potential Limited		67%
73%	31	School of Business Ltd		65%
72%	32	Employ NZ		64%
72%	33	MSL Training Ltd		64%
72%	34	New Zealand Career College Ltd		63%
72%	35	G & H Training		63%
71%	36	Horizon Education Limited		63%
71%	37	Premier Hairdressing Academy		62%
70%	38	Workforce Development Limited		61%
70%	39	Auckland Hotel & Chefs Training School		61%
69%	40	Avon City Ford Training Services		58%
69%	41	Harrington\Vaughan Academy of Hairdress		58%
68%	42	Training For You Limited		56%
68%	43	ATC New Zealand		55%
68%	44	Avonmore Tertiary Institute		55%
68%	45	Advance Training Centres		54%
67%	46	Auckland City Training School		53%
67%	47	Skills Update Training Institute		53%
66%	48	Martin-Hautus		53%



This measure shows the proportion of students in a given year who progress to study at a higher level after completing a qualification at levels 1 - 4.



This measure shows the proportion of students in a given year that complete a qualification or re-enrol at the same tertiary education organisation in the following year.

** Not available for Youth Guarantee in 2013.

48 Computer Education Solutions Limited

Disclaimer: The results in this report are generated from data submitted by Tertiary Education Organisations. While efforts have been made to verify the information, the Tertiary Education Commission does not attest to the accuracy or completeness of the results.





Capital Training

Organisation Type: Private Training Establishment

Year: 2013 Fund: Youth Guarantee



This measure shows the proportion of courses in a given year that are successfully completed.

49 Advance Training Centres 50 Turanga Ararau 51 Taranaki Educare

53 G & H Training 54 ATC New Zealand

58 EnterpriseMIT 59 Avonmore Tertiary Institute

61 Capital Training

64 SPI Institute Limited

Hair to Train 68 Horizon Education Limited Kokiri Marae Keriana Olsen Trust 70 Te Kotahitanga E Mahi Kaha Trust

52 Harrington\Vaughan Academy of Hairdress

55 Auckland Hotel & Chefs Training School Skills Update Training Institute 57 Workforce Development Limited

60 Premier Hairdressing Academy

62 Auckland City Training School

65 Te Kaupapa Training Limited 66 Morrinsville Training Centre Ltd

71 Maniapoto Training Agency

Asset ID: M0004v02

72 Community Colleges New Zealand Ltd

Pacific Coast Technical Institute



Completion of Qualifications

This measure shows the proportion of students in a given year who complete a qualification.

Median:	61%			Median:	48%
	66%	49	Turanga Ararau		51%
	65%	50	Hair to Train		50%
	65%	51	Hawera Training Centre Trust		49%
	65%	52	BEST Pacific Institute of Education Ltd		48%
	62%	53	Trade and Commerce Centre		47%
	62%	54	Sobieski Consultants (Training Division)		47%
	61%	55	Mara Marketing Limited		46%
	61%	56	SPI Institute Limited		44%
	61%	57	Morrinsville Training Centre Ltd		43%
	61%	58	Career NetWork Ltd		43%
	61%	59	U Turn Community Training Services		43%
	59%	60	Taratahi Agricultural Training Centre		43%
	57%	61	Bounce Back Training		42%
	57%	62	The Salvation Army Employment Plus		42%
	55%	63	Ag Challenge Limited		42%
	54%	64	Ngati Awa Tertiary Training Organisation		40%
	54%	65	Computer Education Solutions Limited		40%
	54%	66	Front-Line Training Consultancy Limited		39%
	52%	67	Te Rapunga o Poutama		38%
	52%	68	National Trade Academy Ltd		36%
	51%	69	Advanced Training Academy Limited		35%
	51%	70	Community Colleges New Zealand Ltd		34%
	51%	71	Kokiri Marae Keriana Olsen Trust		34%
	51%	72	Kokiri Training Centre		32%



This measure shows the proportion of students in a given year who progress to study at a higher level after completing a qualification at levels 1 - 4.



This measure shows the proportion of students in a given year that complete a qualification or re-enrol at the same tertiary education organisation in the following year.

Disclaimer: The results in this report are generated from data submitted by Tertiary Education Organisations. While efforts have been made to verify the information, the Tertiary Education Commission does not attest to the accuracy or completeness of the results.

Report Name: TEC-008415-2013-G001-Educational Performance Indicators-20140623 closed YG.pdf Report Version: 2

^{**} Not available for Youth Guarantee in 2013.

The Performance of Tertiary Education Organisations





Capital Training

Organisation Type: Private Training Establishment

Year: 2013 Fund: Youth Guarantee



This measure shows the proportion of courses in a given year that are successfully completed.

73 C Hayes Engineering Training Division

75 Te Kokiri Development Consultancy Inc
 76 Taratahi Agricultural Training Centre
 77 Front-Line Training Consultancy Limited
 78 Fashion and Faces International
 79 Lakeland Learning Company Limited

Career NetWork Ltd

82 2 Meke Training Limited83 Ngati Ruanui Tahua Iwi Authority Inc

90 Dunedin Training Centre

91 Metal Tech Education Ltd

94 Quality Training Services

96 Kershaw Training Enterprises

81 Future Skills Academy Limited

84 ACTS Institute of New Zealand
85 Academy Group (NZ) Limited
86 Trade Education Limited

87 The Salvation Army Employment Plus

Advanced Training Academy Limited

National Council of YMCAs of New Zealand

95 Orongomai Marae Community Centre Trust



Median: 61

49

45

44

39

38

38

37

35 34 34

34

33

32

31

Completion of **Qualifications**

This measure shows the proportion of students in a given year who complete a qualification.

1%			Median:	48%	
0%	73	2 Meke Training Limited		32%	
9%	74	Academy Group (NZ) Limited		32%	
9%	75	Trade Education Limited		30%	
3%	76	Target Education		28%	
3%	77	Te Kokiri Development Consultancy Inc		28%	
7%	78	Kershaw Training Enterprises		27%	
5%	79	Regent Training Centre Limited		26%	
4%	80	Ngati Ruanui Tahua Iwi Authority Inc		25%	
2%	81	Metal Tech Education Ltd		22%	
9%	82	Future Skills Academy Limited		22%	
3%	83	KAAT Trust		21%	
3%	84	Te Kotahitanga Training		21%	
3%	85	HLC		21%	
3%	86	New Zealand Equine Training Limited		20%	
7%	87	Greymouth Life Learning Centre		20%	
5%	88	Quality Training Services		20%	
4%	89	Te Kaupapa Training Limited		18%	
4%	90	Orongomai Marae Community Centre Trust		16%	
4%	91	VETEL		16%	
3%	92	Fashion and Faces International		14%	
3%	93	YWCA Christchurch Inc		13%	
2%	94	Gisborne Development Incorporated		12%	
1%	95	National Council of YMCAs of New Zealand		12%	
0%	96	Westport Deep Sea Fishing School		12%	



This measure shows the proportion of students in a given year who progress to study at a higher level after completing a qualification at levels 1 - 4.



This measure shows the proportion of students in a given year that complete a qualification or re-enrol at the same tertiary education organisation in the following year.

dian: **

Median: *

Disclaimer: The results in this report are generated from data submitted by Tertiary Education Organisations. While efforts have been made to verify the information, the Tertiary Education Commission does not attest to the accuracy or completeness of the results.

Report Version: 2
Asset ID: M0004v02

^{**} Not available for Youth Guarantee in 2013.





Capital Training

Organisation Type: Private Training Establishment

Year: 2013 Fund: Youth Guarantee



This measure shows the proportion of courses in a given year that are successfully completed.

97 Matapuna Training Centre VisionWest Community Trust Regent Training Centre Limited Business Management School Limited

Maata Waka Enterprises Whakato Te Matauranga Gisborne Development Incorporated YWCA Christchurch Inc Abel Tasman Educational Trust

Waitaki Training 107 Te Arawa Lakes Trust 108 Tautoko Work Trust 109 Te Kotahitanga Training

110 River City Training Academy (2006) Ltd

112 Wai Ora Christian Community Trust 113 Golden Bay Work Centre Trust 114 South Pacific Academy of Education 115 Greymouth Life Learning Centre 116 Travel Careers & Training Limited 116 Tupoho Whanau Trust

105

111 ITT

Median



Completion of Qualifications

This measure shows the proportion of students in a given year who complete a qualification.

n:	61%			Median:	48%
	28%	97	Dunedin Training Centre		11%
	25%	98	ACTS Institute of New Zealand		11%
	24%	99	Business Management School Limited		10%
	24%	100	Whakato Te Matauranga		5%
	24%	101	VisionWest Community Trust		3%
	19%	102	Tautoko Work Trust		3%
	18%	103	Abel Tasman Educational Trust		
	18%	103	C Hayes Engineering Training Division		
	17%	103	Enrich+		
	17%	103	EnterpriseMIT		
	16%	103	Golden Bay Work Centre Trust		
	16%	103	ITTI		
	13%	103	Maata Waka Enterprises		
	10%	103	Matapuna Training Centre		
	8%	103	River City Training Academy (2006) Ltd		
	7%	103	South Pacific Academy of Education		
	7%	103	Te Arawa Lakes Trust		
	6%	103	Travel Careers & Training Limited		
	2%	103	Tupoho Whanau Trust		
	0%	103	Wai Ora Christian Community Trust		
	0%	103	Waitaki Training		



This measure shows the proportion of students in a given year who progress to study at a higher level after completing a qualification at levels 1 - 4.



This measure shows the proportion of students in a given year that complete a qualification or re-enrol at the same tertiary education organisation in the following year.

Disclaimer: The results in this report are generated from data submitted by Tertiary Education Organisations. While efforts have been made to verify the information, the Tertiary Education Commission does not attest to the accuracy or completeness of the results.

Report Name: TEC-008415-2013-G001-Educational Performance Indicators-20140623 closed YG.pdf Report Version: 2 Asset ID: M0004v02

^{**} Not available for Youth Guarantee in 2013.