

### The Private Training Establishment sector

Year: 2013

Fund: Student Achievement



Level 1-2 76% Level 3-4 82% Level 5-6 82% Level 7-8 87%

This measure shows the proportion of courses in a given year that are successfully completed.



### Completion of Qualifications

Level 1-2 67% Level 3-4 79% Level 5-6 75% Level 7-8 93% Level 9-10 44%

This measure shows the proportion of students in a given year who complete a qualification.



\* Information is not available for this level group.

21%

Level 4

This measure shows the proportion of students in a given year who progress to study at a higher level after completing a qualification at levels 1 - 4.



This measure shows the proportion of students in a given year that complete a qualification or re-enrol at the same tertiary education organisation in the following year.

Level 9-10

### About the Private Training Establishment sector Government expectations of the Private Training Establishment sector

In 2013 the TEC funded 198 Private Training Establishments (PTEs) through its Student Achievement Component fund...

.The size and characteristics of PTEs vary. Smaller specialised PTEs may offer a single qualification for fewer than 20 equivalent full-time students (EFTS). The largest PTEs may offer a range of qualifications to over a thousand EFTS. For these reasons comparing PTEs may be difficult.

The government expects PTEs to:

- Work with employers to ensure provision meets employment and industry needs
- Get at-risk young people into a career or further education
- Enable Maori and Pasifika learners to progress from foundation level education to higher levels of learning
- Improve adult literacy and numeracy

#### **Tertiary Education Strategy**

The Tertiary Education Strategy (TES) sets high expectations for TEO performance and prioritises an outcomes focus especially for industry, Maori and Pasifika learners and at risk young people.

#### Context

Number of students in total: 48,070

Number of equivalent full- time student places: 27,889

Student ethnicity*		Level of study	
European	53%	Level 1-2	6%
Maori	29%	Level 3-4	47%
Pacific	18%	Level 5-6	30%
Asian	9%	Level 7-8	16%
Other	4%	Level 9-10	0%

\*Total may exceed 100% as some students identify with more than one ethnicity.

Disclaimer: The results in this report are generated from data submitted by Tertiary Education Organisations. While efforts have been made to verify the information, the Tertiary Education Commission does not attest to the accuracy or completeness of the results

Report Version: 1
Asset ID: M0001v01





## **South Pacific College of Natural Medicin**

Organisation Type: Private Training Establishment Year: 2013 Fund: Student Achievement Component



This measure shows the proportion of courses in a given year that are successfully completed.

114



This measure shows the proportion of students in a given year who complete a qualification.



This measure shows the proportion of students in a given year who progress to study at a higher level after completing a qualification at levels 1 - 4.



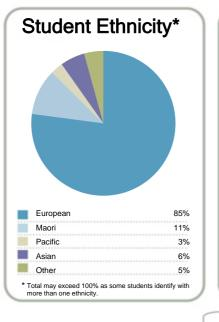
This measure shows the proportion of students in a given year that complete a qualification or re-enrol at the same tertiary education organisation in the following year.

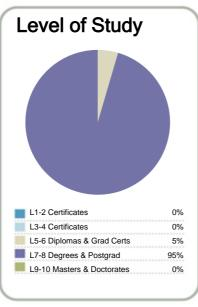
### Context

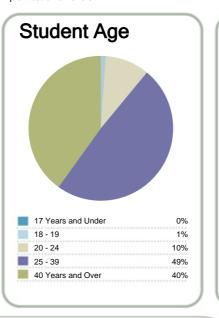
EFTS\*: Students: 195

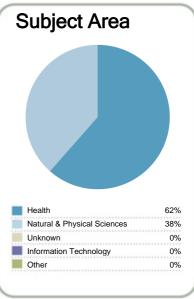
Further information about student characteristics may be available on the organisation's website.

\* Number of equivalent full time students











Contacts

Ellerslie Auckland 1542 New Zealand 09 579 4997

http://www.spcnm.ac.nz

Disclaimer: The results in this report are generated from data submitted by Tertiary Education Organisations. While efforts have been made to verify the information, the Tertiary Education Commission does not attest to the accuracy or completeness of the results.

Report Name: TEC-008642-2013-G001-Educational Performance Indicators-20140623 closed SAC.pdf





## South Pacific College of Natural Medicin

Organisation Type: Private Training Establishment

Year: 2013 Fund: Student Achievement Component



This measure shows the proportion of courses in a given year that are successfully completed.



#### Completion of Qualifications

This measure shows the proportion of students in a given year who complete a qualification.



### Student Progresssion to Higher Level Study

This measure shows the proportion of students in a given year who progress to study at a higher level after completing a qualification at levels 1 - 4.



This measure shows the proportion of students in a given year that complete a qualification or re-enrol at the same tertiary education organisation in the following year.

						quai	ilication at levels 1 - 4.		
	Median	85%		Med	ian: 80%			Median:	23%
1	Helicopter Flight Training Limited	100%	1	Agribusiness Training Limited	100%	1	Laidlaw College Incorporated		95%
1	Manaakitanga Aotearoa Charitable Trust	100%	1	Air Hawke's Bay Ltd	100%	2	Manaakitanga Aotearoa Charitable Trust		90%
1	New Zealand School of Radio Limited	100%	1	AIS St Helens	100%	3	Whitecliffe College of Arts and Design		88%
1	New Zealand Training Centre	100%	1	Alphacrucis Limited	100%	4	Peter Minturn (NZ) Goldsmith School		83%
1	Palmerston North School of Design Ltd	100%	1	AMS Group Training	100%	5	ACG Yoobee School of Design.		81%
1	Pathways Bible and Mission College	100%	1	College of Law NZ	100%	6	NZ School of Outdoor Studies Limited		80%
1	Rapu Ki Rua Institute	100%	1	Eastwest Coll of Intercultural Studies	100%	7	Hungry Creek Art and Crafts School		67%
1	Royal Business College Limited	100%	1	EDENZ Colleges Ltd	100%	8	Patricks School of Hairdressing Limited		65%
1	Safety N Action Limited	100%	1	EnterpriseMIT	100%	9	The Sir Edmund Hillary Outdoor Pursuits		64%
1	Safety 'n Action Limited	100%	1	ICL Business School	100%	10	Alphacrucis Limited		63%
1	Taranaki Educare	100%	1	Institute of Professional Legal Studies	100%	11	New Zealand Management Academies		58%
1	Te Ata Hou Trust	100%	1	Kyrewood Equestrian Centre Limited	100%	12	New Zealand Career College Ltd		57%
13	Eastwest Coll of Intercultural Studies	99%	1	Nelson Aviation College	100%	13	The Learning Connexion Limited		55%
14	Techtorium NZ Institute of IT Ltd	99%	1	New Zealand College of Chiropractic	100%	14	Faith Bible College		50%
15	NZ School of Outdoor Studies Limited	99%	1	New Zealand Management Academies	100%	14	Lotus Holistic Centre		50%
16	Literacy Aotearoa	99%	1	New Zealand School of Radio Limited	100%	14	Te Ata Hou Trust		50%
17	New Zealand College of Chiropractic	98%	1	New Zealand Tertiary College Limited	100%	17	Te Wananga Takiura		49%
18	College of Law NZ	97%	1	New Zealand Training Centre	100%	18	Martin-Hautus		47%
19	Alpha Training Centre	97%	1	North Shore International Academy (NSIA)	100%	19	Design and Arts College of NZ Ltd		45%
20	NZ Inst of Electrolysis & Beauty Therapy	96%	1	North Shore Language School	100%	20	International Travel College of NZ		44%
21	The College of Future Learning NZ Ltd	96%	1	NZ College of Massage	100%	21	Servilles Academy Limited		43%
22	South Pacific Bible College	95%	1	NZ School of Acupuncture & TCM	100%	22	Excel Ministries - Performing Arts		42%
23	Peter Minturn (NZ) Goldsmith School	95%	1	Pacific Int Hotel Management School Ltd	100%	23	Alphacrucis International College		41%
24	Nelson Aviation College	95%	1	Palmerston North School of Design Ltd	100%	24	The Hairdressing College		41%

Median: 77% 1 Evolution School of Holistic Therapies 100% KAAT Trust 100% 1 Manaakitanga Aotearoa Charitable Trust 100% 1 Nelson Aviation College 100% Skills 4 Work Incorporated 100% Southern Wings Limited 100% Trinity Methodist Theological College 100% 8 College of Law NZ 98% New Zealand College of Chiropractic 98% NZ School of Outdoor Studies Limited 97% Techtorium NZ Institute of IT Ltd 12 HLC 96% Institute of Professional Legal Studies 96% 14 Air Hawke's Bay Ltd 96% Toi Whakaari: NZ Drama School 95% International Aviation Academy of NZ Ltd 94% Mr Barber Training Centre 93% EDENZ Colleges Ltd 93% Eastwest Coll of Intercultural Studies 93% Sir George Seymour College 93% Travel Careers & Training Limited 93% Kyrewood Equestrian Centre Limited 92% South Seas Film & Television School Ltd 91% 24 Academy of Diving Trust 91%

Disclaimer: The results in this report are generated from data submitted by Tertiary Education Organisations. While efforts have been made to verify the information, the Tertiary Education Commission does not attest to the accuracy or completeness of the results.

Report Name: TEC-008642-2013-G001-Educational Performance Indicators-20140623 closed SAC.pdf Report Version: 2 Page Title: Educational Performance & Contextual Information Asset ID: M0004v02





## South Pacific College of Natural Medicin

Organisation Type: **Private Training Establishment** 

Year: 2013 Fund: Student Achievement Component



This measure shows the proportion of courses in a given year that are successfully completed.



# Completion of **Qualifications**

This measure shows the proportion of students in a given year who complete a qualification.



This measure shows the proportion of students in a given year who progress to study at a higher level after completing a qualification at levels 1 - 4.



This measure shows the proportion of students in a given year that complete a qualification or re-enrol at the same tertiary education organisation in the following year.

								Ч
		Median:	85%			Median:	80%	
25	Institute of Professional Legal Studies		95%	1	Pathways Bible and Mission College		100%	
26	Patricks School of Hairdressing Limited		95%	1	Quantum Education Group QT Limited		100%	
27	Quantum Education Group Limited		95%	1	Raffles College of Design and Commerce		100%	
28	Quantum Education Group QT Limited		95%	1	Rangi Ruru Early Childhood College		100%	
29	North Shore International Academy (NSIA)		94%	1	Rapu Ki Rua Institute		100%	
30	School of Business Ltd		94%	1	Safety 'n Action Limited		100%	
31	Toi Whakaari: NZ Drama School		94%	1	South Pacific Bible College		100%	
32	Rangi Ruru Early Childhood College		94%	1	South Pacific College of Natural Medicin		100%	
33	North Shore Language School		94%	1	Te Tari Puna Ora O Aotearoa/NZ Childcare		100%	
34	Tectra Limited		94%	1	The College of Future Learning NZ Ltd		100%	
35	Ardmore Flying School		94%	1	The Cut Above Academy Limited		100%	
36	Quantum Education Group ES Ltd		94%	1	Tipu Ora		100%	
37	Pacific Int Hotel Management School Ltd		94%	1	Training For You Limited		100%	
38	CTC Aviation Training (NZ) Limited		93%	1	Trinity Methodist Theological College		100%	
39	EnterpriseMIT		93%	1	Waikato Aero Club (Inc)		100%	
40	Martin-Hautus		93%	1	Whitecliffe College of Arts and Design		100%	
41	Auckland City Training School		93%	41	NZ School of Outdoor Studies Limited		99%	
42	Mr Barber Training Centre		93%	42	Blueprint for Learning		99%	
43	New Zealand College of Chinese Medicine		93%	43	Skills 4 Work Incorporated		99%	
44	Sir George Seymour College		93%	44	Good Shepherd College - Te Hepara Pai		97%	
45	Harrington\Vaughan Academy of Hairdress		92%	45	Sir George Seymour College		97%	
46	CPS Training		92%	46	Toi Whakaari: NZ Drama School		96%	
47	Whitecliffe College of Arts and Design		92%	47	NZ Inst of Electrolysis & Beauty Therapy		96%	
48	South Seas Film & Television School Ltd		92%	48	Patricks School of Hairdressing Limited		96%	

			Median:	23%
,	25	Advanced Training Academy Limited		40%
,	25	AIS St Helens		40%
,	25	Computer Power (NZ) Ltd (Spherion)		40%
,	25	Palmerston North School of Design Ltd		40%
,	25	Te Kura Motuhake o Te Ataarangi Inc		40%
,	30	Academy Group (NZ) Limited		40%
,	31	ІТТІ		39%
	32	New Zealand Welding School		38%
,	33	Naturopathic College of New Zealand		37%
,	34	Sir George Seymour College		37%
,	35	Advance Training Centres		36%
,	35	Praxis		36%
,	37	Travel Careers & Training Limited		36%
,	38	The College of Future Learning NZ Ltd		35%
,	39	Lifeway College		34%
,	40	Workforce Development Limited		34%
,	41	BEST Pacific Institute of Education Ltd		34%
,	42	English Teaching College		33%
,	42	Raffles College of Design and Commerce		33%
,	44	Avonmore Tertiary Institute		32%
,	45	Ministry Training College Of Nz		32%
,	46	Agriculture New Zealand		31%
	47	Turanga Ararau		31%
,	48	Evolution School of Holistic Therapies		31%

C	deation organisation in the following year.		
		Median:	77%
2	5 Blueprint for Learning		91%
2	The Hairdressing College		91%
2	NZ Inst of Electrolysis & Beauty Therapy		91%
2	3 School of Business Ltd		90%
2	Ministry Training College Of Nz		90%
3	The Sir Edmund Hillary Outdoor Pursuits		89%
3	Harrington\Vaughan Academy of Hairdress		89%
3	New Zealand School of Radio Limited		89%
3	B Te Tari Puna Ora O Aotearoa/NZ Childcare		89%
3	4 Taruna College		89%
3	5 Queenstown Resort College		89%
3	Waikato School of Hairdressing Limited		88%
3	7 Animation College New Zealand Limited		88%
3	B AMES Training and Resource Centre Ltd		88%
3	Alpha Training Centre		88%
4	) ITTI		87%
4	Pathways Bible and Mission College		87%
4:	Peter Minturn (NZ) Goldsmith School		86%
4	New Zealand Tertiary College Limited		86%
4	4 Rangi Ruru Early Childhood College		86%
4	Quantum Education Group QT Limited		86%
4	South Pacific Bible College		86%
4	7 South Pacific College of Natural Medicin		86%
4	B Praxis		85%

Disclaimer: The results in this report are generated from data submitted by Tertiary Education Organisations. While efforts have been made to verify the information, the Tertiary Education Commission does not attest to the accuracy or completeness of the results.

Cutoff Type: Closed Date Effective: 23 June, 2014 Date/Time Created: 20/07/2014 - 10:38

Asset ID: M0004v02





## South Pacific College of Natural Medicin

Organisation Type: Private Training Establishment

Year: 2013 Fund: Student Achievement Component



This measure shows the proportion of courses in a given year that are successfully completed.



### Completion of Qualifications

This measure shows the proportion of students in a given year who complete a qualification.



### Student Progresssion to Higher Level Study

This measure shows the proportion of students in a given year who progress to study at a higher level after completing a



This measure shows the proportion of students in a given year that complete a qualification or re-enrol at the same tertiary

				1 1 1 1 1 1 1 1 1 1 1 1 1 1 1 1 1 1 1 1			quali	fication at levels 1 - 4.	3		edu	cation organisation in the following year.	,	
	Mediai	n: 85%		ı	Median:	80%			Median:	23%			Median:	77%
49	New Zealand Inst of Fashion Tech Ltd	92%	49	Anamata PTE - Whakatane		95%	49	Harrington\Vaughan Academy of Hairdress		30%	49	Porse ECE Training (NZ) Limited		85%
50	Land Based Training Limited	92%	50	The Learning Connexion Limited		95%	50	Academy of Diving Trust		30%	50	Te Wananga Takiura		85%
51	Blueprint for Learning	91%	51	Alpha Training Centre		94%	51	New Zealand School of Education Limited		30%	51	Solomon Group		85%
52	Good Shepherd College - Te Hepara Pai	91%	52	Wellpark College		93%	52	Tipu Ora		29%	51	Vineyard College		85%
53	People Potential Limited	91%	53	ATC New Zealand		93%	53	The Hairdressing Academy & Col of Beauty		29%	53	International Pacific College NZ		85%
54	Kyrewood Equestrian Centre Limited	91%	54	Mr Barber Training Centre		92%	54	Auckland City Training School		28%	54	The Cut Above Academy Limited		84%
55	Air Hawke's Bay Ltd	91%	55	Manaakitanga Aotearoa Charitable Trust		91%	54	New Zealand Inst of Fashion Tech Ltd		28%	55	Ashton Warner Nanny Academy		84%
56	New Zealand Tertiary College Limited	90%	56	Porse ECE Training (NZ) Limited		91%	56	Action Adventure		28%	56	Good Shepherd College - Te Hepara Pai		84%
57	Te Kura Motuhake o Te Ataarangi Inc	90%	57	Land Based Training Limited		91%	57	Mara Marketing Limited		28%	57	Mahurangi Technical Institute		84%
58	Academy of Diving Trust	90%	58	Te Ata Hou Trust		91%	58	EastBay Rural Education Activities Inc.		27%	58	Tipu Ora		84%
59	Aperfield Montessori Trust	90%	59	Ashton Warner Nanny Academy		91%	59	New Zealand Institute of Sport		27%	59	New Zealand Inst of Fashion Tech Ltd		83%
60	Animation College New Zealand Limited	89%	60	Harrington\Vaughan Academy of Hairdress		91%	60	DAS International Academy		27%	60	Servilles Academy Limited		83%
61	New Zealand Management Academies	89%	61	Peter Minturn (NZ) Goldsmith School		90%	61	The Cut Above Academy Limited		27%	61	Hair to Train		83%
62	Faith Bible College	89%	62	Auckland City Training School		90%	62	Quantum Education Group ES Ltd		27%	62	NZ Graduate School of Education Limited		83%
63	South Pacific College of Natural Medicin	89%	63	NZ College of Early Childhood Education		90%	63	Training For You Limited		26%	63	ACG Yoobee School of Design.		83%
64	NZ School of Food and Wine Ltd	89%	64	Community Colleges New Zealand Ltd		90%	64	NZ Institute of Education 2007 Limited		26%	64	Safety 'n Action Limited		83%
65	Southern Wings Limited	89%	65	Advanced Training Academy Limited		88%	65	Onsite Education		25%	65	Palmerston North School of Design Ltd		83%
66	New Zealand Career College Ltd	89%	66	People Potential Limited		88%	66	Anamata PTE - Whakatane		25%	66	International College of Camille		82%
67	Academy Group (NZ) Limited	89%	67	International College of Camille		88%	67	Adventure Education		24%	67	AIS St Helens		82%
68	EDENZ Colleges Ltd	89%	68	Academy Group (NZ) Limited		88%	68	NZ College of Massage		24%	68	Whitecliffe College of Arts and Design		82%
69	Vineyard College	89%	69	School of Business Ltd		87%	69	The Professional Bar & Restaurant School		24%	69	Media Design School Limited		82%
70	International Aviation Academy of NZ Ltd	89%	70	Carey Baptist College		87%	70	Corporate Academy Group		23%	70	People Potential Limited		82%
71	Evolution School of Holistic Therapies	89%	71	Vineyard College		87%	71	ATC New Zealand		23%	71	New Zealand Career College Ltd		82%
72	Action Adventure	89%	72	Waikato Institute for Leisure and Sport		87%	72	People Potential Limited		23%	72	AMS Group Training		82%

Disclaimer: The results in this report are generated from data submitted by Tertiary Education Organisations. While efforts have been made to verify the information, the Tertiary Education Commission does not attest to the accuracy or completeness of the results.

Report Name: TEC-008642-2013-G001-Educational Performance Indicators-20140623 closed SAC.pdf Report Version: 2 Page Title: Educational Performance & Contextual Information Asset ID: M0004v02 Date/Time Created: 20/07/2014 - 10:38





## South Pacific College of Natural Medicin

Organisation Type: **Private Training Establishment** 

Year: 2013 Fund: Student Achievement Component



This measure shows the proportion of courses in a given year that are successfully completed.



# Completion of **Qualifications**

This measure shows the proportion of students in a given year who complete a qualification.



# Student Progresssion to Higher Level Study

This measure shows the proportion of students in a given year who progress to study at a higher level after completing a qualification at levels 1 - 4.



This measure shows the proportion of students in a given year that complete a qualification or re-enrol at the same tertiary education organisation in the following year.

82% 82% 82%

82%

82% 82%

81% 81% 81%

80% 80% 80% 79% 79%

78%

78%

	·				•			quali	fication at levels 1 - 4.			edu	cation organisation in the following year.		
	M	ledian:	85%		N	Median:	80%			Median:	23%			Median:	
73	Crown Institute of Studies		89%	73	Excel Ministries - Performing Arts		86%	73	Auckland Hotel & Chefs Training School		22%	73	MSL Training Ltd		
74	Ashton Warner Nanny Academy		89%	74	NZ School of Food and Wine Ltd		86%	73	MSL Training Ltd		22%	73	NZ School of Food and Wine Ltd		
75	Bethlehem Institute Limited		88%	75	International Travel College of NZ		86%	73	New Zealand College of Chinese Medicine		22%	73	Te Roopu A Iwi o Te Arawa		
76	Tipu Ora		88%	76	Academy of Diving Trust		86%	73	Te Roopu A Iwi o Te Arawa		22%	76	NZ School of Acupuncture & TCM		
77	Queens Academic Group Limited		88%	77	Te Wananga Takiura		86%	73	Wellington Nannies College Limited		22%	77	Construction Trade Training Unit		
78	The Cut Above Academy Limited		88%	78	New Zealand Career College Ltd		86%	78	Quantum Education Group Limited		22%	78	Gestalt Institute of NZ		
79	Te Wananga Takiura		88%	79	Corporate Academy Group		86%	79	Hair to Train		22%	79	Excel Ministries - Performing Arts		
80	Te Tari Puna Ora O Aotearoa/NZ Childcare		88%	80	Taruna College		86%	80	Ashton Warner Nanny Academy		21%	80	Academy Group (NZ) Limited		
81	Sue's Computer Training Company		87%	81	Quantum Education Group ES Ltd		85%	81	Learning Post Ltd		20%	81	Land Based Training Limited		
82	Praxis		87%	82	Aronui Technical Training Centre		85%	82	Netcor Campus (NZ Education & Tourism)		19%	81	Pacific Int Hotel Management School Ltd		
83	International College of Camille		87%	83	South Seas Film & Television School Ltd		85%	83	PEI		19%	83	Bethlehem Institute Limited		
84	Laidlaw College Incorporated		87%	84	Animation College New Zealand Limited		85%	84	Elliott Hairdressing Training Centre Ltd		18%	83	Hungry Creek Art and Crafts School		
85	Waikato School of Hairdressing Limited		87%	85	Ministry Training College Of Nz		85%	85	Quantum Education Group QT Limited		18%	85	Air New Zealand Aviation Institute		
86	New Zealand Skydiving School Ltd		86%	86	ACG Yoobee School of Design.		83%	86	Metro Training Services (MTS)		18%	86	Wellcare Education Limited		
87	New Zealand Institute of Sport		86%	87	Faith Bible College		83%	87	North Shore Language School		18%	87	Target Education		
88	Raffles College of Design and Commerce		86%	88	Sue's Computer Training Company		83%	88	Waikato School of Hairdressing Limited		17%	88	Ag Challenge Limited		
89	Waikato Institute for Leisure and Sport		86%	89	The Hairdressing College		83%	89	Rapu Ki Rua Institute		16%	89	Wellington Nannies College Limited		
90	Air New Zealand Aviation Institute		86%	90	Waikato School of Hairdressing Limited		83%	90	EDENZ Colleges Ltd		15%	90	New Zealand Training Centre		
91	Carey Baptist College		86%	91	EastBay Rural Education Activities Inc.		81%	91	Te Kohanga Reo National Trust Board		15%	91	Action Adventure		
92	Advanced Training Academy Limited		86%	92	New Zealand Skydiving School Ltd		81%	92	Tectra Limited		15%	92	The National School of Aesthetics		
93	The Sir Edmund Hillary Outdoor Pursuits		86%	93	NZ Institute of Education 2007 Limited		81%	93	Taratahi Agricultural Training Centre		15%	93	Wellpark College		
94	International Pacific College NZ		86%	94	New Zealand Institute of Sport		81%	94	Vineyard College		14%	94	Lifeway College		
95	HLC		86%	95	Praxis		80%	95	Waikato Institute for Leisure and Sport		14%	95	Faith Bible College		
96	Trinity Methodist Theological College		86%	96	G & H Training		80%	96	Aromaflex Academy		14%	96	Anamata PTE - Whakatane		

Disclaimer: The results in this report are generated from data submitted by Tertiary Education Organisations. While efforts have been made to verify the information, the Tertiary Education Commission does not attest to the accuracy or completeness of the results.





## South Pacific College of Natural Medicin

Organisation Type: Private Training Establishment

Year: 2013 Fund: Student Achievement Component



This measure shows the proportion of courses in a given year that are successfully completed.



### Completion of Qualifications

This measure shows the proportion of students in a given year who complete a qualification.



### Student Progresssion to Higher Level Study

This measure shows the proportion of students in a given year who progress to study at a higher level after completing a



This measure shows the proportion of students in a given year that complete a qualification or re-enrol at the same tertiary

							quali	fication at levels 1 - 4.			edu	cation organisation in the following year.		
	Median	: 85%			Median:	80%		Me	dian:	23%			Median:	77%
97	Catholic Institute of Aotearoa NZ	86%	97	Taranaki Educare		80%	97	Crown Institute of Studies		13%	97	CPS Training		78%
98	AMS Group Training	86%	98	Auckland Hotel & Chefs Training School		79%	98	Whitireia New Zealand Limited		13%	98	North Shore International Academy (NSIA)		78%
99	NZ School of Acupuncture & TCM	86%	99	New Zealand Welding School		79%	99	Agribusiness Training Limited		12%	99	NZ Institute of Education 2007 Limited		78%
100	NZ Institute of Education 2007 Limited	86%	100	Air New Zealand Aviation Institute		79%	100	National College of Security Personnel		1%	100	Rapu Ki Rua Institute		77%
101	Airways Training Centre	85%	101	Advance Training Centres		79%	101	School of Business Ltd		11%	101	Auckland Hotel & Chefs Training School		77%
102	The Learning Connexion Limited	85%	102	Bethlehem Institute Limited		79%	102	Nelson Technical Institute Ltd		1%	102	Quantum Education Group Limited		77%
103	Porse ECE Training (NZ) Limited	85%	103	Waikato Institute of Education		79%	103	Samala Robinson Academy Ltd		10%	103	Laidlaw College Incorporated		77%
104	Servilles Academy Limited	85%	104	MSL Training Ltd		79%	104	Polyethnic Institute of Studies		10%	104	Polyethnic Institute of Studies		76%
105	International Travel College of NZ	85%	105	Quantum Education Group Limited		78%	104	Stotts Correspondence Education Ltd		10%	105	New Zealand Institute of Sport		76%
106	Taruna College	84%	106	Avonmore Tertiary Institute		78%	106	Air New Zealand Aviation Institute		10%	106	ATC New Zealand		76%
107	Bay of Plenty College of Homeopathy Ltd	84%	107	Servilles Academy Limited		78%	107	Waikato Institute of Education		10%	107	International Travel College of NZ		76%
108	Fairview Educational Services Limited	84%	108	NZ Graduate School of Education Limited		77%	108	Kyrewood Equestrian Centre Limited		9%	108	Netcor Campus (NZ Education & Tourism)		76%
109	Ag Challenge Limited	84%	109	Agriculture New Zealand		77%	108	NZ Inst of Electrolysis & Beauty Therapy		9%	109	The College of Future Learning NZ Ltd		76%
110	Maata Waka Enterprises	84%	110	Martin-Hautus		77%	108	Solomon Group		9%	110	Tectra Limited		76%
111	MSL Training Ltd	84%	111	SAE Institute		76%	111	New Zealand School of Radio Limited		8%	111	New Zealand College of Chinese Medicine		75%
112	Wellpark College	83%	112	Adventure Education		75%	112	Ag Challenge Limited		8%	112	New Zealand Management Academies		75%
113	The Hairdressing College	83%	113	Hungry Creek Art and Crafts School		75%	112	Elite Int School Of Beauty Therapy		8%	113	Corporate Academy Group		75%
114	Excel Ministries - Performing Arts	83%	114	Turanga Ararau		75%	114	Mahurangi Technical Institute		8%	113	CTC Aviation Training (NZ) Limited		75%
115	New Zealand Playcentre Federation Inc	83%	115	Catholic Institute of Aotearoa NZ		75%	115	Land Based Training Limited		7%	113	Martin-Hautus		75%
116	Queenstown Resort College	83%	116	The National School of Aesthetics		75%	116	Trade Education Limited		7%	113	Trade Education Limited		75%
117	AIS St Helens	83%	117	KAAT Trust		75%	117	Aronui Technical Training Centre		7%	117	Auckland City Training School		74%
118	Media Design School Limited	82%	118	English Teaching College		75%	118	NZ School of Food and Wine Ltd		7%	118	Royal Business College Limited		74%
119	Hungry Creek Art and Crafts School	82%	119	Polyethnic Institute of Studies		74%	119	Community Colleges New Zealand Ltd		6%	119	Turanga Ararau		74%
120	English Teaching College	82%	120	Ag Challenge Limited		74%	120	Porse ECE Training (NZ) Limited		6%	120	New Zealand Skydiving School Ltd		73%

Disclaimer: The results in this report are generated from data submitted by Tertiary Education Organisations. While efforts have been made to verify the information, the Tertiary Education Commission does not attest to the accuracy or completeness of the results.

Report Version: 2 Asset ID: M0004v02





## South Pacific College of Natural Medicin

Organisation Type: Private Training Establishment

Year: 2013 Fund: Student Achievement Component



This measure shows the proportion of courses in a given year that are successfully completed.



# Completion of **Qualifications**

This measure shows the proportion of students in a given year who complete a qualification.



# Student Progresssion to Higher Level Study

This measure shows the proportion of students in a given year who progress to study at a higher level after completing a qualification at levels 1 - 4.



This measure shows the proportion of students in a given year that complete a qualification or re-enrol at the same tertiary education organisation in the following year.

		Median:	85%			Median:	80%
121	Turanga Ararau		82%	121	Techtorium NZ Institute of IT Ltd		73%
122	NZ College of Massage		82%	122	Literacy Aotearoa		73%
123	Aromaflex Academy		82%	123	Te Roopu A Iwi o Te Arawa		73%
124	ACG Yoobee School of Design.		82%	124	Taratahi Agricultural Training Centre		72%
125	Auckland Hotel & Chefs Training School		82%	125	Construction Trade Training Unit		72%
126	The National School of Aesthetics		81%	126	Workforce Development Limited		71%
127	Target Education		81%	127	Fairview Educational Services Limited		71%
128	Advance Training Centres		81%	128	Premier Hairdressing Academy		71%
129	Skills 4 Work Incorporated		81%	129	Lotus Holistic Centre		71%
130	Corporate Academy Group		81%	130	Solomon Group		71%
131	NZ Graduate School of Education Limited		81%	131	Tectra Limited		70%
132	Taratahi Agricultural Training Centre		81%	132	The Sir Edmund Hillary Outdoor Pursuits		70%
133	Solomon Group		81%	133	Evolution School of Holistic Therapies		70%
134	Ministry Training College Of Nz		81%	134	Netcor Campus (NZ Education & Tourism)		70%
135	Nelson Technical Institute Ltd		81%	135	Onsite Education		70%
136	Agriculture New Zealand		81%	136	The Hairdressing Academy & Col of Beauty		69%
137	Design and Arts College of NZ Ltd		81%	137	Design and Arts College of NZ Ltd		68%
138	NZ College of Early Childhood Education		80%	138	Elite Int School Of Beauty Therapy		68%
139	Waikato Institute of Education		80%	139	New Zealand School of Education Limited		68%
140	Adventure Education		80%	140	Hair to Train		67%
141	Naturopathic College of New Zealand		80%	141	CPS Training		67%
142	New Zealand School of Education Limited		80%	142	Ardmore Flying School		66%
143	Te Roopu A Iwi o Te Arawa		80%	143	Whitireia New Zealand Limited		65%
144	Polyethnic Institute of Studies		80%	144	Safety N Action Limited		65%

	Media	ın:	23%
121	Taruna College		5%
122	Blueprint for Learning		5%
123	Target Education		5%
124	Premier Hairdressing Academy		5%
125	Safety 'n Action Limited		5%
126	Mr Barber Training Centre		5%
127	Wellcare Education Limited		4%
128	AMS Group Training		4%
129	International College of Camille		3%
130	Construction Trade Training Unit		3%
131	G & H Training		2%
132	Alpha Training Centre		0%
132	Ellipse Institute		0%
132	Fairview Educational Services Limited		0%
132	Framework Solutions Limited		0%
132	HLC		0%
132	New Zealand Tertiary College Limited		0%
132	Pacific Training Institute (PTI)		0%
132	Plant & Food Research		0%
132	Success Maker Education Centre		0%

edu	cation organisation in the following year.		
		Median:	77%
121	Premier Hairdressing Academy		73%
122	Quantum Education Group ES Ltd		73%
123	Design and Arts College of NZ Ltd		73%
124	Aronui Technical Training Centre		73%
125	NZ College of Massage		72%
126	Elliott Hairdressing Training Centre Ltd		72%
127	Avonmore Tertiary Institute		72%
128	Agriculture New Zealand		72%
129	Bay of Plenty College of Homeopathy Ltd		71%
129	Onsite Education		71%
129	Sue's Computer Training Company		71%
132	Carey Baptist College		71%
133	Training For You Limited		71%
134	Patricks School of Hairdressing Limited		71%
134	Vet Nurse plus Limited		71%
136	New Zealand Welding School		71%
137	Waikato Institute for Leisure and Sport		71%
138	Samala Robinson Academy Ltd		71%
139	Raffles College of Design and Commerce		71%
140	G & H Training		71%
141	Whitireia New Zealand Limited		70%
142	SAE Institute		69%
143	The Learning Connexion Limited		68%
144	Advanced Training Academy Limited		68%

Disclaimer: The results in this report are generated from data submitted by Tertiary Education Organisations. While efforts have been made to verify the information, the Tertiary Education Commission does not attest to the accuracy or completeness of the results.

Report Name: TEC-008642-2013-G001-Educational\_Performance\_Indicators-20140623\_closed\_SAC.pdf
Report Version: 2
Asset ID: M0004v02
Page





# South Pacific College of Natural Medicin

Organisation Type: **Private Training Establishment** 

Year: 2013 Fund: Student Achievement Component



This measure shows the proportion of courses in a given year that are successfully completed.

145 Elite Int School Of Beauty Therapy146 New Zealand Welding School147 Onsite Education

150 East Auckland Performing Arts Limited

National College of Security Personnel

Netcor Campus (NZ Education & Tourism)

152 Aronui Technical Training Centre
 153 Lotus Holistic Centre
 154 Samala Robinson Academy Ltd

159 Anamata PTE - Whakatane

163 Avonmore Tertiary Institute
164 Workforce Development Limited
165 DAS International Academy
166 Gestalt Institute of NZ
167 Alphacrucis International College
168 Vet Nurse plus Limited

ATC New Zealand

151 SAE Institute

155 Lifeway College156 G & H Training157 Training For You Limited

162 Hair to Train

The Hairdressing Academy & Col of Beauty



# Completion of **Qualifications**

This measure shows the proportion of students in a given year who complete a qualification.

edian:	85%		Me	edian:	80%
	80%	145	DAS International Academy		65%
	80%	146	Gestalt Institute of NZ		65%
	79%	147	SENZ Training and Employment Centre		65%
	79%	148	International Pacific College NZ		65%
	79%	149	Vet Nurse plus Limited		65%
	78%	150	Crown Institute of Studies		64%
	78%	151	VETEL		64%
	78%	152	Action Adventure		62%
	78%	153	Samala Robinson Academy Ltd		61%
	78%	154	Wellcare Education Limited		61%
	77%	155	Alphacrucis International College		59%
	77%	156	The Professional Bar & Restaurant School		58%
	77%	157	Nelson Technical Institute Ltd		58%
	75%	158	East Auckland Performing Arts Limited		58%
	75%	159	BEST Pacific Institute of Education Ltd		57%
	75%	160	Te Kohanga Reo National Trust Board		57%
	75%	161	Te Kura Motuhake o Te Ataarangi Inc		57%
	74%	162	Pacific Training Institute (PTI)		56%
	73%	163	National College of Security Personnel		55%
	73%	164	Royal Business College Limited		55%
	73%	165	Target Education		54%
	72%	166	Future Skills Academy Limited		54%
	72%	167	Elliott Hairdressing Training Centre Ltd		52%
	71%	168	Lifeway College		52%



This measure shows the proportion of students in a given year who progress to study at a higher level after completing a qualification at levels 1 - 4.



This measure shows the proportion of students in a given year that complete a qualification or re-enrol at the same tertiary education organisation in the following year.

	3,		
	Med	an:	77%
145	New Zealand School of Education Limited		66%
146	Crown Institute of Studies		66%
147	Taratahi Agricultural Training Centre		66%
148	Fairview Educational Services Limited		65%
149	The Hairdressing Academy & Col of Beauty		65%
150	DAS International Academy		65%
151	Maata Waka Enterprises		65%
152	Waikato Institute of Education		64%
153	The Film School		64%
154	Workforce Development Limited		63%
155	Adventure Education		62%
156	Te Kohanga Reo National Trust Board		62%
157	NZ College of Early Childhood Education		62%
158	Aromaflex Academy		60%
159	East Auckland Performing Arts Limited		60%
159	Te Ata Hou Trust		60%
161	Elite Int School Of Beauty Therapy		59%
162	Queens Academic Group Limited		59%
163	Te Wananga Whare Tapere O Takitimu		59%
164	Te Kura Motuhake o Te Ataarangi Inc		58%
165	EastBay Rural Education Activities Inc.		58%
166	National College of Security Personnel		58%
167	ICL Business School		57%
168	The Professional Bar & Restaurant School		57%

Disclaimer: The results in this report are generated from data submitted by Tertiary Education Organisations. While efforts have been made to verify the information, the Tertiary Education Commission does not attest to the accuracy or completeness of the results.

Report Name: TEC-008642-2013-G001-Educational\_Performance\_Indicators-20140623\_closed\_SAC.pdf
Report Version: 2
Asset ID: M0004v02

C.pdf Cutoff Type: Closed
Page Title: Educational Performance & Contextual Information

Page Title: Educational Performance & Contextual Information

Date Effective: 23 June, 2014

Date/Time Created: 20/07/2014 - 10:38





## South Pacific College of Natural Medicin

Organisation Type: Private Training Establishment

Year: 2013 Fund: Student Achievement Component



This measure shows the proportion of courses in a given year that are successfully completed.



### Completion of Qualifications

This measure shows the proportion of students in a given year who complete a qualification.

		Median:	85%			Median:	80%
169	Community Colleges New Zealand Ltd		71%	169	Naturopathic College of New Zealand		51%
170	Premier Hairdressing Academy		71%	170	Queens Academic Group Limited		49%
171	Agribusiness Training Limited		70%	171	Aperfield Montessori Trust		49%
172	Te Kohanga Reo National Trust Board		70%	172	Trade Education Limited		46%
173	BEST Pacific Institute of Education Ltd		70%	173	Southern Wings Limited		42%
174	Waikato Aero Club (Inc)		69%	174	HLC		40%
175	The Professional Bar & Restaurant School		68%	175	Bay of Plenty College of Homeopathy Ltd		40%
176	EastBay Rural Education Activities Inc.		68%	176	Media Design School Limited		39%
177	Future Skills Academy Limited		67%	177	Maata Waka Enterprises		39%
178	Construction Trade Training Unit		67%	178	Success Maker Education Centre		39%
179	Wellcare Education Limited		67%	179	ITTI		38%
180	Success Maker Education Centre		67%	180	Mara Marketing Limited		37%
181	Whitireia New Zealand Limited		66%	181	Aromaflex Academy		31%
182	SENZ Training and Employment Centre		66%	182	New Zealand College of Chinese Medicine		26%
183	Trade Education Limited		65%	183	International Aviation Academy of NZ Ltd		23%
184	Mara Marketing Limited		65%	184	National Council of YMCAs of New Zealand		23%
185	VETEL		64%	185	Queenstown Resort College		17%
186	ICL Business School		62%	186	Te Wananga Whare Tapere O Takitimu		15%
187	Te Wananga Whare Tapere O Takitimu		61%	187	Travel Careers & Training Limited		4%
188	Elliott Hairdressing Training Centre Ltd		52%	188	Laidlaw College Incorporated		3%
189	Pacific Training Institute (PTI)		51%	189	New Zealand Playcentre Federation Inc		2%
190	KAAT Trust		50%	190	Airways Training Centre		
191	Alphacrucis Limited		43%	190	AMES Training and Resource Centre Ltd		
192	The Film School		42%	190	Computer Power (NZ) Ltd (Spherion)		



This measure shows the proportion of students in a given year who progress to study at a higher level after completing a qualification at levels 1 - 4.



This measure shows the proportion of students in a given year that complete a qualification or re-enrol at the same tertiary education organisation in the following year.

ouu	oation organication in the following your.		
		Median:	77%
169	Catholic Institute of Aotearoa NZ		56%
170	Alphacrucis International College		56%
171	Aperfield Montessori Trust		53%
172	Agribusiness Training Limited		52%
173	Ardmore Flying School		52%
174	Lotus Holistic Centre		51%
175	Airways Training Centre		50%
176	Nelson Technical Institute Ltd		49%
177	BEST Pacific Institute of Education Ltd		48%
178	Community Colleges New Zealand Ltd		47%
179	English Teaching College		47%
180	Alphacrucis Limited		43%
181	Mara Marketing Limited		43%
182	North Shore Language School		43%
183	Pacific Training Institute (PTI)		42%
184	The NZ School of Travel & Tourism		40%
185	Naturopathic College of New Zealand		39%
186	Advance Training Centres		39%
187	Stotts Correspondence Education Ltd		37%
188	Literacy Aotearoa		36%
189	Success Maker Education Centre		35%
190	Metro Training Services (MTS)		32%
191	PEI		29%
192	EnterpriseMIT		20%

Disclaimer: The results in this report are generated from data submitted by Tertiary Education Organisations. While efforts have been made to verify the information, the Tertiary Education Commission does not attest to the accuracy or completeness of the results.

Report Name: TEC-008642-2013-G001-Educational Performance Indicators-20140623 closed SAC.pdf Report Version: 2 Asset ID: M0004v02





## South Pacific College of Natural Medicin

Median:

Organisation Type: Private Training Establishment

Year: 2013 Fund: Student Achievement Component



This measure shows the proportion of courses in a given year that are successfully completed.

National Council of YMCAs of New Zealand AMES Training and Resource Centre Ltd Metro Training Services (MTS) The NZ School of Travel & Tourism Ecumenical Board of Theological Studies Travel Careers & Training Limited Computer Power (NZ) Ltd (Spherion)

Ellipse Institute

Mahurangi Technical Institute Plant & Food Research 200 Te Kotahitanga Training



#### Completion of Qualifications

This measure shows the proportion of students in a given year who complete a qualification.

85%			Median:	80%
35%	190	CTC Aviation Training (NZ) Limited		
33%	190	Ecumenical Board of Theological Studies		
32%	190	Ellipse Institute		
27%	190	Helicopter Flight Training Limited		
25%	190	Mahurangi Technical Institute		
4%	190	Metro Training Services (MTS)		
3%	190	New Zealand Inst of Fashion Tech Ltd		
0%	190	Plant & Food Research		
0%	190	Te Kotahitanga Training		
0%	190	The Film School		
0%	190	The NZ School of Travel & Tourism		



This measure shows the proportion of students in a given year who progress to study at a higher level after completing a qualification at levels 1 - 4.



This measure shows the proportion of students in a given year that complete a qualification or re-enrol at the same tertiary education organisation in the following year.

	Median:	77%
193	New Zealand Playcentre Federation Inc	19%
194	Ellipse Institute	19%
195	Framework Solutions Limited	17%
196	Computer Power (NZ) Ltd (Spherion)	9%
197	Te Whare Wananga O Te Pihopatanga	5%
198	Chubb Training Solutions	0%
198	Ecumenical Board of Theological Studies	0%
198	Plant & Food Research	0%
198	Taranaki Educare	0%
198	Waikato Aero Club (Inc)	0%
198	Workbase	0%

Disclaimer: The results in this report are generated from data submitted by Tertiary Education Organisations. While efforts have been made to verify the information, the Tertiary Education Commission does not attest to the accuracy or completeness of the results.

Report Version: 2 Asset ID: M0004v02