# The Performance of Tertiary Education Organisations



### The School sector

Year: **2013** 

Contoxt

Fund: Youth Guarantee



This measure shows the proportion of courses in a given year that are successfully completed.



This measure shows the proportion of students in a given year who complete a qualification.



This measure shows the proportion of students in a given year who progress to study at a higher level after completing a qualification at levels 1 - 4.



This measure shows the proportion of students in a given year that complete a qualification or re-enrol at the same tertiary education organisation in the following year.

#### About the School sector

### Government expectations of the School sector

Context			
Number of students in t	61		
Number of equivalent for	43		
Student ethnicity*		Level of study	
European	84%	Level 1	61%
Maori	20%	Level 2	39%
Pacific	6%	Level 3	0%
Asian	2%		
Other	0%		

\*Total may exceed 100% as some students identify with more than one ethnicity.

Disclaimer: The results in this report are generated from data submitted by Tertiary Education Organisations. While efforts have been made to verify the information, the Tertiary Education Commission does not attest to the accuracy or completeness of the results.

Report Version: 1
Asset ID: M0001v01

Cutoff Type: Closed Date Effective: 23 June, 2014 Date/Time Created: 20/07/2014 - 11:01

## The Performance of Tertiary Education Organisations



Year: 2013 Fund: Youth Guarantee



## **Greymouth High School**



This measure shows the proportion of courses in a given year that are successfully completed.



This measure shows the proportion of students in a given year who complete a qualification.



Organisation Type: School

This measure shows the proportion of students in a given year who progress to study at a higher level after completing a qualification at levels 1 - 4.



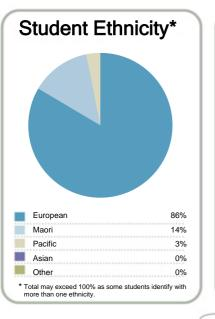
This measure shows the proportion of students in a given year that complete a qualification or re-enrol at the same tertiary education organisation in the following year.

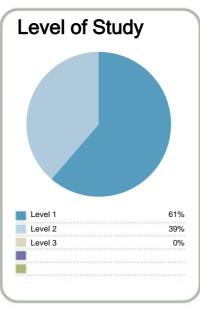
## Context

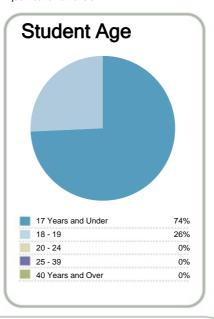
EFTS\*: 13
Students: 18

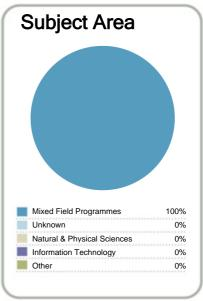
Further information about student characteristics may be available on the organisation's website.

\* Number of equivalent full time students.











http://www.greyhigh.school.nz

Disclaimer: The results in this report are generated from data submitted by Tertiary Education Organisations. While efforts have been made to verify the information, the Tertiary Education Commission does not attest to the accuracy or completeness of the results.

Report Name: TEC-000303-2013-G001-Educational Performance Indicators-20140623 closed YG.pdf

Report Version: 2
Asset ID: M0002v02

Cutoff Type: Closed Date Effective: 23 June, 2014 Date/Time Created: 20/07/2014 - 11:01

# The Performance of Tertiary Education Organisations





## **Greymouth High School**

Organisation Type: School

Year: 2013 Fund: Youth Guarantee



This measure shows the proportion of courses in a given year that are successfully completed.

	Median:	32%		
1	Tokomairiro High School	100%		
2	Hagley Community College	32%		
3	Greymouth High School	31%		



This measure shows the proportion of students in a given year who complete a qualification.

		Median:	14%	
1	Tokomairiro High School		100%	
2	Hagley Community College		14%	
3	Greymouth High School		4%	



This measure shows the proportion of students in a given year who progress to study at a higher level after completing a qualification at levels 1 - 4.

Median:



This measure shows the proportion of students in a given year that complete a qualification or re-enrol at the same tertiary education organisation in the following year.

/ledian:

Information is not available for this Indicator for this Organisation.

Information is not available for this Indicator for this Organisation.

\*\* Not available for Youth Guarantee in 2013.

Asset ID: M0003v02

Disclaimer: The results in this report are generated from data submitted by Tertiary Education Organisations. While efforts have been made to verify the information, the Tertiary Education Commission does not attest to the accuracy or completeness of the results.

Date Effective: 23 June, 2014 Date/Time Created: 20/07/2014 - 11:01

Cutoff Type: Closed