## The Performance of Tertiary Education Organisations

ons www.tec.govt.nz



## The University sector

Year: **2014** 

Fund: Student Achievement Component



 Level 1-2
 76%

 Level 3-4
 73%


 Level 5-6
 77%

 Level 7-8
 86%


This measure shows the proportion of courses in a given year that are successfully completed.



This measure shows the proportion of students in a given year who complete a qualification.



This measure shows the proportion of students in a given year who progress to study at a higher level after completing a qualification at levels 1 - 4.



This measure shows the proportion of students in a given year that complete a qualification or re-enrol at the same tertiary education organisation in the following year.

#### **About the University sector**

In 2014 the TEC allocated Student Achievement component funding to all eight universities, which funded a range of approximately 2,300 to 29,000 equivalent full-time students.

The nature of enrolments at a specific university will influence its performance. For example, part-time and extra-mural students often have work or family commitments and cannot devote as much time and energy to their studies. They may also have different study goals. For example, Massey University has a large extra-mural roll.

#### Government expectations of the University sector

The government expects universities to:

- Enable a wide range of students to successfully complete degree and postgraduate qualification
- Undertake internationally recognised research
- Create and share new knowledge that contributes to New Zealand's economic and social development and environmental management.

Universities are expected to do more than teaching and learning; they also have an important research role. However, the performance information presented here does not include information about research.

#### Context

Number of students in total: 150,712

Number of equivalent full- time student places: 115,769

Student ethnicity*		Level of study		
European	68%	Level 1-2	0%	
Maori	10%	Level 3-4	2%	
Pacific	7%	Level 5-6	2%	
Asian	21%	Level 7-8	86%	
Other	6%	Level 9-10	11%	

\*Total may exceed 100% as some students identify with more than one ethnicity.

Disclaimer: The results in this report are generated from data submitted by Tertiary Education Organisations. While efforts have been made to verify the information, the Tertiary Education Commission does not attest to the accuracy or completeness of the results

Report Version: 1
Asset ID: M0001v01

Cutoff Type: Closed
Date Effective: 22 June, 2015
Date/Time Created: 17/07/2015 - 15:30

# The Performance of Tertiary Education Organisations





**Massey University** 

Organisation Type: University

www.tec.govt.nz

Year: 2014 Fund: Student Achievement Component




This measure shows the proportion of courses in a given year
that are successfully completed.



This measure shows the proportion of students in a given year who complete a qualification.



This measure shows the proportion of students in a given year who progress to study at a higher level after completing a qualification at levels 1 - 4.



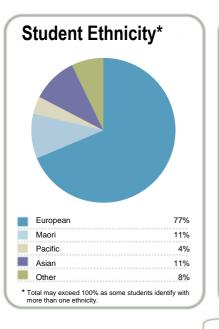
This measure shows the proportion of students in a given year that complete a qualification or re-enrol at the same tertiary education organisation in the following year.

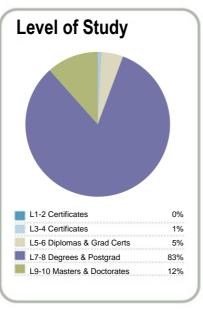
### Context

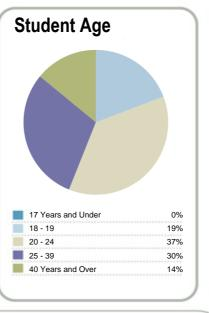
EFTS\*: 15,594 Students: 27,277

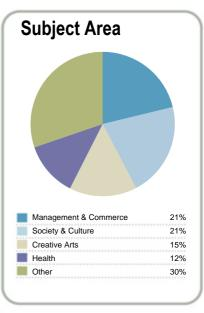
Further information about student characteristics may be available on the organisation's website.

\* Number of equivalent full time students.











http://www.massey.ac.nz

Disclaimer: The results in this report are generated from data submitted by Tertiary Education Organisations. While efforts have been made to verify the information, the Tertiary Education Commission does not attest to the accuracy or completeness of the results.

Cutoff Type: Closed
Date Effective: 22 June, 2015
Date/Time Created: 17/07/2015 - 15:30

# The Performance of Tertiary Education Organisations





## **Massey University**

Organisation Type: University

Year: 2014 Fund: Student Achievement Component



This measure shows the proportion of courses in a given year that are successfully completed.

	Median:	86%	
1	University of Auckland	88%	
2	University of Otago	88%	
3	Victoria University of Wellington	87%	
4	University of Canterbury	87%	
5	Lincoln University	85%	
6	University of Waikato	85%	
7	Auckland University of Technology	85%	
8	Massey University	80%	



This measure shows the proportion of students in a given year who complete a qualification.

	Median:	82%	
1	University of Canterbury	86%	
2	Lincoln University	85%	
3	University of Otago	83%	
4	University of Auckland	82%	
5	University of Waikato	81%	
6	Victoria University of Wellington	81%	
7	Auckland University of Technology	79%	
8	Massey University	77%	



This measure shows the proportion of students in a given year who progress to study at a higher level after completing a qualification at levels 1 - 4.

	Median:	75%	
1	University of Otago	96%	
2	University of Auckland	91%	
3	University of Canterbury	90%	
4	Auckland University of Technology	81%	
5	Massey University	68%	
6	University of Waikato	67%	
7	Victoria University of Wellington	56%	
8	Lincoln University	24%	



This measure shows the proportion of students in a given year that complete a qualification or re-enrol at the same tertiary education organisation in the following year.

Median:	85%	
University of Otago	90%	
University of Auckland	89%	
University of Canterbury	87%	
Victoria University of Wellington	86%	
University of Waikato	85%	
Auckland University of Technology	84%	
Massey University	76%	
Lincoln University	61%	
	University of Otago University of Auckland University of Canterbury Victoria University of Wellington University of Waikato Auckland University of Technology Massey University	University of Otago 90% University of Auckland 89% University of Canterbury 87% Victoria University of Wellington 86% University of Waikato 85% Auckland University of Technology 84% Massey University 76%

Disclaimer: The results in this report are generated from data submitted by Tertiary Education Organisations. While efforts have been made to verify the information, the Tertiary Education Commission does not attest to the accuracy or completeness of the results.

Cutoff Type: Closed Date Effective: 22 June, 2015 Date/Time Created: 17/07/2015 - 15:30

Report Name: TEC-007003-2014-G001-Educational\_Performance\_Indicators-20150622\_closed\_SAC.pdf
Report Version: 2

Asset ID: M0003v02