

Performance of Tertiary Education Organisations Education Performance Indicators (new methodologies) Laidlaw College Incorporated: 2015 Reporting Year

Content of this report

1. 2015 Rates for the four educational performance indicators showing the new methodologies

This report provides the 2015 rates for the educational performance indicators (EPIs) for Laidlaw College Incorporated:

- first year retention rate (new methodology)
- · cohort-based qualification completion rate (new methodology)
- course completion rate (existing methodology)
- progression rate (existing methodology).

The new methodologies provide a more meaningful reflection of a tertiary education organisation's performance. Unlike the EFTS-weighted qualification completion rate, the cohort-based measure tracks individual enrolments in qualifications and is not susceptible to rate changes due to external factors such as fluctuations in enrolment patterns or counting multiple completions for the same learning (e.g., through embedded qualifications). The methodology and rules for calculating the cohort-based qualification completion and the first year retention rates can be found here.

The rules and methodologies for the course completion rate and the progression rate have not changed. However, this report uses different grouped register levels than in previous reports to align with the groupings for the new cohort-based qualification completion and first year retention rates.

Note that the overall cohort-based qualification completion rate can be impacted by the proportion of part-time students at a provider. The rate may also not include completions where learners are enrolled in longer qualifications and does not reflect when learners transfer to another TEO before completing a qualification.

Note the new cohort-based qualification completion rate and first year retention rate counts enrolments for all funding sources while the course completion and progression rates only include student achievement component funded enrolments.

2. Supplemental information for cohort-based qualification completion and first year retention rates

The report also includes supplemental information to support the cohort-based qualification completion rate and first year retention rates:

- · Information comparing the relative ranking of a TEO within its sub sector when using the existing and new methodologies for the qualification completion and retention rates
- Because of significant differences in how part-time students engage in and complete qualifications we show the volume and proportion of part-time versus full-time learners
- Because students may change their course of study part-way through we show:
 - o For qualification completions when students complete or progress to a lower or higher level qualification without completing a qualification at the same level that they initially enrolled in
 - o For 1st year retention When students complete a qualification or progress to a lower or higher level qualification without being retained at the same level after the year they enter the cohort

Cohort-Based Qualification Completion Rate

This measures the number of learners out of a starting cohort who complete a qualification at the same level after a given time-frame. The rate includes, based on level of study, learners who started in 2010, 2012 and 2014.

All learners

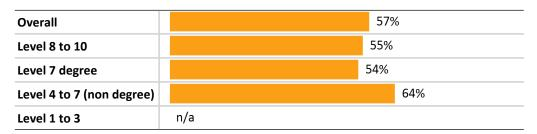
41% Overall Laidlaw College Incorporated 65% All PTEs 64% All TEOs 40% Level 8 to 10 Laidlaw College Incorporated 66% 2010 starting cohort All PTEs 6 year: completions up to 2015 67% All TEOs 36% Laidlaw College Incorporated Level 7 degree 2010 starting cohort 73% All PTEs 58% 6 year: completions up to 2015 All TEOs 51% Level 4 to 7 (non degree) Laidlaw College Incorporated 74% 2012 starting cohort All PTEs 4 year: completions up to 2015 70% All TEOs n/a Laidlaw College Incorporated Level 1 to 3 59% 2014 starting cohort All PTEs 2 year: completions up to 2015 60% All TEOs

Overall TEO cohort-based qualification completion rate

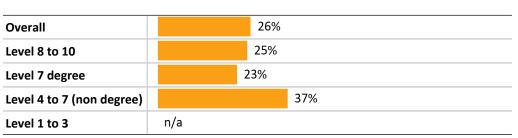
41%

	Number of learners	Completion Rate
Full-time	209	57%
Part-time	238	26%

Full-time learners



Part-time learners



n/a values or blank fields indicate that there is no data for the indicator for this organisation.

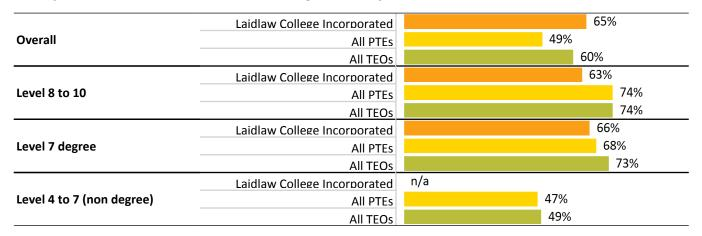
* indicates that the data has been suppressed as one or more of the values is less than 10.

TEO: Laidlaw College Incorporated

First Year Retention Rate

This rate measures, for longer qualifications, how many learners re-enrolled at the same level in the year after they enter the cohort.

First year retention rates of 2014 starting cohort by levels



Overall TEO first year retention rate

65%

n/a values or blank fields indicate that there is no data for the indicator for this organisation.* indicates that the data has been suppressed as one or more of the values is less than 10.

TEO: Laidlaw College Incorporated

EFTS-Weighted Course Completion Rate

This measure shows the proportion of Student Achievement Component funded courses that are successfully completed.

Note: The methodology for the EFTS-weighted course completion rate has not changed, however the rates are presented using different register groups from those used in the current report.

By level of study

83% Laidlaw College Incorporated 83% Overall All PTEs 83% All TEOs 87% Laidlaw College Incorporated 76% Level 8 to 10 All PTEs 88% All TEOs 86% Laidlaw College Incorporated Level 7 degree 88% All PTEs 87% All TEOs 76% Laidlaw College Incorporated Level 4 to 7 (non degree) 83% All PTEs 82% All TEOs Laidlaw College Incorporated 81% Level 1 to 3 All PTEs 79% All TEOs

Overall TEO EFTS-weighted course completion rate

83%

 $\ensuremath{\text{n/a}}$ values or blank fields indicate that there is no data for the indicator for this organisation.

TEO: Laidlaw College Incorporated

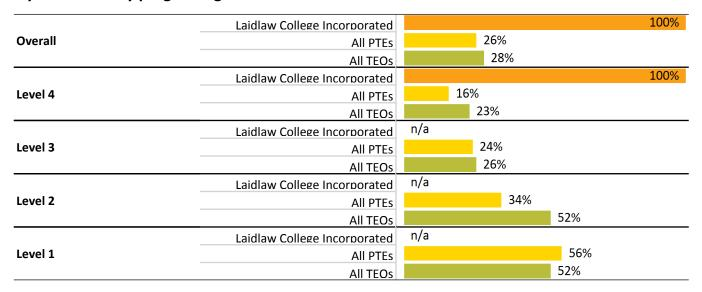
^{*} indicates that the data has been suppressed as one or more of the values is less than 10.

Student Progression to Higher Level Study

This measure shows the proportion of students in a given year who progress to study at a higher level after completing a Level 1 to 4 Student Achievement Component funded qualification.

Note: The methodology for the EFTS weighted course completion rate has not changed.

By level of study progressing from



Overall TEO progression rate

100%

 $\textbf{n/a values or blank fields} \ \text{indicate that there is no data for the indicator for this organisation}.$

TEO: Laidlaw College Incorporated

^{*} indicates that the data has been suppressed as one or more of the values is less than 10.

Relative Results Across Educational Performance Indicators

Cohort-based qualification completion

This measures the number of learners out of a starting cohort who successfully complete at the same level after a given time-frame.

First year retention rate

This rate measures, for longer qualifications, how many learners re-enrolled in the same level in the year after they enter the cohort.

EFTS-weighted course completion

This measure shows the proportion of Student Achievement Component funded courses that are successfully completed.

Student progression to higher levels of study

This measure shows the proportion of students in a given year who progress to study at a higher level after completing a Level 1 to 4 Student Achievement Component funded qualification.

	Name	Rate			Name	Rate		Name	Rate			Name	Rate	
	PTE subsector median	65	%		PTE subsector median	49%		PTE subsector median		83%		PTE subsector median	269	%
	All of sector median	64	%		All of sector median	60%		All of sector median		83%		All of sector median	28	3%
1	Kyrewood Equestrian Centre Limited	100	%	1	Hungry Creek Art and Crafts School	100%	1	New Zealand Training Centre		100%	1	Laidlaw College Incorporated		100%
1	Manaakitanga Aotearoa Charitable	100	%	1	Target Education	100%	1	North Shore Helecopter Training Ltd		100%	2	Patricks School of Hairdressing		88%
3	Techtorium NZ Institute of IT Ltd	989	%	3	International Aviation Academy of	94%	1	Techtorium NZ Institute of IT Ltd		100%	3	Hungry Creek Art and Crafts School		83%
4	Institute of Professional Legal Studies	989	%	4	New Zealand College of Chiropractic	92%	4	Vineyard College		99%	4	NZ School of Outdoor Studies Limited		83%
5	Mahurangi Technical Institute	989	%	5	Toi Whakaari: NZ Drama School	91%	5	Eastwest Coll of Intercultural Studies	i	99%	5	ACG Yoobee School of Design.		78%
6	NZ School of Outdoor Studies Limited	989	%	6	AIS	89%	6	Safety N Action Limited		99%	6	Faith Bible College		77%
7	EDENZ Colleges Ltd	979	%	7	Queenstown Resort College	88%	7	Capital Training		98%	7	Whitecliffe College of Arts and		70%
8	Mr Barber Training Centre	979	%	8	Whitireia New Zealand Limited	88%	8	New Zealand Skydiving School Ltd		98%	8	AIS		67%
9	New Zealand School of Radio Limited	96%	%	9	Good Shepherd College - Te Hepara	88%	9	Praxis		97%	8	Te Roopu A lwi o Te Arawa		67%
10	Capernwray Bible School	96%	6	10	Nelson Aviation College	86%	10	O Taranaki Educare		97%	10	Pacific Training Institute (PTI)		65%
11	Taruna College	95%	6	10	New Zealand Training Centre	86%	11	New Zealand College of Chiropractic		97%	11	Peter Minturn (NZ) Goldsmith School		63%
12	New Zealand School of Tourism	94%	ó	10	South Seas Film & Television School	86%	12	2 Hillary Outdoors Education Centres		97%	12	New Zealand Inst of Fashion Tech Ltd		62%
13	Service Skills Centre	93%	ó	13	Catholic Institute of Aotearoa NZ	83%	13	Alpha Training Centre		97%	13	Praxis		61%
14	Alpha Training Centre	93%	5	13	New Zealand College of Chinese	83%	14	4 North Shore Language School		97%	14	Whitireia New Zealand Limited		59%
15	South Seas Film & Television School	92%	5	13	New Zealand School of Tourism	83%	15	Mr Barber Training Centre		97%	15	MSL Training Ltd		56%
16	Royal Business College Limited	92%		16	Te Wananga Whare Tapere O	82%	16	6 Wanaka Helicopters Limited		97%	16	ACG Tertiary & Careers		54%
17	Blueprint for Learning	92%	•	17	IPU New Zealand	81%	17	7 Pathways Bible and Mission College		97%	17	International Travel College of NZ		54%
18	Travel Careers & Training Limited	92%	•	18	Media Design School Limited	80%	18	MSL Training Ltd		97%	18	New Zealand School of Tourism		53%
19	Auckland East City Elim Church	91%		19	International Travel College of NZ	80%	19	9 Manaaki Ora		96%	19	Te Wananga Takiura		52%
20	Ashton Warner Nanny Academy	91%		20	New Zealand School of Education	79%	20	Good Shepherd College - Te Hepara		96%	20	National Council of YMCAs of New		52%
21	Te Ata Hou Trust	91%		21	Queens Academic Group Limited	78%	21	1 Airways Training Centre		96%	21	Hillary Outdoors Education Centres		50%
22	NZ Inst of Electrolysis & Beauty	90%		22	New Zealand Tertiary College Limited	76%	22	2 Aperfield Montessori Trust		96%	22	New Zealand Management		49%
23	Hillary Outdoors Education Centres	90%		23	North Shore International Academy	76%	23	Nelson Aviation College		95%	23	NZ College of Massage		48%

n/a values or blank fields indicate that there is no data for the indicator for this organisation.

TEO: Laidlaw College Incorporated

^{*} indicates that the data has been suppressed as one or more of the values is less than 10.

24	New Zealand College of Chiropractic	89%	24	Te Tari Puna Ora O Aotearoa/NZ		73%	24	Turanga Ararau	95%	24	The Learning Connexion Limited		47%
25	AMES Training and Resource Centre	89%	25	Bethlehem Institute Limited		70%	25	College of Law NZ	95%	25	Excel Ministries - Performing Arts		47%
26	Academy of Diving Trust	89%	26	New Zealand Management		70%	26	Auckland City Training School	95%	26	Hair to Train		46%
27	NZ Institute of Education 2007	88%	27	Animation College New Zealand		69%	27	Auckland East City Elim Church	94%	27	Auckland East City Elim Church		46%
28	Polyethnic Institute of Studies	88%	28	Alphacrucis International College		68%	28	Target Education	94%	28	Naturopathic College of New Zealand		45%
29	EDENZ Colleges	87%	29	Laidlaw College Incorporated		65%	29	Aromaflex Academy	94%	29	EDENZ Colleges		43%
30	Vineyard College	87%	30	ICL Business School		64%	30	Whitecliffe College of Arts and	94%	30	New Zealand Welding School		43%
31	Pathways Bible and Mission College	86%	31	Carey Baptist College		63%	31	Institute of Professional Legal Studies	94%	31	BEST Pacific Institute of Education		43%
31	Peter Minturn (NZ) Goldsmith School	86%	32	Wellpark College		62%	32	Peter Minturn (NZ) Goldsmith School	94%	32	Auckland City Training School		43%
33	Praxis	86%	33	NZ School of Acupuncture & TCM		62%	33	The Hairdressing College	94%	33	Te Kohanga Reo National Trust Board		42%
34	AMS Group Training	86%	34	Maata Waka Enterprises		60%	34	HLC	93%	34	VETEL		41%
35	MSL Training Ltd	85%	34	Te Wananga Takiura		60%	35	NZ School of Food and Wine Ltd	93%	35	Future Skills Academy Limited		40%
36	Animation College New Zealand	85%	36	South Pacific College of Natural		58%	36	Academy of Diving Trust	92%	36	The Hairdressing College		39%
37	Palmerston North School of Design	85%	37	Te Kohanga Reo National Trust Board		56%	37	NZ School of Acupuncture & TCM	92%	37	NZ Institute of Education 2007		39%
38	Nelson Aviation College	85%	38	ACG Yoobee School of Design.		52%	38	Faith Bible College	92%	38	Design and Arts College of NZ Ltd		38%
39	The Hairdressing College	84%	39	East Auckland Performing Arts		50%	39	New Zealand School of Tourism	92%	38	Palmerston North School of Design		38%
40	Tipu Ora	84%	40	New Zealand School of Dance		49%	40	New Zealand Management	92%	38	SENZ Training and Employment		38%
41	Servilles Academy Limited	83%	41	Air Hawkes Bay Limited		48%	41	Air New Zealand Aviation Institute	92%	41	Academy of Diving Trust		38%
42	AIS	83%	42	BEST Pacific Institute of Education		48%	42	Polyethnic Institute of Studies	92%	42	The Cut Above Academy Limited		36%
43	NZ School of Food and Wine Ltd	83%	43	Praxis		47%	43	Southern Wings Limited	92%	43	Martin-Hautus		35%
43	Porse Education & Training	83%	44	Palmerston North School of Design		45%	44	Queenstown Resort College	92%	44	Servilles Academy Limited		34%
45	The Cut Above Academy Limited	83%	45	CTC Aviation Training (NZ) Limited		43%	45	Kyrewood Equestrian Centre Limited	91%	45	Evolution School of Holistic Therapies		34%
46	TAFE	83%	46	Pacific Int Hotel Management School		43%	46	NZ School of Outdoor Studies Limited	91%	46	Face and Beauty Academy		34%
47	ІТТІ	83%	47	Servilles Academy Limited		42%	47	Te Tari Puna Ora O Aotearoa/NZ	90%	47	Taranaki Educare		33%
48	Media Design School Limited	83%	48	South Pacific Bible College		40%	48	CPS Training	90%	47	Te Kura Motuhake o Te Ataarangi Inc		33%
49	ACG Yoobee School of Design.	83%	49	Bay of Plenty College of Homeopathy		40%	49	Toi Whakaari: NZ Drama School	90%	49	Avonmore Tertiary Institute		33%
50	New Zealand School of Dance	83%	50	Lotus Holistic Centre		38%	50	Catholic Institute of Aotearoa NZ	90%	50	Academy Group (NZ) Limited		31%
51	Solomon Group	82%	51	Design and Arts College of NZ Ltd	26	%	51	Ashton Warner Nanny Academy	90%	51	Tipu Ora		31%
52	Whitecliffe College of Arts and	81%	52	Anamata PTE - Whakatane	24	%	52	New Zealand Tertiary College Limited	90%	52	Elliott Hairdressing Training Centre		30%
53	People Potential Limited	81%	53	Hawk Enterprises Ltd	23	%	53	Royal Business College Limited	90%	52	Harrington\Vaughan Academy of		30%
54	Air New Zealand Aviation Institute	81%	54	Southern Wings Limited	235	%	54	International Aviation Academy of	89%	54	Advance Training Centres		29%
55	Rangi Ruru Early Childhood College	80%	54	The Learning Connexion Limited	235	%	55	New Zealand School of Radio Limited	89%	55	Quantum Education Group Limited		28%
56	North Shore International Academy	80%	56	Naturopathic College of New Zealand	219	6	56	ITTI	89%	56	Quantum Education Group ES Ltd	·	28%

n/a values or blank fields indicate that there is no data for the indicator for this organisation.* indicates that the data has been suppressed as one or more of the values is less than 10.

Laidlaw College Incorporated TEO:

15 15 15 15 15 15 15 15												
1	57	CPS Training	80%	57	ATC New Zealand	18%	57	Samala Robinson Academy Ltd	89%	57	Cornerstone Education	28%
2000 10 10 10 10 10 10 1	57	East Auckland Performing Arts	80%	58	Whitecliffe College of Arts and	9%	58	Vet Nurse plus Limited	88%	58	Waikato School of Hairdressing	28%
1. New Zealand Institute of Sport 75% 61 Anominor Tectory Institute 25% 61 Walketo Institute of Education 838 61 Gintle Colleges 27% 27% 28%	57	NZ Graduate School of Education	80%	59	SAE Institute	6%	59	Ardmore Flying School	88%	59	Elite Int School Of Beauty Therapy	28%
	57	South Pacific Bible College	80%	60	Martin-Hautus	4%	60	North Shore International Academy	88%	60	Eastbay Rural Ed Activities Prog	27%
Second S	61	New Zealand Institute of Sport	79%	61	Avonmore Tertiary Institute	2%	61	Waikato Institute of Education	88%	61	Ignite Colleges	27%
See See	62	International Travel College of NZ	79%	62	Air Hawke's Bay Ltd	0%	62	Premier Hairdressing Academy	88%	62	Onsite Education	27%
	63	Avonmore Tertiary Institute	79%	62	Auckland Hotel & Chefs Training	0%	63	Sue's Computer Training Company	88%	63	EDENZ Colleges Ltd	26%
	64	Lakeland Learning Company Limited	79%	62	Eastwest Coll of Intercultural Studies	0%	64	New Zealand College of Chinese	88%	64	The Professional Bar & Restaurant	26%
	65	Construction Trade Training Unit	79%	62	EDENZ Colleges	0%	65	Pacific Int Hotel Management School	88%	65	English Teaching College	26%
	66	Eastwest Coll of Intercultural Studies	78%	62	EDENZ Colleges Ltd	0%	66	Bethlehem Institute Limited	87%	66	Ashton Warner Nanny Academy	25%
	67	Excel Ministries - Performing Arts	78%	62	Elite Int School Of Beauty Therapy	0%	67	Porse Education & Training	87%	66	ІТТІ	25%
24 14 15 15 15 15 15 15 1	68	Evolution School of Holistic Therapies	78%	62	Helipro Aviation	0%	68	NZ Institute of Education 2007	87%	66	Kyrewood Equestrian Centre Limited	25%
Page Rapu Ki Rua Institute 76% 62 X2 College of Early Childhood 76% 72 Cown Institute of Studies 87% 71 DAS International Academy 24% 24	69	Hungry Creek Art and Crafts School	78%	62	HFT Limited	0%	69	NZ College of Massage	87%	69	People Potential Limited	25%
1	70	Waikato Institute for Leisure and	77%	62	ICA	0%	70	Advance Training Centres	87%	70	Solomon Group	24%
1	71	Rapu Ki Rua Institute	76%	62	NZ College of Early Childhood	0%	71	Crown Institute of Studies	87%	71	DAS International Academy	24%
74 Faith Bible College 76% 62 Pathways Bible and Mission College 74 Hungry Creek Art and Crafts School 86% 74 Community Colleges New Zealand 22% 75 Ag Challenge Limited 76% 62 Quantum Education Group Limited 75 Avonmore Tertiary Institute 86% 75 North Shore Language School 2 21% 76 Land Based Training Limited 76% 62 Quantum Education Group QT 0% 75 Animation College New Zealand 86% 76 Aukkland Hotel & Chefs Training 2 0% 76 New Zealand Inst of Fashion Tech Ltd 76% 62 The Cut Above Academy Limited 0% 72 Carey Baptist College 86% 77 Taratahi Agricultural Training Centre 2 0% 75 EnterpriseMIT 75% 62 Trinity Methodist Theological College 78 Te Wananga Whare Tapere O 85% 79 Tectra Limited 19% 80 Advance Training Centres 75% 62 Wilkind Amazer 4 19 (Delege Of Lege of Homeopathy 85% <td>72</td> <td>Netcor Campus (NZ Education &</td> <th>76%</th> <th>62</th> <td>NZ College of Massage</td> <td>0%</td> <td>72</td> <td>South Seas Film & Television School</td> <th>86%</th> <td>72</td> <td>ATC New Zealand</td> <td>23%</td>	72	Netcor Campus (NZ Education &	76%	62	NZ College of Massage	0%	72	South Seas Film & Television School	86%	72	ATC New Zealand	23%
75 Ag Challenge Limited 76% 62 Quantum Education Group Limited 75 A vonmore Tertiary Institute 86% 75 North Shore Language School 21% 76 Land Based Training Limited 76% 62 Quantum Education Group QT 76 Animation College New Zealand 86% 76 Auckland Hotel & Chefs Training 20% 76 New Zealand Inst of Fashion Tech Ltd 76% 62 The Cut Above Academy Limited 76 Array Responsibility 77 Taratahi Agricultural Training Centre 20% 78 Di Whakaari: NZ Drama School 75% 62 Triity Methodist Theological College 76 78 E Wananga Whare Tapere O 85% 78 New Zealand School of Radio Limited 9 9 79 EnterpriseMIT 75% 62 Walkato Aero Club (Inc) 76 79 Wellpark College 85% 99 Quantum Education Group QT 18% 81 New Zealand Management 75% 75% 81 Ignite Colleges 85% 81 International College of Camille 18%	73	New Zealand Tertiary College Limited	76%	62	NZ Institute of Education 2007	0%	73	New Zealand Institute of Sport	86%	73	Crown Institute of Studies	23%
76 Land Based Training Limited 76% 62 Quantum Education Group QT 0% 76 Animation College New Zealand 86% 76 Auckland Hotel & Chefs Training 20% 76 New Zealand Inst of Fashion Tech Ltd 76% 62 The Cut Above Academy Limited 0% 77 Carey Baptist College 86% 77 Taratahi Agricultural Training Centre 20% 78 Tol Whakaari: NZ Drama School 75% 62 Trinity Methodist Theological College 0% 78 Te Wananga Whare Tapere O 85% 79 Tectra Limited 19% 80 Advance Training Centres 75% 62 Waikato Aero Club (Inc) 0% 79 Wellpark College 85% 79 Tectra Limited 19% 81 New Zealand Management 75% 62 Waikato Aero Club (Inc) 0% 81 Ignite College of Homeopathy 85% 81 International College of Camille 18% 81 The Learning Centres 75% 81 Agriculture New Zealand 85% 81 International College of Camille <td< td=""><td>74</td><td>Faith Bible College</td><th>76%</th><th>62</th><td>Pathways Bible and Mission College</td><td>0%</td><td>74</td><td>Hungry Creek Art and Crafts School</td><th>86%</th><td>74</td><td>Community Colleges New Zealand</td><td>22%</td></td<>	74	Faith Bible College	76%	62	Pathways Bible and Mission College	0%	74	Hungry Creek Art and Crafts School	86%	74	Community Colleges New Zealand	22%
76 New Zealand Inst of Fashion Tech Ltd 76% 62 The Cut Above Academy Limited 0% 77 Carey Baptist College 86% 77 Taratahi Agricultural Training Centre 20% 78 Toi Whakaari: NZ Drama School 75% 62 Trinity Methodist Theological College 0% 78 Te Wananga Whare Tapere O 85% 78 New Zealand School of Radio Limited 19% 79 EnterpriseMIT 75% 62 Walkato Aero Club (Inc) 0% 79 Wellpark College 85% 79 Tectra Limited 19% 80 Advance Training Centres 75% 62 Walkato Aero Club (Inc) 0% 80 Bay of Plenty College of Homeopathy 85% 80 Quantum Education Group QT 18% 81 New Zealand Management 75% 81 Ignite Colleges 85% 81 International College of Camille 18% 82 Kokiri Marae Keriana Olsen Trust 75% 82 Skills A Work Incorporated 85% 83 Manaakitanga Actearoa Charitable 16% 84 Te Roopu A Iw	75	Ag Challenge Limited	76%	62	Quantum Education Group Limited	0%	75	Avonmore Tertiary Institute	86%	75	North Shore Language School	21%
Toi Whakaari: NZ Drama School 75% 62 Trinity Methodist Theological College 0% 78 Te Wananga Whare Tapere O 85% 78 New Zealand School of Radio Limited 19% 19% 19% 19% 19% 19% 19% 19% 19% 19%	76	Land Based Training Limited	76%	62	Quantum Education Group QT	0%	76	Animation College New Zealand	86%	76	Auckland Hotel & Chefs Training	20%
FilterpriseMIT 75% 62 Waikato Aero Club (Inc) 0% 79 Wellpark College 85% 79 Tectra Limited 19% 19% 19% 19% 19% 19% 19% 19% 19% 19%	76	New Zealand Inst of Fashion Tech Ltd	76%	62	The Cut Above Academy Limited	0%	77	Carey Baptist College	86%	77	Taratahi Agricultural Training Centre	20%
80 Advance Training Centres 75% 81 New Zealand Management 75% 82 Kokiri Marae Keriana Olsen Trust 75% 83 Agriculture New Zealand 85% 81 International College of Camille 16% 84 Te Wananga Takiura 85% 84 Polyethnic Institute of Studies 16% 85 ACG Tertiary & Careers 85% 85 Workforce Development Limited 16% 86 Naturopathic College of New Zealand 84% 86 New Zealand Institute of Sport 15% 87 School of Business Ltd 75% 88 KIWA Institute of Education 84% 87 Vineyard College 15%	78	Toi Whakaari: NZ Drama School	75%	62	Trinity Methodist Theological College	0%	78	Te Wananga Whare Tapere O	85%	78	New Zealand School of Radio Limited	19%
New Zealand Management 75% 81 International College of Camille 18% 82 Kokiri Marae Keriana Olsen Trust 75% 82 Skills 4 Work Incorporated 85% 82 Land Based Training Limited 16% 83 Agriculture New Zealand 85% 83 Manaakitanga Aotearoa Charitable 16% 84 Greymouth Life Learning Centre 75% 84 Greymouth Life Learning Centre 75% 85 ACG Tertiary & Careers 85% 85 Workforce Development Limited 16% 84 The National School of Aesthetics 75% 86 Naturopathic College of New Zealand 84% 86 New Zealand Institute of Sport 15% 87 School of Business Ltd 75% 87 School of Business Ltd 75% 88 KIWA Institute of Education 84% 87 Sue's Computer Training Company 15% 88 International College of Camille 74%	79	EnterpriseMIT	75%	62	Waikato Aero Club (Inc)	0%	79	Wellpark College	85%	79	Tectra Limited	19%
Kokiri Marae Keriana Olsen Trust 75% 82 Kokiri Marae Keriana Olsen Trust 75% 83 Agriculture New Zealand 85% 83 Manaakitanga Aotearoa Charitable 16% 84 Greymouth Life Learning Centre 75% 84 Te Wananga Takiura 85% 85 Workforce Development Limited 16% 85 ACG Tertiary & Careers 85% 85 Workforce Development Limited 16% 86 Naturopathic College of New Zealand 86% 86 New Zealand Institute of Sport 15% 87 School of Business Ltd 75% 88 International College of Camille 74% 88 KIWA Institute of Education 88 KIWA Institute of Education 88 Vineyard College 15% Vineyard College 15%	80	Advance Training Centres	75%				80	Bay of Plenty College of Homeopathy	85%	80	Quantum Education Group QT	18%
The Learning Connexion Limited 75% 83 Agriculture New Zealand 85% 83 Manaakitanga Aotearoa Charitable 16% 84 Te Wananga Takiura 85% 84 Polyethnic Institute of Studies 16% 85 ACG Tertiary & Careers 85% 85 Workforce Development Limited 16% 86 Naturopathic College of New Zealand 84% 86 New Zealand Institute of Sport 15% 87 School of Business Ltd 75% 88 KIWA Institute of Education 84% 87 Vineyard College 15%	81	New Zealand Management	75%				81	Ignite Colleges	85%	81	International College of Camille	18%
84 Greymouth Life Learning Centre 75% 84 Te Wananga Takiura 85% 84 Polyethnic Institute of Studies 16% 85 ACG Tertiary & Careers 85% 85 Workforce Development Limited 16% 86 Naturopathic College of New Zealand 84% 86 New Zealand Institute of Sport 15% 87 School of Business Ltd 75% 87 DAS International Academy 84% 87 Sue's Computer Training Company 15% 88 International College of Camille 74%	82	Kokiri Marae Keriana Olsen Trust	75%				82	Skills 4 Work Incorporated	85%	82	Land Based Training Limited	16%
84 Te Roopu A Iwi o Te Arawa 75% 85 ACG Tertiary & Careers 85% 85 Workforce Development Limited 16% 84 The National School of Aesthetics 75% 86 Naturopathic College of New Zealand 84% 86 New Zealand Institute of Sport 15% 87 School of Business Ltd 75% 88 International College of Camille 74% 88 KIWA Institute of Education 84% 87 Vineyard College 15%	83	The Learning Connexion Limited	75%				83	Agriculture New Zealand	85%	83	Manaakitanga Aotearoa Charitable	16%
84 The National School of Aesthetics 75% 85 Naturopathic College of New Zealand 84% 86 New Zealand Institute of Sport 15% 87 School of Business Ltd 75% 88 International College of Camille 74% 88 KIWA Institute of Education 84% 87 Vineyard College 15%	84	Greymouth Life Learning Centre	75%				84	Te Wananga Takiura	85%	84	Polyethnic Institute of Studies	16%
87 School of Business Ltd 75% 88 International College of Camille 74% 88 KIWA Institute of Education 84% 87 Vineyard College 15%	84	Te Roopu A Iwi o Te Arawa	75%				85	ACG Tertiary & Careers	85%	85	Workforce Development Limited	16%
88 International College of Camille 74% 88 KIWA Institute of Education 84% 87 Vineyard College 15%	84	The National School of Aesthetics	75%				86	Naturopathic College of New Zealand	84%	86	New Zealand Institute of Sport	15%
	87	School of Business Ltd	75%				87	DAS International Academy	84%	87	Sue's Computer Training Company	15%
89 Taranaki Educare 74% 89 EnterpriseMIT 84% 89 New Zealand School of Education 15%	88	International College of Camille	74%				88	KIWA Institute of Education	84%	87	Vineyard College	15%
	89	Taranaki Educare	74%				89	EnterpriseMIT	84%	89	New Zealand School of Education	15%

TEO: Laidlaw College Incorporated

^{*} indicates that the data has been suppressed as one or more of the values is less than 10.

90	Premier Hairdressing Academy	74%	
91	ACG Tertiary & Careers	74%	
92	Anamata PTE - Whakatane	73%	
93	Raffles College of Design and	73%	
94	New Zealand College of Chinese	73%	
95	Hair to Train	73%	
96	Queenstown Resort College	73%	
97	Responsive Trade Education Limited	73%	
98	Onsite Education	73%	
99	Gestalt Institute of NZ	72%	
100	KIWA Institute of Education	72%	
101	Auckland Hotel & Chefs Training		72%
102	Maniapoto Training Agency		71%
103	Quantum Education Group Limited		71%
104	Vet Nurse plus Limited		71%
105	DAS International Academy		71%
106	Front-Line Training Consultancy		70%
107	HLC		70%
108	Elite Int School Of Beauty Therapy		70%
109	Face and Beauty Academy		70%
109	Nelson Technical Institute Ltd		70%
111	Education Action Limited		70%
112	Training For You Limited		69%
113	Agriculture New Zealand		69%
114	New Zealand Skydiving School Ltd		69%
115	SAE Institute		68%
115	Te Wananga Takiura		68%
117	Pacific Coast Technical Institute		67%
118	Cornerstone Education		67%
119	Elliott Hairdressing Training Centre		67%
119	Trinity Methodist Theological College		67%
121	Community Colleges New Zealand		66%
122	Wellcare Education Limited		66%

91	The Cut Above Academy Limited	83%	91	National College of Security	14%
92	ACG Yoobee School of Design.	83%	92	Alphacrucis International College	13%
93	NZ Inst of Electrolysis & Beauty	83%	92	Training For You Limited	13%
94	The National School of Aesthetics	83%	94	The National School of Aesthetics	12%
95	South Pacific College of Natural	83%	95	KIWA Institute of Education	11%
96	NZ Graduate School of Education	83%	96	Premier Hairdressing Academy	11%
97	Laidlaw College Incorporated	83%	97	Success Maker Education Centre	11%
98	AMS Group Training	83%	98	Agriculture New Zealand	11%
99	Servilles Academy Limited	83%	99	Agribusiness Training Limited	11%
100	Land Based Training Limited	82%	100	Netcor Campus (NZ Education &	11%
101	Waikato Aero Club (Inc)	82%	101	HLC	10%
102	Hair to Train	82%	102	Samala Robinson Academy Ltd	10%
103	Fairview Educational Services Limited	82%	103	Porse Education & Training	9%
104	Design and Arts College of NZ Ltd	82%	104	Mr Barber Training Centre	9%
105	School of Business Ltd	82%	105	Aromaflex Academy	8%
106	Solomon Group	82%	105	EnterpriseMIT	8%
107	Blueprint for Learning	82%	107	Air New Zealand Aviation Institute	8%
108	Lotus Holistic Centre	82%	108	Skills Update Training Institute	8%
109	Air Hawkes Bay Limited	81%	109	NZ School of Food and Wine Ltd	8%
110	Success Maker Education Centre	81%	110	Safety N Action Limited	7%
111	Elite Int School Of Beauty Therapy	81%	111	Wellcare Education Limited	7%
112	New Zealand Playcentre Federation	81%	112	G & H Training	7%
113	IPU New Zealand	81%	113	Taruna College	7%
114	CTC Aviation Training (NZ) Limited	81%	114	Blueprint for Learning	6%
115	Taratahi Agricultural Training Centre	81%	115	Ag Challenge Limited	6%
116	AIS	81%	116	Nelson Technical Institute Ltd	5%
117	The Learning Connexion Limited	81%	117	Waikato Institute for Leisure and	4%
118	Training For You Limited	81%	117	Waikato Institute of Education	4%
119	Whitireia New Zealand Limited	80%	119	School of Business Ltd	4%
120	SAE Institute	80%	120	AMS Group Training	3%
121	Auckland Hotel & Chefs Training	80%	121	Alpha Training Centre	0%
122	New Zealand Inst of Fashion Tech Ltd	80%	121	Carey Baptist College	0%

Turanga Ararau

83%

15%

Alphacrucis International College

n/a values or blank fields indicate that there is no data for the indicator for this organisation.* indicates that the data has been suppressed as one or more of the values is less than 10.

TEO: Laidlaw College Incorporated

123	Turanga Ararau	66%
124	NZ College of Massage	66%
125	Wellpark College	65%
126	New Zealand School of Education	65%
127	NZ College of Early Childhood	65%
128	Queens Academic Group Limited	65%
129	New Zealand Welding School	65%
130	International Aviation Academy of	65%
131	Harrington\Vaughan Academy of	64%
132	Bay Agricultural Training Limited	64%
133	Capital Training	64%
134	Martin-Hautus	64%
135	Southern Wings Limited	64%
136	Waikato School of Hairdressing	64%
137	G & H Training	63%
138	Quantum Education Group QT	63%
139	ICA	63%
140	Future Skills Academy Limited	63%
141	SENZ Training and Employment	63%
142	The College of Future Learning NZ	62%
143	Ignite Colleges	62%
144	Strive Community Trust Training	61%
145	Academy Group (NZ) Limited	61%
146	Agribusiness Training Limited	61%
147	Te Kokiri Development Consultancy	60%
148	U Turn Community Training Services	60%
149	Crown Institute of Studies	59%
150	Good Shepherd College - Te Hepara	58%
151	Samala Robinson Academy Ltd	58%
152	Aromaflex Academy	58%
152	New Zealand Equine Training Limited	58%
154	Patricks School of Hairdressing	57%
154	Sue's Computer Training Company	57%

123	Palmerston North School of Design	80%
124	Waikato School of Hairdressing	79%
125	Evolution School of Holistic Therapies	79%
126	NZ International Commercial Pilot	79%
127	Onsite Education	79%
128	International Travel College of NZ	79%
129	The Methodist Mission	79%
130	Ag Challenge Limited	79%
131	International College of Camille	79%
132	New Zealand Welding School	78%
133	Excel Ministries - Performing Arts	78%
134	Queens Academic Group Limited	78%
135	Te Kohanga Reo National Trust Board	78%
136	The Professional Bar & Restaurant	77%
137	Media Design School Limited	77%
138	Te Roopu A Iwi o Te Arawa	77%
139	English Teaching College	76%
140	Agribusiness Training Limited	76%
141	Wellcare Education Limited	76%
142	ICL Business School	76%
143	Waikato Institute for Leisure and	75%
144	Nelson Technical Institute Ltd	75%
145	Academy Group (NZ) Limited	75%
146	National Trade Academy Ltd	75%
147	Face and Beauty Academy	75%
148	People Potential Limited	74%
149	EDENZ Colleges	74%
150	Skills Update Training Institute	73%
151	Workforce Development Limited	72%
152	New Zealand School of Education	72%
153	Harrington\Vaughan Academy of	72%
154	ATC New Zealand	71%
155	Community Colleges New Zealand	71%

121	Construction Trade Training Unit	0%
121	Fairview Educational Services Limited	0%
121	Lotus Holistic Centre	0%
121	Mara Marketing Limited	0%
121	New Zealand College of Chinese	0%
121	NZ Inst of Electrolysis & Beauty	0%
121	The College of Future Learning NZ	0%

* indicates that the data has been suppressed as one or more of the values is less than 10.

TEO: Laidlaw College Incorporated

156	ATC New Zealand	57%
157	Te Kohanga Reo National Trust Board	57%
158	National College of Security	57%
159	Employ NZ	57%
160	Workforce Development Limited	56%
161	Waikato Aero Club (Inc)	56%
162	Eastbay Rural Ed Activities Prog	56%
163	Avon City Ford Training Services	55%
164	Design and Arts College of NZ Ltd	55%
165	The Film School	55%
166	Tectra Limited	54%
167	National Trade Academy Ltd	54%
168	Whitireia New Zealand Limited	54%
169	Pacific Int Hotel Management School	53%
170	NZ School of Acupuncture & TCM	53%
171	Kershaw Training Enterprises	52%
172	The Professional Bar & Restaurant	52%
173	Fairview Educational Services Limited	52%
174	Horizon Education Limited	52%
175	Nelson Training Centre	52%
175	Sobieski Consultants (Training	52%
177	New Zealand Training Centre	50%
177	Skills 4 Work Incorporated	50%
179	Naturopathic College of New Zealand	50%
180	Literacy Aotearoa	49%
181	Quantum Education Group ES Ltd	49%
182	Alphacrucis International College	49%
183	Te Kura Motuhake o Te Ataarangi Inc	48%
184	Te Wananga Whare Tapere O	48%
185	Regent Training Centre Limited	47%
186	Bethlehem Institute Limited	47%
187	ICL Business School	46%
188	VETEL	46%

156	Quantum Education Group ES Ltd				71%
157	Education Action Limited				71%
158	G & H Training				71%
159	Cornerstone Education				70%
160	Future Skills Academy Limited				70%
161	Quantum Education Group QT				68%
162	Anamata PTE - Whakatane				68%
163	Pacific Coast Technical Institute				68%
164	Taruna College				68%
165	Maata Waka Enterprises				65%
166	Patricks School of Hairdressing				63%
167	Pacific Training Institute (PTI)				63%
168	National College of Security				63%
169	Quantum Education Group Limited				63%
170	East Auckland Performing Arts				62%
171	Elliott Hairdressing Training Centre				62%
172	Netcor Campus (NZ Education &				56%
173	BEST Pacific Institute of Education			9	54%
174	The College of Future Learning NZ			9	54%
175	Trade Education Limited			5	53%
176	Te Kura Motuhake o Te Ataarangi Inc			5	2%
177	Martin-Hautus			48	3%
178	HFT Limited			43	%
179	Literacy Aotearoa			429	%
180	Helipro Aviation		24	1%	
181	Tectra Limited	1	.1%		
182	NZ College of Early Childhood	49	6		
183	Computer Power (NZ) Ltd (Spherion)	3%	6		
184	Construction Trade Training Unit	0%			

* indicates that the data has been suppressed as one or more of the values is less than 10.

TEO: Laidlaw College Incorporated

189	Abel Tasman Educational Trust	45%
190	Trade and Commerce Centre	45%
191	Auckland City Training School	44%
192	Skills Update Training Institute	44%
193	Ardmore Flying School	44%
194	Safety N Action Limited	44%
195	Lotus Holistic Centre	43%
196	BEST Pacific Institute of Education	43%
197	Pacific Training Institute (PTI)	43%
198	Carey Baptist College	43%
199	National Council of YMCAs of New	42%
200	South Pacific College of Natural	42%
201	Matapuna Training Centre	41%
202	Laidlaw College Incorporated	41%
203	The Methodist Mission	39%
204	Target Education	39%
205	Taratahi Agricultural Training Centre	39%
206	FEATS Ltd	38%
207	Alphacrucis Limited	36%
208	The Salvation Army Employment Plus	36%
209	ACTS Institute of New Zealand	35%
210	Aperfield Montessori Trust	34%
211	Enrich+	34%
212	English Teaching College	34%
213	Te Kotahitanga E Mahi Kaha Trust	33%
214	Career NetWork Ltd	33%
215	IPU New Zealand	33%
216	Kokiri Training Centre	32%
217	Orongomai Marae Community	30%
218	C Hayes Engineering Training Division	29%
219	2 Meke Training Limited	28%
220	VisionWest Community Trust	28%
221	Whakato te Matauranga	26%

TEO: Laidlaw College Incorporated

^{*} indicates that the data has been suppressed as one or more of the values is less than 10.

222	Catholic Institute of Aotearoa NZ	26%
223	Wai Ora Christian Community Trust	25%
224	Bay of Plenty College of Homeopathy	24%
225	Gisborne Development Incorporated	23%
225	Success Maker Education Centre	23%
227	Dunedin Training Centre	23%
228	Maata Waka Enterprises	21%
229	Waikato Institute of Education	21%
230	North Shore Language School	19%
231	Morrinsville Training Centre Ltd	18%
232	The NZ School of Travel & Tourism	17%
233	Advanced Training Academy Limited	16%
233	Quality Training Services	16%
235	Airways Training Centre	16%
236	Golden Bay Work Centre Trust	14%
236	Te Kaupapa Training Limited	14%
238	SPI Institute Limited	14%
239	Te Arawa Lakes Trust	14%
240	Stotts Correspondence Education Ltd	12%
241	Trade Education Limited	11%
242	Ngati Ruanui Tahua Iwi Authority Inc	10%
243	Bounce Back Training	9%
244	Te Kotahitanga Training	7%
245	CTC Aviation Training (NZ) Limited	2%
246	Air Hawke's Bay Ltd	0%
246	Ecumenical Board of Theological	0%
246	Ellipse Institute	0%
246	Mara Marketing Limited	0%
246	Metal Tech Education Ltd	0%
246	New Zealand Playcentre Federation	0%
246	Oxford International Academy of NZ	0%
246	Tautoko Work Trust	0%
246	Te Whare Wananga O Te	0%

Laidlaw College Incorporated TEO:

Reporting year: 2015 Report as at: 10 Oct 2016

Page 13 of 19

^{*} indicates that the data has been suppressed as one or more of the values is less than 10.

246	Westport Deep Sea Fishing School	0%	
246	YWCA Christchurch Inc	0%	

* indicates that the data has been suppressed as one or more of the values is less than 10.

Laidlaw College Incorporated TEO:

Supplemental and Comparative Information Cohort-based Qualification Completion and First Year Retention Rates

The following tables and graphs provide supplemental information on the cohort-based qualification completion rate and the first year retention rate, and should support a fuller understanding of these two rates.

Cohort-Based Qualification Completion Rate

Part-time vs full-time study and completions/progressions to lower or higher levels

The following table shows the volume of part-time versus full-time learners studying at different register levels. It also shows when learners have completed a lower-level or higher-level qualification from which they originally started.

		Number of learners in starting cohort		Qualification completion	Other qualification completion		Non-completion progression		
					Higher level	Lower level	Higher level	Lower level	
Cohort	Starting cohort year	Full-time	Part-time	All	Rate	Rate	Rate	Rate	Rate
Level 1 to 3	2014								
Level 4 to 7 (non degree)	2012	56	54	110	51%	5%	0%	0%	0%
Level 7 degree	2010	104	133	237	36%	8%	4%	0%	0%
Level 8 to 10	2010	49	51	100	40%	1%	6%	0%	1%

Qualification completion: This measures how many learners in a cohort successfully complete at the same level.

Qualification completion at other levels: This measures how many learners in a cohort, who have not completed a qualification as part of the cohort but have completed a qualification at a higher or lower level.

Non-completion progression: This measures how many learners in the cohort progress to a higher or lower level without having completed a qualification at the level they started.

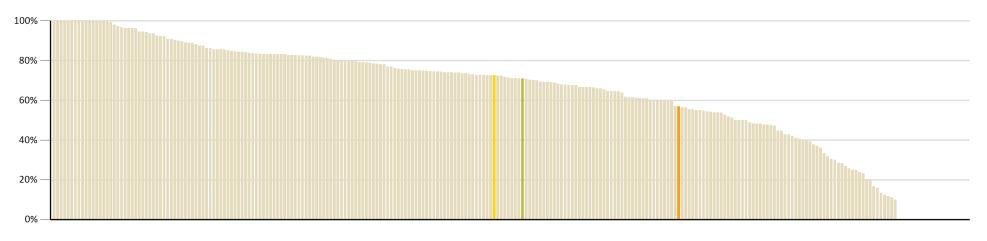
n/a values or blank fields indicate that there is no data for the indicator for this organisation.

TEO: Laidlaw College Incorporated

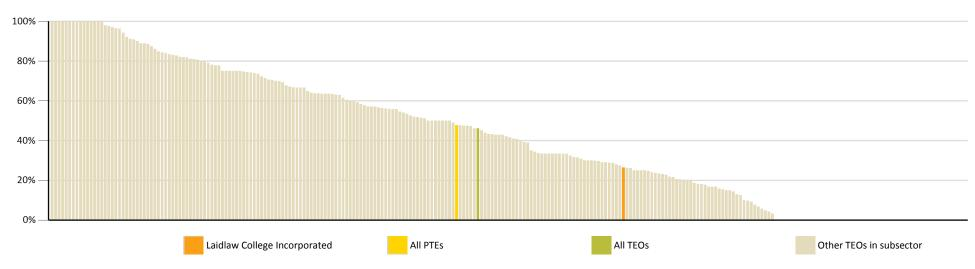
^{*} indicates that the data has been suppressed as one or more of the values is less than 10.

TEO Comparison vs. Sub-sector: Cohort-Based Qualification Completion Rates for Full-time and Part-time Learners





Part-time learners



 $\ensuremath{\text{n/a}}$ values or blank fields indicate that there is no data for the indicator for this organisation.

* indicates that the data has been suppressed as one or more of the values is less than 10.

TEO: Laidlaw College Incorporated

Comparing Relative Rankings: EFTS-Weighted Qualification Completion Rate vs. Cohort-Based Qualification Completion Rate

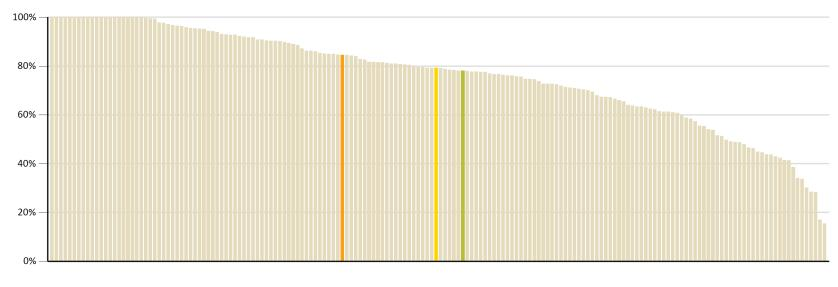
EFTS-weighted qualification completion rate (original) Student achivement component provision only
The measures the number of

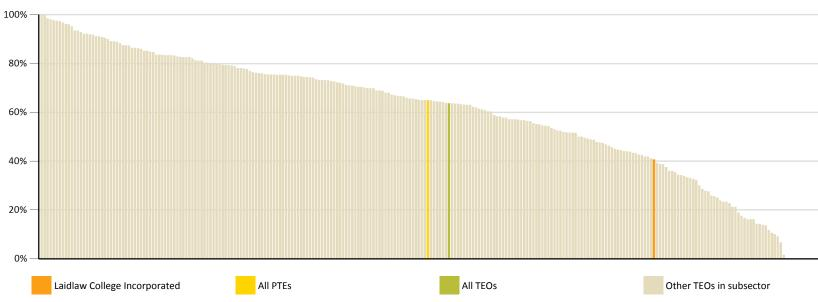
The measures the number of qualifications completed at each TEO, weighted by the 'size' of the qualification, divided by the total number of EFTS delivered for the total course enrolments in a given year.

Cohort-based qualification completion rate (new)

This measures the number of learners out of a starting cohort who successfully complete at the same level after a given time-frame.

In contrast to the EFTS-weighted qualification completion rate, the cohort-based measure counts unique individuals and is not susceptible to rate changes due to external factors such as fluctuations in enrolment patterns or artificially increased rates through counting multiple completions (e.g., through embedded qualifications).





 ${\bf n/a}$ values or blank fields indicate that there is no data for the indicator for this organisation.

* indicates that the data has been suppressed as one or more of the values is less than 10.

TEO: Laidlaw College Incorporated

First Year Retention Rate

The following table provides supplemental information on the first year retention rate, and should support a fuller understanding of these rates.

		Cohort	First year retention	Completion	Progression	
Cohort	Starting cohort year	Total number	Rate	Rate	Higher level	Lower level
Level 4 to 7 (non degree)	2014					
Level 7 degree	2014	79	66%	0%	5%	0%
Level 8 to 10	2014	57	63%	7%	0%	4%

First year retention rate: This rate measures, for longer qualifications, how many learners from the starting cohort are retained in study in the year following the year they enter the cohort.

Completion: This measures how many learners have not been retained because they completed the qualification.

Progression: This measures how many learners who have not been retained but have progressed to either a higher or lower level.

 $\ensuremath{\text{n/a}}$ values or blank fields indicate that there is no data for the indicator for this organisation.

TEO: Laidlaw College Incorporated

^{*} indicates that the data has been suppressed as one or more of the values is less than 10.

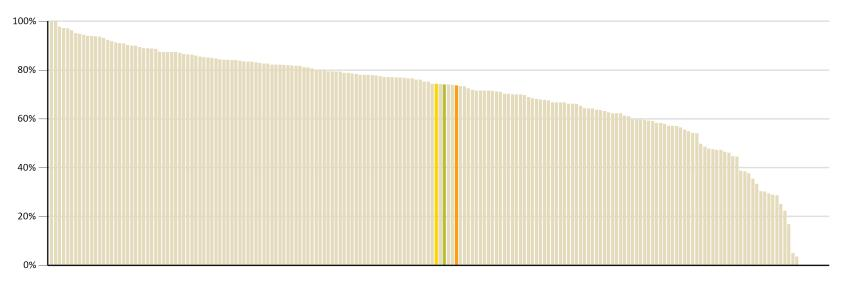
Comparing Relative Rankings: Student Retention Rate vs. First Year Retention Rate

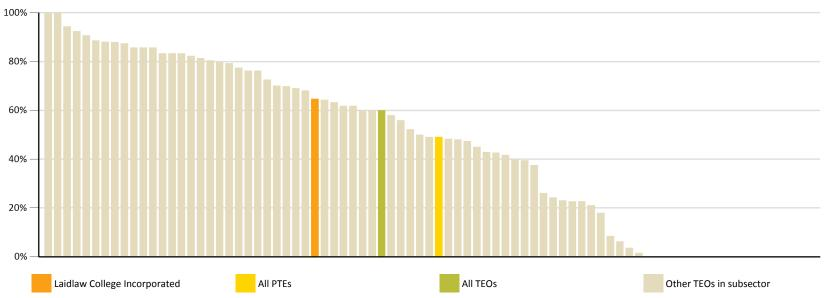
Student retention rate (original)

This measure shows the proportion of students in a given year that complete a qualification or re-enrol at the same tertiary education organisation in the following year.

First year retention rate (new)

This rate measures, for longer qualifications, how many learners re-enrolled in the same level in the year after they enter the cohort.





n/a values or blank fields indicate that there is no data for the indicator for this organisation.

TEO: Laidlaw College Incorporated

^{*} indicates that the data has been suppressed as one or more of the values is less than 10.