# The Performance of Tertiary Education Organisations

www.tec.govt.nz



## The University sector

Year 2015

Fund: Student Achievement Component




Level 1-2 81% Level 3-4 Level 5-6 77% Level 7-8

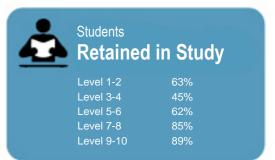
This measure shows the proportion of courses in a given year that are successfully completed.



This measure shows the proportion of students in a given year who complete a qualification.



This measure shows the proportion of students in a given year who progress to study at a higher level after completing a qualification at levels 1 - 4.



This measure shows the proportion of students in a given year that complete a qualification or re-enrol at the same tertiary education organisation in the following year.

#### About the University sector

In 2015 the TEC allocated Student Achievement component funding to all eight universities, which funded a range of approximately 2,300 to 29,000 equivalent full-time students.

The nature of enrolments at a specific university will influence its performance. For example, part-time and extra-mural students often have work or family commitments and cannot devote as much time and energy to their studies. They may also have different study goals. For example, Massey University has a large extra-mural roll.

#### Government expectations of the University sector

The government expects universities to:

- Enable a wide range of students to successfully complete degree and postgraduate qualifications.
- Undertake internationally recognised research. Create and share new knowledge that contributes to New Zealand's economic and social development and environmental management.
- Universities are expected to do more than teaching and learning; they also have an important research role. However, the performance information presented here does not include information about research.

#### Context

Number of students in total: 149,898 Number of equivalent full- time student places:

114,953

1 1 1 1 1 1 1 1 1 1 1 1 1 1 1 1 1 1 1						
Student ethnicity*		Level of study				
European	68%	Level 1-2	0%			
Maori	11%	Level 3-4	2%			
Pacific	8%	Level 5-6	2%			
Asian	21%	Level 7-8	85%			
Other	6%	Level 9-10	12%			

\*Total may exceed 100% as some students identify with more than one ethnicity.

Disclaimer: The results in this report are generated from data submitted by Tertiary Education Organisations. While efforts have been made to verify the information, the Tertiary Education Commission does not attest to the accuracy or completeness of the results

Report Version: 1 Asset ID: M0001v01

Cutoff Type: Closed Date Effective: 1 May, 2016 Date/Time Created: 03/08/2016 - 17:22

# The Performance of Tertiary Education Organisations





**University of Auckland** 

Organisation Type: University

www.tec.govt.nz

Year: 2015 Fund: Student Achievement Component




The second secon	<u> </u>			
This measure shows the proportion that are successfully completed.	of co	ourses in	a given	year



This measure shows the proportion of students in a given year who complete a qualification.



This measure shows the proportion of students in a given year who progress to study at a higher level after completing a qualification at levels 1 - 4.



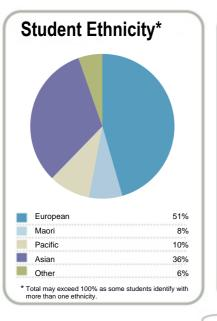
This measure shows the proportion of students in a given year that complete a qualification or re-enrol at the same tertiary education organisation in the following year.

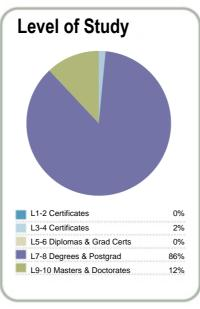
### Context

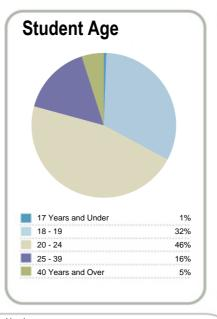
EFTS\*: 29,437 Students: 36,678

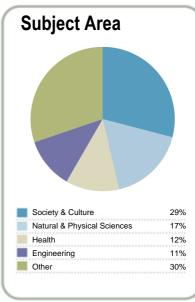
Further information about student characteristics may be available on the organisation's website.

\* Number of equivalent full time students.











http://www.auckland.ac.nz

Disclaimer: The results in this report are generated from data submitted by Tertiary Education Organisations. While efforts have been made to verify the information, the Tertiary Education Commission does not attest to the accuracy or completeness of the results.

Report Name: TEC-007001-2015-G001-Educational\_Performance\_Indicators-20160501\_closed\_SAC.pdf

Cutoff Type: Closed Date Effective: 1 May, 2016 Date/Time Created: 03/08/2016 - 17:24

Report Version: 2
Asset ID: M0002v02

### The Performance of Tertiary Education Organisations www.tec.govt.nz



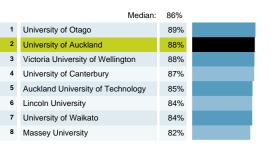


## **University of Auckland**

Year: 2015 Fund: Student Achievement Component



This measure shows the proportion of courses in a given year that are successfully completed.



Asset ID: M0003v02



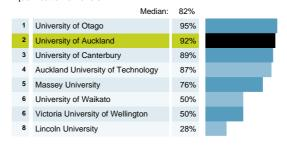
This measure shows the proportion of students in a given year who complete a qualification.

	Median:	80%	
1	University of Otago	85%	
2	Victoria University of Wellington	80%	
3	Lincoln University	80%	
4	University of Auckland	80%	
5	University of Canterbury	80%	
6	University of Waikato	79%	
7	Massey University	79%	
8	Auckland University of Technology	75%	



This measure shows the proportion of students in a given year who progress to study at a higher level after completing a qualification at levels 1 - 4.

Organisation Type: University





This measure shows the proportion of students in a given year that complete a qualification or re-enrol at the same tertiary education organisation in the following year.

Median:	86%		
University of Otago	90%		
University of Auckland	89%		
University of Canterbury	88%		
Victoria University of Wellington	86%		
University of Waikato	85%		
Auckland University of Technology	85%		
Massey University	76%		
Lincoln University	58%		
	University of Otago  University of Auckland  University of Canterbury  Victoria University of Wellington  University of Waikato  Auckland University of Technology  Massey University	University of Otago 90%  University of Auckland 89%  University of Canterbury 88%  Victoria University of Wellington 86%  University of Waikato 85%  Auckland University of Technology 85%  Massey University 76%	University of Otago 90%  University of Auckland 89%  University of Canterbury 88%  Victoria University of Wellington 86%  University of Waikato 85%  Auckland University of Technology 85%  Massey University 76%

Disclaimer: The results in this report are generated from data submitted by Tertiary Education Organisations. While efforts have been made to verify the information, the Tertiary Education Commission does not attest to the accuracy or completeness of the results.

Cutoff Type: Closed Date Effective: 1 May, 2016 Date/Time Created: 03/08/2016 - 17:24