The Performance of Tertiary Education Organisations



Tertiary Education Commission Te Amorangi Mātauranga Matua

Year: 2015

Fund: Student Achievement Component

Cour	ses		Qualifications	Higher Level S	tudy	R	Retained in	Study
Level 1 Level 3 Level 5 Level 7 measure shows the that are successfully	4 73% 6 77% 8 86%		Level 1-2 71% Level 3-4 58% Level 5-6 62% Level 7-8 79% Level 9-10 95%	Level 1 * % Level 2 36% Level 3 23% Level 4 84%		Le Le Le This measure show year that complete	evel 3-4 evel 5-6 evel 7-8 evel 9-10 ws the proportion of a a qualification or re-	-enrol at the sa
About the Uni	versity sector		Government expectations of	a qualification at levels 1 - 4.		tertiary education of	organisation in the fo	nowing year.
	, ,		sector		Context			
The nature of enrolments at a specific university will influence its performance. For example, part-time and extra-mural students often have work or family commitments and cannot devote as much time and energy to their studies. They may		to:	Number of stu	udents in total:		149,8		
		nts to successfully complete degree and	Number of eq	uivalent full- time s	tudent places:	114,9		
		postgraduate qualifications.	Student ethr	nicity*	Level of study	,		
		knowledge that contributes to	knowledge that contributes to New Zealand's economic and social European		68%	Level 1-2	C	
		 Universities are expected to do more than teaching and learning; they 		Maori	11%	Level 3-4	2	
niversity has a lar	ge extra-mural roll.			rch role. However, the performance oes not include information about	Pacific	8%	Level 5-6	2
			research.		Asian	21%	Level 7-8	85
					Other	6%	Level 9-10	12
					*Total may ex	ceed 100% as som	ne students identi	fy with more

Disclaimer: The results in this report are generated from data submitted by Tertiary Education Organisations. While efforts have been made to verify the information, the Tertiary Education Commission does not attest to the accuracy or completeness of the results


The University sector

The Performance of Tertiary Education Organisations



Tertiary Education Commission Te Amorangi Mātauranga Matua

Massey University

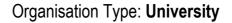


This measure shows the proportion of courses in a given year that are successfully completed.

EFTS*:

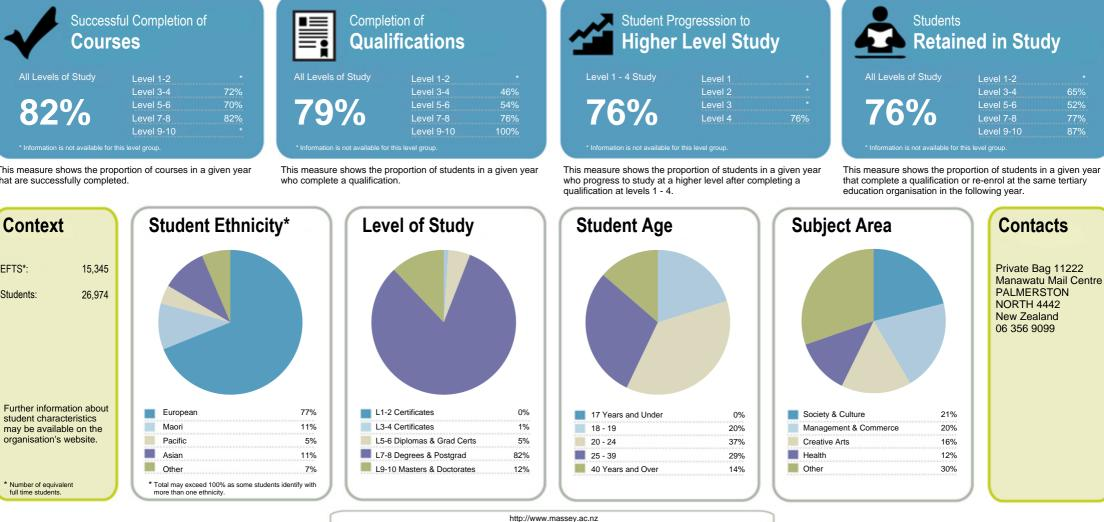
Students

Asset ID: M0002v02



www.tec.govt.nz

Year: 2015 Fund: Student Achievement Component



Disclaimer: The results in this report are generated from data submitted by Tertiary Education Organisations. While efforts have been made to verify the information, the Tertiary Education Commission does not attest to the accuracy or completeness of the results.

The Performance of Tertiary Education Organisations

www.tec.govt.nz

Year: 2015



Fund: Student Achievement Component

Massey University



This measure shows the proportion of courses in a given year that are successfully completed.

	Median:	86%	
1	University of Otago	89%	
2	University of Auckland	88%	
3	Victoria University of Wellington	88%	
4	University of Canterbury	87%	
5	Auckland University of Technology	85%	
6	Lincoln University	84%	
7	University of Waikato	84%	
8	Massey University	82%	



Completion of Qualifications

This measure shows the proportion of students in a given year who complete a qualification. $% \label{eq:complexity}$

	Median:	80%	
1	University of Otago	85%	
2	Victoria University of Wellington	80%	
3	Lincoln University	80%	
4	University of Auckland	80%	
5	University of Canterbury	80%	
6	University of Waikato	79%	
7	Massey University	79%	
8	Auckland University of Technology	75%	



This measure shows the proportion of students in a given year who progress to study at a higher level after completing a qualification at levels 1 - 4.

Organisation Type: University

	Median:	82%	
1	University of Otago	95%	
2	University of Auckland	92%	
3	University of Canterbury	89%	
4	Auckland University of Technology	87%	
5	Massey University	76%	
6	University of Waikato	50%	
6	Victoria University of Wellington	50%	
8	Lincoln University	28%	



This measure shows the proportion of students in a given year that complete a qualification or re-enrol at the same tertiary education organisation in the following year.

	Median:	86%	
1	University of Otago	90%	
2	University of Auckland	89%	
3	University of Canterbury	88%	
4	Victoria University of Wellington	86%	
5	University of Waikato	85%	
6	Auckland University of Technology	85%	
7	Massey University	76%	
8	Lincoln University	58%	

Disclaimer: The results in this report are generated from data submitted by Tertiary Education Organisations. While efforts have been made to verify the information, the Tertiary Education Commission does not attest to the accuracy or completeness of the results.